ANNUAL REPORT

2017- 2018

DSP BLACKROCK

FIXED MATURITY PLANS / FIXED TERM PLANS

DSP BLACKROCK FMP - SERIES 146 - 12M (MATURITY DATE 06-JUN-2017)
DSP BLACKROCK FMP - SERIES 148 - 12M (MATURITY DATE 06-JUN-2017)
DSP BLACKROCK FMP - SERIES 149 - 12M (MATURITY DATE 19-JUN-2017)
DSP BLACKROCK FMP - SERIES 150 - 13M (MATURITY DATE 11-APR-2017)
DSP BLACKROCK FMP - SERIES 151 - 12M (MATURITY DATE 19-JUN-2017)
DSP BLACKROCK FMP - SERIES 152 - 12.5M (MATURITY DATE 11-APR-2017)
DSP BLACKROCK FMP - SERIES 153 - 12M (MATURITY DATE 27-JUN-2017)
DSP BLACKROCK FMP - SERIES 154 - 12.5M (MATURITY DATE 11-APR-2017)
DSP BLACKROCK FMP - SERIES 155 - 12M (MATURITY DATE 03-APR-2017)
DSP BLACKROCK FMP - SERIES 161 - 12M (MATURITY DATE 27-APR-2017)
DSP BLACKROCK FMP - SERIES 162 - 12M (MATURITY DATE 27-APR-2017)
DSP BLACKROCK FMP - SERIES 163 - 12M (MATURITY DATE 27-APR-2017)
DSP BLACKROCK FMP - SERIES 164 - 12M (MATURITY DATE 16-MAY-2017)
DSP BLACKROCK FMP - SERIES 192 - 36M
DSP BLACKROCK FMP - SERIES 195 - 36M
DSP BLACKROCK FMP - SERIES 196 - 37M
DSP BLACKROCK FMP - SERIES 204 - 37M
DSP BLACKROCK FMP - SERIES 205 - 37M
DSP BLACKROCK FMP - SERIES 209 - 37M
DSP BLACKROCK FMP - SERIES 210 - 36M
DSP BLACKROCK FMP - SERIES 211 - 38M
DSP BLACKROCK FMP SERIES 217 - 40M
DSP BLACKROCK FMP SERIES 218 - 40M
DSP BLACKROCK FMP SERIES 219 - 40M
DSP BLACKROCK FMP SERIES 220 - 40M
DSP BLACKROCK FMP SERIES 221 - 40M
DSP BLACKROCK FMP SERIES 222 - 3M
DSP BLACKROCK FMP SERIES 223 - 39M
DSP BLACKROCK FMP SERIES 224 - 39M
DSP BLACKROCK FMP SERIES 226 - 39M
DSP BLACKROCK FMP SERIES 227 - 39M
DSP BLACKROCK FTP - SERIES 36 - 15M (MATURITY DATE 27-APR-2017)
DSP BLACKROCK FTP - SERIES 37 - 14M (MATURITY DATE 27-APR-2017)
DSP BLACKROCK FTP - SERIES 38 - 25M (MATURITY DATE 17-APR-2017)
DSP BLACKROCK FTP - SERIES 44 - 36M

dspblackrock.com



For registered Indian mobile users only. To register, visit dspblackrock.com/update

HAVEN'T UPDATED YOUR E-MAIL ID OR MOBILE NUMBER YET?

You may be missing out on critical account related information such as transaction alerts and updates!

Please update your contact details in the Customer Details Updation Form on the last page of this annual report or visit **dspblackrock.com/update**, and then send it to any of our branches.



CONTENTS

UNITHOLDER INFORMATION REPORT	2
AUDITORS' REPORT	133
BALANCE SHEET	134
REVENUE ACCOUNT	137
SCHEDULES FORMING PART OF THE BALANCE SHEET	145
SCHEDULES FORMING PART OF THE REVENUE ACCOUNT	174
NOTES TO ACCOUNTS	176
CASH FLOW STATEMENT	203
PERSPECTIVE HISTORICAL PER UNIT STATISTICS	213

UNITHOLDER INFORMATION REPORT DSP BlackRock Mutual Fund

Mafatlal Center, 10th Floor, Nariman Point, Mumbai – 400 021

The Directors of DSP BlackRock Trustee Company Pvt. Ltd. ('the Trustee Company' or 'Trustee') have the pleasure of presenting the 21st Annual Report of DSP BlackRock Mutual Fund for the financial year 2017-18 along with the audited financial statements of the schemes for the financial year ended on March 31, 2018.

I. BRIEF BACKGROUND OF THE TRUST, SPONSORS, TRUSTEE COMPANY AND ASSET MANAGEMENT COMPANY

a. DSP BLACKROCK MUTUAL FUND

DSP BlackRock Mutual Fund ('DSPBRMF' or 'the Fund') was set up as a Trust on December 16, 1996 in accordance with the provisions of the Indian Trusts Act, 1882, with DSP BlackRock Trustee Company Pvt. Ltd., as a Trustee and is duly registered under the Indian Registration Act, 1908.

b. SPONSORS

The Fund is sponsored by DSP ADIKO Holdings Pvt. Ltd. & DSP HMK Holdings Pvt. Ltd. (collectively) and BlackRock Inc. DSP ADIKO Holdings Pvt. Ltd. and DSP HMK Holdings Pvt. Ltd. (collectively) are the Settlors of the Mutual Fund trust. The Settlors have entrusted a sum of ₹ 1 lakh to the Trustee as the initial contribution towards the corpus of the Fund.

DSP ADIKO Holdings Pvt. Ltd. and DSP HMK Holdings Pvt. Ltd. are companies incorporated in 1983 under the Companies Act, 1956 and are also registered with the Reserve Bank of India as non-deposit taking Non-banking Finance Companies. These companies have been functioning as investment companies.

BlackRock is a truly global firm that combines the benefits of worldwide reach with local service and relationships. It has a deep presence in every major capital market in the world, which results in greater insights into increasingly interconnected financial markets. As on 31^{st} March, 2018, BlackRock manages assets worth USD \$ 6.32 trillion.

c. DSP BLACKROCK TRUSTEE COMPANY PVT. LTD.

The Trustee Company is the exclusive owner of the Trust Fund and holds the same in trust for the benefit of the unit holders. The Trustee Company has entered into an Investment Management Agreement dated December 16, 1996 with DSP BlackRock Investment Managers Pvt. Ltd. ('the AMC') appointing the AMC as the Investment Manager for all the schemes of DSPBRMF. DSPBRMF was registered with SEBI on January 30, 1997. The Trustee Company has been discharging its duties and carrying out the responsibilities as provided in the SEBI (Mutual Funds) Regulations, 1996 ('Regulations') and the Trust Deed. The Trustee Company seeks to ensure that the Fund and the schemes floated thereunder are managed by the AMC in accordance with the Objectives of the Scheme, provisions of Trust Deed, Investment Management Agreement, the Regulations and guidelines issued by SEBI, the Association of Mutual Funds in India ('AMFI') and other regulatory agencies.

Directors of DSP BlackRock Trustee Company Pvt. Ltd.

- Mr. Shitin D. Desai Mr. Desai served as Executive Vice Chairman of DSP Merrill Lynch Ltd. and is one of its Founding Directors and serves on the Board of Directors of various companies.
- Ms. Tarjani Vakil Ms. Vakil was Chairperson and Managing Director of Export Import Bank of India from 1993 to 1996 and serves on the Board of Directors of various other companies.
- Mr. S. Doreswamy Mr. Doreswamy is a financial consultant, with an
 experience of about 35 years in commercial banking, preceded by
 practice as a High Court Advocate for about 3 years. Mr. Doreswamy was
 Chairman and Managing Director of Dena Bank and Central Bank of India
 and serves on the Board of various other companies.
- Mr. T. S. Krishnamurthy Mr. Krishnamurthy, former Chief Election Commissioner of India, has had a distinguished career in the Government of India, spanning over 36 years. He has been appointed as Chairman of Central Depository Services (India) Limited w.e.f. May 30, 2016. He has also served the Income Tax department in various capacities and was also appointed Secretary, Department of Company Affairs, Government of India.
- Mr. S. S. N. Moorthy Mr. Moorthy was a member of the Securities Appellate Tribunal in Mumbai during the period January 2011 to December 2012. He also served as Chairman of the Board of the Central Board of Direct Taxes, New Delhi during January 2009 to December 2010. He was also a member of the Central Board of Direct Taxes, New Delhi and served as Director General of Income Tax (Investigation). During July 1997 to July 2006, he served as Commissioner of Income Tax, Tamil Nadu & Kerala.
- Mr. S. S. Thakur (Resigned with effect from April 23, 2018) Mr. Thakur was the Chairman of HDFC Bank Ltd. and also of Central Depository Services (India) Ltd. He currently serves on the Board of Directors of various other companies.

 Ms. Pravin Tripathi (Appointed with effect from February 16, 2018) -Ms. Tripathi was the Deputy Comptroller & Auditor General (Commercial) and the Chairperson of the Audit Board. Deeply experienced in accounting & financial management, determined commercial audit polices and methodologies for all Central Govt. Companies and Corporations. Ms. Tripathi has handled diverse responsibilities in setting up the Competition Appellate Tribunal.

d. DSP BLACKROCK INVESTMENT MANAGERS PVT. LTD.

DSP BlackRock Investment Managers Pvt. Ltd. ('the AMC') is a company registered under the Companies Act, 1956 and has been set up to act as the Asset Management Company to the Fund. In terms of the Investment Management Agreement ('IMA') dated December 16, 1996, entered into between the Trustee Company and the AMC, the AMC has been appointed as the Investment Manager to the Fund. BlackRock Advisors Singapore Pte. Ltd., a wholly owned subsidiary of BlackRock Inc. holds 40% of the shareholding of the AMC and the balance 60% shares are held by DSP ADIKO Holdings Pvt. Ltd. and DSP HMK Holdings Pvt. Ltd. The Investment Manager was approved by SEBI to act as the AMC for the Fund vide letter no. IIMARP/201/97 dated January 30, 1997. The AMC manages the schemes of the Fund in accordance with the provisions of the IMA, the Trust Deed, the Regulations, the objectives of each scheme, directions and guidelines issued by the SEBI, the Stock Exchanges, the AMFI and other regulatory agencies. The AMC also provides non-binding advisory services to pooled offshore funds and manages schemes of DSP BlackRock Alternative Investments Fund - Category III. The AMC is a sponsor to DSP BlackRock Pension Funds Pvt. Ltd., which was registered as a Pension Fund Manager with the Pension Fund Regulatory & Development Authority of India ('PFRDA'), to manage funds under the National Pension Scheme for the Private Sector.

Directors of DSP BlackRock Investment Managers Pvt. Ltd.

- Mr. Hemendra Kothari Mr. Kothari was Chairman of DSP Merrill Lynch Limited and is ex-President of BSE Ltd. He currently serves on the Board of various other companies.
- Ms. Aditi Kothari Desai Ms. Aditi Kothari Desai is the head of Sales and Marketing at DSP BlackRock Investment Managers Pvt. Ltd. She is also a member of the Executive Committee. She joined Merrill Lynch's investment banking group in New York in 1998, primarily working on M&A activities in the Financial Institutions Group. Subsequently Aditi worked in DSP Merrill Lynch as part of the fixed income sales team and later joined DSP BlackRock in 2002 (then DSP Merrill Lynch Fund Managers), working on various initiatives, including establishing an offshore fund for foreign investors. Aditi is actively involved in social initiatives. She is a member on the Advisory Board of Dasra, India's leading strategic philanthropy foundation and also a trustee of the Hemendra Kothari Foundation and Wildlife Conservation Trust, actively involved with their educational initiatives in both urban and rural areas, as well as initiatives on saving India's forests and wildlife.
- Mr. Andrew Reyonlds Mr. Andrew Reynolds, Managing Director, CFO, COO and Head of Corporate Strategy Asia Pacific. Mr. Reynolds is responsible for all Finance, Operation, Strategy and Strategic Product Management (SPM) teams across the region and additionally has management oversight for China.
- Dr. Omkar Goswami Dr. Goswami is the Founder and Chairman of CERG Advisory Pvt. Ltd. ('CERG'). CERG primarily provides corporate advisory services, consulting services and research for companies and industries in India and abroad.
- Mr. Ranjan Pant Mr. Pant is a global Management Consultant advising CEOs/ Boards on Strategy and Change Management.
- Mr. Piyush Mankad Mr. Mankad is a retired civil servant with a distinguished career of over 40 years in the prestigious Indian Administrative Service. His areas of experience and expertise include, among others, public finance and policy; capital market regulation and development; promotion of industry, F.D.I. and infrastructure; and public administration.
- Mr. Uday Khanna Mr. Khanna is former President of the Bombay Chamber of Commerce & Industry and is non-executive Chairman of Bata India Ltd. He was Managing Director & CEO of Lafarge India Pvt. Ltd. from July 2005 to July 2011. He also serves on the Board of Directors of various other companies.
- Mr. Ryan Stork Mr. Stork, Senior Managing Director is Head of Asia Pacific for BlackRock. Mr. Stork is responsible for all business activity in the region, which includes Greater China, Japan, Australia, Singapore, India and Korea. Mr. Stork is also a member of BlackRock's Global Executive

and Global Operating Committees.

- Mr. David Graham Mr. Graham, has been appointed as a Senior Advisor for BlackRock Asia Pacific business. Prior to this assignment, he served as Managing Director and Head of BlackRock's Family Offices, Charities and Endowments business in EMEA. He was also previously responsible for BlackRock's joint ventures in India and mainland China, as well as earlier ventures in Thailand and Taiwan.
- Mr. S. Ramadorai- Mr. Ramadorai is currently Chairman of AirAsia (India), Tata Advanced Systems Limited, Tata Technologies Limited and Tata STRIVE. Recently, in March 2016, he retired as the Chairman of the Bombay Stock Exchange (BSE Limited) after having served for a period of 6 years on the board. He continues to be an Independent Director on the Boards of Hindustan Unilever Limited, Asian Paints Limited and Piramal Enterprises Limited.
- Mr. Dhananjay Mungale (Appointed with effect from October 26, 2017) -Mr. Mungale is a Chartered Accountant and Lawyer by education. He has had long and distinguished career stints with Bank of America and DSP Merrill Lynch, in Corporate, Private and Investment Banking in India and Europe. His Counsel and advice is sought by policy makers, enterprisers and financial institutions on matters relating to business strategy, financial and capital markets. Mr. Mungale serves on the Boards of various entities and institutions ranging from the publicly held, private to nongovernmental. He is a member of National Committee of the Mahindra United World College.
- Mr. S.S. Mundra (Appointed with effect from February 12, 2018) Mr. S.S. Mundra recently retired as Deputy Governor of Reserve Bank of India on 30th July 2017 after completing a stint of three years. Prior to that, the last position held by him was as Chairman and Managing Director of Bank of Baroda from where he superannuated in July 2014. In a banking career spanning over four decades, Mr. Mundra held several important positions including that of Executive Director of Union Bank of India, Chief Executive of Bank of Baroda (European Operations) amongst others. He also served as RBI's nominee on the Financial Stability Board (G20 Forum) and its various committees. Mr. Mundra was also the Vicechair of OECD's International Network on Financial Education (INFE). Prior to joining RBI, Mr. Mundra also served on Boards of several multidimensional companies like the Clearing Corporation of India Ltd. (CCIL), Central Depository Services (India) Ltd. (CDSL), BOB Asset Management Company, India Infrastructure Finance Corporation (UK) Ltd. (IIFCL), India First Life Insurance Company Ltd., Star Union Dai-Ichi Life Insurance Company Ltd., National Payments Corporation of India Ltd., etc. The experience gained in guiding these entities has bestowed him with wide leadership skills and keen insights in best practices in Corporate Governance.

e. Proposed change in controlling interest in the AMC and Trustee Company

BlackRock, Inc. and the DSP Group have now mutually agreed to terminate their joint venture relationship with BlackRock Advisors Singapore Pte. Ltd. selling its shareholding interests in the AMC and the Trustee Company to the DSP Group ("Proposed Transaction"). As a result of the Proposed Transaction, DSP ADIKO Holdings Pvt. Ltd and DSP HMK Holdings Pvt. Ltd (collectively referred as "DSP Entities") along with Ms. Aditi Kothari Desai and Ms. Shuchi Kothari will own 100% of the shares of the AMC. DSP Entities to own 100% of the shares of the Trustee Company.

II. MARKET REVIEW

a. Bond Market: 2017 - 18

Bond markets witnessed considerable volatility through the financial year March 2018. Whilst the phase of demonetization provided a period of slower growth and hence benign inflation; onset of re-monetisation through the latter half of fiscal was vicious, leading to severe changes in the domestic liquidity conditions (please refer to chart # 1). The follow up of a slow growth period and stable macros allowed a brief period of benign inflation allowing RBI to reduce rates by 25bps to 6%. Subsequent announcement of GST regime raised concerns on government's ability to meet fiscal targets. This marked the shift from a period of stability in macro-economic environment that prevailed over the last four years. The latter half of the year witnessed steep rise in yields as increase in fiscal deficit coupled with rise in global treasury yields, elevated commodity prices and open market operations to absorb excess liquidity dented the risk appetite for bonds. Markets are still grappling with understanding the communique of RBI Monetary Policy Committee thereby adding further volatility in the markets. Series of government announcements during the last fortnight of the fiscal to reignite demand for bonds brought about much needed comfort for the volatile yields.

First Quarter (Apr./17 to Jun./17)

 The fiscal year started with systemic liquidity being significantly positive due to the overhang of demonitisation, leading the RBI to issue treasury bills under the market stabilization scheme (MSS) of INR 1 trillion to absorb some of the excess liquidity. Steady increase in currency in circulation through the quarter also helped absorb part of the liquidity overhang.

- RBI reduced the width of the policy corridor from 100 bps to 50 bps, by increasing the Reverse Repo rate to 6.00% from 5.75% and reduced Marginal Standing Facility (MSF) from 6.75% to 6.50%, in order to keep the effective overnight rate closer to the repo rate.
- RBI increased the inflation projection to average 4.5% in the first half and 5% in the second half of the year; which was perceived as hawkish by the markets. Despite prospects of benign inflation through the first half of FY 2017 – 18; upward projection on inflation by RBI led to hardening of yields.
- Inflation prints being much lower than expected and fall in global yields coupled with stable currency contributed to FPI inflows in debt.
- Easy liquidity conditions, lower sovereign yields and stable macroeconomic environment allowed corporates to raise money at lower rates substituting bank credit. Lower credit growth led to banks to increase their investments in government securities; providing further support to sovereign yields.

Second Quarter (Jul/17 to Sep/17)

- Inflation prints remained benign through the 2nd quarter of FY 201 7- 18 allowing RBI to reduce rates by 25 bps.
- Stable twin deficits, benign inflation and improving growth prospects post demonetization witnessed surge in FPI flows in bond markets.
- Currency in circulation continued to reduce the total systemic liquidity, but continued to remain well in the positive zone. The pace of buildup in CIC also slowed down significantly forcing RBI to adopt monetary measures to absorb excess liquidity
- Consequently, RBI announced open market operations (sale of bonds) to absorb excess liquidity from the markets. RBI curbed appreciating INR (by buying USD and selling INR) there by increasing liquidity in the markets.
- Whilst this added to the foreign exchange reserves; RBI means to absorb liquidity by issuing bonds (Open Market Operations) dampened the impact of the rate cut as yields hardened; especially at the longer end of the yield curve.

Third Quarter (Oct/17 to Dec/17)

- Rise in US treasury yields coupled with uncertainty on government revenues under the newly implemented GST regime negated the impact of repo rate cut announced in the August MPC meet.
- Inflation prints rose through the second half of the fiscal due to implementation of pay commission and resultant rise in HRA
- Lower growth in GST revenues and reduction in GST rates prior to Gujarat elections increased concerns on government meetings it's target on fiscal deficit
- Government announced an increase in borrowing by INR 50000 crs in last week of December leading to hardening of yields across the yield curve.
- Increase in currency in circulation owing to the festive season, OMO sales and resultant tightness in liquidity led to elevated money market yields in December. Consequently, RBI stopped conducting further OMOs.

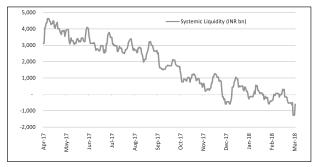


Chart # 1: Systemic Liquidity Excess/(Deficit)

Fourth quarter: (Jan./18 to Mar./18)

- Announcement of increase in borrowing by the government broke the risk appetite for bonds leading to steep rise in yields. Government had to eventually reduce the borrowings by INR 30,000 crores. RBI's interim dividend of INR 10,000 to government and higher than expected revenues under divestment helped to bridge the fiscal deficit.
- Government pegged fiscal deficit for FY 2017 18 and FY 2018 19 at 3.5% and 3.3%, respectively. This is an upward shift from their earlier glide path for FY 2017 – 18 at 3.2% and FY 2018 – 19 at 3.0%.

- Monetary Policy Committee voted for 5-1 in favour of leaving the reporate unchanged at 6%. Lone dissenter was Mr. Michael Patra who voted in favour of rate hike.
- Inflation projection were revised upwards to 5.1% y-o-y for Q1 2018 (from 4.3% - 4.7% in H2 FY18)
- Lower than expected borrowing in H1 FY 2018 19, allowing banks to spread losses over four quarters, borrowing calendar spreads across the tenors (as against heavy issuances in 10 years and above) and higher component of floaters (lower mark to market impact) led to softening of yields across the yield curve.

b. Equity Market: 2017 - 18

During the period April 2017 to March 2018, the BSE Sensex was up ~11.3% in INR terms, while the USDINR closed flat at ~64.9. The BSE Mid Cap and BSE Small Cap indices were up ~13.2% and ~17.8% respectively. While CY 2017 (January - December 2017) was a healthy year for Indian equities, with the BSE Sensex up ~28%, the FY18 returns mentioned above suggests that a bulk of the returns came in the first 3 months of CY17 – led by the brisk recovery post a steep market correction following demonetisation. Further, Q1 CY18 has seen negative returns across indices.

It was in April 2017 that the BSE Sensex crossed the psychological mark of 30,000 for the first time. The key reasons driving the market were investor confidence in a pro-reform Govt., domestic earnings recovery expectations, signs of China's economy picking up, a more pro-European result from French elections than feared, etc. However, investors were also keenly watching the oncoming monsoon season and whether GST (the Goods and Services Tax) would be implemented by the Govt. as per schedule on 1st July, 2017.

In May 2017, the Sensex crossed 31,000 on better than expected Q4 FY17 earnings as well as strong inflows from FIIs and domestic mutual funds. The Indian Cabinet approved an ordinance to amend the Banking Regulation Act to resolve the Non-Performing Assets (NPA) crisis. The amendments empowered the RBI to take action against loan defaulters and defaulting companies under the bankruptcy code, while banks could be asked to take haircuts. The GST Council finalized the rate structure for most goods and services along with the GST compensation cess for various products.

In June 2017, the Oil Marketing Companies (OMCs) implemented daily revision of petrol & diesel prices nationwide. This was unlike the previous system of revising prices on a fortnightly basis, and a positive for marketing margins of OMCs. Post Uttar Pradesh state's farm loan waiver announcement, Maharashtra, Punjab and Karnataka also announced such waivers in June. While the fiscal impact could be limited via staggered pay-outs, the credit culture distortion and consumption impact would need to be monitored.

On the midnight of 30th June / 1st July, the Indian Govt. formally implemented GST - a destination-based indirect tax, to subsume most current indirect taxes being levied, both by Centre and the States. While the short-term was expected to see some uncertainty as companies across India aligned with the new tax framework, over the mid/long-term, efficiency gains from a simpler tax system, higher productivity, transparency, tax base and tax compliance are all expected. During the month, the Sensex crossed 32,500, while the Nifty 50 crossed the psychological 10,000 mark for the first time. The Chief Minister (CM) of Bihar (one of the biggest states in India - population 100mn+), stepped down on July 26, citing differences with his partners. Shortly thereafter, he entered into a coalition with the BJP and was re-appointed CM of Bihar on July 27. This meant BJP and its alliances were in power in 18 of India's 29 states, controlling 62% of overall GDP. India elected its 14th President, Ram Nath Kovind, the ruling party's candidate, who won by a significant margin (65%). All of this augured well for the BJP alliance's ability to carry out state-level reforms, and potentially strengthens its (and thereby PM Modi's) position for the 2019 parliamentary elections

In Aug 2017, the market corrected to ~31,700, mostly tracking global markets - reacting to fears of escalations between China and India in the Doklam area standoff (now resolved), threats by North Korea of attacking the US / South Korea / Japan and also the mixed bag of Indian corporate earnings for Q1 FY18. GDP growth slowed to 5.7% in 1QFY18, sharply lower than 7.9% in 1QFY17 and marginally lower than 6.1% in 4QFY17, signs that India was still struggling from demonetization and GST implementation's adverse effects.

In Sep 2017, the S&P BSE Sensex closed lower at c.31,280. Key sentiments dominating the fall were worries over the low quarterly (Q1 FY2018) GDP number (5.7%), rumors of a fiscal stimulus which could then lead to a wider fiscal deficit etc. If the stated fiscal deficit target were to hold, it is expected the govt. would depend on higher tax revenues, stake sales etc. to bridge any gaps. The govt. clarified in its borrowing calendar for 2HFY18 that they do not expect to breach the fiscal deficit target.

In Oct 2017, the S&P BSE Sensex rallied \sim 6.2% on the back of the Public Sector (PSU) bank recapitalization (\sim US\$ 32.5bn) and infrastructure push (US\$105bn road program spread over the next 5 years, expecting to create

Nov 2017 saw the Indian economy report 6.3% growth in Jul-Sep17, recovering from a 3-year low growth rate of 5.7% in Apr-Jun17, as companies scaled up production and restocked supplies after GST. In a surprise move, international ratings agency Moody's Investors Service upgraded India's local and foreign currency issuer ratings – the first time in 13 years – to Baa2 from Baa3 and changed the outlook from positive to stable. Such an upgrade is expected to lead to higher portfolio inflows (as many funds only invest in securities above a certain benchmark) as well as a lower cost of capital for corporate borrowers.

In Dec 2017, the S&P BSE Sensex rallied to close +2.7% in INR terms (+3.4% USD terms) at ~34,056. It was an eventful end to the year, with Gujaratstate-elections taking center stage. The elections were a much closer call than the incumbent Bhartiya Janata Party (BJP) would have preferred. The BJP won both Gujarat (99 of 182 seats) and Himachal Pradesh (44 of 68). While a single state's election outcome should ideally not matter from a national policy perspective, this was the first election post the Goods and Services Tax (GST) implementation, and being PM Modi's home state, was considered as somewhat indicative of what might lie ahead for the BJP in the 2019 General Elections.

In Jan 2018, the large-cap indices kicked off CY18 on a strong note, with the S&P BSE Sensex rallying 5.6% in INR terms (6.1% USD terms) to close at ~35,965. The government announced the much awaited details of the INR 2.11tn (~US\$ 33.2bn) bank recapitalization plan unveiled in Oct-17, with capital infusion of ~INR 880bn (~US\$ 13.8bn) into public sector banks in FY18.

In Feb 2018, the S&P BSE Sensex nearly reversed all its gains from the previous month, correcting ~5.0% in INR terms (~7.4% USD terms) to close at ~34,184. The Indian indices were largely tracking weak global markets on concerns that rising inflation could lead to higher interest rates and tighter liquidity. The Union Budget unveiled on 1st February estimated the fiscal deficit for FY18 at 3.5% (from 3.2% earlier) and projected a 3.3% number for FY19. The govt. reiterated its focus on rural and agriculture with measures like 1.5x cost of production as Minimum Support Price, an ambitious health insurance scheme for the poor, increased infra spending etc. Long-term Capital Gains Tax at 10% was reintroduced, along with a 10% dividend distribution tax on equity.

In Mar 2018, the S&P BSE Sensex continued its correction from the previous month, falling ~3.56% in INR terms (~3.24% USD terms) to close at ~32,968. The Sensex was down ~9% from its peak in January 2018. The Indian indices were impacted by weak global markets on concerns of a trade-war initiated by US President Trump as well as domestic issues such as politics, banking sector weakness, valuation etc. On the political front, the Bharatiya Janata Party (BJP)-led coalition emerged victorious in 2 of 3 North-Eastern states (Tripura, Nagaland) that had state elections, while in Meghalaya, BJP stitched up an alliance to form the government.

On flows, FY2017-18 has seen a net FII inflow (into cash equities) of ~US\$ 3.2 billion. However, the market has seen strong support from local mutual funds, which have invested ~USD 21.9bn in this period.

III. INVESTMENT OBJECTIVES & PERFORMANCE OF THE SCHEMES

Investment Objectives, one year and since inception performance vis-à-vis its benchmarks, closing Assets under Management ('AuM') as on March 31, 2018 for all open ended schemes of the Fund, DSP BlackRock 3 Years Close Ended Equity Fund (Maturity Date January 4, 2021) and DSP BlackRock A.C.E. Fund (Analyst's Conviction Equalized) are given in Annexure IA to this Report. Investment Objectives, one year and since inception performance vis-à-vis its benchmarks, closing Assets under Management ('AuM') as on March 31, 2018 for all Fixed Maturity Plans, Fixed Term Plans and Dual Advantage Funds are given in Annexure IB to this Report.

IV. BRIEF COMMENTARY ON ONE YEAR AND SINCE INCEPTION SCHEME PERFORMANCE

A. EQUITY SCHEMES

- a. DSP BLACKROCK EQUITY FUND: The scheme underperformed its benchmark (Nifty 500 TRI Index) over the last financial year. The sector positions which aided relative performance were overweight positions in industrials, utilities and materials along with underweight positions in IT and discretionary. Underweight positions in financials, energy and staples detracted from relative performance. The scheme has outperformed its benchmark since inception.
- b. DSP BLACKROCK EQUITY OPPORTUNITIES FUND (Erstwhile known as DSP BlackRock Opportunities Fund): The scheme underperformed its benchmark (Nifty 500 TRI Index) over the last financial year. The sector positions which added to relative performance were overweight in materials and industrials, and underweight in discretionary and

healthcare. Relative underperformance was driven by overweights in financials and underweights in IT, staples and energy. The scheme has outperformed its benchmark since inception.

- c. DSP BLACKROCK TECHNOLOGY.COM FUND (Merged with DSP BlackRock Equity Opportunities Fund with effect from July 29, 2017): The scheme was merged with the DSP BlackRock Equity Opportunities Fund with effect from July 29, 2017.
- d. DSP BLACKROCK TOP 100 EQUITY FUND: The scheme underperformed its benchmark (S&P BSE 100 TRI Index) over the last financial year. Overweight positions in consumer discretionary and materials positively impacted performance. Underweight in IT and overweight in financials and energy detracted from performance. The scheme has outperformed its benchmark since inception.
- e. DSP BLACKROCK INDIA T.I.G.E.R. FUND (The Infrastructure Growth and Economic Reforms Fund): The scheme marginally outperformed its benchmark (S&P BSE 100 TRI Index) over the last financial year. The scheme's overweight positions in industrials and materials, and underweight positions in healthcare and discretionary aided relative performance. Underweight positions in financials and energy were performance detractors. The scheme has outperformed its benchmark since inception.
- f. DSP BLACKROCK MID CAP FUND (Erstwhile known as DSP BlackRock Small and Mid Cap Fund): The scheme outperformed its benchmark (Nifty Free Float Midcap 100 TRI Index) over the last financial year. The sector positions which added to relative performance were overweight positions in financials, materials and industrials along with underweight positions in IT and utilities sectors. Overweight in discretionary and underweight in healthcare led to negative performance. The scheme has outperformed its benchmark since inception.
- g. DSP BLACKROCK TAX SAVER FUND: The scheme underperformed its benchmark (Nifty 500 TRI Index) over the last financial year. The sector positions which added to relative performance were overweight positions in industrials, materials, utilities and underweight positions in consumer discretionary. Overweight in financials and underweight on IT, energy and staples detracted from performance. The scheme has outperformed its benchmark since inception.
- h. DSP BLACKROCK SMALL CAP FUND (Erstwhile known as DSP BlackRock Micro Cap Fund): The scheme underperformed its benchmark (S&P BSE Small Cap TRI) over the last financial year, largely led by stock selection. Active overweights on the materials, consumer discretionary and healthcare sectors, as well as underweight positions in industrials, financials and IT sectors negatively impacted performance. The scheme has outperformed its benchmark since inception.
- i. DSP BLACKROCK NATURAL RESOURCES AND NEW ENERGY FUND: The scheme outperformed its benchmark (Composite Benchmark comprising 35% S&P BSE Oil & Gas Index, 30% S&P BSE Metals Index, 35% MSCI World Energy Index 10/40 Net Total Return – Net & Expressed in INR; Normalised values) over the last financial year. Stock specific overweight positions in materials, energy and utilities positively contributed to performance. The scheme has outperformed its benchmark since inception.
- j. DSP BLACKROCK FOCUS FUND (Erstwhile known as DSP BlackRock Focus 25 Fund): The scheme underperformed its benchmark (S&P BSE 200 TRI Index) over the last financial year, led by stock selection. Overweights on stocks within the materials and consumer discretionary sectors positively contributed to performance. Underweights on IT, staples and healthcare along with overweight on financials detracted from performance. The scheme has underperformed its benchmark since inception.
- k. DSP BLACKROCK EQUITY SAVINGS SCHEME FUND: The scheme underperformed its benchmark (30% Nifty 500 TRI + 70% CRISIL Liquid Fund Index) over the last financial year. For the equity portion of the portfolio, overweights on industrials and underweights in financials, healthcare and discretionary led to relative outperformance, while overweights on energy and underweights on materials and IT were performance detractors. The fixed income component of the scheme mirrors the strategy on short term debt funds. The scheme typically invests in money market instruments, corporate debt securities and government securities such that Macaulay duration of the portfolio is between 1 year and 3 years. The scheme has underperformed its benchmark since inception.
- DSP BLACKROCK ARBITRAGE FUND: The scheme was launched on January 25, 2018. As the fund has not completed 1 year, hence performance data of the same is not provided.

- m. DSP BLACKROCK EQUAL NIFTY 50 FUND: The scheme was launched on September 29, 2017. Since the Scheme has not completed 1 year, performance data of the same is not provided.
- n. DSP BLACKROCK DYNAMIC ASSET ALLOCATION FUND: The scheme underperformed its benchmark (CRISIL 35+65 Aggressive Index) during the last financial year. The scheme uses the yield gap model to allocate assets between equity and debt. Based on this model, the recommended asset allocation of the scheme (as of March 31, 2018) is as follows: Equity 20%, Debt: 80%. Until 14th February, 2018 the fund was managed as an Fund of Fund with equity allocation of the scheme been invested in DSP BlackRock Equity Fund and DSP BlackRock Top 100 Equity Fund and the debt allocation of the scheme has been invested in DSP BlackRock Short Term Fund and DSP BlackRock Strategic Bond Fund. Post February 15, 2018, the scheme was converted from a FOF structure to a fund with direct securities as underlying. This resulted in the scheme being taxed as equity as opposed to debt earlier. The scheme would allocate to arbitrage in case the equity allocation would go below 65% to maintain equity status of the scheme.
- o. DSP BLACKROCK 3 YEARS CLOSE ENDED EQUITY FUND (Maturity Date January 4, 2021): The 3-year close ended scheme reached maturity on November 27, 2017. In accordance with the SEBI regulations, it was decided to roll over and extend the maturity of the Scheme for a further period of approximately 37 months. The type of scheme was modified from 'A close ended Equity Scheme' to 'Multi Cap Fund- A close ended equity scheme investing across large cap, mid cap, small cap stocks'. The benchmark was modified from 'CNX 500 Index' to 'Nifty 500 Index'. The fund manager for the equity portion of the portfolio was changed from 'Vinit Sambre' to 'M. Suryanarayanan'.
- p. DSP BLACKROCK A.C.E (ANALYST'S CONVICTION EQUALIZED) FUND (Series 1): The 3-year close ended A.C.E Fund Series 1 was launched in November 2017. The portfolio is constructed by equal weighting analyst's highest conviction stocks picked from across the coverage pool. There is no sector-bias as the sector weights are maintained the same as that of the Nifty 500. Around 6% of the capital was used to buy Nifty 50 put options to protect downside. As the scheme scheme has not completed 1 year, hence performance data of the same is not provided.
- q. DSP BLACKROCK A.C.E (ANALYST'S CONVICTION EQUALIZED) FUND (Series 2): The 3-year close ended A.C.E Fund Series 2 was launched in February 2018. The portfolio is constructed by equal weighting analyst's highest conviction stocks picked from across the coverage pool. There is no sector-bias as the sector weights are maintained the same as that of the Nifty 500. Around 7% of the capital was used to buy Nifty 50 put options to protect downside. The added feature of A.C.E Fund Series 2 (compared to Series 1) was that the put options could be exercised during interim market corrections in order to book profits. As the scheme has not completed 1 year, hence performance data of the same is not provided.

B. FUND OF FUNDS SCHEMES

- a. DSP BLACKROCK WORLD GOLD FUND: The scheme underperformed its benchmark (FTSE Gold Mines Index) over the last financial year. Within the portfolio, our structural underweight position in Newmont Mining was the largest detractor from relative performance over the period, as the company delivered well operationally. Newmont Mining remains one of our largest absolute holdings (6.8%), but the Fund is underweight versus the benchmark (14.7%). In addition, our off-benchmark position in Torex Gold detracted from relative performance. The stock price was negatively impacted by a blockade placed at its El Limón Guajes Mine in south-west Mexico, that resulted from a conflict between two unions. On the positive side, our underweight position in Barrick Gold was the largest contributor to relative performance, as the company's share price fell significantly following the release of its Q4 2017 results. Whilst the company's earnings were in line with expectations, its 2018 guidance disappointed the market, and combined with the news that a sell-side analyst report had reaffirmed its sell rating on the shares, the share price came under pressure. The BGF World Gold Fund outperformed its benchmark (FTSE Gold Mines Index) over the 12-month period to end March 2018 and outperformed its benchmark since inception
- b. DSP BLACKROCK WORLD ENERGY FUND: The scheme underperformed its benchmark (Composite Benchmark = 70.00% MSCI World Energy 10/40 Net Total Return & 30.00% MSCI World (Net) Net & Expressed in INR; Normalised Values) over the last financial year. During the period, we were positioned overweight E&P companies, which typically have more sensitivity to rising oil prices, and underweight the more defensive integrated oil & gas companies. As is typically the case, the integrateds outperformed during the falling market in H1 2017, however untypically they also outperformed as oil prices recovered in H2 2017. At a stock level, our overweight position in Devon was the

top detractor from relative performance over the period. The company's fourth guarter results were below guidance due to significant delays in well development in the US and Canada. In addition, our bias towards US shale E&Ps, such as Cimarex, weighed on relative returns. On the positive side. Our underweight position in Exxon was amongst the largest positive contributors to relative performance over the period. The company held its analyst day towards the end of the period, announcing a strategic goal to increase production to 5mln bbl/day by 2025. The stock appeared to be penalized by the market due the lack of capital discipline displayed by this target. At a stock level, our position in Umicore was the largest contributor to relative performance. The stock price performed strongly on the back of positive sentiment towards the adoption of electric vehicles. On the negative side, our position in National Grid detracted from relative performance, as it was announced that the company was in dispute with energy regulator, Ofgem, regarding the delivery and funding model of connections for the new Hinkley Point C power station in Somerset. This raised concerns over regulation which in turn impacted the company's share price performance. The BGF World Energy Fund underperformed its benchmark (MSCI World Energy 10/40 Index) over the 12 months to end March 2018. The Fund underperformed its benchmark since inception.

- c. DSP BLACKROCK WORLD MINING FUND: The scheme underperformed its benchmark (Euromoney Global Mining Constrained Weights Net Total Return Index) over the last financial year. Relative performance was held back by some active positions that didn't work, such as our overweight position in Eldorado Gold. The stock came under significant pressure after the company announced lower-than-expected recoveries at its Kişladağ mine in Turkey. In addition, the largest detractor was not holding a position in diversified miner Anglo American. News emerged during the period that Anil Agarwal, the Chairman of Vedanta Resources, had purchased an additional £1.5bn worth of Anglo American shares via exchangeable bonds, taking his family trust's stake in the company from ~13% to ~20%. On the positive side, Vale performed well over the period, benefiting from Chinese demand for higher grade iron ore. China's supply side reform program to shut overcapacity and winter production cuts to reduce pollution over the winter has seen high grade iron ore trade at a material premium to lower grade iron ore. The company is the only large miner with 65% Fe iron ore exposure. This allowed the company to continue generating strong cash flow and de-lever its balance sheet. The BGF World Mining Fund underperformed its benchmark (Euromoney Global Mining Constrained Weights Index) over the 12 months to end March 2018. The Fund underperformed its benchmark since inception.
- d. DSP BLACKROCK WORLD AGRICULTURE FUND: The scheme underperformed its benchmark (DAX Global Agribusiness Index) over the last financial year. At a stock level, holding a position in Quintis was the largest detractor from relative performance during the period. The company was the focus of a short seller report in March 2017, and in May it announced that it had lost a contract with Nestle's Galderma for a relatively small amount of product. However, they highlighted an internal control issue around the reporting of that contract loss, resulting in concern surrounding their internal management controls and as a result the stock price fell. The company has since entered into voluntary administration. In addition, our off-benchmark position in Brasil Foods (BRF), appeared amongst the largest detractors from relative performance. In Q1 2018, the Brazilian Federal Police announced they were investigating the company for manipulating food/meat sample tests which are required to meet export regulatory standards. The former CEO was arrested along with ten other employees of BRF. This news introduced significant risk into the BRF investment case which resulted in us selling our entire position. On the positive side, our off-benchmark position in the world's leading producer and innovator of stevia sweeteners, PureCircle, was the top contributor to relative performance. The company reported full year results during the period which were in line with expectations. However, we believe that the stock performed strongly on the back of index buying, as the company was added to the FTSE all cap and small cap indexes towards the end of Q3 2017. The BGF World Agriculture Fund underperformed its benchmark (DAX Global Agribusiness Index) over 12 months to end March 2018. The Fund underperformed its benchmark since inception.
- e. DSP BLACKROCK US FLEXIBLE EQUITY FUND: The scheme underperformed its benchmark (Russell 1000 Index) over the last financial year. The top contributors to outperformance over the one-year period included stock selection in Energy and Health Care, as well as an underweight exposure to both Real Estate and Telecommunications. Notable detractors included stock selection in the Information Technology, Consumer Discretionary and Consumer Staples sectors. The fund outperformed the benchmark Russell 1000 Index over the one-year period to 31 March 2018. The Fund underperformed its benchmark since inception.
- f. DSP BLACKROCK GLOBAL ALLOCATION FUND: The scheme underformed its benchmark (Composite Benchmark = (36% S&P 500

Composite; 24% FTSE World (ex-US); 24% ML US Treasury Current 5 Year; 16% Citigroup Non-USD World Government Bond Index) ; Normalised Values) during the last financial year. Within equities, an underweight to the U.S. as well as stock selection in Information Technology, Industrials and Consumer Discretionary detracted from performance. An overweight to Japan and an underweight to Australia, as well as stock selection in utilities and energy contributed. An underweight to consumer staples was additive although this was partially offset by stock selection. An underweight to fixed income positively impacted performance. Within fixed income, an overweight to emerging market government bonds and exposure to credit was additive. Exposure to commodity-related and to cash / cash equivalents detracted from performance. Currency management, notably an overweight to the U.S. dollar and underweight to the British pound negatively impacted returns. The scheme underformed its benchmark (Composite Benchmark = (36% S&P 500 Composite; 24% FTSE World (ex-US); 24% ML US Treasury Current 5 Year; 16% Citigroup Non-USD World Government Bond Index) ; Normalised Values) during the last financial year and underperformed its benchmark since inception.

C. HYBRID SCHEMES

- a. DSP BLACKROCK EQUITY & BOND FUND (Erstwhile known as DSP BlackRock Balanced Fund) ("Aggressive Hybrid Fund"): The scheme underperformed its benchmark (CRISIL Hybrid 35+65 Aggressive Index) over the last financial year. On the equity component of the portfolio, overweights on industrials, discretionary, utilities and materials contributed to relative outperformance, while overweight on financials, and underweight on IT, energy and staples were performance detractors. The fixed income component of the scheme mirrors the strategy on short term debt funds. The scheme typically invests in money market instruments, corporate debt securities and government securities such that Macaulay duration of the portfolio is between 1 year and 3 years. Since-inception performance comparison with the benchmark is not available as the CRISIL Hybrid 35+65 Aggressive Index was not available at the time of inception of the fund.
- b. DSP BLACKROCK REGULAR SAVINGS FUND (Erstwhile known as DSP BlackRock MIP Fund (Monthly income is not assured and is subject to availability of distributable surplus) ("Conservative Hybrid Fund"): The scheme outperformed its benchmark (CRISIL Hybrid 85+15 Conservative Index) during the financial year. For the equity component of the portfolio, onverweights on healthcare, industrials, utilities and discretionary, along with an underweight on staples contributed to relative outperformance. Underweight on energy, financials and IT, coupled with an overweight on materials contributed to relative underperformance. The fixed income component of the scheme mirrors the strategy on short term debt funds. The scheme typically invests in money market instruments, corporate debt securities and government securities such that Macaulay duration of the portfolio is between 1 year and 3 years. Since inception, the scheme his benchmark.

D. INCOME SCHEMES

- a. DSP BLACKROCK GOVERNMENT SECURITIES FUND ("Gilt Fund"): The scheme underperformed its benchmark (ICICI Securities Li-Bex) in the last financial year. The underperformance of the scheme can be attributed to higher interest rate risk positioning in April, 2017 as the systemic liquidity was ample. However the MPC minutes released after the Apri-2017 policy were markedly hawkish, which led to an increase in yields by almost 40 bps within in a week. In the Sep-Dec quarter, the underperformance was on account of security selection, where scheme's exposure to the liquid segment got adversely affected after concerns were raised about government's ability to meet the fiscal deficit target. The Fund underperformed its benchmark since inception.
- b. DSP BLACKROCK CREDIT RISK FUND (Erstwhile known as DSP BlackRock Income Opportunities Fund) ("Credit Risk Fund"): The scheme outperformed its benchmark (50% CRISIL Short Term Bond Fund Index + 50% CRISIL Composite Bond Fund Index) in the last financial year. Its outperformance can be attributed to higher accrual (YTM) in the portfolio. Earlier, the investment pattern in the scheme information document, the scheme had to maintain weighted average maturity between 3 years and 5 years. Since the implementation of new guidelines on scheme categorisation, there is no restriction on average maturity or Macaulay duration. However, the scheme has to invest minimum 65% in AA and below rated securities. The scheme has outperformed its benchmark since inception.
- c. DSP BLACKROCK SAVINGS FUND (Erstwhile known as DSP BlackRock Treasury Bill Fund) ("Money Market Fund"): The scheme underperformed its benchmark in the last financial year. This scheme was

earlier investing only in Treasury Bills and was known as DSP BlackRock Treasury Bill Fund. Since the implementation of new guidelines on scheme categorisation, the scheme has been renamed and repositioned under the 'Money Market Fund' category in the month of February 2018. After the repositioning, the scheme invests in money market instruments of highest credit quality. The scheme was earlier benchmarked against the CRISIL Composite T-Bill Index and is currently being benchmarked against the CRISIL Liquid Fund Index.

- d. DSP BLACKROCK LOW DURATION FUND (Erstwhile known as DSP BlackRock Ultra Short Term Fund) ("Low Duration Fund"): The scheme was earlier known as DSP BlackRock Ultra Short Term Fund and was renamed in the month of February 2018. The scheme marginally underperformed its benchmark (CRISIL Liquid Fund Index) in the last financial year as has to maintain average maturity between 6 months and 12 months while the benchmark invests in securities which are less than 91 days. In a rising interest rate environment, the higher interest rate risk in the scheme led to underperformance vis-à-vis the benchmark. The scheme typically invests in money market instruments and corporate debt securities such that Macaulay duration of the portfolio is between six months and twelve months. The scheme was positioned at the higher end of its maturity band during the early part of the year on easy liquidity conditions and subsequently reduced its risk in line with tightening liquidity conditions. The scheme has outperformed its benchmark since inception.
- e. DSP BLACKROCK BANKING & PSU DEBT FUND ("Banking and PSU Fund"): The scheme normally maintains a very high credit quality portfolio by predominantly investing in securities issued by Public Sector Undertakings (PSUs) and Banks. The scheme has underperformed its benchmark (CRISIL Short Term Bond Fund Index) in the last financial year. The scheme's underperformance can be attributed to (i) higher interest rates risk during the firstf of the year and (ii) lower portfolio YTM on account of 100% AAA portfolio. The scheme has outperformed its benchmark since inception.
- f. DSP BLACKROCK BOND FUND ("Medium Duration Fund"): The scheme outperformed its benchmark (50% of CRISIL Short Term Bond Fund Index + 50% of CRISIL Composite Bond Fund Index) in the last financial year. The scheme typically invests in money market instruments and corporate debt securities such that Macaulay duration of the portfolio is close to 3 years and normally invests in AA and above rated instruments. Investors would stand to benefit by optimizing accruals without diluting credit risk profile. Since-inception performance comparison with the benchmark is not available as the 50% CRISIL Short Term Bond Fund Index + 50% of CRISIL Composite Bond Fund Index were not available at the time of inception of the fund.
- g. DSP BLACKROCK 10Y G-SEC FUND (Erstwhile known as DSP BlackRock Constant Maturity 10Y G-Sec Fund) ("Gilt Fund with 10 year constant maturity"): The scheme outperformed its benchmark in the current financial year and since inception. The performance of the scheme is benchmarked against the CRISIL Long Term Gilt Index. The scheme invests in government bonds such that the Macaulay Duration of the portfolio is similar to the 10 Year benchmark government security. The scheme provides a low cost and passive investment management solution to investors seeking exposure to 10-year government bonds. Better security selection has helped in this regard.
- h. DSP BLACKROCK LIQUIDITY FUND ("Liquid Fund"): The scheme underperformed its benchmark (CRISIL Liquid Fund Index) in the last financial year. The scheme had invested in liquid money market instruments such as bank Certificate of Deposit, Commercial Papers, Treasury Bills and Cash Management Bills with residual maturity within 91 days. The underperformance in this segment vis-à-vis the benchmark can be attributed to scheme expenses as the benchmark does not have any expenses. Since this category is predominantly used for cash management, the underlying portfolio securities are of very high credit quality. High credit quality with virtually no interest rate risk makes it difficult to generate returns beyond the portfolio YTM, which after expenses has much lower returns as compared to the benchmark. The scheme has outperformed its benchmark since inception.
- i. DSP BLACKROCK MONEY MANAGER FUND ("Ultra Short Duration Fund"): The scheme underperformed its benchmark (CRISIL Liquid Fund Index) in the last financial year as has to maintain average maturity closer to 6 months while the benchmark invests in securities which are less than 91 days. In a rising rate environment, the higher interest rate risk in the scheme led to underperformance vis-à-vis the benchmark. The scheme typically invests in money market instruments and corporate debt securities such that Macaulay duration of the portfolio is between three

months and six months. The scheme has underperformed its benchmark since inception.

- j. DSP BLACKROCK SHORT TERM FUND ("Short Duration Fund"): The scheme has marginally underperformed its benchmark (CRISIL Short Term Bond Fund Index) in the last Financial Year. The scheme typically invests in money market instruments, corporate debt securities and government securities such that Macaulay duration of the portfolio is between 1 year and 3 years. The scheme was positioned at the upper side of the maturity bond during early part of the year, which adversely affected its performance. The scheme has outperformed its benchmark since inception
- k. DSP BLACKROCK STRATEGIC BOND FUND ("Dynamic Bond"): The scheme underperformed its benchmark (CRISIL Composite Bond Fund Index) in the last financial year. The underperformance of the scheme can be attributed to higher interest rate risk positioning in April, 2017 as the systemic liquidity was ample. However the MPC minutes released after the April-2017 policy were markedly hawkish, which led to an increase in yields by almost 40 bps within in a week. In the Oct-Dec, 2017 quarter, the underperformance was on account of security selection, where scheme's exposure to the liquid segment got adversely affected after concerns were raised about government's ability to meet the fiscal deficit target. The scheme has underperformed its benchmark since inception.
- DSP BLACKROCK LIQUID ETF: The scheme was launched on February 22, 2018. Since the Scheme has not completed 1 year, performance data of the same is not provided.
- E. FIXED MATURITY PLANS/ FIXED TERM PLANS/ DUAL ADVANTAGE FUNDS (CLOSED-ENDED SCHEMES):

DSP BlackRock Mutual Fund successfully launched Fixed Maturity Plans (FMP's), Fixed Term Plans (FTP's) and Dual Advantage Funds (DAF's), during the Financial Year 2017-2018. Details of these Schemes are given in Annexure II.

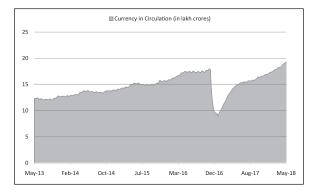
V. FUTURE OUTLOOK

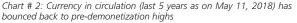
I. FUTURE OUTLOOK

a) Bond Market

Rise in global yields, rise in crude prices and depreciating currency in times of unfavourable outlook on FPI (Foreign Portfolio Investor) flows leads to increase in interest rates by emerging market economies. With few of our peers already being embarked on rate hike cycle recently; we expect Indian central bank to follow suit sooner than later.

With all probabilities of repo rates to move higher, higher yields, especially at shorter end of the curve trading at ~200 bps (2%) above repo rate provide some cushion against a rate hike considering current spreads / levels.





The month of April, which should have seen the best of liquidity conditions courtesy higher government spending and a negative net supply of government securities (more redemptions than issuances) witnessed steep rise in yields across the yield curve. Liquidity conditions tightened through the month of April as surge in currency in circulation caught further pace (*please refer to chart # 2*). Over and above, steep and swift depreciation in INR (Indian Rupee) led to increased intervention in the currency markets leading to tighter liquidity conditions (*please refer to chart # 3*). As liquidity gets tight, money becomes costlier and this is reflected in higher short term rates.

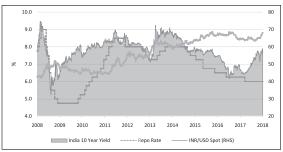


Chart # 3: Repo Rate, 10 Year benchmark yields and INR/USD in the last 10 years (as on May 22, 2018)

Despite the repo rate being at 6%; waning appetite for government securities pushed sovereign yields higher. Higher sovereign yields pushed the corporate bond yields higher than the bank lending (MCLR) rates resulting in higher credit off take. As corporates switched to bank credits (from bonds) banking system witnessed surge in credit and hence need for funds led to increase in the fixed deposit rates.

The extent of spike in yields has been accentuated by rising yields in the developed markets and the resultant narrowing of yield differentials between emerging markets like India and the US (*please refer to chart* # 4). Moreover, deviation from the phase of robust macro-economic scenario we enjoyed during 2013 to 2017 has contributed to reversal of FPI flows as evidenced through the first few months of 2018.

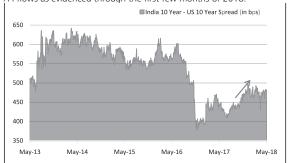


Chart # 4: Widening of spreads between 10 Year government bond yields of India & US (as on May 22, 2018)

The turn of FY 2017 – 18 witnessed a series of sweeteners announced by the government to keep bond yields stable. Lower than expected borrowing in H1 FY 2018 – 19, allowing banks to spread losses over four quarters, borrowing calendar spreads across the tenors (as against heavy issuances in 10 years and above), higher component of floaters (lower mark to market impact) and a monetary policy document which carefully underlined the waning pressures on inflation.

The sweeteners had a very short shelf life as resumption of government bond auctions tested the fading risk appetite of the markets.

Be aware vs Beware!!

Whilst the MPC decision documents have been highlighting the risks along with its possible mitigants; the MPC minutes have been more explicit and forthcoming on the key risks on the horizon.

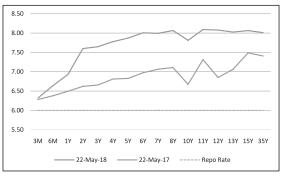


Chart # 5: India sovereign yield curve shifts up from a year before while repo is unchanged

This monthly narration of 'be aware vs beware' has contributed to the upward shift in the yield curve (as seen in chart # 5) accompanied with intense volatility. Since the inception of the MPC structure for monetary policy decisions markets have been grappling with understanding the outlook of committee from a medium term perspective. To cite an example; the last two monetary policy decisions witnessed 10 - 15 bps softening of yields on the day of the policy meeting. The release of minutes of the same policy meeting contributed to the rise in yields of 10 - 15 bps. With the large group of academia at MPC; it is understandable that there would be gaps in theory and practical aspects of markets. That said, lack of consistency in communication, has adversely impacted the risk appetite for bonds.

To put things in perspective; yields on two year bond issued by government of India in the first week of April have hardened by 75 bps and notably the auctions in the shorter end of the yield curve are getting devolved (lack of participation and hence primary dealers need to absorb the devolved amounts for auctions to succeed). Adjacent *chart #* 6 denotes the extent of rise in money market yields through the month of April, which historically has been one the better months for money market instruments.

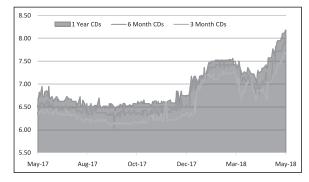


Chart # 6: Money Market rates – 1 Year, 6 Month and 3 Month CDs (as on May 22, 2018)

As this monthly saga continues (MPC meeting and MPC minutes), bond markets will behave like those students who struggle to understand their teacher but still need to clear their exams for the desired results (returns)!!

Government measures v/s Fundamentals:

Indian bond markets have been in this phase in the past. Whilst we maintain that we don't repeat our mistakes; every few years in order to fast track growth we end up being adventurous which at times ends up in inventing new mistakes!! If we look back at phase of revival in growth in the recent past; barring 2003-2007 where private investment contributed to growth, 2009-2013 and 2017 onwards has witnessed growth revival courtesy increased government spending (i.e. fiscal expansion).

Similar to 2009-13, the revival in growth is fed by fiscal expansion. Private investment have remained muted and hence in the current phase of global growth, (so far) India's participation has been relatively muted. Increased consumption reflects in higher imports and as the import bill gets puffed up by elevated crude prices the current account deficit widens increasing the dependency on the FPI and FDI (Foreign Direct Investment) flows to fund the widening deficit (please refer to chart # 7 for FPI investments in debt and equity markets).

Herein we have both, fiscal and current account deficits widening and more importantly increased dependency on FPI to fund the twin deficits. This was evidenced in the recent changes to FPI investments in Indian bond markets. Government has sought to invite 'riskier' capital to fund its deficits by allowing FPI's to invest in short end instruments. Traditionally FPI investments in emerging markets has been characterised by high real rates, macro and political stability coupled with a less volatile currency. If we can demonstrate these characteristics on a consistent basis, FPIs could help to fund our twin deficits. Barring high rates, other factors have not been conducive for FPI investment leading to a net flow through the first four months of 2018.

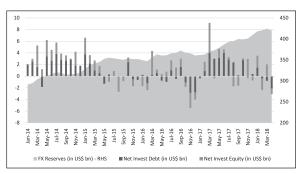


Chart # 7: Net Foreign investment in Debt and Equities and FX reserves in US\$ billion (up to April 2018)

With the factors for macro stability moving away from improvement markets have been pricing the risks evidenced in the flattening of the yield curve. Inability to understand RBI communiqué has added to volatility at the shorter end of the curve. SDL supply has been erratic as states have just issued close to 50% of the scheduled borrowing in April.

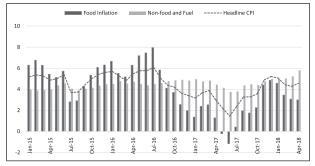


Chart # 8: Headline Inflation prints inching higher

Lack of appetite has been evidenced in the auctions wherein RBI has devolved three of four auctions held so far in April. Investor demand in long end bonds has remained steady whilst short end bonds have witnessed higher devolvement indicating governments disinterest to auction bonds at higher yields.

With the inflation prints expected to remain sticky at 4.5% – 5% levels (*please refer to chart # 8*); government's ability to mop up revenues will remain the key highlight to monitor. GST (Goods and Service Tax) revenues are still running below the required run rate although the government is expecting a lot of catching up in the later part of this fiscal. Lest we forget, unlike in the past, the government is scheduled to borrow 50% in second half of FY 2018-2019 (as against 35% in the past). If the government's GST revenues were not able to meet the required targets, the risk of fiscal dilution will remain open. Alternately, if the government's revenue expectations were to be met, it could mark as sharp increase in GDP growth. With the tax compliance close to 65%, any further increase in tax base may not provide a proportionate increase in tax revenues. It is also important to note that a sharp revival in growth can come with its usual side effects of higher import bill (CAD) and elevated inflation.

In the past, the fight between government measures and fundamentals has been won by the latter. Ability of the government to improve the fundamentals will remain the key determinant for the scales to swing in favour of sustained softening of yields. That said, unless the global situation deteriorates on the rates front we do not foresee a series of rate hikes. Central banks may be forced to act on interest rates as a defence to stem the depreciating bias on currency.

RBI has other of ammunitions in its armour to check the fall in currency as well as bond prices (high yields).

- Tweaks in borrowing calendar
- Increase in FPI limits
- Open Market Operations
- Increase in FALLCR (Extent of SLR that banks are allowed to dip to meet LCR norms)
- Increase in HTM (Held to Maturity)
- Increase in SLR (Statutory Liquidity Ratio)
- NRI (Non-Resident Indian) Deposits

Lastly, we often hear parallels to 2013 episode of spike in interest rates (also popularly known as Taper Tantrum). To put things in perspective we have highlighted key data points during 2009 (seeding of crisis), 2013 (peak of crisis) and today.

	2009	2013	2018
Fiscal Deficit	6.0	4.8	3.5
CAD	1.8	4.8	1.8
Inflation (CPI)		9.4	4.3
Growth	8.5	5.0	6.6
US 10 Year Yield	3.1	1.7	3.0
India 10 Year Yield	6.4	7.4	7.7
USD/INR	49.7	54.7	67.3
Foreign Exchange Reserves (USD Bln)	260	292	420

At least the numbers do not indicate that things are as bad as they are made out to be!!! Just need to be aware as things evolve.

High Rates - Opportunity or a curse?

If the borrowing cost for the government goes up by 100bps, the borrowing costs in the system are bound to go up. Rise in borrowing costs; a curse for borrowers, is certainly an opportunity for investors to lock-in higher yields without diluting the credit and market risk profile of investments.

With a wide range of moving points in offshore as well as onshore economies; all asset class will be prone to increased volatility. Mutual fund schemes bearing low duration and high credit rating have borne the brunt of sell-off in short term rates. That said, at higher yields the funds mechanism to self-correct increases owing to higher accruals and lower duration.

To have the desired investment outcome, the investment horizon should be closely matched with the interest rate risk of the mutual fund scheme. The following fixed income mutual fund schemes of DSP BlackRock Mutual Fund have clearly defined interest rate risk boundaries:

Scheme Interest Rate Risk of the scheme						
DSP BlackRock Liquidity Fund 30 to 45 days						
DSP BlackRock Money Manager Fund 3 months to 6 months						
DSP BlackRock Low Duration Fund 6 months to 12 months						
DSP BlackRock Savings Fund	less than 1 year					
DSP BlackRock Banking & PSU Debt Fund	1.5 years to 2.5 years					
DSP BlackRock Short Term Fund	1.5 years to 2.5 years					
DSP BlackRock Credit Risk Fund 1.5 years to 2.5 years						
DSP BlackRock Bond Fund	2.5 years to 3.5 years					

b. Equity Market

2018 will mark the fourth year of the Modi Government in office and the penultimate year before the general elections scheduled for April-May 2019. With the Dec 2017 state election victories for the BJP/NDA in Gujarat and Himachal Pradesh, markets may heave a sigh of relief. However, the question remains: Will the government stick to the path of economic reforms, or focus on politics (read populism), before 2019?

We would place our bets on reforms, and we base this on a number of factors including potential of easier implementation of reforms since 19 out of 29 states in India are now under BJP/NDA rule. Several reforms including improvements to the Direct Tax Code, e-way bill, real-estate sector, banking sector among others are on the anvil. The reforms agenda has also been recognized globally - India has jumped 30 spots in the World Bank's Ease of Doing Business ranking. Healthy foreign inflows in CY 2017 on the back of reforms are another factor.

The Government reforms over the past couple of years could broadly be broken into three main categories: a) Crackdown on black money b) Financial inclusion through Aadhaar and Jan Dhan bank accounts and c) Direct benefit transfer (DBT) of subsidies. These are critical long term structural reforms in our view, the benefits of which will be realized over the next few years. And as we had anticipated, these caused near term pain to growth and earnings.

However, this did not stop Indian equities from rallying sharply in 2017 - up ~33% in USD terms or ~28% in INR terms. The obvious question has been on high valuations and its sustainability. We think this run up has been a part of the broader EM rally and that India is not an outlier. Markets are certainly at a high but valuations are not. An earnings catch-up could certainly help sustain these valuations. We expect corporate earnings to see a broad based

recovery in FY19 and FY20. Along with the positive base effect, a mix of global cyclicals (metals), autos, oil marketing companies and banks may be the key drivers for this.

After hitting a low of 5.7% in Q1 FY18, GDP growth recovered to 6.5% in Q2 FY18 (revised upward from 6.3%), and to 7.2% in Q3 FY18. With demonetization behind us, implementation of the 7th pay commission along with the higher government spending on the rural segment could help support demand. This should benefit consumer facing companies like staples, consumer durables and other under-penetrated sub sectors which will also benefit from initiatives on "Housing for All" and "Power for All".

On the investment front, private sector capex may remain subdued as corporates continue to operate at lower utilizations of ~70%. As a reference, ~80% utilization was the threshold for new capex growth last time around. However, new capex may be replaced by inorganic acquisition of existing idle capacities spurred by sales through the National Company Law Tribunal (NCLT). The onus will then likely lie on the Government to drive investments. If private capex does revive however, it is likely to be swift, given the inherent efficiencies of the private sector.

On the flows front, we expect domestic flows (led by mutual funds) to continue to outpace foreign flows for the fourth year in a row in 2018, as India is finally witnessing a shift from physical to financial savings which looks more structural. EMs have seen equity inflows of ~70 billion in 2017 so far which is after four years of net outflows from EMs. Global portfolio managers are underweight EM equities, leaving more room for additional buying in EMs and India.

The INR continues to remain one of the better performing currencies since the Taper Tantrum in 2013 and has also been amongst the least volatile. We expect this trend to continue over the next few years with RBI committed to keeping the currency stable and with the improvement in forex reserves and FDI. On the global front, while more rate hikes in 2018 by the US Fed are highly anticipated, we believe the disruption to EM equities and currencies will be temporary, if at all, especially if the rate increases are a function of growth coming back in the world's largest economy. This should eventually be positive for exporting countries like India and other EMs in general. A rise in global GDP growth bodes well for global trade which has been subdued over the past few years.

While the broad outlook for India may remain positive, we believe there are certain risks which investors must consider. These include a shortfall in the yearly GST collection which could negatively impact the fiscal deficit, rising oil prices which could lead to higher current account deficit, rising inflation (higher oil and food price base effect) and geo-politics (China's growing influence and strength in the region).

Below are four key themes that we believe could drive growth in 2018 and beyond:

- 1. Increase in per-capita GDP boosting the India consumption story and a consequent shift from unorganized to organized sectors.
- 2. Penetration of financial services (retail and corporate credit, insurance, asset managers).
- 3. The next investment cycle led by govt. capex on Oil & Gas, Defense, Roads, Railways, Urban Infra.
- 4. Export opportunities in segments vacated by China, such as textiles and specialty chemicals.

Consequently, we are attempting to reflect these themes within our portfolios.

2017 has been a very healthy year for equity markets across the board. Going into 2018, we believe market returns are more likely to be linked to earnings growth, given that valuations are already above average. As seen over the last year, bottom-up stock picking has created considerable alpha, and investors therefore may need to identify the right combination of stocks and sectors that can outperform the broader market.

VI. BUSINESS OPERATIONS

Average Assets under Management of the Fund for the quarter ended March 31, 2018 stood at ₹ 86,325.70 crore. The Fund managed <u>33</u> open ended schemes and 26 closed ended schemes as on March 31, 2018.

During the financial year 2017-2018, following Equity, FMP's & DAF's scheme were launched by the Fund:

Sr. No.	Name of the Scheme	NFO launch date	Subscriptions received in NFO (₹ in crs)
1	DSP BlackRock FMP - Series 210 - 36M	11-Apr-17	54.65
2	DSP BlackRock FMP - Series 211 - 37M	25-Apr-17	25.37
3	DSP BlackRock Equal Nifty 50 Fund	29-Sep-17	140.64

Sr. No.	Name of the Scheme	NFO launch date	Subscriptions received in NFO (₹ in crs)
4	DSP BlackRock ACE - Series 1	17-Nov-17	592.44
5	DSP BlackRock FMP - Series 217 - 40M	28-Dec-17	124.15
6	DSP BlackRock Arbitrage Fund	15-Jan-18	205.91
7	DSP BlackRock FMP - Series 218 - 40M	09-Jan-18	27.28
8	DSP BlackRock FMP - Series 219 - 40M	17-Jan-18	227.03
9	DSP BlackRock FMP - Series 220 - 40M	12-Feb-18	231.26
10	DSP BlackRock ACE - Series 2	16-Feb-18	80.45
11	DSP BlackRock FMP - Series 221 - 40M	20-Feb-18	233.80
12	DSP BlackRock Liquid ETF	22-Feb-18	35.33
13	DSP BlackRock FMP - Series 222 - 3M	26-Feb-18	228.58
14	DSP BlackRock FMP - Series 223 - 39M	08-Mar-18	287.28
15	DSP BlackRock FMP - Series 224 - 39M	12-Mar-18	251.63
16	DSP BlackRock FMP - Series 226 - 39M	15-Mar-18	426.33
17	DSP BlackRock FMP - Series 227 - 39M	20-Mar-18	143.25

VII. INVESTOR SERVICES

The Fund services a client base of more than 5 million accounts across India through its 38 offices and 211 Investor Service Centres (ISCs) of its Registrar and Transfer Agent, Computer Age Management Services Pvt. Ltd. (CAMS). Our dedicated Call Centres at Chennai, New Delh and Mumbai offer continuous and uninterrupted services to investors and distributors.

For the convenience of investors, various new services & facilities were introduced during the year.

- Introduced Hindi Interactive Voice Response (IVR) for the call centre in addition to the English IVR for the benefit of investors.
- Recently launched Investor Statement of Accountfacility on our website <u>www.dspblackrock.com/isoa</u> which is a self-service page to get account statements instantly. Investors can choose from various statement periods like current financial year, previous financial year, since inception or any specific period.
- Two new SIP / STP dates viz 5th and 20th of the month were added taking the total number of SIP/ STP dates to 10 dates from which the investors can choose
- Introduced more frequencies like Weekly, Half yearly, Yearly frequency in Systematic Transfer Plan in addition to the existing Daily, Monthly and Quarterly frequencies giving the investors the flexibility to plan their investments better. Similarly introduced Half yearly and Yearly frequency in Systematic Withdrawal Plan.
- Systematic Transfer Plan & Systematic Withdrawal Plan registration facility is now available through SMS & Call Centre in addition to Purchase, Redemption, Switch and SIP.
- Facility for investors to redeem, switch, start STP, SWP by sending a sms or calling up the Call Centre in case their mobile number is registered in the folio. Through this facility, an investor can carry out certain transactions even if the One Time Mandate is not registered in the folio.
- Launched Aadhaar based eKYC which is a paperless process of getting KYC done for investors. Investors having Aadhaar can get their KYC done electronically without having the need to visit any branches and submit physical documents.

VIII. INVESTOR COMPLAINTS

The Trustees were pleased to note that the grievances, complaints and queries of investors and distributors were resolved promptly by the Client Response Team of the AMC. There were 435 complaints received during the financial year 2017-18 which were all redressed within a reasonable time. The statement giving details of redressal of complaints received during the financial year is given in Annexure III attached to this Report.

The Trustees strongly advise investors to regularly check their account statements issued by the Fund and inform the AMC should there be any difference in the investors' details or the transaction details as reflected in the account statement. Investors are requested to reconcile their bank account statements with the account statement sent by the Fund and contact the AMC in case of any non receipt of dividend / redemption proceeds. Investors can approach any of the AMC offices or contact the Call Centre for claiming the same.

We also advise investors to register their email address and mobile numbers to get alerts on their financial and non financial transactions. We take this

opportunity to encourage investors to provide their valuable feedback by email at <u>service@dspblackrock.com</u> or call us on 1800 200 4499.

IX. SIGNIFICANT ACCOUNTING POLICIES

Accounting policies for preparation of financial statements of all the schemes are in accordance with the Securities Exchange Board of India (Mutual Funds) Regulations, 1996 and circulars issued thereunder.

X. DISTRIBUTION OF INCOME

DSPBRMF has declared dividends in various Schemes during the financial year 2017–2018. Details of dividend declared are available on the website.

XI. UNCLAIMED DIVIDENDS AND REDEMPTION AMOUNTS

Unitholders are requested to regularly check regarding receipt of dividends, redemption proceeds to ensure that no payment to the unitholders is lying unclaimed by them. The Fund also endeavours to follow up with the investors and distributors for redemption payment and divided payment instrument not encashed by the investor, within 90 days of sending the instrument.

As on March 31, 2018, the Fund has **49,082** unclaimed Dividend cases amounting to ₹ **102,013,690.13** and **2,465** unclaimed Redemption cases amounting to ₹ **89,806,001.48**. The unclaimed amounts have been invested in line with the SEBI circular no. SEBI/HO/IMD/DF2/CIR/P/2016/37 dated February 25, 2016 in the DSP BlackRock Savings Fund - Unclaimed Plan in the Investors' folio only. Scheme wise details of the same are given in Annexure IV.

XII. LARGE HOLDING IN THE SCHEMES (I.E. IN EXCESS OF 25% OF THE NET ASSETS) AS ON MARCH 31, 2018

There were no large holdings in any of the schemes of the Fund as on March 31, 2018.

XIII. PROXY VOTING POLICY

- a. In terms of the SEBI circular no SEBI/IMD/CIR No 18 / 198647 /2010 dated March 15, 2010, the Fund has adopted the Proxy Voting Policy and Procedures ('the Policy') for exercising voting rights in respect of securities held by the Schemes. The Policy is attached as Annexure V.
- b. During the FY 2017–2018, the proxy voting was exercised by the AMC for and on behalf of the schemes of the Fund in 2,106 general meeting resolutions (including postal ballots and Bond/Debenture holder meeting) of 293 companies.

The details of voting (resolutions) at general meetings (including postal ballots and Bond/Debenture holder meeting) are as follows:

Summary of Votes cast during the F.Y. 2017–2018

	Quarter	Total no. of	Brea	ak-up of Vo	ote decision
		resolutions	For	Against	Abstained
EV 2017 10	April 17- June 17 July 17 – Sept 17	198	174	3	21
r. t. 2017 - 18	July 17 – Sept 17	1711	1575	31	105
	Oct 17 – Dec17	118	104	7	7
	Jan 18- March 18	79	73	3	3

Annexure IA

- c. In terms of the requirement of SEBI circular ref. no. CIR/IMD/DF/05/2014 dated March 24, 2014; the AMC has obtained certification from M/s. M. P. Chitale & Co., Chartered Accountants on the voting report for the period 2017-18. The certificate dated April 10, 2018 issued by M/s. M. P. Chitale & Co., Chartered Accountants is attached as Annexure VI.
- Please refer to Annexure VII for complete voting details for the period 2017-18 in the SEBI prescribed format.

XIV. STATUTORY DETAILS

DSP BlackRock Mutual Fund was set up as a Trust and the settlors/sponsors are DSP ADIKO Holdings Pvt. Ltd. & DSP HMK Holdings Pvt. Ltd. (collectively) and BlackRock Inc. The Trustee and Investment Manager to the Fund are DSP BlackRock Trustee Company Pvt. Ltd. and DSP BlackRock Investment Managers Pvt. Ltd. respectively. The Sponsors are not responsible or liable for any loss resulting from the operation of the Schemes of the Fund beyond their initial contribution (to the extent contributed) of ₹ 1 lakh for setting up the Fund, and such other accretions/additions to the same, if any . The price and redemption value of the units, and income from them, can go up as well as down with fluctuations in the market value of its underlying investments in securities. Full Annual Report shall be disclosed on the website (www.dspblackrock.com) and shall be available for inspection at the Head Office of the Mutual Fund at $10^{\rm m}$ Floor, Mafatlal Centre, Nariman Point, Mumbai - 400021. On written request, present and prospective unit holder/investor can obtain a copy of the trust deed and the full annual report of the Fund/ AMC.

XV. ACKNOWLEDGEMENTS

The Trustees wish to thank the Government of India, the Securities and Exchange Board of India (SEBI), the Reserve Bank of India (RBI) and the Association of Mutual Funds in India (AMFI) for their support and guidance.

The Trustees would also like to thank the Auditors, Custodian, Fund Accountant, Registrar & Transfer Agent, Bankers, Distributors, Brokers, Stock Exchanges, Depositories, KYC Registration Agencies, CERSAI and all other service providers for their valuable support.

The Trustees also wish to thank all the Unitholders for their continued faith in the Fund and their strong support.

For and on behalf of DSP BlackRock Trustee Company Pvt. Ltd.

Sd/-Mr. Shitin Desai Director DIN No.: 00009905

Place: Mumbai Date: 26 June, 2018 Sd/-Ms. S. S. N. Moorthy Director DIN No.: 06508812

INVESTMENT OBJECTIVES, ONE YEAR AND SINCE INCEPTION PERFORMANCE VIS-À-VIS BENCHMARKS, CLOSING ASSETS UNDER MANAGEMENT AS ON MARCH 31, 2018 OF ALL OPEN ENDED SCHEMES OF DSP BLACKROCK MUTUAL FUND, DSP BLACKROCK 3 YEARS CLOSE ENDED EQUITY FUND, DSP BLACKROCK A.C.E. FUND – SERIES 1 AND DSP BLACKROCK A.C.E. FUND – SERIES 2

	. ۽ ھ	s at	÷	Plan	ate/ it	1 Year Performance		Since Inception performance		s as on , 2018/ / Date Cr.)
6. No		Investment Objectives	Benchmark		Inception Date/ Allotment	Scheme^*	Benchmark	Scheme^*	Benchmark	Net Assets a March 31, 2 Maturity D (₹ in Cr
ſ	DSP BlackRock Equity Fund	To generate long term capital appreciation, from a	Nifty 500 TR##	Regular	29-Apr-97	12.48%	12.87%	20.20%	14.86%	2,291.50
		portfolio that is substantially constituted of equity securities and equity related securities of issuers domiciled in India.		Direct	1-Jan-13	13.33%	12.87%	15.17%	13.90%	230.85
2	2 DSP BlackRock Technology.com Fund**	To generate long term capital appreciation and the secondary objective is income generation and the distribution of dividend from a portfolio constituted or equity and equity related securities concentrating on the investment focus of the scheme.	BSE Teck	Regular	16-May-00	-6.28%	-1.48%	9.83%	5.94%	35.45
				Direct	2-Jan-13	-5.75%	-1.48%	13.27%	12.34%	3.71
3	DSP BlackRock Equity Opportunities Fund (Erstwhile	To seek to generate long term capital appreciation from	Nifty 500 TR##	Regular	16-May-00	10.92%	12.87%	18.62%	15.23%	4,332.11
		a portfolio that is substantially constituted of equity and equity related securities of large and midcap companies. From time to time, the fund manager will also seek participation in other equity and equity related securities to achieve optimal portfolio construction.		Direct	1-Jan-13	12.19%	12.87%	18.22%	13.90%	736.54

	e.	t s	÷		ate/ nt		'ear mance		ception mance	as on 018/ ate
Sr. No.		Investment Objectives	Benchmark	Plan	Inception Date/ Allotment	Scheme^ *	Benchmark	Scheme^ *	Benchmark	Net Assets as c March 31, 2018 Maturity Date (₹ in Cr.)
4	DSP BlackRock Top 100 Equity Fund	To generate capital appreciation, from a portfolio that is substantially constituted of equity securities and equity related securities of the 100 largest corporates, by market		Regular Direct	10-Mar-03 1-Jan-13	8.17% 8.93%	12.12% 12.12%	21.75% 11.64%	18.99% 12.77%	2,368.19 598.53
5	DSP BlackRock India T.I.G.E.R. Fund (The	capitalisation, listed in India. To generate capital appreciation, from a portfolio that is	S&P RSE 100 TR##	Regular	11-Jun-04	12.24%	12.12%	17.66%	16.51%	1,322.99
	Infrastructure Growth and Economic Reforms Fund)	substantially constituted of equity securities and equity related securities of corporates, which could benefit from structural changes brought about by continuing liberalization in economic policies by the Government and/or from continuing investments in infrastructure, both by the public and private sector.	S&P BSE 100 TR##	Direct	1-Jan-13	12.95%	12.12%	14.97%	12.77%	164.47
6	DSP BlackRock Midcap Fund (Erstwhile known as DSP BlackRock Small and Mid Cap Fund)	To seek to generate long term capital appreciation from a portfolio that is substantially constituted of equity and	TR##	Regular	14-Nov-06	10.82%	10.25%	16.10%	13.79%	4,629.69
		equity related securities of midcap companies. From time to time, the fund manager will also seek participation in other equity and equity related securities to achieve optimal portfolio construction.	Nifty Midcap 100	Direct	1-Jan-13	11.77%	10.25%	21.55%	17.49%	629.47
7	DSP BlackRock Tax Saver Fund	To generate medium to long-term capital appreciation from a diversified portfolio that is substantially constituted		Regular	18-Jan-07	8.84%	12.87%	14.28%	10.23%	3,563.44
		of equity and equity related securities of corporates, and to enable investors avail of a deduction from total income, as permitted under the Income Tax Act, 1961 from time to time.	NITTY 500 TK##	Direct	1-Jan-13	10.16%	12.87%	18.36%	13.90%	476.16
8	DSP BlackRock Small Cap Fund (Erstwhile known as DSP BlackRock Micro Cap Fund)	participation in other equity and equity related securities C, to achieve optimal portfolio construction.	CAP Index TR##	Regular	14-Jun-07	8.15%	18.55%	18.52%	9.56%	4,957.87
			S&P BSE SMALL	Direct	1-Jan-13	8.56%	18.55%	28.18%	18.27%	887.65
9	DSP BlackRock Natural Resources and New Energy Fund	To generate capital appreciation and provide long term growth opportunities by investing in equity and	Composite Benchmark4	Regular	25-Apr-08	11.53%	10.46%	13.08%	4.59%	286.54
		term growth opportunities by investing in equity and equity related securities of companies domiciled in India whose prodominant economic activity is in the (a)		Direct	3-Jan-13	12.35%	10.46%	19.97%	8.40%	144.15
10	DSP BlackRock Focus Fund (Erstwhile known as DSP BlackRock Focus 25 Fund)	To generate long-term capital growth from a portfolio of equity and equity-related securities including equity	S&P BSE 200 TR##	Regular	10-Jun-10	7.23%	12.49%	10.55%	11.26%	1,811.70
		of equity and equity-related securities including equity derivatives. The portfolio will consist of multi cap companies by market capitalisation. The Scheme will hold equity and equity-related securities including equity derivatives, of upto 30 companies. The Scheme may also invest in debt and money market securities, for defensive considerations and/or for managing liquidity requirements.		Direct	1-Jan-13	8.05%	12.49%	14.28%	13.59%	1,018.63
11	DSP BlackRock World Gold Fund	To generate capital appreciation by investing predominantly in units of BlackRock Global Funds - World		Regular	14-Sep-07	-13.14%		0.83%	-0.03%	169.21
		predominantly in units of BlackRock Global Funds - World Gold Fund (BGF-WGF). The scheme may, at the discretion of the Investment Manager, also invest in the units of other similar overseas mutual fund schemes, which may constitute a significant part of its corpus. The Scheme may also invest a certain portion of its corpus in money market securities and/or money market/liquid schemes of DSP BlackRock Mutual Fund, in order to meet liquidity requirements from time to time.	FISE GOID MINE	Direct	2-Jan-13	-12.73%	-5.16%	-9.09%	-8.44%	35.54
12	DSP BlackRock World Energy Fund	To generate capital appreciation by investing predominantly in the units of BlackRock Global Funds – World Energy Fund (RGE-WEF) and BlackRock Global	Benchmark2	Regular	14-Aug-09	2.02%	6.55%	2.66%	9.10%	14.57
		World Energy Fund (BGF-WEF) and BlackRock Global Funds-New Energy Fund (BGF-NEF). The Scheme may, at the discretion of the Investment Manager, also invest in the units of other similar overseas mutual fund schemes, which may constitute a significant part of its corpus. The Scheme may also invest a certain portion of its corpus in money market securities and/or money market/liquid schemes of DSP BlackRock Mutual Fund, in order to meet liquidity requirements from time to time.	Denchinarkz	Direct	3-Jan-13	2.25%	6.55%	2.13%	6.58%	3.30

Annual Report 2017-2018: Live and Matured FMP

	e.		논		ate/ nt		ear mance	Since Inception performance		as on 018/ ate
Sr. No.	Name of the Scheme	Investment Objectives	Benchmark	Plan	Inception Date/ Allotment	Scheme^^*	Benchmark	Scheme^^*	Benchmark	Net Assets as on March 31, 2018/ Maturity Date (₹ in Cr.)
13	DSP BlackRock World Mining Fund	To seek to generate capital appreciation by investing predominantly in the units of BlackRock Global Funds - World Mining Fund (BGF - WMF). The scheme may, at the discretion of the Investment Manager, also invest in	Mining Constrained Weights Net Total	Regular	29-Dec-09	15.10%	17.20%	-2.78%	0.65%	14.68
		the units of other similar overseas mutual fund schemes, which may constitute a significant part of its corpus. The scheme may also invest a certain portion of its corpus in money market securities and/or money market/liquid schemes of DSP BlackRock Mutual Fund (Fund), in order to meet liquidity requirements from time to time.		Direct	3-Jan-13	15.76%	17.20%	-5.37%	-2.00%	16.90
14	DSP BlackRock World Agriculture Fund	To generate capital appreciation by investing predominantly in the units of BlackRock Global Funds -	DAX Global Agribusiness Index	Regular	19-Oct-11	3.74%	8.38%	6.72%	9.58%	25.61
		World Agriculture Fund (BGF - WAF). The Scheme may, at the discretion of the Investment Manager, also invest in the units of other similar overseas mutual fund schemes, which may constitute a significant part of its corpus. The Scheme may also invest a certain portion of its corpus in money market securities and/or money market/liquid schemes of DSP BlackRock Mutual Fund, in order to meet liquidity requirements from time to time. It shall be noted 'similar overseas mutual fund schemes' shall have investment objective, investment strategy and risk profile/ consideration similar to those of BGF – WAF.		Direct	2-Jan-13	4.09%	8.38%	4.31%	6.36%	3.41
15	DSP BlackRock US Flexible* Equity Fund	The primary investment objective of the Scheme is to seek capital appreciation by investing predominantly in units of BlackBock Global Funds LIS Elevible Equity	Russell 1000	Regular	3-Aug-12	12.09%	12.92%	14.65%	17.52%	90.29
	*The term "Flexible" in the name of the Scheme signifies that the Investment Manager of the Underlying Fund can invest either in growth or value investment characteristic securities placing an emphasis as the market outlook warrants.	in units of BlackRock Global Funds US Flexible Equity Fund (BGF - USFEF). The Scheme may, at the discretion of the Investment Manager, also invest in the units of other similar overseas mutual fund schemes, which may constitute a significant part of its corpus. The Scheme may also invest a certain portion of its corpus in money market securities and/or money market/liquid schemes of DSP BlackRock Mutual Fund, in order to meet liquidity requirements from time to time. It shall be noted 'similar overseas mutual fund schemes' shall have investment objective, investment strategy and risk profile/ consideration similar to those of BGF - USFEF.		Direct	3-Jan-13	12.90%	12.92%	15.53%	18.00%	79.03
16	DSP BlackRock Dynamic Asset Allocation Fund	To generate capital appreciation by managing the asset allocation between specified equity mutual funds schemes and debt mutual funds schemes of DSP BlackRock	35+65 - Aggressive Index	Regular	6-Feb-14	5.57%	9.96%	8.84%	14.92%	796.71
		Mutual Fund. The Scheme will dynamically manage the asset allocation between the specified equity mutual funds schemes and debt mutual funds schemes of DSP BlackRock. Mutual Fund based on the relative valuation of equity and debt markets. The Scheme may also invest a certain portion of its corpus in money market securities and/ or money market/liquid schemes of DSP BlackRock Mutual Fund, in order to meet liquidity requirements from time to time.	35+65 - Aggressive Index	Direct	6-Feb-14	6.45%	9.96%	9.75%	14.92%	35.04
17	DSP BlackRock Equity & Bond Fund (Erstwhile known as DSP BlackRock Balanced Fund)	To seek to generate long term capital appreciation and current income from a portfolio constituted of equity and equity related securities as well as fixed income securities	35+65 - Aggressive	Regular	27-May-99	8.43%	9.96%	15.13%	NA	6,210.57
		(debt and money market securities).	CRISIL Hybrid 35+65 - Aggressive Index	Direct	1-Jan-13	9.72%	9.96%	14.55%	12.05%	613.13
18	DSP BlackRock Regular Savings Fund (Erstwhile known as DSP BlackRock MIP Fund (Monthly income is not assured and is subject to availability of	To seek to generate income, consistent with prudent risk, from a portfolio which is substantially constituted of quality debt securities. The Scheme will also seek to	CRISIL Hybrid 85+15 - Conservative Index	Regular	11-Jun-04	6.41%	6.26%	9.81%	8.49%	430.97
	distributable surplus))	generate capital appreciation by investing a smaller portion of its corpus in equity and equity related securities of issuers domiciled in India.	CRISIL Hybrid 85+15 - Conservative Index	Direct	2-Jan-13	7.20%	6.26%	9.95%	9.41%	9.30
19	DSP BlackRock Liquidity Fund	To generate a reasonable return commensurate with low risk and a high degree of liquidity, from a portfolio	Index	Regular	23-Nov-05	6.72%	6.84%	7.61%	7.40%	4,072.94
		constituted of money market securities and high quality debt securities.	Crisil Liquid Fund Index	Direct	31-Dec-12	6.86%	6.84%	8.20%	8.09%	10,036.84
20	DSP BlackRock Money Manager Fund	To generate returns commensurate with risk from portfolio constituted of money market securities and/or	Crisil Liquid Fund	Regular	31-Jul-06	6.26%	6.84%	7.46%	7.50%	2,153.74
		debt securities.	Crisil Liquid Fund Index	Direct	1-Jan-13	7.06%	6.84%	8.49%	8.09%	1,263.91
21	DSP BlackRock Strategic Bond Fund ^s	To generate optimal returns with high liquidity through active management of the portfolio by investing in high	Crisil Composite Bond Fund Index	Regular	12-Nov-08	3.04%	5.10%	7.78%	8.21%	717.33
		quality debt and money market securities.	Crisil Composite Bond Fund Index	Direct	1-Jan-13	3.40%	5.10%	8.56%	8.57%	678.67
22	DSP BlackRock Credit Risk Fund (Erstwhile known as DSP BlackRock Income Opportunities Fund)	To seek to generate returns commensurate with risk from a portfolio constituted of money market securities and/	Composite	Regular	13-May-03	6.44%	5.63%	7.31%	6.92%	6,286.84
	16	or debt securities.	Composite Benchmark5	Direct	1-Jan-13	7.08%	5.63%	9.62%	8.57%	899.80

	e.	t s	ž		ate/ it		'ear mance	Since Inception performance		s on 018/ ate
Sr. No.	Name of the Scheme	Investment Objectives	Benchmark	Plan	Inception Date/ Allotment	Scheme^ *	Benchmark	Scheme^ *	Benchmark	Net Assets as on March 31, 2018/ Maturity Date (₹ in Cr.)
23	DSP BlackRock Short Term Fund	To generate returns commensurate with risk from a portfolio constituted of money market securities and/or		Regular	9-Sep-02	6.01%	6.16%	7.20%	7.16%	901.51
		debt securities.	Crisil Short Term Bond Fund Index	Direct	1-Jan-13	6.80%	6.16%	8.88%	8.55%	2,714.62
24	DSP BlackRock Bond Fund	To generate an attractive return, consistent with prudent risk, from a portfolio which is substantially constituted of high quality debt securities, predominantly of issuers domiciled in India. As a secondary objective, the scheme will seek capital appreciation.	Short Term Bond Fund Index +	Regular	29-Apr-97	6.72%	5.63%	8.50%	NA	470.61
			50% of CRISIL Short Term Bond Fund Index + 50% of CRISIL Composite Bond Fund Index	Direct	1-Jan-13	7.19%	5.63%	8.74%	8.57%	379.71
25	DSP BlackRock Government Securities Fund	To generate income through investment in Central Government Securities of various maturities.	ICICI Securities Li-Bex	Regular	30-Sep-99	2.54%	4.56%	9.63%	10.92%	54.80
			ICICI Securities Li-Bex	Direct	1-Jan-13	3.37%	4.56%	7.88%	9.02%	190.86
26	DSP BlackRock Savings Fund (Erstwhile known as DSP BlackRock Treasury Bill Fund)	To generate income through investment in a portfolio CR comprising of Treasury Bills and other Central Government Ind Securities with a residual maturity less than or equal to 1	CRISIL Liquid Fund Index	Regular	30-Sep-99	6.19%	6.84%	6.85%	NA	15.17
		Securities with a residual maturity less than or equal to 1 year.	CRISIL Liquid Fund Index	Direct	1-Jan-13	6.46%	6.84%	7.88%	8.09%	7.86
27	DSP BlackRock Banking & PSU Debt Fund	To generate income and capital appreciation by primarily CRI's investing in a portfolio of high quality debt and money Bon market securities that are issued by banks and public CRI	CRISIL Short Term Bond Fund Index	Regular	14-Sep-13	6.07%	6.16%	8.82%	8.81%	488.71
			CRISIL Short Term Bond Fund Index	Direct	14-Sep-13	6.33%	6.16%	9.18%	8.81%	1,274.08
28	DSP BlackRock Global Allocation Fund	The primary investment objective of the Scheme is to seek capital appreciation by investing predominantly in	Composite	Regular	21-Aug-14	6.12%	11.59%	3.96%	7.42%	19.98
		seek capital appreciation by investing predominantly in units of BlackRock Global Funds - Global Allocation Fund (BGF - GAF). The Scheme may also invest in the units of other similar overseas mutual fund schemes which may constitute a significant part of its corpus. The Scheme may also invest a certain portion of its corpus in money market securities and/ or money market/liquid schemes of DSP BlackRock Mutual Fund, in order to meet liquidity requirements from time to time. However, there is no assurance that the investment objective of the Scheme will be realized. It shall be noted 'similar overseas mutual fund schemes' shall have investment objective, investment strategy and risk profile/consideration similar to those of BGF – GAF.	Benchmark3	Direct	21-Aug-14	6.40%	11.59%	4.34%	7.42%	9.69
29	DSP BlackRock 10Y G-Sec Fund (Erstwhile known as DSP BlackRock Constant Maturity 10Y G-Sec Fund)	To seek to generate returns commensurate with risk from a portfolio of Government Securities such that the Magnular duration of the portfolio is similar to the 10	Index	Regular	26-Sep-14	2.59%	-0.42%	8.83%	8.00%	14.13
		Macaulay duration of the portfolio is similar to the 10 Year benchmark government security. (Please refer page no. 14 of SID under the section "Where will the Scheme invest" for details on Macaulays Duration).	CRISIL 10 Year Gilt Index	Direct	26-Sep-14	2.83%	-0.42%	9.10%	8.00%	19.10
30	DSP BlackRock 3 Year Close Ended Equity Fund (Maturity Date 4-Jan-2021)	The primary investment objective of the Scheme is to generate capital appreciation by investing predominantly in portfolio of equity and equity-related securities	Nifty 500 TR##	Regular		4.92%	12.87%		9.47%	31.74
31	DSP BlackRock Low Duration Fund (Erstwhile known	in portfolio of equity and equity-related securities. To seek to generate returns commensurate with risk from		Direct Regular	27-Nov-14 10-Mar-15	5.29% 6.71%	12.87% 6.84%	12.39% 7.89%	9.47% 7.39%	0.52
	as DSP BlackRock Ultra Short Term Fund)	a portfolio constituted of money market securities and/ or debt securities.		Direct	10-Mar-15	7.07%	6.84%	8.27%	7.39%	3,100.73
32	DSP BlackRock Equity Savings Fund	To generate income through investments in fixed income	Index	Regular	28-Mar-16	7.34%	8.74%	10.69%	11.06%	986.87
JZ	Son oneconocy Equity Javings Fullu	securities and using arbitrage and other derivative Strategies. The Scheme also intends to generate long- term capital appreciation by investing a portion of the	Benchmark1 Composite	Direct	28-Mar-16	9.06%	8.74%	12.18%	11.06%	573.59
33	DSP BlackRock Equal Nifty 50 Fund	Scheme's assets in equity and equity related instruments. To invest in companies which are constituents of NIFTY	Benchmark1	Regular	23-Oct-17	NA	NA	-4.63%	-4.17%	81.60
		50 Equal Weight Index (underlying Index) in the same proportion as in the index and seeks to generate returns that are commensurate (before fees and expenses) with the performance of the underlying Index.	Weight Index NIFTY 50 Equal Weight Index	Direct	23-Oct-17	NA	NA	-4.42%	-4.17%	49.45
34	DSP BlackRock A.C.E. Fund (Analyst's Conviction Equalized) – Series 1	The performance of the underlying index. The primary investment objective of the Scheme is to generate capital appreciation by investing predominantly in portfolio of equity and equity-related securities.		Regular	7-Dec-17	NA	NA	-3.00%	-1.78%	491.43
		הי אסינוסוס סי בקטונץ מוום בקטונץ-ופומנפט צבכטוונופג.	Nifty 500 TR##	Direct	7-Dec-17	NA	NA	-2.67%	-1.78%	83.29

		Name of the Scheme Investment Objectives	논	Plan	Inception Date/ Allotment	1 Year Performance		Since Inception performance		s as on , 2018/ / Date Cr.)
Cr No	Name of t Scheme		Benchmark			Scheme^*	Benchmark	Scheme^*	Benchmark	Net Assets a March 31, 2 Maturity D (₹ in Cr.
3	5 DSP BlackRock Arbitrage Fund	The investment objective of the Scheme is to generate income through arbitrage opportunities between cash	Index	Regular	25-Jan-18	NA	NA	8.22%	8.28%	132.33
		and derivative market and arbitrage opportunities between cash and derivative market and arbitrage opportunities within the derivative market. Investments may also be made in debt & money market instruments.	CRISIL Liquid Fund Index	Direct	25-Jan-18	NA	NA	8.48%	8.28%	135.88
3	6 DSP BlackRock Liquid ETF	The investment objective of the Scheme is to seek to provide current income, commensurate with relatively	Nifty 1D Rate Index	Regular	14-Mar-18	NA	NA	1.68%	5.79%	39.95
	provide current income, commensurate with relativel low risk while providing a high level of liquidity, primaril through a portfolio of Collateralized Borrowing & Lending Obligation (CBLO), Repo in Government Securities Reverse Repos and similar other overnight instruments.									
3	7 DSP BlackRock A.C.E. Fund (Analyst's Conviction Equalized) – Series 2	The primary investment objective of the Scheme is to generate capital appreciation by investing predominantly	Nifty 500 TR##	Regular	8-Mar-18	NA	NA	-3.61%	-0.85%	71.87
		in portfolio of equity and equity-related securities.	Nifty 500 TR##	Direct	8-Mar-18	NA	NA	-3.55%	-0.85%	5.17

^Past performance may or may not be sustained in the future.

Above returns are compounded annualized (CAGR).

Returns are calculated on Rs. 10/- / Rs. 1000/- (as applicable) (allotment price per Unit) invested at inception viz. date of allotment. In case of Direct Plan, on the NAV of corresponding option(s) under Regular/Institutional Plan (under which the subscription/switch in/SIP/STP ins is available) at which first allotment was processed. The launch date is deemed to be the date of allotment /first day on which plan has received subscription.

* Returns are for Regular Plan - Growth Option for all schemes except for DSP BlackRock Equity Fund where returns are for Regular Plan - Reinvestment Dividend Option, DSP BlackRock Liquidity Fund and DSP BlackRock Strategic Bond Fund where returns are for Institutional Plan - Growth Option.

^sThe Institutional Plan under DSP BlackRock Strategic Bond Fund was launched on May 9, 2007, however inception returns have been calculated from November 12, 2008 as there were no investors in the Institutional Plan for a significant period before this date.

Performance has not been compared for periods where historical data for the adopted benchmark is not available. N.A.: Not Available.

Notes relating to performance: All returns are for Growth option except in case of DSPBEF

Returns greater than 1 year are in compounded annualised term and less than 1 year are in absolute term for Equity/

Hybrid scheme whereas it is in simple annualised term for Debt scheme

Composite Benchmark1: 30% Nifty 500 TRI + 70% CRISIL Liquid Fund Index; composite return is computed

Composite Dentaminant Solo may be assuming out assuming out and response of the second s Index (Net & Expressed in INR)); Normalised Values. ; composite return is computed assuming quaterly rebalancing Composite Benchmark3: (36% S&P 500 Composite; 24% FTSE World (ex-US); 24% ML US Treasury Current 5 Year; 16% Citigroup Non-USD World Government Bond Index); Normalised Values. Composite Benchmark4 = 35% S&P BSE Oil & Gas TRI, 30% S&P BSE Metal TRI, 35% MSCI World Energy 10/40

Net total return (net as expressed in INR; Normalised Values); composite return is computed assuming quaterly rebalancing

Composite Benchmark5: 50% of CRISIL Short Term Bond Fund Index + 50% of CRISIL Composite Bond Fund Index.; composite return is computed assuming guaterly rebalancing Other Notes:

**DSP BlackRock Technology.com Fund has been merged into DSP BlackRock Opportunities Fund with effect from 28th July 2017

##Total Return (TR) Index: Total return includes interest, capital gains, dividends and distributions realized over a given period of time

Annexure IB

INVESTMENT OBJECTIVES, ONE YEAR AND SINCE INCEPTION PERFORMANCE VIS-À-VIS BENCHMARKS OF FIXED MATURITY PLANS, FIXED TERM PLANS & DUAL ADVANTAGE FUNDS

Investment Objectives of Fixed Maturity Plans (FMP): The primary investment objective of the FMP's is to seek to generate returns and capital appreciation by investing in a portfolio of debt and money market securities. The FMP's invests only in such securities which mature on or before the date of maturity of the FMP.

Investment Objectives of Fixed Term Plans (FTP): The primary investment objective of the FTPs is to seek to generate returns and capital appreciation by investing in a portfolio of debt and money market securities. The FTP's invest only in such securities which mature on or before the date of maturity of the FTP.

Investment Objectives of Dual Advantage Funds (DAF): The primary investment objective of the DAF's is to generate returns and seek capital appreciation by investing in a portfolio of debt and money market securities. DAF's also seek to invest a portion of the portfolio in equity & equity related securities to achieve capital appreciation. As far as investments in debt and money market securities are concerned, the DAFs invest only in securities which mature on or before the date of maturity of the DAF

	nvestments in debt and money market s		.,		,				,	
	م			-		1 Year Pe	rformance	Since Inceptio	n performance	e 8 ou
Sr. No.	Name & Nature the Scheme	Benchmark	Plan	Inception Date/ Allotment	Maturity Date	Scheme^*	Benchmark	Scheme^*	Benchmark	Net Assets as on March 31, 2018/ Maturity Date (₹ in Cr.)
1	DSP BlackRock FTP - Series 36 - 15M (Maturity	CRISIL Short Term Bond	Regular	27-Jan-14	27-Apr-17	7.37%	8.71%	6.49%	7.15%	28.17
	Date 27-Apr-2017)##	Fund Index	Direct	1		7.48%	8.71%	6.60%	7.15%	28.09
2	DSP BlackRock FTP - Series 37 - 14M (Maturity	CRISIL Short Term Bond	Regular	17-Feb-14	27-Apr-17	7.36%	8.71%	6.54%	7.17%	28.40
	Date 27-Apr-2017)##	Fund Index	Direct			7.47%	8.71%	6.64%	7.17%	16.15
3	DSP BlackRock FMP - Series 146 - 12M	CRISIL Short Term Bond	Regular	25-Feb-14	6-Jun-17	7.51%	8.88%	6.93%	7.42%	79.02
	(Maturity Date 06-Jun-2017)##	Fund Index	Direct			7.51%	8.88%	6.99%	7.42%	149.56
4	DSP BlackRock FMP - Series 148 - 12M	CRISIL Short Term Bond	Regular	1-Mar-14	6-Jun-17	7.38%	8.88%	6.76%	7.42%	4.68
	(Maturity Date 06-Jun-2017)##	Fund Index	Direct			7.41%	8.88%	6.83%	7.42%	0.57
5	DSP BlackRock FTP - Series 38 - 25M##	CRISIL Short Term Bond	Regular	11-Mar-14	17-Apr-17	7.08%	8.85%	6.50%	7.07%	50.88
		Fund Index	Direct			7.19%	8.85%	6.72%	7.07%	53.14
6	DSP BlackRock FMP - Series 149 - 12M	CRISIL Short Term Bond	Regular	6-Mar-14	19-Jun-17	7.44%	9.22%	7.01%	7.55%	23.20
	(Maturity Date 19-Jun-2017)##	Fund Index	Direct			7.44%	9.22%	7.06%	7.55%	210.63
7	DSP BlackRock FMP - Series 150 - 13M	CRISIL Short Term Bond	Regular	10-Mar-14	11-Apr-17	7.57%	8.69%	6.48%	7.04%	63.54
	(Maturity Date 11-Apr-2017)##	Fund Index	Direct			7.68%	8.69%	6.56%	7.04%	25.43
8	DSP BlackRock FMP - Series 151 - 12M	CRISIL Short Term Bond	Regular	13-Mar-14	19-Jun-17	7.32%	9.22%	6.86%	7.50%	104.31
	(Maturity Date 19-Jun-2017)##	Fund Index	Direct			7.36%	9.22%	6.93%	7.50%	381.92
9	DSP BlackRock FMP - Series 152 - 12.5M	CRISIL Short Term Bond	Regular	18-Mar-14	11-Apr-17	7.68%	8.69%	6.34%	7.00%	12.37
	(Maturity Date 11-Apr-2017)##	Fund Index	Direct			7.78%	8.69%	6.51%	7.00%	123.08
10	DSP BlackRock FMP - Series 153 - 12M	CRISIL Short Term Bond	Regular	21-Mar-14	27-Jun-17	7.14%	9.03%	6.77%	7.48%	10.12
	(Maturity Date 27-Jun-2017)##	Fund Index	Direct			7.14%	9.03%	6.82%	7.48%	5.65
11	DSP BlackRock FMP - Series 154 - 12.5M	CRISIL Short Term Bond	Regular	25-Mar-14	11-Apr-17	7.62%	8.69%	6.33%	6.95%	23.38
	(Maturity Date 11-Apr-2017)##	Fund Index	Direct			7.71%	8.69%	6.41%	6.95%	31.80

	ot		1	e/	a	1 Year Pe	erformance	Since Inceptio	e %	
Sr. No.	Name & Nature the Scheme	Benchmark	Plan	Inception Date/ Allotment	Maturity Date	Scheme^ *	Benchmark	Scheme^*	Benchmark	Net Assets as on March 31, 2018/ Maturity Date (₹ in Cr.)
12	DSP BlackRock FMP - Series 155 - 12M	CRISIL Short Term Bond	Regular	27-Mar-14	3-Apr-17	7.69%	9.23%	6.30%	6.97%	34.66
12	(Maturity Date 03-Apr-2017)## DSP BlackRock FMP - Series 161 - 12M	Fund Index CRISIL Short Term Bond	Direct Regular	15-Apr-14	27-Apr-17	7.79% 7.66%	9.23% 8.71%	6.38% 6.40%	6.97% 7.00%	43.87 53.79
15	(Maturity date 27 April 2017)##	Fund Index	Direct	15-Api-14	27-Api-17	7.00%	8.71%	6.48%	7.00%	45.56
14	DSP BlackRock FMP - Series 162 - 12M	CRISIL Short Term Bond	Regular	16-Apr-14	27-Apr-17	7.66%	8.71%	6.40%	7.00%	20.21
4.5	(Maturity date 27 April 2017)##	Fund Index	Direct	24.4.44	27 4 47	7.77%	8.71%	6.48%	7.00%	9.15
15	DSP BlackRock FMP - Series 163 - 12M (Maturity date 27 April 2017)##	CRISIL Short Term Bond Fund Index	Regular Direct	21-Apr-14	27-Apr-17	7.53% 7.64%	8.71% 8.71%	6.39% 6.48%	6.97% 6.97%	8.00 8.06
16		CRISIL Short Term Bond	Regular	12-May-14	16-May-17	7.67%	8.76%	6.48%	7.02%	32.32
17	(Maturity Date 16-May-2017)## DSP BlackRock Dual Advantage Fund - Series	Fund Index CRISIL Hybrid 85+15 -	Direct Regular	29-Sep-14	8-Jan-18	7.78%	8.76% 8.44%	6.56% 7.11%	7.02% 9.68%	11.77 123.67
.,	29 - 40M##	Conservative Index	Direct	25 560 14	0 3011 10	22.27%	8.44%	7.61%	9.68%	0.87
18	DSP BlackRock FTP - Series 44 - 36M##	CRISIL Short Term Bond	Regular	26-Sep-14	28-Sep-17	7.40%	7.54%	7.57%	7.61%	43.87
19	DSP BlackRock Dual Advantage Fund - Series	Fund Index CRISIL Hybrid 85+15 -	Direct Regular	2-Feb-15	6-Feb-18	7.49%	7.54%	7.90%	7.61%	19.44 91.53
15	34 - 36M##	Conservative Index	Direct	210010	010010	16.07%	5.24%	5.59%	7.72%	3.42
20	DSP BlackRock Dual Advantage Fund - Series	CRISIL Hybrid 85+15 -	Regular	24-Feb-15	26-Feb-18	11.06%	6.93%	3.54%	7.90%	148.05
21	35 - 36M## DSP BlackRock Dual Advantage Fund - Series	Conservative Index CRISIL Hybrid 85+15 -	Direct	18-Mar-15	20-Mar-18	<u>11.59%</u> 9.38%	6.93% 6.40%	4.04% 3.81%	7.90%	2.99
21	36 - 36M##	Conservative Index	Regular Direct	10-10101-15	20-1Vid1-10	9.38%	6.40%	4.32%	8.02%	6.29
22	DSP BlackRock Dual Advantage Fund - Series	CRISIL Hybrid 85+15 -	Regular	21-Sep-15	3-Oct-18	7.91%	6.21%	8.72%	9.12%	26.43
	39 - 36M	Conservative Index	Direct	ļ		8.45%	6.21%	9.26%	9.12%	3.10
23	DSP BlackRock FMP - Series 192 - 36M	CRISIL Composite Bond Fund Index	Regular	12-Jan-16	21-Jan-19	8.16% 8.42%	5.06%	9.33%	8.27%	83.12
24	DSP BlackRock FMP - Series 195 - 36M	CRISIL Composite Bond	Direct Regular	26-Feb-16	15-Apr-19	7.50%	5.06% 5.06%	9.66% 9.01%	8.27% 9.01%	14.07 47.89
		Fund Index	Direct	2010010	157.0115	7.56%	5.06%	9.24%	9.01%	7.12
25	DSP BlackRock Dual Advantage Fund - Series	CRISIL Composite Bond	Regular	11-Apr-16	1-Jul-19	8.30%	5.06%	9.81%	7.75%	55.33
26	44 - 39M	Fund Index	Direct	10 May 10	1.1.1.10	8.84%	5.06%	10.41%	7.75%	1.08
20	DSP BlackRock Dual Advantage Fund - Series 45 - 38M	CRISIL Hybrid 85+15 - Conservative Index	Regular Direct	16-May-16	1-Jul-19	8.29% 8.82%	6.21% 6.21%	10.86%	9.45% 9.45%	60.39 1.02
27	DSP BlackRock Dual Advantage Fund - Series	CRISIL Hybrid 85+15 -	Regular	11-Jul-16	15-Jul-19	8.31%	6.21%	7.36%	8.58%	50.11
	46 - 36M	Conservative Index	Direct			8.84%	6.21%	7.90%	8.58%	1.16
28	DSP BlackRock FMP - Series 196 - 37M	CRISIL Composite Bond Fund Index	Regular Direct	30-Jun-16	1-Aug-19	7.91% 8.50%	5.06% 5.06%	9.35% 9.89%	7.77%	220.67 60.06
29	DSP BlackRock Dual Advantage Fund - Series	CRISIL Hybrid 85+15 -	Regular	11-Nov-16	14-May-20	5.63%	6.21%	6.80%	7.06%	46.99
	49 - 42M	Conservative Index	Direct			6.15%	6.21%	7.34%	7.06%	1.01
30	DSP BlackRock FMP - Series 204 - 37M	CRISIL Composite Bond Fund Index	Regular Direct	9-Mar-17	29-Apr-20	6.45% 6.55%	5.06% 5.06%	6.80% 6.91%	6.37% 6.37%	17.86
31	DSP BlackRock FMP - Series 205 - 37M	CRISIL Composite Bond	Regular	23-Mar-17	29-Apr-20	6.35%	5.06%	6.86%	5.65%	141.02
		Fund Index	Direct			6.62%	5.06%	7.13%	5.65%	94.70
32	DSP BlackRock FMP - Series 209 - 37M	CRISIL Composite Bond	Regular	30-Mar-17	29-Apr-20	6.40%	5.06%	6.52%	5.12%	29.52
33	DSP BlackRock FMP - Series 210 - 36M#	Fund Index CRISIL Composite Bond	Direct Regular	20-Apr-17	29-Apr-20	6.66% NA	5.06% NA	6.78% 6.19%	5.12% 4.82%	46.84
22	DSP BIACKROCK FIVIP - Selles 210 - Solvi#	Fund Index	Direct	_ 20-Api-17	29-Api-20	NA	NA	6.42%	4.82%	48.55
34	DSP BlackRock FMP - Series 211 - 38M#	CRISIL Composite Bond	Regular	3-May-17	30-Jun-20	NA	NA	6.05%	5.00%	8.74
2.5		Fund Index	Direct	51.40	20.4.24	NA	NA	6.29%	5.00%	18.23
35	DSP BlackRock FMP - Series 217 - 40M#	CRISIL Composite Bond Fund Index	Regular Direct	5-Jan-18	28-Apr-21	NA NA	NA NA	1.70%	0.78%	29.36 97.03
36	DSP BlackRock FMP - Series 218 - 40M#	CRISIL Composite Bond	Regular	16-Jan-18	28-Apr-21	NA	NA	1.60%	1.61%	12.39
		Fund Index	Direct			NA	NA	1.65%	1.61%	15.36
37	DSP BlackRock FMP - Series 219 - 40M#	CRISIL Composite Bond	Regular	29-Jan-18	28-Apr-21	NA	NA	1.45%	1.41%	41.56
38	DSP BlackRock FMP - Series 220 - 40M#	Fund Index CRISIL Composite Bond	Direct Regular	20-Feb-18	27-May-21	NA NA	NA NA	1.49%	1.41%	188.98 34.98
		Fund Index	Direct	1		NA	NA	1.17%	1.78%	199.13
39	DSP BlackRock FMP - Series 221 - 40M#	CRISIL Composite Bond	Regular	27-Feb-18	27-May-21	NA NA	NA NA	1.30%	1.96% 1.96%	26.50
40	DSP BlackRock FMP - Series 222 - 3M#	Fund Index CRISIL Liquid Fund Index	Direct Regular	5-Mar-18	31-May-18	NA	NA	0.76%	0.57%	210.53 7.17
4.1	DCD BlackBook FMD Contra 222 2004	CDICIL Composite Devi	Direct	12 M 10	27 M 24	NA	NA	0.77%	0.57%	218.25
41	DSP BlackRock FMP - Series 223 - 39M#	CRISIL Composite Bond Fund Index	Regular Direct	13-Mar-18	27-May-21	NA NA	NA NA	0.89%	1.51%	23.79
42	DSP BlackRock FMP - Series 224 - 39M#	CRISIL Composite Bond	Regular	16-Mar-18	27-May-21	NA	NA	0.59%	1.07%	26.22
		Fund Index	Direct			NA	NA	0.60%	1.07%	227.08
43	DSP BlackRock FMP - Series 226 - 39M#	CRISIL Composite Bond Fund Index	Regular	26-Mar-18	27-May-21	NA NA	NA	0.37%	0.99%	62.33
44	DSP BlackRock FMP - Series 227 - 39M#	CRISIL Composite Bond	Direct Regular	28-Mar-18	27-May-21	NA	NA NA	0.37% NA	0.99% NA	365.83 28.11
. 1		Fund Index	Direct		_,	NA	NA	NA	NA	115.45

^Past performance may or may not be sustained in the future.

Above returns are compounded annualized (CAGR).

Returns are calculated on ₹10/- (allotment price per Unit) invested at inception viz. date of allotment. The launch date is deemed to be the date of allotment /first day on which plan has received subscription.

* Returns are for Growth Option/ Regular Plan - Growth Option/Direct Plan - Growth Option.

* For the schemes that has not completed one year, since inception returns are computed in absolute terms from the date of launch.

^{##}For schemes matured during the financial year, the one year returns are returns calculated for the one year period ending on the date of maturity and since inception returns are calculated from date of allotment till maturity date.

N.A.: Not Available.

Annexure II

DETAILS OF FIXED MATURITY PLANS, FIXED TERM PLANS AND DUAL ADVANTAGE FUNDS LAUNCHED DURING FY 2017-18

a. Fixed Maturity Plans (FMPs) launched during the Financial Year 2017-2018.

Scheme Name	Date of Launch	Maturity Date
DSP BlackRock FMP - Series 210 - 36M	11-Apr-17	29-Apr-20
DSP BlackRock FMP - Series 211 - 37M	25-Apr-17	30-Jun-20
DSP BlackRock FMP - Series 217 - 40M	28-Dec-17	28-Apr-21
DSP BlackRock FMP - Series 218 - 40M	09-Jan-18	28-Apr-21
DSP BlackRock FMP - Series 219 - 40M	17-Jan-18	28-Apr-21
DSP BlackRock FMP - Series 220 - 40M	12-Feb-18	27-May-21
DSP BlackRock FMP - Series 221 - 40M	20-Feb-18	27-May-21
DSP BlackRock FMP - Series 222 - 3M	26-Feb-18	31-May-18
DSP BlackRock FMP - Series 223 - 39M	08-Mar-18	27-May-21
DSP BlackRock FMP - Series 224 - 39M	12-Mar-18	27-May-21
DSP BlackRock FMP - Series 226 - 39M	15-Mar-18	27-May-21
DSP BlackRock FMP - Series 227 - 39M	20-Mar-18	27-May-21

Annexure III

REDRESSAL OF INVESTOR COMPLAINTS DURING FY 2017-2018 Total Number of Folios: 5,014,001 (as on March 31, 2018)

					Act	ion on (a) and (b)				
		(a) No. of	(b) No. of		Res	olved			Pe	nding	as on 31/3/	2018
Complaint Code	Type of Complaint#	complaints pending at the beginning of the year	Complaints received during the year to date 2017-2018				Beyond 180 days	Non Actionable*	0-3 mths	3-6 mths	6-9 mths	9-12 mths
ΙA	Non receipt of Dividend on Units	0	0	0	0	0	0	0	0	0	0	0
ΙB	Interest on delayed payment of 0 6 6 0 0 0 0 0 0 0 0 0 0 0 0 0 0 0 0						0	0	0	0	0	
IC	Non receipt of Redemption Proceeds	0	0	0	0	0	0	0	0	0	0	0
١D	Interest on delayed payment of Redemption	0	0	0	0	0	0	0	0	0	0	0
II A	Non receipt of Statement of Account/ Unit Certificate	0	1	1	0	0	0	0	0	0	0	0
II B	Discrepancy in Statement of Account	0	402	402	0	0	0	0	0	0	0	0
ШС	Data corrections in Investor details	0	18	18	0	0	0	0	0	0	0	0
ll D	Non receipt of Annual Report/ Abridged Summary	0	0	0	0	0	0	0	0	0	0	0
III A	Wrong switch between Schemes	0	0	0	0	0	0	0	0	0	0	0
III B	Unauthorized switch between Schemes	0	0	0	0	0	0	0	0	0	0	0
III C	Deviation from Scheme attributes	0	0	0	0	0	0	0	0	0	0	0
III D	Wrong or excess charges/load	0	0	0	0	0	0	0	0	0	0	0
III E	Non updation of changes viz. address, PAN, bank details, nomination, etc	0	1	1	0	0	0	0	0	0	0	0
IV	Others	0	7	7	0	0	0	0	0	0	0	0
	Total 0 435 435 0 0 0 0 0 0 0									0	0	

- including against its authorized persons / distributors / employees etc.

*Non-actionable - means the complaint that are incomplete / outside the scope of the Mutual Fund.

Annexure IV

UNCLAIMED DIVIDENDS AND REDEMPTION AMOUNTS

Based on the information received from the bankers to the dividend / redemption account, the amount of dividends declared / redemption remaining unclaimed (for more than six months) as on the balance sheet date is given in the table below:

	Unclaimed	Dividend	Unclaimed R	edemption
Scheme Name	Amount (₹)	No. of Unclaimed Drafts/ Warrants/	Amount (₹)	No. of Unclaimed Drafts/ Warrants/
DCD Dia -li Da ali EMAD. 12MA. Carriere 12	241.67	Credits	12 501 00	Credits
DSP BlackRock FMP - 12M - Series 12	341.67		13,581.09	1
DSP BlackRock FMP - 12M - Series 16	7,644.40	2	0.00	0
DSP BlackRock FMP - 13M - Series 4	0.00	0	59,923.57	1
DSP BlackRock FMP - 3M - Series 28	14,158.41	1	0.00	0
DSP BlackRock Dual Advantage Fund - Series 11 - 36M	5,970.34	1	0.00	0
DSP BlackRock Dual Advantage Fund - Series 13 - 35M	4,018.37	1	290,631.88	1
DSP BlackRock Dual Advantage Fund - Series 14 - 33M	1,607.35	1	135,768.70	1
DSP BlackRock Dual Advantage Fund - Series 15 - 36M	0.00	0	481,592.93	2
DSP BlackRock Dual Advantage Fund - Series 16 - 36M	0.00	0	1,623,714.55	3
DSP BlackRock Dual Advantage Fund - Series 17 - 35M	0.00	0	509,098.77	2
DSP BlackRock Dual Advantage Fund - Series 18 - 34M	11,797.81	1	87,986.89	1
DSP BlackRock Dual Advantage Fund - Series 19 - 36M	0.00	0	729,050.58	5
DSP BlackRock Dual Advantage Fund - Series 1 - 36M	17,121.64	2	0.00	0
DSP BlackRock Dual Advantage Fund - Series 2 - 36M	7,154.75	4	994,318.89	3
DSP BlackRock Dual Advantage Fund - Series 3 - 36M	838.86	1	0.00	0

	Unclaimed	Dividend	Unclaimed R	edemption
Scheme Name	Amount (₹)	No. of Unclaimed Drafts/ Warrants/ Credits	Amount (₹)	No. of Unclaimed Drafts/ Warrants/ Credits
DSP BlackRock Dual Advantage Fund - Series 4 - 36M	510.19	1	267,184.18	2
DSP BlackRock Dual Advantage Fund - Series 5 - 36M	0.00	0	352,056.29	2
DSP BlackRock Dynamic Asset Allocation Fund	58,082.00	55	142,174.67	E
DSP BlackRock Equity Savings Fund	10,085.03	12	0.00	(
DSP BlackRock Natural Resources and New Energy Fund	647,844.14	280	813,953.30	40
DSP BlackRock RGESS Fund - Series 1	0.00	0	8,056,398.07	15
DSP BlackRock FMP - Series 164 - 12M	0.00	0	21,335.35	1
DSP BlackRock Focus Fund	644,627.30	113	680,182.83	45
DSP BlackRock 3 Years Close Ended Equity Fund	705,115.99	14	9,789,422.03	47
DSP BlackRock Regular Savings Fund	792,252.02	841	191,761.96	53
DSP BlackRock Bond Fund	1,886,918.98	761	222,007.68	13
DSP BlackRock Equity & Bond Fund	3,338,864.04	1,698	1,100,897.90	52
DSP BlackRock Savings Manager - Conservative	10,147.04	36	0.00	(
DSP BlackRock Equity Fund	12,144,598.68	1,833	3,725,894.40	117
DSP BlackRock Credit Risk Fund	454,375.28	32	302,483.48	29
DSP BlackRock Government Securities Fund	32,883.48	12	4,922.60	2
DSP BlackRock Savings Fund	2,868.00	1	750,001.63	145
DSP BlackRock Money Manager Fund	0.00	0	452,494.98	27
DSP BlackRock Liquidity Fund	88.10	1	402,258.47	20
DSP BlackRock Small Cap Fund	0.00	0	1,936,850.24	73
DSP BlackRock Equity Opportunities Fund	15,392,819.49	2,817	8,674,726.33	181
DSP BlackRock Strategic Bond Fund	0.00	0	2,997.10	
DSP BlackRock MidCap Fund	10,777,413.70	2,770	7,627,096.33	238
DSP BlackRock Savings Manager Fund - Moderate	90,956.18	446	11,279.26	E
DSP BlackRock Short Term Fund	2,929,675.82	78	1,357,814.62	8
DSP BlackRock TOP 100 Equity	10,183,194.26	2,449	7,415,988.37	238
DSP BlackRock India T.I.G.E.R Fund	13,768,966.18	4,357	18,681,604.10	636
DSP BlackRock Tax Saver Fund	27,123,105.40	30,307	7,392,528.74	275
DSP BlackRock US Flexible Equity Fund	0.00	0	6,727.25	2
DSP BlackRock World Agriculture Fund	1,543.08	2	72,343.64	5
DSP BlackRock World Energy Fund	71,032.07	39	121,102.37	11
DSP BlackRock World Gold Fund	875,070.08	112	4,229,209.96	148
DSP BlackRock World Mining Fund	0.00	0	59,704.51	4
DSP BlackRock Low Duration Fund	0.00	0	14,930.98	3
Grand Total	102,013,690.13	49,082	89,806,001.48	2,465

Annexure V PROXY VOTING POLICY I. INTRODUCTION

The Corporate Governance Committee (the Committee) of DSP BlackRock Investment Manager Pvt. Ltd. (DSPBRIM), Asset Management Company to DSP BlackRock Mutual Fund (Fund), interalia addresses proxy voting issues on behalf of all the Schemes of the Fund. The Committee comprises of the President, Chief Investment Officers - Equity and Fixed Income, Senior Fund Managers from the Investment team, Head of Risk, Chief Operating Officer and the Compliance Officer. In keeping with its fiduciary responsibilities, the Committee reviews all proposals put up for voting even though they may be considered to be routine matters and exercises the votes in the best interest of its unitholders. Each proposal is considered based on the relevant facts and circumstances. From time to time, the Committee can avail/engage professional Proxy Voting advisory firms to obtain research and voting recommendations on resolutions proposed by investee companies. The Committee shall not be bound by the recommendations and shall act at its discretion keeping unitholders interest paramount. The Committee may deviate from the general policies and procedures when it determines the particular facts and circumstances warrant such deviation to protect the interest of the unitholders. This Policy takes into account the relevant regulatory guidelines issued by Securities and Exchange Board of India (SEBI) from time to time.

II. PROXY VOTING POLICY

A. Corporate Governance matters (including changes in the state of incorporation, merger and other corporate restructuring and anti takeover provisions) Mergers and acquisitions will be subject to careful review by the research analyst to determine whether they would be beneficial to shareholders. DSPBRIM will analyze various economic and strategic factors in making the final decision on a merger or acquisition resolution. Corporate restructuring proposals are also subject to a thorough examination on a case-by-case basis.

B. Capital Structure

These proposals relate to various requests, principally from management,

for approval of amendments that would alter the capital structure of the Company, such as an increase in authorized shares. As a general matter, DSPBRIM will support requests that it believes enhance the rights of common shareholders and oppose requests that appear to the unreasonably dilutive.

C. Compensation and Benefits

We generally support proposals for employee equity compensation plans and other employee ownership plans provided our research does not indicate that approval of the plan would be against shareholder interest. These proposals concern those issues submitted to shareholders related to management compensation and employee benefits. As a general matter, we favor disclosure of a Company's compensation and benefit policies and oppose excessive compensation, but believe that compensation matters are normally best determined by a corporation's Board of Directors, rather than shareholders. Proposals to "micro-manage" a Company's compensation practices or to set arbitrary restrictions on compensation or benefits should therefore generally not be supported.

D. Social and Corporate Social Responsibilities

These are shareholder proposals addressing either corporate social and environmental policies or requesting specific reporting on these issues. We generally do not support proposals on social issues that lack a demonstrable economic benefit to the issuer and the Fund investing in such issuer. DSPBRIM seeks to make proxy voting decisions in the manner most likely to protect and promote the long term economic value of the securities held in the scheme's accounts. We intend to support economically advantageous corporate practices while leaving direct oversight of the Company management and strategy to the Board of Directors. We seek to avoid micromanagement of Companies, as we believe that the Company's Board of Directors is best positioned to represent shareholders and oversee management on shareholders behalf. Issues of corporate social and environmental responsibility are evaluated on a case–by–case basis within the framework.

E. Board of Directors

DSPBRIM generally supports the Board's nominees in the election of Directors

and generally supports proposals that strengthen the independence of the Board of Directors. As a general matter, we believe that a Company's Board of Directors (rather than shareholders) is most likely to have access to important, nonpublic information regarding a Company's business and prospectus, and is therefore best-positioned to set corporate policy and oversee management. We therefore believe that the foundation of good corporate governance is the selection of responsible, qualified, independent corporate Directors who are likely to diligently represent the interest of the shareholders and oversee management of the corporation in the manner that will seek to maximize shareholder value over time. In individual cases, consideration may be given to a Director nominee's history of representing shareholder interests as a Director of the company issuing the proxy or other companies, or other factors to the extent deemed relevant by the Committee.

F. Other issues

i. Auditors

These proposals concern those issues submitted to shareholders related to the selection of the auditors. As a general matter, we believe that corporate auditors have a responsibility to represent the interest of shareholders and provide an independent view on the propriety of financial reporting decisions of corporate management. While we will generally agree to a corporation's choice of auditor, in individual cases, consideration may be given to an auditors' history of representing shareholder interests as auditor of the Company issuing the proxy or other Companies, to the extent deemed relevant by the Committee.

ii. Corporate Charter and By-Laws

These proposals relate to various requests for approval of amendments to a corporation's charter or by-laws. We generally vote against antitakeover proposals and proposals that would create additional barriers and costs to corporate transactions that are likely to deliver premiums to shareholders.

iii. Conflict of Interest and governance measures for investment in group companies of DSPBRIM (AMC) and investment in companies that have subscribed to the units of any scheme of the Fund:

DSPBRIM is an affiliate of a large, diverse financial services firm with many affiliates and makes its best efforts to avoid conflicts of interest.

However, conflict of interest can arise in certain situations. Few examples of such situations are:

- Investee Company is a client of DSPBRIM or its affiliates.
- Investee Company is an entity participating to a material extent in the distribution of products managed or advised by DSPBRIM.
- Investee Company has subscribed to the units of any of the schemes of Fund.

None of the schemes of the Fund shall invest in group companies of DSPBRIM. Further, DSPBRIM shall endeavor to resolve conflicts of interest in the interest of the unitholders. Nonetheless, even though a potential conflict of interest exists, DSPBRIM may vote in opposition to the recommendations of an investee company's management.

iv. Internal Control Mechanism

Internal controls and checks are in places at various key steps in the process of exercise of votes as considered relevant/material by DSPBRIM. The Committee periodically reviews the implementation of the policy and disclosure requirements.

III. REPORTS TO THE BOARD

DSPBRIM will report to the DSP BlackRock Trustee Company Pvt. Ltd. on proxy votes it has made on behalf of the Fund at least annually.

IV. DISCLOSURES

This Policy shall be put up on the Mutual Fund's website: $\underline{www.dspblackrock.}$ \underline{com}

The following periodical disclosures shall be made available on the aforesaid website:

- a) Voting exercised and abstained along with the rationale on the quarterly basis within 10 (ten) working days from the end quarter in the format prescribed by SEBI, as amended from time to time. Additionally, a summary of the voting exercised across all the investee companies and its break-up in terms of number of votes cast in favour, against or abstained from shall be updated.
- b) Voting exercised and abstained along with the rationale on an annual basis in the format prescribed by SEBI, as amended from time to time.
- c) Certification from Scrutinizer on the AMC's voting reports.

Annexure VI CERTIFICATION FROM AUDITORS ON VOTING REPORT FOR 2017-18

DSP BLACKROCK

NUTUAL FUND

M. P. Chitale & Co.

Chartered Accountants 1/11, Prabhadevi Ind. Estate, 1st Flr., Opp. Siddhivinayak Temple, Veer Savarkar Marg, Prabhadevi, Mumbai - 25 • Tel.: 43474301-03 • Fax : 43474304

> The Board of Directors, DSP BlackRock Investment Managers Pvt. Ltd./ DSP BlackRock Trustee Company Pvt. Ltd. 10th Floor, Mafatlal Centre, Nariman Point, Mumbai-400 021

We have been appointed by DSP BlackRock Investment Managers Pvt. Ltd. ('AMC') as scrutinizer to provide certification on the proxy reports being disclosed by the AMC in terms of SEBI circular No. CIR/IMD/DF/05/2014 dated March 24, 2014 modified by SEBI Circular No. SEBI/HO/IMD/DF2/CIR/P/2016/68 dated August 10, 2016 to issue a certificate to be submitted to trustees.

We have verified the voting disclosures made by DSP BlackRock Investment Managers Pvt. Ltd. on the website for the year 2017-18 on the basis of data obtained from custodian and the AMC w.r.t. the voting decision (either to vote for/against/abstain from voting) duly supported by the rationale for each agenda item.

We certify that AMC has disclosed details of all the votes cast in the format specified in the circular. We certify that the voting reports disclosed by the AMC on its website (www.dspblackrock.com), are in accordance with the requirements of SEBI Circular no. CIR-IMD/DF/2014 dated March 24, 2014 read with circular no. SEBI/IMD/CIR No 18 / 198647 / 2010 dated March 15, 2010.

This certification has been issued for submission to Board of Directors of DSP BlackRock Trustee Company Pvt. Ltd. to disclose the same in DSP BlackRock Mutual Fund's Annual Report and website in terms of SEBI circular No. CIR/IMD/DF/05/2014 dated March 24, 2014 modified by circular No. SEBI/HO/IMD/DF2/CIR/P/2016/68 dated August 10, 2016 and should not be used for any other purpose other than mentioned in the said circular.

Yours faithfully,

For M.P. Chitale & Co. Chartered Accountants Firm Reg. No. 101851W

Vidya Barje Partner M. No. 104994 Mumbai, April 10, 2018

Annexure VII: DETAILS OF VOTES CAST DURING THE FINANCIAL YEAR 2017-2018:

Meeting Date	Company Name	Type of meetings (AGM/EGM)	Proposal by Management or Shareholder	Proposal's description	Investee company's Management Recommendation	Vote (For/ Against/ Abstain)	Reason supporting the vote decision
3-Apr-17	IFGL Refractories Ltd	convened	Management	Approve reverse merger of IFGL Refractories Limited (holding company) with its 51% subsidiary, IFGL Exports Limited		For	Based on the market price one day prior to the announcement of the scheme, the swap ratio of 1:1 values FGL Exports (IEL) at $\neg \overline{\mathbf{x}}$ 431 mn. FGL Exports (IEL) is valued lower than peers; but we support the transaction because reduces promoters' economic interest in IEL to 72% from about 85% in IEL, and dilution for non-promoter shareholders is marginal at $\neg 4\%$. The scheme will simplify the holding structure.
6-Apr-17	Grasim Industries Limited	Court convened	Management	Approve a Composite Scheme of Arrangement between Aditya Birla Nuvo Limited and Grasim Industries Limited and Aditya Birla Financial Services Limited and their respective shareholders and creditors		For	The scheme involves the amalgamation of AB Nuvo and Grasim along with the demerger of Aditya Birla Financial Services. Value unlocking will happen from the demerger of Aditya Birla financial services and the merged company will own 60% of ultratech cement, 11.4% Aditya Birla Fashion,1 4.3% in Hindalco and 28% in Idea Cellular along with 57.3% in a seperately listed Aditya Birla Financial Services which will include the life insurance business and the payments bank
11-Apr-17	Oriental Sales Agencies (India) Private Limited*	Court convened	-	Approval of scheme of Arrangement between Oriental Sales Agencies (India) Private Limited (Transferor Company/ or Demerged Company) and AMRI Hospitals Limited (Transferee Company/ or Resulting Company) and their respective shareholders and creditors which provides for transfer (demerger) of the "Real Estate Division" of Transferor Company to Transferee Company		For	The consent will help the company transfer its real estate division ("land") to AMRI for better focus on project development. Our NCD is secured by pledge of Emami shares and not fixed assets of the company. Hence, our security package does not get impacted.
15-Apr-17	DCB Bank Limited	Postal Ballot	Management	To issue equity shares to Qualified Institutional Buyers for an amount not exceeding ₹ 4.0 bn	For	For	The proposed issuance is likely to result in an equity dilution of 7.9% of expanded capital base. However, the funds will support the bank's capital requirements for growth.
15-Apr-17	DCB Bank Limited	Postal Ballot	Management	To approve change in place of keeping and inspection of registers, returns etc., other than at the Registered Office of the Bank	For	For	DCB Bank's Registrar and Transfer Agent (RTA) has shifted its registered office to Vikhroli from Bhandup – both locations are in Mumbai. The company registers will be maintained at the RTA's new location.
17-Apr-17	Sun Tv Network Limited	Postal Ballot	Management	Reappoint K. Vijaykumar (DIN: 03578076) as Managing Director and Chief Executive Office for a term of five years from 20 April 2017 and fix his remuneration		Abstain	Passive, non-directional holding as part of arbitrage exposure.
17-Apr-17	Sun Tv Network Limited	Postal Ballot	Management	Reappoint Kalanithi Maran as Executive Chairperson for a term of five years from 20 April 2017 and fix his remuneration	For	Abstain	Passive, non-directional holding as part of arbitrage exposure.
17-Apr-17	Sun Tv Network Limited	Postal Ballot	Management	Reappoint Ms. Kavery Kalanithi as an Executive Director for a term of five years from 20 April 2017 and fix her remuneration	For	Abstain	Passive, non-directional holding as part of arbitrage exposure.
24-Apr-17	Hexaware Technologies Limited	Court convened	Management	Approve merger of Risk Technology International Limited (wholly-owned subsidiary) with Hexaware Technologies Limited	For	For	The capital structure and shareholding pattern of Hexaware Technologies Limited post the merger will remain the same since the entire share capital held by it in Risk Technology International Limited will be cancelled. There will be no issue of shares and hence no dilution for public shareholders. The merger will simplify the holding structure and improve operational efficiency.
22-Apr-17	NRB Bearings Limited	Postal Ballot	Management	To issue Non-Convertible Debentures (NCDs)/Bonds upto ₹ 1.0 bn to banks/ mutual funds on a private placement basis	For	For	The company proposes to utilize the proceeds to fund future capital expenditure and to refinance the existing short-term loans. The NCDs will be within the overall borrowing limits (currently $₹$ 2.5 bn).
22-Apr-17	NRB Bearings Limited	Postal Ballot	Management	Revise the terms of remuneration of Ms. HS Zaveri, the Vice-Chairperson and Managing Director to include parents within the ambit of medical expense reimbursements		For	The inclusion of parents within the ambit of medical expense reimbursements is unlikely to have a material impact on HS Zaveri's overall remuneration. Therefore, we support the modification to the terms of her remuneration.
15-Apr-17	Tata Consultancy Services	Postal Ballot	Management	Buyback of upto 56.1 mn equity shares at ₹ 2850 per share (face value ₹ 1) through a tender offer, aggregate consideration not to exceed ₹ 160 bn		For	The buyback will be open to all equity shareholders, including promoters. Promoter participation will be to the extent of their shareholding: Tata Consultancy Services' promoters currently hold 1,444.5 mn equity shares (73.3% of total equity). The proposed buyback aggregates ~2.85% of issued and paid-up equity capital and will result in funds usage of an estimated ₹ 160.0 bn, which is within the statutory limit of being less than 25% of the aggregate of the paid-up share capital and free reserves as per the audited accounts of the Company as on 31 December 16. The buyback will return surplus funds to its shareholders. It will improve the balance-sheet and profitability ratios.
10-Apr-17	Aditya Birla Nuvo Limited**	Court convened	Management	Approve a Composite Scheme of Arrangement between Aditya Birla Nuvo Limited and Grasim Industries Limited and Aditya Birla Financial Services Limited and their respective shareholders and creditors		For	The scheme involves the amalgamation of AB Nuvo and Grasim along with the demerger of Aditya Birla Financial Services. Financial service business will be separate as Aditya Birla financial services and the merged company will own 60% of Ultratech cement, 11.4% Aditya Birla Fashion, 14.3% in Hindalco and 28% in Idea Cellular along with 57.3% in a seperately listed Aditya Birla Financial Services which will include the life insurance business and the payments bank. This will help the group streamline its businesses.

ate	ame	tings M)	by nt or ler	s, u	pany's ent ation	ainst/	orting
Meeting Date	Company Name	Type of meetings (AGM/EGM)	Proposal by Management or Shareholder	Proposal's description	Investee company's Management Recommendation	Vote (For/ Against/ Abstain)	Reason supporting the vote decision
7-Apr-17	Satin Creditcare Network Limited	EGM	Management	Approve increase in share capital to ₹ 1.4 bn from ₹ 1.3 bn and consequently amend the Capital Clause of the Memorandum of Association (MoA)	For	For	To accommodate the issue of fresh equity shares to Asian Development Bank and warrants to promoters, the company proposes to increase the authorized share capital to ₹ 1.4 bn from the existing ₹ 1.3 bn. Consequently, the company also proposes to alter the capital clause of the MoA.
7-Apr-17	Satin Creditcare Network Limited	EGM	Management	Approve issue of upto 0.7 mn preferential warrants to Trishashna Holdings and Investments Pvt. Ltd., a promoter-owned company, at a price of ₹ 455.5		For	The issue of warrants will dilute existing shareholders by 1.7% on the expanded capital base. This shows the commitment of the promoters to the business model in a challenging environment.
7-Apr-17	Satin Creditcare Network Limited	EGM	Management	Approve preferential allotment of 1.6 mn equity shares to the Asian Development Bank at ₹ 416.67 per share	For	For	The preferential allotment will result in a capital infusion of ₹ 0.67 bn and a dilution of 4.3% to existing shareholders on the expanded capital base. The equity infusion will strengthen the company's capital base and the funds will be used to finance its growth plans.
26-Apr-17	KSB Pumps Limited	AGM	Management	Adoption of standalone and consolidated financial statements for the year ended 31 December 2016	For	For	Approved as a part of routine activity.
26-Apr-17	KSB Pumps Limited	AGM	Management	To declare final dividend of ₹ 5.5 (face value ₹ 10)	For	For	KSB Pumps Limited has proposed a final dividend of ₹ 5.5 per share of face value ₹ 10. The total dividend outflow for the year will be ₹ 230.0 mn (including dividend tax). The dividend payout ratio for the year is 37.3% (31.9% in 2015).
26-Apr-17	KSB Pumps Limited	AGM	Management	Reappoint Werner Stegmuller (DIN: 06929923) as Non-Executive, Non- Independent Director	For	For	G Werner Stegmuller, 51, is member of Board of Management of KSB Aktiengesellschaf. His reappointment is in line with all statutory requirements.
26-Apr-17	KSB Pumps Limited	AGM	Management	Appoint Price Waterhouse Chartered Accountants LLP as statutory auditors for five years and fix their remuneration	For	For	Price Waterhouse Chartered Accountants LLP's appointment is in line with the statutory requirements.
26-Apr-17	KSB Pumps Limited	AGM	Management	To note the retirement of NN Kampani as Non-Executive Director and not to fill the vacancy caused on the board	For	For	NN Kampani is the founder of the JM Financial group He will retire as a director in the forthcoming AGM. The vacancy created on the board will not be filled.
26-Apr-17	KSB Pumps Limited	AGM	Management	Appoint Rajeev Jain (DIN: 07475640) as Managing Director for a term of five years from 1 July 2016 and fix his remuneration	For	For	Rajeev Jain, 52, has over a decade of experience in the engineering industry. Prior to this he was the Managing Director at KSB in Indonesia. During his tenure in Indonesia, he was also the Managing Director of KSB Singapore and the Regional Executive Officer for South East Asia. His proposed remuneration will range between ₹ 23.7 mn and ₹ 64.3mn: while we recognize that this is a wide range, we expect the company to remain judicious in its remuneration payouts.
26-Apr-17	KSB Pumps Limited	AGM	Management	Approve a one-time payment upto ₹ 6.0 mn to Werner Spiegel ((DIN: 00058903) who has retired from his responsibilities as Managing Director on 30 June 2016	For	For	Werner Spiegel retired with effect from 30 June 2016. The company proposes to award him $\overline{\mathbf{C}}$ 6.0 mn for his services of 15 years as Managing Director. His estimated 2016 remuneration of $\overline{\mathbf{C}}$ 19.2 mn, including a one-time award of $\overline{\mathbf{C}}$ 6.0 mn is comparable to industry peers.
26-Apr-17	KSB Pumps Limited	AGM	Management	Ratify remuneration of ₹ 440,000 (plus service tax and out of pocket expenses) for Dhananjay V. Joshi & Associates, as cost auditors for 2017	For	For	The board has approved the appointment of Dhananjay V. Joshi & Associates as cost auditors for the year ending 31 December 2017 on a total remuneration of ₹ 440,000 plus applicable service tax and out of pocket expenses.
24-Apr-17	Reliance Infrastructure Limited	Postal Ballot	Management	Issue of securities through qualified institutions placement (QIP) on a private placement basis to qualified institutional buyers (QIBs) for an amount not exceeding 20.0 bn		Abstain	Passive, non-directional holding as part of arbitrage exposure.
30-Apr-17		Postal Ballot	Management	To amend the Object Clause of the Memorandum of Association (MOA) of the company	For	For	To align the existing MOA of the company with the requirements of the Companies Act, 2013 and to increase their presence in the home and kitchen appliances category, the company proposes to insert, "home and kitchen appliances of all kinds both electrical and non-electrical", in Clause III A of the Object Clause of the MOA of the company.
30-Apr-17	V-Guard Industries Limited	Postal Ballot	Management	To amend the Liability Clause of the Memorandum of Association (MOA) of the company	For	For	To align the existing MOA of the company with the requirements of the Companies Act, 2013, the company proposes the alteration of the liability clause.
30-Apr-17	V-Guard Industries Limited	Postal Ballot	Management	Create charges/mortgages/encumbrances on assets of the company upto ₹ 7.5 bn	For	For	Secured loans typically have easier repayment terms, less restrictive covenants, and marginally lower interest rates.
30-Apr-17	V-Guard Industries	Postal Ballot	Management	To add 0.2mn stock options to Employee Stock Option Scheme, 2013 (ESOS 2013)	For	For	The cost impact of incremental options will be ₹ 36.9 mn and will cause an equity dilution of 0.05%. Assuming a vesting period of five years, the company will expense ₹ 7.4mn per year incrementally, which is ~0.7% of the FY16 net profit of the company. This is a good step to boost employee motivation.
24-Apr-17	Hexaware Technologies Limited	AGM	Management	Adoption of financial statements for the year ended 31 December 2016	For	For	Approved as part of routine business activities.
24-Apr-17	Hexaware Technologies Limited	AGM	Management	To confirm interim dividends aggregating to $₹$ 5.5 per equity share (face value $₹$ 2)	For	For	Hexaware Technologies Limited (Hexaware) has paid interim dividends aggregating to ₹ 5.5 per equity share of face value ₹ 2.0 for the year ended 31 December 2016. The total dividend outflow including dividend tax is ₹ 2.0 bn. The dividend payout ratio is 56.1%.
24-Apr-17	Hexaware Technologies Limited	AGM	Management	Reappoint P R Chandrasekar as Non- Executive Non-Independent Director	For	For	P R Chandrasekar was Vice-Chairperson. He serves as a Director of Caliber Point Business Solutions Ltd. He is liable to retire by rotation and his reappointment is in line with all statutory requirements.
24-Apr-17	Hexaware Technologies Limited	AGM	Management	Reappoint Atul Nishar as Non-Executive Non-Independent Director	For	For	Atul Nishar is the Chairperson. He is liable to retire by rotation and his reappointment is in line with all statutory requirements.

Annual Report 2017-2018: Live and Matured FMP

Meeting Date	Company Name	Type of meetings (AGM/EGM)	Proposal by Management or Shareholder	Proposal's description	Investee company's Management Recommendation	Vote (For/ Against/ Abstain)	Reason supporting the vote decision
24-Apr-17	Hexaware Technologies Limited	AGM	Management	Appoint Price Waterhouse Chartered Accountants LLP as statutory auditors for a period of five years and fix their remuneration	For	For	Price Waterhouse Chartered Accountants LLP's appointment is in line with our Voting Policy on Auditor Rotation and with the requirements of Section 139 of the Companies Act 2013.
24-Apr-17	Hexaware Technologies Limited	AGM	Management	Reappoint Bharat Shah as an Independent Director for three years from 17 October 2016	For	For	Bharat Shah is the Chairperson of HDFC Securities Limited. His reappointment is in line with all statutory requirements.
24-Apr-17	Hexaware Technologies Limited	AGM	Management	Reappoint Dileep Choksi as an Independent Director for three years from 17 October 2016	For	For	Dileep Choksi is the Chief Mentor of C. C. Chokshi Advisors Private Limited. His reappointment is in line with all statutory requirements.
4-May-17	Navkar Corporation Limited	Postal Ballot	Management	Vary the terms of the IPO issue proceeds	For	For	In its prospectus, Navkar Corporation Limited had proposed to utilize ₹ 4.8 bn of the IPO issue towards capacity enhancement of the Somathane CFS, development of the non-notified areas of CFS, establishment of a logistics park at Valsad and repayment of debt, out of which ₹ 1.2 bn remain unutilized. The company has decided to not procure some plant and machinery (amounting to ₹ 488.5 mn) stated in the Objects. The company seeks shareholder approval to utilize this amount as well as ₹ 169.52 mn earmarked towards contingencies and pre-operative expenses, for repayment of borrowings. We support the resolution because the funds are used for debt reduction, which will strengthen the company's capital structure.
4-May-17	Advanced Enzyme Technologies Limited	Postal Ballot	Management	To approve sub-division of equity share capital	For	For	Advanced Enzyme Technologies Limited (AETL) seeks shareholders' approval to sub-divide the nominal value of equity shares from ₹ 10 to ₹ 2 per share. The company's shares are listed on BSE and NSE. The proposed subdivision is expected to improve the liquidity of the company's shares in the stock market.
4-May-17	Advanced Enzyme Technologies Limited	Postal Ballot	Management	Amendment in capital clause V of the Memorandum of Association to reflect the sub-division of equity share capital		For	The board has proposed to make appropriate alterations in the Memorandum of Association of the company to reflect the sub-division of equity share capital.
4-May-17	Advanced Enzyme Technologies Limited	Postal Ballot	Management	Approve grant of stock options to the employees of subsidiaries of the company under AETL - Employee Stock Option Scheme 2015 (AETL - ESOS 2015)		For	At the EGM held on 23 December 2015, the shareholders had approved the implementation of AETL-ESOS 2015. The scheme was amended at the AGM held on 15 September 2016. The company is seeking approval to grant options to the employees of its subsidiaries through a separate resolution (which was not taken in the AGM). Under AETL - ESOS 2015, a maximum of 0.2 mn stock options (1 mn after sub-division) will be granted, which will result in a maximum dilution of around 0.9%. Assuming a vesting period of four years (and current market price of ₹ 2061.3 per share), the company will expense 6.8%-12.2% of FY16 consolidated PAT.
4-May-17	Advanced Enzyme Technologies Limited	Postal Ballot	Management	Approve AETL Employees Incentive Plan 2017 under which stock options/ SARs will be issued through trust route	For	For	Routine business activity.
4-May-17	Advanced Enzyme Technologies Limited	Postal Ballot	Management	Authorize AETL Employees' Welfare Trust for secondary acquisition of the company's shares as per AETL Employees Incentive Plan 2017	For	For	Routine business activity.
4-May-17	Advanced Enzyme Technologies Limited	Postal Ballot	Management	To approve provision of money by company for purchase of its own shares by employees or by trustees for the benefit of employees	For	For	The AETL Employees' Welfare Trust will be provided financial assistance by the company. The trust will acquire shares from the secondary market. Whenever the stock options' SARs are exercised and the exercise price is paid by the employees, the trust will repay the loan amount to the company. The secondary acquisition will not exceed the limits prescribed under the SEBI (SBEB) Regulations, 2014.
8-May-17	Tata Chemicals Limited	Court convened	Management	Slump sale of the urea and customized fertilizers business at its Babrala plant to Yara Fertilisers India Private Limited	For	Abstain	Passive, non-directional holding as part of arbitrage exposure.
9-May-17	ABB India Limited	AGM	Management	Adoption of financial statements for the year ended 31 December 2016	For	For	Approved as a part of routine activity.
9-May-17	ABB India Limited	AGM	Management	To declare final dividend of ₹ 4.0 per equity share (face value ₹ 2)	For	For	ABB India Limited (ABB) has paid final dividend of ₹ 4.0 per equity share of face value ₹ 2.0 for the year ended 31 December 2016. The total dividend outflow including dividend tax is ₹ 1.0 bn. The dividend payout ratio is 27.1%.
9-May-17	ABB India Limited	AGM	Management	Reappoint Tarak Mehta as Non-Executive Non-Independent Director	For	For	Tarak Mehta is President, Electrification Products division of ABB Limited, Switzerland. His reappointment is in line with all statutory requirements.
9-May-17	ABB India Limited	AGM	Management	Appoint B S R & Co LLP as statutory auditors for a period of five years and fix their remuneration	For	For	B S R & Co LLP's appointment is in line with the requirements of Section 139 of the Companies Act 2013.
9-May-17	ABB India Limited	AGM	Management	Fix commission for non-executive directors at an amount not exceeding 1% of net profits for five years from 1 January 2017	For	For	The board is seeking approval of shareholders to fix payment of commission to non-executive directors at an amount not exceeding 1% of the net profits which seems to be in line with the peers. We feel that the limit on absolute amount should also be considered.
9-May-17	ABB India Limited	AGM	Management	Approve remuneration of ₹ 3.3 mn for Ashwin Solanki & Associates as cost auditors for the financial year ending 31 December 2017	For	For	The total remuneration proposed is reasonable compared to the size and scale of the company's operations.

te	a me	ings ()	y er or	. 5	any's nt tion	ainst/	sion
Meeting Date	Company Name	Type of meetings (AGM/EGM)	Proposal by Management or Shareholder	Proposal's description	Investee company's Management Recommendation	Vote (For/ Against/ Abstain)	Reason supporting the vote decision
9-May-17	ABB India Limited	AGM	Management	To amend the Object Clause of the Memorandum of Association (MOA) of the company	For	For	The existing MoA of the company was originally adopted at incorporation and amendments were carried out as and when required. To cover various business activates undertaken by the company under one Object Clause, it is proposed to alter the Objects Clause of the MoA. The proposed new sub-clause covers areas of businesses which the company may undertake in future.
9-May-17	ABB India Limited	AGM	Management	Adoption of a new set of Articles of Association (AoA) of the company containing regulations in line with the Companies Act, 2013	For	For	ABB proposes to adopt a new set of Articles of Association (AoA) to delete/ amend the references to various sections and schedules and to substitute them with the provisions of Companies Act, 2013.
11-May-17	Subros Limited	Postal Ballot	Management	To issue redeemable Non-Convertible Debentures (NCDs) upto ₹ 1.5 bn on a private placement basis	For	For	The company proposes to utilize the proceeds to refinance the existing bank loans. The NCDs will be within the overall borrowing limits (currently ₹ 5.0 bn).
	Jindal Steel & Power Limited	Postal Ballot	Management	Preferential issuance of warrants to Opelina Finance and Investment Limited, a promoter group entity	For	For	We are fine with the same. Cash inflow to help balance sheet improvement and business sustainibility.
	Jindal Steel & Power Limited	Postal Ballot	Management	Preferential allotment of equity shares to Nalwa Steel & Power Limited	For	For	Nalwa Steel & Power Limited (NSPL, 40% associate) intends to purchase power from the company's captive power unit at Dongamahua. As per regulatory requirements, this can only be facilitated if NSPL owns equity in JSPL. Consequently, the company proposes to allot 1.42 mn equity shares on preferential basis to NSPL (will raise ~ ₹ 169 mn based on current market prices). We are fine with the same.
	HCL Technologies Limited	Postal Ballot	Management	Buyback of equity shares upto ₹ 35 bn at a price of ₹ 1000 per share through a tender offer	For	For	At the buyback price of ₹ 1000 per share, the company will buyback 35 mn equity shares resulting in a 2.45% reduction in the equity share capital. The promoters will participate in the buyback. The buyback will enable the company to distribute its surplus cash to its shareholders, and may improve return ratios.
16-May-17	J.Kumar Infraprojects Limtied	Postal Ballot	Management	Extend the ₹ 900 mn contract to purchase a 50,000 square feet corporate office at Vile Parle, Mumbai from J.Kumar Developers Ltd (a related party) for a three-year period	For	Against	The six-story corporate office building has not been completed because of pending approvals. J. Kumar Developers Ltd (J. Kumar Developers) appears to have little experience in executing development contracts. Further, the contract for purchase does not have any penal provisions for delay – therefore, the ₹ 640 mn advance given by the company to J. Kumar Developers is not interest bearing. Extending the contract by another three years may not resolve the logjam, because there is no incentive for J. Kumar Developers to complete the project in time. The company will be better placed asking for a return of its advance, or modifying the agreement to provide for interest (on advances) for project delays.
	J.Kumar Infraprojects Limtied	Postal Ballot	Management	Renew leave and licence agreements with Jagdishkumar Madanlal Gupta and Kamal Jagdish Gupta (promoters) for occupying five premises for a further period of 36 months	For	For	We are fine with the resolution as the aggregate annual outflow on rent estimated at $\sim \overline{\P} 8$ mn is not high, and the company needs operating space for its corporate office.
	J.Kumar Infraprojects Limtied	Postal Ballot	Management	Approve leave and licence agreements with Jagdishkumar Madanlal Gupta and Kusum Jagdish Gupta (promoters) for occupying two premises for a period of 33 months and 36 months	For	For	Given the growth in business levels, the company would need more space for people and equipment. We are fine with the resolution to occupy new premises.
	J.Kumar Infraprojects Limtied	Postal Ballot	Management	Sub-contract the execution of Pulgoan project at Yavatamal to Govind Dabriwal (related party)	For	For	Sub contracting of work is a regular part of EPC companies. We are fine with this.
20-May-17	Alkem Laboratories Limited	Postal Ballot	Management	To alter the Articles of Association (AoA) of the company	For	For	As per the existing Shareholders' Agreement between the company and the promoters (Original SHA) and the AoA, the promoters have been divided into two groups: Shareholders' Group I – Samprada Singh and family and Shareholders' Group II – Basudeo N. Singh and family. Samprada Singh has formed the Samprada & Nanhamati Singh Family Trust and the members of Shareholders' Group I (except Samprada Singh HUF) have transferred a portion of their shareholding to the Trust. Consequently, the Original SHA has been amended and restated to include the Trust as a part of Shareholders' Group I. Since the AoA contains clauses from the Original SHA, it is proposed to alter the AoA to align it with the Amended and Restated Shareholders' Agreement.
	Kotak Mahindra Bank Limited	EGM	Management	To increase ceiling limit on total holdings of FII / FPIs to a maximum of 49% of the paid-up capital	For	For	Kotak Mahindra Bank (Kotak Bank) currently has shareholder approval for FPI / FII holding at 42% of the paid-up equity share capital of the Bank. The above is an enabling resolution to increase FII / FPI investment limits to 49% under the automatic route which requires shareholder approval. The Bank will also need approvals from various regulatory authorities, including the Reserve Bank of India before the limit is increased.
	Kotak Mahindra Bank Limited	EGM	Management	To issue securities upto 62.0 mn equity shares by way of public issue / private placement / rights issue or qualified institutions placement	For	For	Kotak Bank has been asked by the RBI to reduce its promoter stake. The first milestone to be achieved by the Bank is to bring down promoter holding to 30% by June 2017. The capital raised will be utilized by the Bank to augment its capital base, acquisition and resolution of stressed assets, organic growth and general corporate purposes. If Kotak Bank issues the entire 62.0 mn equity shares, at current market prices it can raise ~ ₹ 55.2 bn. The dilution will be ~3.3% on the expanded capital base. Promoter holding will go down from the current 32.1% to 31.0%.

Annual Report 2017-2018: Live and Matured FMP

DSP BLACKROCK

Meeting Date	Company Name	Type of meetings (AGM/EGM)	Proposal by Management or Shareholder	Proposal's description	Investee company's Management Recommendation	Vote (For/ Against/ Abstain)	Reason supporting the vote decision
31-May-17	Castrol India Limited	AGM	Management	Adoption of financial statements for the year ended 31 December 2016	For	For	Approved as part of routine business activity.
31-May-17	Castrol India Limited		Management	Ratification of interim dividend of ₹ 4.5 per share, special dividend of ₹ 2.0 per share and declaration of final dividend of ₹ 4.5 per share (Face Value: ₹ 5.0)		For	Castrol India Limited (Castrol) has proposed a final dividend of ₹ 4.5 per equity share. It has already paid an interim dividend of ₹ 4.5 per equity share, and a special dividend of ₹ 2.0 per share. The total dividend per share has increased to ₹ 11.0 per share in 2016 from ₹ 9.0 per share in 2015. The total dividend outflow including dividend tax for 2016 is ₹ 6.5 bn and dividend payout ratio is 97.0%.
31-May-17	Castrol India Limited	AGM	Management	Reappoint Omer Dormen as Director	For	For	Omer Dormen (DIN: 07282001) is the Managing Director of the company. His reappointment is in line with the statutory requirements. Omer Dormen is an alumni of North London University. He was appointed as Managing Director by the company in 2015, and has over 30 years from experience in business management.
31-May-17	Castrol India Limited		Management	Reappoint Ms. Rashmi Joshi as Director	For	For	Ms. Rashmi Joshi (DIN: 06641898) is the Director – Finance (CFO) of the company. Her reappointment is in line with the statutory requirements. Ms. Rashmi Joshi is a qualified Chartered Accountant and Company Secretary. She was appointed as Director Finance, in 2013, and has more than 25 years of experience in finance functions across various industries.
31-May-17	Castrol India Limited	AGM	Management	Appoint Deloitte Haskins & Sells LLP, Chartered Accountants as statutory auditors for five years	For	For	Deloitte Haskins & Sells LLP is replacing SRBC & Co LLP as the statutory auditors. Their appointment is in line with the statutory requirements.
31-May-17	Castrol India Limited	AGM	Management	Approve remuneration of ₹ 0.3 mn for Kishore Bhatia & Associates, as cost auditors for 2017	For	For	The board has approved the appointment of Kishore Bhatia & Associates as cost auditors for the year ended 31 December 2017 on a total remuneration of $₹$ 0.3 mn, plus applicable service tax and out of pocket expenses. The total remuneration proposed to be paid to the cost auditors in 2017 is reasonable compared to the size and scale of the company.
19-May-17	Credit Analysis And Research Limited	Postal Ballot	Management	To change the name of the company from 'Credit Analysis & Research Limited' to 'CARE Ratings Limited'	For	For	The proposed name is an abbreviation of its current name and its brand name. The company is of the opinion that the proposed name will increase the visibility of the company while reflecting the brand name.
1-Jun-17	DCB Bank Limited	AGM	Management	Adoption of financial statements for the year ended 31 March 2017	For	For	Approved as part of routine business activities.
1-Jun-17	DCB Bank Limited	AGM	Management	To declare dividend of ₹ 0.5 per share on equity shares (face value ₹ 10)	For	For	Given two years of adequate profitability, DCB Bank (DCB) proposes its first dividend in thirteen years. The bank proposes to pay equity dividend of $\overline{\mathbf{T}}$ 0.5 per share of face value $\overline{\mathbf{T}}$ 10 for FY17. Overall dividend payment is ~ $\overline{\mathbf{T}}$ 0.2 bn, and the payout ratio will be ~ 8.2%.
1-Jun-17	DCB Bank Limited	AGM	Management	To reappoint Amin Manekia (DIN- 00053745) as director	For	For	Amin Manekia was appointed on the board as an Independent Director on 12 January 2012. DCB proposes to continue his appointment on the Board as a non-independent director liable to retire by rotation.
1-Jun-17	DCB Bank Limited	AGM	Management	To ratify appointment of Deloitte Haskins & Sells as statutory auditors for a period of one year and fix their remuneration	For	For	Deloitte Haskins & Sells were appointed as statutory auditors in the AGM of FY16. The ratification is in line section 139 of the Companies Act 2013.
1-Jun-17	DCB Bank Limited	AGM	Management	To approve raising of funds by issue of bonds/ debentures/ securities on Private Placement basis upto ₹4.5 bn	For	For	These long-term bonds / NCDs will be within the Bank's overall borrowing limits. The Bank's short term debt is rated CRISIL A1+ and ICRA A1+ and BASEL III Tier II Bonds program is rated ICRA A+ which signifies strong degree of safety with regarding to timely repayment of financial obligations.
1-Jun-17	DCB Bank Limited	AGM	Management	To increase borrowing powers upto ₹ 22.0 bn or the aggregate of the paid-up capital and free reserves, whichever is higher	For	For	DCB Bank needs fresh long term funds for business growth. The bank's total capital adequacy ratio on 31 March 2017 was 13.8% with a Tier-1 capital adequacy ratio of 11.87%. Since DCB Bank is required to maintain its capital adequacy ratio at levels prescribed by the RBI, we believe that the Bank's debt levels will be maintained at regulated levels at all times.
1-Jun-17	DCB Bank Limited	AGM	Management	To ratify the bonus paid to Murali Natrajan, the Managing Director & Chief Executive Officer, for FY16	For	For	Murali Natrajan was paid ₹ 65.0 mn including performance bonus of ₹ 11.5 mn. There were no stock options granted in FY17. While his proposed remuneration has been approved by the shareholders and RBI, the Bank seeks shareholder ratification for the bonus paid to him. Murali Natrajan's remuneration is in line with the performance and growth of DCB Bank.
2-Jun-17	Sun Pharma Advanced Research Company Ltd	EGM	Management	To approve issue of 15.2 mn preferential warrants, convertible into equity shares of the company to promoter/non-promoter group entities at a price of ₹ 330/- each	For	For	Regular business activity. SPARC is an R&D company and such companies need to raise equity time and again to ensure cash sufficiency.
6-Jun-17	Yes Bank Limited	AGM	Management	 Adoption of financial statements for the year ended 31 March 2017; b. Adoption of consolidated financial statements for the year ended 31 March 2017 	For	For	Approved as part of routine business activities.
6-Jun-17	Yes Bank Limited	AGM	Management	To declare dividend of ₹ 12 on equity shares of face value ₹ 10	For	For	For the year ended 31-Mar-2017, YES Bank proposes to pay a final dividend of ₹ 12.0 per share, up 20% from ₹ 10 paid in FY16. PAT has increased 31.5% from ₹ 25.4 bn to ₹ 31.5 bn in FY17.
6-Jun-17	Yes Bank Limited	AGM	Management	To reappoint Ajai Kumar (DIN: 02446976) as non-executive non-independent director	For	For	Ajai Kumar has been senior Strategic Advisor of the Bank from July 2014 to January 2016. His reappointment is in line with all statutory requirements.
6-Jun-17	Yes Bank Limited	AGM	Management	To ratify appointment of B.S.R. & Co. LLP. as statutory auditors	For	For	The ratification of appointment of BSR & Co. Is in line with all banking statutory requirements.

-•

					رم پ	7	D.
Meeting Date	Company Name	Type of meetings (AGM/EGM)	Proposal by Management or Shareholder	Proposal's description	Investee company's Management Recommendation	Vote (For/ Against/ Abstain)	Reason supporting the vote decision
6-Jun-17	Yes Bank Limited	AGM	Management	To approve remuneration of Ashok Chawla as Non-Executive Part-Time Chairperson for a period of three years	For	For	Ashok Chawla is Chairperson, National Stock Exchange (NSE) and former Chairperson of Competition Commission of India. His proposed remuneration of ₹ 3.0 mn + perquisites + sitting fees is in line with that paid to Chairpersons of other private sector banks.
6-Jun-17	Yes Bank Limited	AGM	Management	To increase borrowing limits from ₹ 500 bn to ₹ 700 bn	For	For	The Bank is well capitalized - its capital adequacy ratio of 17.0% is much higher than RBI's minimum requirement under BASEL III norms. Considering the growth in business and operations of the Bank, its present and future requirements, YES Bank needs fresh funds to maintain its capital adequacy ratio.
6-Jun-17	Yes Bank Limited	AGM	Management	To borrow / raise funds in Indian/foreign currency by issue of debt securities including but not limited to non- convertible debentures, bonds etc. upto ₹ 200 bn on private placement basis	For	For	YES Bank seeks approval to borrow/raise funds in Indian /foreign currency by issue of debt securities in one or more tranches upto ₹ 200 bn. This limit will be within the overall borrowing limit of ₹ 700 bn.
6-Jun-17	Yes Bank Limited	AGM	Shareholder	To appoint Ms. Debjani Ghosh (DIN: 07820695) as Independent Director for a period of five years from date of the AGM	For	For	Ms. Debjani Ghosh is the former Vice President, Sales & Marketing Group (SMG), Intel, and Managing Director, Intel South Asia. Her appointment is in line with all statutory requirements.
7-Jun-17	The Federal Bank Limited	Postal Ballot	Management	To issue equity securities of up to ₹ 25 bn by way of public issue/rights issue/ preferential issue/ private placement/ qualified institutions placement	For	For	Federal Bank's Common Equity Tier 1 as on 31 March 2017 is 11.8%. The proposed infusion, which will result in a dilution of 11.2% for non- participating shareholders, will shore up the bank's capital adequacy levels and help support future growth and expansion.
7-Jun-17	The Federal Bank Limited	Postal Ballot	Management	To increase ceiling limit on total holdings of FII / FPIs from 49% to a maximum of 74% of the paid-up capital	For	For	In the Union Budget 2015-16, individual caps on different types of foreign investment were removed and replaced with a composite cap. Accordingly, Federal Bank now proposes to increase the FII/FPI investment limit on a combined basis from 49% to 74%. This is in line with the Government's Consolidated FDI Policy 2016 and will give the bank flexibility in raising foreign capital.
8-Jun-17	Wockhardt Limited	Postal Ballot	Management	Issue equity securities of up to ₹ 10 bn by way of public issue / private issue / or qualified institutions placement	For	For	At the current market price of ₹ 678 per share, the proposed equity issuance will lead to an equity dilution of 11.8% for existing shareholders. Part of the funds will be utilized for the redemption of outstanding preference shares (~Rs. 3 bn), including those held by the promoter group. The balance funds will enable the company to prepay or repay debt, provide for R&D expenditure and for general corporate purposes. The equity infusion will also provide a cushion against any further deterioration in capital structure due to Wockhardt's weakening financial performance.
9-Jun-17	Arvind Limited	Court convened	Management	Approve merger of Arvind Brands & Retail Ltd. (ABRL), Arvind Garments Park Pvt. Ltd. (AGPPL) and Dholka Textile Park Pvt. Ltd. (DTPPL), wholly owned subsidiaries, with Arvind Limited (Arvind)	For	For	The businesses of ABRL, AGPPL and DTPPL form part of Arvind's textile business value chain. The proposed merger will simplify the existing organizational structure of Arvind and may improve operational efficiency. As per the scheme, there will be no issuance of shares and the entire equity share capital of the subsidiaries will be cancelled. Hence, there will be no change in the economic interest for the shareholders.
10-Jun-17	Max India Limited	EGM	Management	To approve issue of 19.4 mn preferential warrants, convertible into equity shares to promoter group entity at ₹ 154.76/- each	For	For	The hospital business is capital intensive and hence raising capital by equity dilution is part and parcel of the routine, hence approved.
12-Jun-17	ICICI Bank Limited	Postal Ballot	Management	Increase in authorised share capital and consequent alteration to the capital clause of the Memorandum of Association	For	For	ICICI Bank proposes to increase the equity shares component of its authorized equity capital from 6.3 bn shares to 10.0 bn shares to accommodate the 1:10 bonus issue as proposed in Resolution #3. The authorized share capital will aggregate ₹ 25.0 bn, after including the other and preference share capital of ₹ 5.0 bn. As of 31 March 2017, the issued and subscribed equity capital of ICICI Bank Ltd. Stood at ₹ 11.6 bn divided into 5.8 bn equity shares of face value ₹ 2 each, with no issuances of preference or other shares.
12-Jun-17	ICICI Bank Limited	Postal Ballot	Management	Alteration of Articles of Association	For	For	The capital clause of the Articles of Association would require amendment to accommodate the bonus issue proposed in Resolution # 3.
12-Jun-17	ICICI Bank Limited	Postal Ballot	Management	Issue of bonus shares, one share for every ten shares held	For	For	For the bonus shares ICICI Bank will be capitalizing ~Rs 1.2 bn from the securities premium account as on 31 March 2017. Post-bonus paid up share capital is expected to be around $₹$ 12.8 bn consisting of ~ 6.4 bn equity shares of face value $₹$ 2 each.
12-Jun-17	ICICI Bank Limited	Postal Ballot	Management	To amend the exercise period of options granted under the Employee Stock Option Scheme to a period not exceeding 10 years from the date of vesting		For	ICICI Bank proposes to revise the exercise period from 10 years of date to vesting to a period upto 10 years from vesting as decided by the Nomination and Remuneration Committee. The amendment is intended to cover only future grants and not grants already made. There is no incremental exercise period being granted or proposed. The present definition is fixed and does not allow flexibility to align the exercise period of future grants to reflect the time horizon of short and long term strategies of the Bank. The change in exercise period does not have material implications for shareholders – since there is no change in the expected equity dilution.
13-Jun-17	Indraprastha Gas Limited	Postal Ballot	Management	To increase the shareholding limit for Registered Foreign Portfolio Investors (RFPIs) and Foreign Institutional Investors (FIIs) upto sectoral cap of 30% of the paid-up capital	For	For	The RFPIs and FIIs may invest in the equity shares of a company upto the sectoral cap/ statutory limit subject to shareholder approval. The company is proposing to enhance the RFPI/ FII investment limit from 24% to 30% of the paid-up equity capital of the company under the Portfolio/ Foreign Portfolio Investment Scheme. The increased shareholding limit for RFPIs/ FIIs in a company normally results in enhanced shareholder value.

Annual Report 2017-2018: Live and Matured FMP

DSP BLACKROCK

Meeting Date	Company Name	Type of meetings (AGM/EGM)	Proposal by Management or Shareholder	Proposal's description	Investee company's Management Recommendation	Vote (For/ Against/ Abstain)	Reason supporting the vote decision
13-Jun-17	Engineers India Limited	Postal Ballot	Management	Alter Articles of Association to enable buyback of equity shares	For	For	In order to enable a buyback of equity shares by the company (outlined in resolution #2), the company seeks to insert a new Article 3A for buyback of securities in the Articles of Association of the company.
13-Jun-17	Engineers India Limited	Postal Ballot	Management	Buyback of upto 41.9 mn equity shares at ₹ 157 per share (face value ₹ 5) through a tender offer	For	For	Engineers India proposes to spend upto ₹ 6.58 bn for buyback of its equity shares through a tender offer at ₹ 157 per share. The buyback price is 1.6% premium to share price on 20 March 2017 - the date of board meeting held to consider buyback of equity shares. If approved the company will buy back a maximum of 41.96 mn equity shares resulting in a 1.6% reduction in the equity share capital of the company as at 31 March 2017. The buyback will return surplus cash to its shareholders.
15-Jun-17	State Bank of India	EGM	Management	To elect four shareholder directors	For	Abstain	The bank has not disclosed qualifications of shareholders seeking appointment as 'shareholder directors'.
16-Jun-17	Tata Consultancy Services	AGM	Management	Adoption of standalone & consolidated financial statements for the year ended 31 March 2017		For	Approved as part of routine business activities.
16-Jun-17	Tata Consultancy Services	AGM	Management	Confirm payment of interim dividend of ₹ 19.5 and approve final dividend of ₹ 27.5 per equity share of face value ₹ 1 per share	For	For	Tata Consultancy Services (TCS) declared three interim dividends and proposes a final dividend for FY17. Total dividend payout is ₹ 47 per share for the year. The dividend payout ratio for the year is 46.3% (41.1% in FY16).
16-Jun-17	Tata Consultancy Services	AGM	Management	Reappoint Aarthi Subramanian as director liable to retire by rotation	For	For	Aarthi Subramanian is the Global Head, Delivery Excellence, Governance & Compliance of TCS. Her reappointment as director liable to retire by rotation is in line with all statutory requirements.
16-Jun-17	Tata Consultancy Services	AGM	Management	Appoint B S R & Co. LLP (part of the KPMG network) as statutory auditors for a period of five years and to fix their remuneration		For	The appointment is in line with all statutory requirements.
16-Jun-17	Tata Consultancy Services	AGM	Shareholder	Appoint N. Chandrasekaran as director liable to retire by rotation	For	For	N. Chandrasekaran relinquished his position as the MD & CEO of TCS on 21 February 2017, on his appointment as Executive Chairperson of Tata Sons Ltd. He has been nominated as Chairperson of TCS by the promoter company, Tata Sons. His appointment as non-executive director liable to retire by rotation is in line with all statutory requirements.
16-Jun-17	Tata Consultancy Services	AGM	Shareholder	Appoint Rajesh Gopinathan as director from 21 February 2017	For	For	Rajesh Gopinathan joined TCS in 2001. He has been the CFO of the Company since February 2013 and was appointed as MD & CEO in February 2017. His appointment as executive director is in line with all statutory requirements.
16-Jun-17	Tata Consultancy Services	AGM	Management	Appoint Rajesh Gopinathan as Chief Executive Officer and Managing Director from 21 February 2017 for a period of five years and to fix his remuneration	For	For	Rajesh Gopinathan was paid a remuneration of ₹ 62.3 mn for FY16, as CFO for ~11 months and MD & CEO for ~1 month. The fixed component of his proposed remuneration will range from ₹ 26.0 mn to ₹ 50.0 mn over the next five years. The commission payable will be a percentage of the consolidated PAT as decided by the Board which has not been disclosed. The proposed remuneration is in line with that paid to peers in the industry and commensurate with the size and profitability of TCS.
16-Jun-17	Tata Consultancy Services	AGM	Shareholder	Appoint N. Ganapathy Subramaniam as director from 21 February 2017	For	For	N. Ganapathy Subramaniam has been the President, Financial Services of the Company since 2011 and was appointed as ED & COO in February 2017. His appointment as executive director is in line with all statutory requirements.
16-Jun-17	Tata Consultancy Services	AGM	Management	Appoint N. Ganapathy Subramaniam as Chief Operating Officer and Executive Director from 21 February 2017 for a period of five years and to fix his remuneration		For	N. Ganapathy Subramaniam was paid a remuneration of ₹ 61.5 mn for FY16, as President, Financial Services ~11 months and ED & COO for ~1 month. The fixed component of his proposed remuneration will range from ₹ 24.0 mn to ₹ 40.0 mn over the next five years. The commission payable will be a percentage of the consolidated PAT as decided by the Board which has not been disclosed. The proposed remuneration is in line with that paid to peers in the industry and commensurate with the size and profitability of TCS.
16-Jun-17	Tata Consultancy Services	AGM	Management	Appoint branch auditors	For	For	TCS seeks approval to authorize the Board of Directors of the Company to appoint branch auditors in consultation with the Company's Auditors and fix their remuneration.
20-Jun-17	Sun Pharmaceutical Industries Limited	Court convened	Management	Merger of Sun Pharma Medisales Private Limited, Ranbaxy Drugs Limited, Gufic Pharma Limited and Vidyut Investments Limited with the company		For	Sun Pharma Medisales Private Limited, Ranbaxy Drugs Limited, Gufic Pharma Limited and Vidyut Investments Limited are wholly owned subsidiaries of the company. The merger of these subsidiaries with the company will not result in any dilution to shareholders and not impact the consolidated financial statements of the company.
20-Jun-17	Sun Pharmaceutical Industries Limited#	Court convened	Management	Merger of Sun Pharma Medisales Private Limited, Ranbaxy Drugs Limited, Gufic Pharma Limited and Vidyut Investments Limited with the company		For	We give our consent to this merger. The merger is with companies which are already subsidiaries and hence, there will be no change in consolidated financials or credit ratings in our opinion.
20-Jun-17	Petronet Lng Limited	Ballot	Management	Increase authorized share capital and subsequently alter the Memorandum of Association of the company		For	Petronet LNG Ltd (Petronet) proposes to issue one equity share as bonus for one equity share held in the company. To accommodate this bonus share issuance, it needs to increase its authorized share capital. This increase in authorized share capital will require amendment to the Capital Clause of the Memorandum of Association. The increase is in the interest of all shareholders.
20-Jun-17	Petronet Lng Limited	Postal Ballot	Management	Issue one equity share as bonus for one equity share of ₹ 10 each		For	Bonus issuance will increase the liquidity of the equity shares with higher floating stock and make the equity shares more affordable.
21-Jun-17	Kansai Nerolac Paints Limited	AGM	Management	Adoption of financial statements for the year ended 31 March 2017	For	For	Approved as part of routine business activities.

-0

					s.	~	D
Meeting Date	Company Name	Type of meetings (AGM/EGM)	Proposal by Management or Shareholder	Proposal's description	Investee company's Management Recommendation	Vote (For/ Against/ Abstain)	Reason supporting the vote decision
21-Jun-17	Kansai Nerolac Paints Limited	AGM	Management	Declare dividend of ₹ 3.0 per equity share of face value ₹ 1.0 each	For	For	Kansai Nerolac Paints Limited proposes to declare a total dividend of ₹ 3.0 per equity share (face value ₹ 1.0 each). This includes a special dividend of ₹ 0.5 per equity share (Rs 1.25 per share in FY16, on the sale of its land at Chennai for ₹ 5.4 bn). In FY17, the total dividend proposed is ₹ 1.9 bn (including dividend distribution tax of ₹ 0.3 bn), similar to FY16 levels; resulting in a dividend payout at 38.6% (22.0% in FY16).
21-Jun-17	Kansai Nerolac Paints Limited	AGM	Management	Reappoint M. Tanaka as a Non-Executive Non-Independent director	For	For	M. Tanaka (DIN: 06566867) is the Director and Managing Executive Officer at Kansai Paint Co. Ltd (parent company of Kansai Nerolac Paints Ltd). He retires by rotation, and his reappointment is in line with the statutory requirements.
21-Jun-17	Kansai Nerolac Paints Limited	AGM	Management	Reappoint H. Furukawa as a Non- Executive Non-Independent director	For	For	H. Furukawa (DIN: 06924589) is the Director and Managing Executive Officer at Kansai Paint Co. Ltd (parent company of Kansai Nerolac Paints Ltd). He retires by rotation, and his reappointment is in line with the statutory requirements.
21-Jun-17	Kansai Nerolac Paints Limited	AGM	Management	Ratify BSR & Co. LLP as statutory auditors for FY18 and fix their remuneration	For	For	BSR & Co. LLP was appointed as the statutory auditors of the company at the 2014 AGM for a term of five years. The ratification is in line with the statutory requirements.
21-Jun-17	Kansai Nerolac Paints Limited	AGM	Management	Ratify remuneration of ₹ 0.25 mn for D. C. Dave & Co. as cost auditors for FY17	For	For	The total remuneration proposed is reasonable compared to the size and scale of the company's operations.
21-Jun-17	Kansai Nerolac Paints Limited	AGM	Management	Ratify remuneration of ₹ 0.25 mn for D. C. Dave & Co. as cost auditors for FY18	For	For	The total remuneration proposed is reasonable compared to the size and scale of the company's operations.
21-Jun-17	Kansai Nerolac Paints Limited	AGM	Management	Appoint H. M. Bharuka as Vice Chairperson and Managing Director w.e.f. 3 May 2017 and fix his remuneration	For	For	H. M. Bharuka (DIN: 00306084) is the current MD of Kansai Nerolac with 37 years of experience and is also a member of the Global Steering Committee of Kansai Paint Co. Ltd (holding company). The proposed remuneration at ₹ 60.8 mn is in line with MNC peers and commensurate with the size and scale of operations of the company. There is however, no clarity on the basis on which commission is determined. We expect companies to cap the absolute amount of commission payable.
21-Jun-17	Kansai Nerolac Paints Limited	AGM	Management	Reappoint K. Kato as a Non-Executive Non-Independent director	For	For	K. Kato (DIN: 07556964) is the Executive Officer at Kansai Paint Co. Ltd. (parent company of Kansai Nerolac Paints Limited). He retires by rotation, and his reappointment is in line with the statutory requirements.
22-Jun-17	Mastek Limited	AGM	Management	Adoption of financial statements for the year ended 31 March 2017	For	For	Approved as part of routine business activities.
22-Jun-17	Mastek Limited	AGM	Management	To confirm interim dividend of ₹ 1.0 per equity share and to declare final dividend of ₹ 2.5 per equity share (face value ₹ 5.0)	For	For	Mastek Limited (Mastek) has proposed a final dividend of ₹ 2.5 per equity share. It has already paid an interim dividend of ₹ 1.0 per equity share. The aggregate dividend is ₹ 3.5 per share. The dividend payout ratio for FY17 is 39.1%.
22-Jun-17	Mastek Limited	AGM	Management	Reappoint Sudhakar Ram (DIN: 00101473) as an Executive Director	For	For	Sudhakar Ram is the company's Vice Chairperson and Managing Director, and one of its founders. He is liable to retire by rotation and his reappointment is in line with all statutory requirements.
22-Jun-17	Mastek Limited	AGM	Management	Appoint Walker Chandiok & Co LLP as statutory auditors for a period of five years and fix their remuneration	For	For	Walker Chandiok & Co LLP's appointment is in line with the requirements of Section 139 of the Companies Act 2013.
22-Jun-17	Mastek Limited	AGM	Management	Appoint Keith Selwyn Bogg (DIN: 07658511) as an Independent Director for a period of five years from 17 January 2017	For	For	Keith Selwyn Bogg holds advisory roles with Civil Aviation Authority and the Grosvenor group. He was appointed as an Additional Director of the company with effect from 17 January 2017. His appointment is in line with the statutory requirements.
22-Jun-17	Mastek Limited	AGM	Management	Reappoint Sudhakar Ram as Managing Director and Vice-Chairperson for three years from 1 July 2017 and fix his remuneration	For	For	The reappointment of Sudhakar Ram as Managing Director and Vice- Chairperson is in line with the statutory requirements. The proposed remuneration of ₹ 9.6 mn is commensurate with the size and complexity of the business and is in line with the peers. The decrease in remuneration as compared to that in FY17 is due to him relinquishing the position of Group CEO. He was appointed as the MD of Cashless Technologies India Private Limited (CTIPL), a start-up incubated by him.
22-Jun-17	Mastek Limited	AGM	Management	Approve inter-corporate transactions upto ₹ 2.5 bn	For	For	The company is seeking shareholder approval for inter-corporate transactions upto \mathfrak{T} 2.5 bn (excluding transactions with wholly owned subsidiaries). On a standalone basis, the company's inter-corporate transactions were \mathfrak{T} 1.5 bn as on 31 March 2017. The additional headroom will give it flexibility to allow for further loans and investments.
22-Jun-17	Mastek Limited	AGM	Management	Create charges/ mortgages on assets of the company upto ₹ 2.5 bn or the aggregate of the paid-up capital and free reserves, whichever is higher		For	Secured loans typically have easier repayment terms, less restrictive covenants, and marginally lower interest rates.
22-Jun-17	Mastek Limited	AGM	Management	Increase borrowing limit to ₹ 2.5 bn or the aggregate of the paid-up capital and free reserves (apart from temporary loans), whichever is higher	For	For	As on 31 March 2017, the company's networth is \mathfrak{F} 2.3 bn on a standalone basis and \mathfrak{F} 3.5 bn on a consolidated basis. Mastek's current outstanding debt aggregated \mathfrak{F} 0.6 bn on a consolidated basis and was negligible on a standalone basis. On a consolidated basis, the company has debt/ EBITDA ratio of 1.0x and debt/ equity ratio of 0.2x for the year ended 31 March 2017. The company has not disclosed granular details for the proposed increase in borrowing limit; this seems more like an enabling resolution.

Annual Report 2017-2018: Live and Matured FMP

Meeting Date	Company Name	Type of meetings (AGM/EGM)	Proposal by Management or Shareholder	Proposal's description	Investee company's Management Recommendation	Vote (For/ Against/ Abstain)	Reason supporting the vote decision
23-Jun-17	Sterlite Technologies Limited	Court convened	Management	Demerger of the passive infrastructure business from its wholly owned subsidiary and merger with itself	For	For	The company proposes to demerge the passive infrastructure business of Speedon Network Limited (Speedon), its 100% subsidiary and merger this with itself. Speedon will continue to hold the remaining equipment leasing business. There will be no change in the shareholding pattern of Sterlite Technologies Limited: Speedon is a wholly-owned subsidiary, there will be no issue of shares in exchange for the business and no dilution for public shareholders.
23-Jun-17	Union Bank Of India	AGM	Management	Adoption of financial statements for the year ended 31 March 2017	For	For	Approved as part of routine business activities.
23-Jun-17	Union Bank Of India	AGM	Management	To issue equity upto ₹ 49.5 bn through public issue/ rights issue/ preferential allotment/ QIP	For	For	The capital infusion is necessary to shore up the bank's capital adequacy levels and fuel growth.
24-Jun-17	Infosys Limited	AGM	Management	Adoption of standalone & consolidated financial statements for the year ended 31 March 2017	For	For	Approved as part of routine business activities.
24-Jun-17	Infosys Limited	AGM	Management	Approve final dividend of ₹ 14.75 per shares of face value ₹ 5.0 and to approve interim dividend of ₹ 11.0 per share	For	For	During the year, the total dividend aggregated to ₹69.8 bn. Infosys has paid an interim dividend of ₹11 per share and is proposing to pay an additional ₹ 14.75 per share as final dividend. Payout ratio is 50.5% of the consolidated PAT as per the dividend policy of the Company.
24-Jun-17	Infosys Limited	AGM	Management	Reappoint U B Pravin Rao as director liable to retire by rotation	For	For	U. B. Pravin Rao was reappointed as wholetime director liable to retire by rotation in June 2015. His term as Chief Operating Officer of Infosys ends on 9 January 2019.
24-Jun-17	Infosys Limited	AGM	Management	Appoint Deloitte Haskins & Sells as statutory auditors for a period of five years and to fix their remuneration	For	For	The appointment is in line with all statutory requirements.
24-Jun-17	Infosys Limited	AGM	Management	To authorize the board of directors to appoint branch auditors and fix their remuneration	For	For	Infosys seeks shareholder approval to authorize the board to appoint branch auditors to audits its branches/offices outside India and to fix their remuneration. The appointment will be in consultation with the statutory auditors of the Company.
27-Jun-17	Adani Ports And Special Economic Zone Limited	Court convened	Management	Demerger and transfer of Marine Business of Adani Ports and Special Economic Zone Limited (APSEZ) to Adani Harbour Services Private Limited (AHSPL), wholly owned subsidiary	For	For	The scheme of arrangement is part of the company's restructuring plan to create a separate entity to focus on the Marine business. We are fine with the same
27-Jun-17	Adani Ports And Special Economic Zone Limited##	Court convened	Management	Demerger and transfer of Marine Business of Adani Ports and Special Economic Zone Limited (APSE2) to Adani Harbour Services Private Limited (AHSPL), wholly owned subsidiary	For	For	We have no objection to the Demerger and transfer of Marine Business of Adani Ports and Special Economic Zone Limited (APSEZ) to Adani Harbour Services Private Limited (AHSPL), a wholly owned subsidiary. The scheme of arrangement is part of the company's restructuring plan to create a separate entity to focus on the Marine business.
27-Jun-17	State Bank of India	AGM	Management	Adoption of financial statements for the year ended 31 March 2017	For	For	Approved as part of routine business activity.
27-Jun-17	Asian Paints Limited	AGM	Management	Adoption of financial statements for the year ended 31 March 2017	For	For	Approved as part of routine business activies.
27-Jun-17	Asian Paints Limited	AGM	Management	Declare one-time special dividend of ₹ 2.0 per equity share and a final dividend of ₹ 5.65 per equity share of face value ₹ 1.0 each	For	For	The aggregate dividend is ₹ 10.3 per share. The total dividend outflow including dividend tax for FY17 is ₹ 9.2 bn. The dividend payout ratio for FY17 is ~51%.
27-Jun-17	Asian Paints Limited	AGM	Management	Reappoint Abhay Vakil as a Non-Executive Director	For	For	Abhay Vakil is part of the promoter group and the company's former Managing Director. He has a Bachelor's Degree in Science from University of Mumbai. He is liable to retire by rotation and his reappointment is in line with all statutory requirements.
27-Jun-17	Asian Paints Limited	AGM	Management	Reappoint Ms. Amrita Vakil as a Non- Executive Director	For	For	Ms. Amrita Vakil is part of the promoter group. She has a degree in Human Resources and Economics from Michigan State University. She is liable to retire by rotation and her reappointment is in line with all statutory requirements.
27-Jun-17	Asian Paints Limited	AGM	Management	Ratify Deloitte Haskins & Sells LLP as statutory auditors for one year	For	For	Deloitte Haskins & Sells LLP's ratification is in line with the requirements of Section 139 of the Companies Act 2013.
27-Jun-17	Asian Paints Limited	AGM	Shareholder	Appoint R Seshasayee (DIN: 00047985) as an Independent Director for a period of five years upto 22 January 2022	For	For	A Seshasayee is the Chairperson of Infosys Limited. He was appointed as an Additional Director of the company with effect from 23 January 2017. His appointment is in line with the statutory requirements.
27-Jun-17	Asian Paints Limited	AGM	Management	Reappoint KBS Anand as Managing Director and CEO for two years from 1 April 2018 and fix his remuneration	For	For	The reappointment of KBS Anand as Managing Director and CEO is in line with the statutory requirements. The proposed remuneration of ₹ 115.5 mn (maximum proposed: ₹ 214.4) is commensurate with the size and complexity of the business and is in line with the peers. Further, variable pay accounts for over 40% of his remuneration which aligns pay with performance. In FY17, the ratio of remuneration (₹ 97.2 mn) to median remuneration was 137.3x.
27-Jun-17	Asian Paints Limited	AGM	Management	Ratify remuneration of ₹ 550,000 (plus service tax and out of pocket expenses) for RA & Co, as cost auditors for 2018	For	For	The board has approved the appointment of RA & Co as cost auditors for the year ending 31 March 2018 on a total remuneration of ₹ 550,000 plus applicable service tax and out of pocket expenses.
29-Jun-17	JSW Steel Limited	AGM	Management	Adoption of financial statements for the year ended 31 March 2017	For	Abstain	Passive, non-directional holding as part of arbitrage exposure
29-Jun-17	JSW Steel Limited	AGM	Management	Declare dividend of ₹ 1.0 per 10% cumulative redeemable preference shares (face value ₹ 10.0), for FY17	For	Abstain	Passive, non-directional holding as part of arbitrage exposure

					s', (Ę	∞_
Meeting Date	Company Name	Type of meetings (AGM/EGM)	Proposal by Management or Shareholder	Proposal's description	Investee company Management Recommendation	Vote (For/ Against/ Abstain)	Reason supporting the vote decision
29-Jun-17	JSW Steel Limited	AGM	Management	Declare final dividend of ₹ 2.25 per equity share (face value ₹ 1.0)	For	Abstain	Passive, non-directional holding as part of arbitrage exposure.
29-Jun-17	JSW Steel Limited	AGM	Management	Reappoint Dr. Vinod Nowal (DIN:	For	Abstain	Passive, non-directional holding as part of arbitrage exposure.
29-Jun-17	JSW Steel Limited	AGM	Management	00046144) as an Executive Director Appoint SRBC & Co. LLP as statutory auditors for a period of five years and fix their remuneration	For	Abstain	Passive, non-directional holding as part of arbitrage exposure.
29-Jun-17	JSW Steel Limited	AGM	Management	Approve remuneration of ₹ 1.5 mn for Shome & Banerjee as cost auditors for FY18	For	Abstain	Passive, non-directional holding as part of arbitrage exposure.
29-Jun-17	JSW Steel Limited	AGM	Management	Appoint Sethuraman Mahalingam (DIN: 00121727) as an Independent Director for five years w.e.f.27 July 2016	For	Abstain	Passive, non-directional holding as part of arbitrage exposure.
29-Jun-17	JSW Steel Limited	AGM	Management	Reappoint Sajjan Jindal (DIN: 00017762) as Chairperson & Managing Director for a period of five years w.e.f. 7 July 2017 and fix his remuneration		Abstain	Passive, non-directional holding as part of arbitrage exposure.
29-Jun-17	JSW Steel Limited	AGM	Management	Reappoint Seshagin Rao Metlapalli (DIN: 00029136) as Joint Managing Director & Group CFO for a period of three years w.e.f. 6 April 2017 and fix his remuneration		Abstain	Passive, non-directional holding as part of arbitrage exposure.
29-Jun-17	JSW Steel Limited	AGM	Management	Reappoint Dr. Vinod Nowal (DIN: 00029136) as Deputy Managing Director for a period of five years w.e.f.29 April 2017 and fix his remuneration	For	Abstain	Passive, non-directional holding as part of arbitrage exposure.
29-Jun-17	JSW Steel Limited	AGM	Management	To approve non-inclusion of perquisite value for the options granted under the ESOP schemes to Whole-Time Directors, while calculating the overall ceiling on remuneration		Abstain	Passive, non-directional holding as part of arbitrage exposure.
29-Jun-17	JSW Steel Limited	AGM	Management	Issuance of redeemable non-convertible debentures (NCDs) on a private placement basis aggregating up to ₹ 100.0 bn	For	Abstain	Passive, non-directional holding as part of arbitrage exposure.
29-Jun-17	JSW Steel Limited	AGM	Management	Issuance of specified securities to Qualified Institutional Buyers (QIB) aggregating upto ₹ 80bn		Abstain	Passive, non-directional holding as part of arbitrage exposure.
29-Jun-17	JSW Steel Limited	AGM	Management	Issuance of FCCB/GDR/ADR/Other instruments convertible in equity shares aggregating upto US\$ 1bn	For	Abstain	Passive, non-directional holding as part of arbitrage exposure.
29-Jun-17	Punjab National Bank	AGM	Management	Adoption of financial statements for the year ended 31 March 2017	For	For	Approved as part of routine business activities.
29-Jun-17	Punjab National Bank	AGM	Management	To elect one shareholder director from amongst the public shareholders of the bank	For	Abstain	Not enough information available.
29-Jun-17	Navin Fluorine International Limited	AGM	Management	Adoption of financial statements for the vear ended 31 March 2017	For	For	Approved as a part of routine business activity.
29-Jun-17	Navin Fluorine International Limited	AGM	Management	To confirm interim dividend of ₹ 11.0 and special dividend of ₹ 7.5 per equity share and to declare final dividend of ₹ 13.0 per equity share (face value ₹ 10.0)		For	The aggregate dividend (including special dividend) for FY17 is ₹ 31.5 per share, which is higher than ₹ 21.0 per share paid in FY16. The total dividend outflow including dividend tax for FY17 is ₹ 371.1 mn. The dividend payout ratio is 27.7%.
29-Jun-17	Navin Fluorine International Limited	AGM	Management	Reappoint A K Srivastava as Non-Executive Non-Independent Director	For	For	A K Srivastava is a Director in Mafatlal Industries Limited. He is liable to retire by rotation and his reappointment is in line with all statutory requirements.
29-Jun-17	Navin Fluorine International Limited	AGM	Management	Appoint Price Waterhouse Chartered Accountants LLP as statutory auditors for a period of five years and fix their remuneration		For	Price Waterhouse Chartered Accountants LLP's appointment is in line with Voting Policy on Auditor Rotation and with the requirements of Section 139 of the Companies Act 2013.
29-Jun-17	Navin Fluorine International Limited	AGM	Management	Redesignate Vishad P. Mafatlal as Executive Chairperson for five years from 20 August 2016 and fix his remuneration	For	For	The company has proposed to redesignate Vishad P. Mafatlal as Executive Chairperson for five years from 20 August 2016 and fix his remuneration, following the resignation of Hrishikesh Mafatlal. Prior to this, he has been Non-Executive Promoter Director of NFIL and Executive Vice Chairperson of Mafatlal Industries Limited. The proposed remuneration of ₹ 50.8 mn is higher than peers, but largely linked to performance. In FY17, the ratio of his annualized remuneration (₹ 43.8 mn) to median remuneration was 92.6x. The company must consider setting an absolute cap on the commission payable to Vishad P. Mafatlal.
29-Jun-17	Navin Fluorine International Limited	AGM	Management	To approve sub-division of equity share of ₹ 10 each into 5 equity shares of ₹ 2 each	For	For	NFIL seeks shareholders' approval to sub-divide equity share of ₹ 10 each into 5 equity shares of ₹ 2 each. The board has proposed the sub-division of 35 mn equity shares of ₹ 10 each into 175 mn equity shares of ₹ 2 each. The proposed subdivision is expected to improve the liquidity of the company's shares in the stock market.
29-Jun-17	Navin Fluorine International Limited	AGM	Management	Amendment in capital clause V of the Memorandum of Association to reflect the sub-division of equity share capital		For	The board has proposed to make appropriate alterations in the Memorandum of Association of the company to reflect the sub-division of equity share capital.

Annual Report 2017-2018: Live and Matured FMP

Meeting Date	Company Name	Type of meetings (AGM/EGM)	Proposal by Management or Shareholder	Proposal's description	Investee company's Management Recommendation	Vote (For/ Against/ Abstain)	Reason supporting the vote decision
29-Jun-17	Navin Fluorine International Limited	AGM	Management	Approve new Employee Stock Option Scheme under which stock options to be issued will be upto 5% of the paid-up capital of the company		Against	nor the exercise price. During FY17, stock options were granted to the employees at a discount of almost 75%. Assuming all the options (5% of the paid-up capital of the company i. E. ~0.5 mn) are granted at a 75% discount to current market price, the annual cost will aggregate to ₹ 259.4 mn (assuming a vesting period of five years). This represents 18.7% of the consolidated FY17 PAT, which is high. We do not favor ESOPs at a deep discount to market price.
29-Jun-17	Navin Fluorine International Limited	AGM	Management	Approve grant of stock options to the employees of subsidiaries of the company under new Employee Stock Option Scheme		Against	Our decision on this resolution emanates from our concern over the stock option scheme (See resolution #8).
29-Jun-17	Navin Fluorine International Limited	AGM	Management	Fix commission for non-executive directors at an amount not exceeding 1% of net profits for five years from 1 April 2018	For	For	The board is seeking approval of shareholders to fix payment of commission to non-executive directors at an amount not exceeding 1% of the net profits. As the company grows in size, it must consider setting a cap in absolute terms on the commission payable.
29-Jun-17	Navin Fluorine International Limited	AGM	Management	Approve remuneration of ₹ 0.35 mn for B. C. Desai as cost auditors for the financial year ending 31 March 2018	For	For	The total remuneration proposed is reasonable compared to the size and scale of the company's operations.
30-Jun-17	Bank Of Baroda	AGM	Management	Adoption of financial statements for the year ended 31 March 2017		For	Approved as part of routine business activities.
30-Jun-17	Bank Of Baroda	AGM	Management	To declare dividend of ₹ 1.2 per equity share of face value ₹ 2 each		For	The bank has proposed a dividend of ₹ 1.2 per equity share (face value of ₹ 2) for FY17. The bank's dividend payout ratio is 24.1%.
30-Jun-17	Bank Of Baroda	AGM	Management	To issue equity upto ₹ 60 bn through public issue/rights/QIP		For	The capital infusion is necessary to support the bank's capital adequacy levels and fuel growth.
30-Jun-17	ICICI Bank Limited	AGM	Management	Adoption of Accounts for the year ended 31 March 2017 together with the Reports of the Directors and the Auditors		For	Approved as part of routine business activities.
30-Jun-17	ICICI Bank Limited	AGM	Management	To declare dividend on preference shares aggregating ₹ 35,000	For	For	The preference dividend aggregates ₹ 35,000 on preference capital of ₹ 3.5 bn. This is in-line with dividend paid in past.
30-Jun-17	ICICI Bank Limited	AGM	Management	To declare dividend of ₹ 2.5 per share on equity shares of face value ₹ 2	For	For	Given the financial performance for fiscal 2017, ICICI Bank has halved its dividend payout to \mathbf{T} 2.5 per equity share (pre-bonus issue) for FY17. The proposed payout ratio at 17% is lower than the payout observed in the preceding two years.
30-Jun-17	ICICI Bank Limited	AGM	Management	To reappoint Vishakha Mulye (DIN: 00203578), as director	For	For	Vishakha Mulye is an executive director on the board of ICICI Bank. Her reappointment as director is in line with all statutory requirements.
30-Jun-17	ICICI Bank Limited	AGM	Management	To ratify the appointment of BSR & Co. LLP as statutory auditors of the bank	For	For	BSR & Co. LLP were appointed as statutory auditors in the 2014 AGM for four vears. The ratification is in-line with the statutory requirements.
30-Jun-17	ICICI Bank Limited	AGM	Management	To authorize the board of directors to appoint branch auditors and fix their remuneration		For	ICICI Bank has a presence in 17 countries. The bank seeks shareholder approval to authorize the board to appoint branch auditors to audits its branches/offices outside India for the year ending 31 March 2018 and to fix their remuneration. The appointment will be in consultation with the statutory auditors of the bank.
30-Jun-17	ICICI Bank Limited	AGM	Shareholder	To appoint Anup Bagchi (DIN: 00105962) as director liable to retire by rotation	For	For	Approve the appointment of Anup Bagchi as director.
30-Jun-17	ICICI Bank Limited	AGM	Management	To appoint Anup Bagchi as Whole Time Director for period of five years effective from 1 February 2017 and fix the terms of remuneration		For	This is in line with remuneration paid to peers and commensurate with size and complexities of the business.
30-Jun-17	ICICI Bank Limited	AGM	Management	Issuance of bonds and non-convertible debentures up to ₹ 250 billion on private placement basis		For	The issuance of debt securities on private placement basis will be within the bank's overall borrowing limit of ₹ 2.5 trillion.
30-Jun-17	Hindustan Unilever Limited	AGM	Management	Adoption of financial statements for the year ended 31 March 2017	For	For	Approved as part of routine business activities.
30-Jun-17	Hindustan Unilever Limited	AGM	Management	To confirm interim dividend of ₹ 7 per share and declare a final dividend of ₹ 10 per share of face value ₹ 1.0 each	For	For	The dividend payout ratio has increased to 97.9% in FY17 from 89.9% in FY15.
30-Jun-17	Hindustan Unilever Limited	AGM	Management	Reappoint Harish Manwani as a Non- Executive Non-Independent director	For	For	Harish Manwani (DIN: 00045160) is the Chairperson and former Chief Operating Officer at Hindustan Unilever. He retires by rotation, and his reappointment is in line with the statutory requirements.
30-Jun-17	Hindustan Unilever Limited	AGM	Management	Reappoint Pradeep Banerjee as a Whole- time director	For	For	Pradeep Banerjee (DIN: 02985965) is the Whole-time Director (Supply Chain) at Hindustan Unilever since 2010. He retires by rotation, and his reappointment is in line with the statutory requirements.
30-Jun-17	Hindustan Unilever Limited	AGM	Management	Reappoint P B Balaji as a Whole-time director	For	For	P B Balaji (DIN: 02762983) is the Whole-time Director (Finance & IT) and CFO, at Hindustan Unilever since 2014. He retires by rotation, and his reappointment is in line with the statutory requirements.
30-Jun-17	Hindustan Unilever Limited	AGM	Management	Ratify BSR & Co. LLP as statutory auditors for FY18 and fix their remuneration	For	For	BSR & Co. LLP was appointed as the statutory auditors of the company at the 2014 AGM. The ratification is in line with the statutory requirements.
30-Jun-17	Hindustan Unilever Limited	AGM	Management	Revise the remuneration structure for CEO/Managing Director and Whole-time Directors		For	In FY17, the reward framework for managerial remuneration was reviewed. The remuneration structure is proposed to be restructured; such that the cap on the basic salary component for the CEO/Managing Director increases to $\overline{\mathbb{T}}$ 40 mn (Rs 29 mn earlier) and that for Whole-time directors to $\overline{\mathbb{T}}$ 25 mn (Rs 12 mn earlier). We support the resolution as the company has been judicious in its payouts to directors in the past and expect to do so in the future.

Meeting Date	Company Name	Type of meetings (AGM/EGM)	Proposal by Management or Shareholder	Proposal's description	Investee company's Management Recommendation	Vote (For/ Against/ Abstain)	Reason supporting the vote decision
30-Jun-17	Hindustan Unilever Limited	AGM	Management	Appoint Dev Bajpai as Whole-time Director w.e.f 23 January 2017 for five years and fix his remuneration	For	For	Dev Bajpai (DIN: 00050516) is HUL's Company Secretary and is in charge of the Legal and Corporate Affairs departments. His remuneration will be fixed as per resolution #7. For FY18, his remuneration is estimated at ₹ 36.9 m (excluding ESOPS), which is in line with peers and is commensurate with the size and operations of the company.
30-Jun-17	Hindustan Unilever Limited	AGM	Management	Fix remuneration of ₹ 1.1 mn for M/s RA & Co. as cost auditors for FY18	For	For	The total remuneration proposed is reasonable compared to the size and scale of the company's operations.
1-Jul-17	Hindustan Petroleum Corporation Limited		Management	lssue one equity share as bonus for two equity shares of ₹ 10 each	For	For	A Public Sector Enterprise is required to consider issue of bonus shares in order to comply with the DIPAM guidelines. According to these guidelines, every Central Public Sector Enterprise must issue bonus shares when reserves and surplus are equal to or more than ten times the paid-up equity share capital of the company. Even after the bonus issuance during FY17 (approved in 2016 AGM), the reserves and surplus of the company is ~23 times of its paid-up equity share capital. Post issuance, the equity share capital of the company will increase to ₹ 15.2 bn comprising 1.52 bn equity shares of ₹ 10 each. Issuance will result in capitalization of ₹ 5.1 bn from the reserves of the company. Bonus issuance will increase the liquidity of the equity shares with higher floating stock and make the equity shares more affordable.
3-Jul-17	Supreme Industries Limited	AGM	Management	Adoption of financial statements for the year ended 31 March 2017	For	For	Approved as a part of routine business activity.
3-Jul-17	Supreme Industries Limited	AGM	Management	To confirm interim dividend of \mathfrak{F} 3.0 per equity share and to declare final dividend of \mathfrak{F} 12.0 per share (including special dividend of \mathfrak{F} 5 per share) on face value \mathfrak{F} 2.0	For	For	The aggregate dividend is ₹ 15.0 per share. The total dividend outflow including dividend tax for FY17 is ₹ 2.3 bn. The dividend payout ratio for FY17 is 60.7%.
3-Jul-17	Supreme Industries Limited	AGM	Management	Reappoint Vijaykumar Taparia as an Executive Director	For	For	Vijaykumar Taparia is the company's Promoter and Executive Director. He is liable to retire by rotation and his reappointment is in line with all statutory requirements.
3-Jul-17	Supreme Industries Limited	AGM	Management	Ratify Lodha & Co as statutory auditor for one year and fix remuneration	For	For	The company proposes to ratify Lodha & Co as the statutory auditors. Lodha & Co was appointed in FY16 AGM for a period of five years. The proposed ratification is in line with the statutory requirements and our voting policy on auditor rotation.
3-Jul-17	Supreme Industries Limited	AGM	Management	Adoption of a new set of Articles of Association (AoA) of the company containing regulations in line with the Companies Act, 2013		For	Supreme proposes to adopt a new set of Articles of Association (AoA) to delete/ amend the references to various sections and schedules and to substitute them with the provisions of Companies Act, 2013. The company has uploaded the revised AoA on its website.
3-Jul-17	Supreme Industries Limited	AGM	Management	Modify the terms of reappointment of Shivratan Jeetmal Taparia as an Executive Director for the residual period	For	For	Shivratan Jeetmal Taparia was re-appointed as an Executive Director at FY13 AGM from 7 January 2014 for five years. He was not liable to retire by rotation during his tenure. The company is proposing to change his residual term of office to make his directorship liable to retire by rotation. With this, there will be three Directors liable to retire by rotation.
3-Jul-17	Supreme Industries Limited	AGM	Management	Approve remuneration of ₹ 0.44 mn for Kishore Bhatia & Associates as cost auditors for the financial year ending 31 March 2018	For	For	The total remuneration proposed is reasonable compared to the size and scale of the company's operations.
4-Jul-17	Larsen & Toubro Limited	Postal Ballot	Management	Issue one equity share as bonus for two equity shares of ₹ 2 each	For	For	Presently the company's equity share capital comprises 0.93 bn equity shares of ₹ 2 each aggregating to ₹ 1.86 bn. After issuance of one equity share as bonus to two equity shares held in the company, the paid-up share capital will increase to 1.39 bn equity shares of ₹ 2 each aggregating to ₹ 2.82 bn. Bonus issuance will increase the liquidity of the equity shares with higher floating stock and make the equity shares more affordable.
4-Jul-17	Sterlite Technologies Limited	AGM	Management	 Adoption of standalone financial statements for the year ended 31 March 2017 b. Adoption of consolidated financial statements for the year ended 31 March 2017 		For	Approved as part of routine business activities.
4-Jul-17	Sterlite Technologies Limited	AGM	Management	To confirm interim dividend of ₹ 0.5 and to declare final dividend of ₹ 0.75 per equity share (face value ₹ 2.0)	For	For	The aggregate dividend (including interim dividend) for FY17 is ₹ 1.25 per share. The dividend payout ratio is 42.9%.
4-Jul-17	Sterlite Technologies Limited	AGM	Management	Reappoint Anil Agarwal as Non-Executive Non-Independent Director	For	For	Anil Agarwal is the Promoter Chairperson. He retires by rotation and his reappointment is in line with statutory requirements.
4-Jul-17	Sterlite Technologies Limited		Management	Appoint Price Waterhouse Chartered Accountants LLP as statutory auditors for a period of five years and fix their remuneration		For	Price Waterhouse Chartered Accountants LLP's appointment is in line with the requirements of Section 139 of the Companies Act 2013.
4-Jul-17	Sterlite Technologies Limited		Management	Approve remuneration of ₹ 0.1 mn for Kiran Naik as cost auditors for the financial year ending 31 March 2018		For	The total remuneration proposed is reasonable compared to the size and scale of the company's operations.
4-Jul-17	Sterlite Technologies Limited	AGM	Management	Approve private placement of securities aggregating ₹ 10.0 bn by way of non- convertible debentures (NCDs)	For	For	The proposed NCDs will be issued within the overall borrowing limits (₹ 30 bn over and above the paid-up share capital and free reserves). Sterlite Technologies Limited's debt programmes are rated CRISIL AA-/ Positive/ CRISIL A1+.

Annual Report 2017-2018: Live and Matured FMP

Meeting Date	Company Name	Type of meetings (AGM/EGM)	Proposal by Management or Shareholder	Proposal's description	Investee company's Management Recommendation	Vote (For/ Against/ Abstain)	Reason supporting the vote decision
4-Jul-17	Sterlite Technologies Limited	AGM	Management	Issue securities of upto ₹ 10.0 bn through Qualified Institutional Placement (QIP)	For	For	The issue of securities will be governed by the SEBI (ICDR) Regulations and will result in a dilution of around 14% for existing shareholders, at current market prices. The capital infusion will help in growth of the company.
5-Jul-17	Navin Fluorine International Limited		Management	To sell/ transfer entire business being conducted at the Dahej facility of Navin Fluorine International Limited (NFIL) to Convergence Chemicals Private Limited (CCPL)	For	For	CCPL was incorporated as a JV (49:51) between NFIL and Piramal Enterprises Limited (PEL) for the manufacture and sale of specialty fluorochemical. To avoid approval related delays, NFIL had an agreement with PEL that it will first set up the manufacturing plant at Dahej, Gujarat, and transfer it to CCPL once it commences commercial production. The proposal is a follow-up on this arrangement and the plant, which has commenced production in FY17, is being transferred to CCPL at net book value (₹ 1.7 bn). Of the aggregate ₹ 1.7 bn invested by NFIL in setting up the manufacturing facilities, ₹ 1.36 bn has already been funded by CCPL through capital advances. The transfer will not have any material impact on NFILs financial profile, but will enable CCPL (in which NFIL holds 49% equity) to scale up production.
5-Jul-17	Apollo Tyres Limited	AGM	Management	 Adoption of Standalone financial statements for the year ended 31 March 2017 b. Adoption of Consolidated financial statements for the year ended 31 March 2017 	For	For	Approve as a normal business activity.
5-Jul-17	Apollo Tyres Limited	AGM	Management	Declare dividend of ₹ 3 per share (FV ₹ 1)	For	For	The total dividend outflow including dividend tax for FY17 is ₹ 1.8 bn. The dividend payout ratio for FY17 is ~23%.
5-Jul-17	Apollo Tyres Limited	AGM	Management	Appoint Paul Antony as a Non-Executive, Non- Independent Director	For	For	Paul Antony is the Additional Chief Secretary, Government of Kerala (Industries & Power). He is a nominee director of the Government of Kerala. His appointment is in line with all statutory requirements.
5-Jul-17	Apollo Tyres Limited	AGM	Management	Appoint Walker Chandiok & Associates as statutory auditors for five years and fix their remuneration	For	For	Walker Chandiok & Associates are replacing Deloitte Haskins & Sells as the statutory auditors. Their appointment is in line with all statutory requirements.
5-Jul-17	Apollo Tyres Limited	AGM	Management	Ratify the remuneration of ₹ 250,000 payable to NP Gopalakrishnan & Co, cost auditor for FY18	For	For	The remuneration of \mathfrak{F} 250,000 proposed to be paid to the cost auditor in FY18 is reasonable compared to the size and scale of operations.
5-Jul-17	Apollo Tyres Limited	AGM	Management	Reappoint Onkar Kanwar as Managing Director for five years from 1 February 2018 and fix his remuneration	For	For	While there is no absolute cap on the commission, his proposed commission will be up to 5% of net profit. While this is a bit on the higher side, it is still in-line with maximum permissible regulatory limits.
5-Jul-17	Apollo Tyres Limited	AGM	Management	Revise the remuneration payable to Neeraj Kanwar as Vice Chairperson & MD from 1 April 2017 to 27 May 2019	For	For	While there is no absolute cap on the commission, his proposed commission will be up to 5% of net profit. While this is a bit on the higher side, it is still in-line with maximum permissible regulatory limits.
5-Jul-17	Apollo Tyres Limited	AGM	Management	Issuance of non-convertible debentures (NCDs) on a private placement basis aggregating up to ₹ 15.0 bn	For	For	The issuance of Non-Convertible Debentures on private placement basis will be within the overall borrowing limit of the company.
6-Jul-17	Bharat Petroleum Corporation Limited	Postal Ballot	Management	Issue one equity share as bonus for two equity shares of ₹ 10 each	For	For	The issuance will result in capitalization of $\overline{\mathbf{C}}$ 7.2 bn from reserves. Bonus issuance will increase the liquidity of the equity shares with higher floating stock and make the equity shares more affordable.
6-Jul-17	Satin Creditcare Network Limited	AGM	Management	Adoption of financial statements for the year ended 31 March 2017	For	For	Approved as part of routine business activities.
6-Jul-17	Satin Creditcare Network Limited	AGM	Management	Declare final dividend on preference shares	For	For	Satin has proposed a final dividend on its 12.1%, non-convertible and compulsorily redeemable preference shares. The total dividend outflow (including dividend tax for FY17) is ₹ 24.4mn.
6-Jul-17	Satin Creditcare Network Limited	AGM	Management	Reappoint Satvinder Singh (DIN: 00332521) as a Non-Executive Non- Independent Director	For	For	Satvinder Singh, 50, represents promoter family on the board. He has an experience of over 26 years in consumer marketing and finance. His reappointment meets all statutory requirements.
6-Jul-17	Satin Creditcare Network Limited	AGM	Management	Appoint Walker Chandiok & Co LLP as statutory auditors for a period of five years and fix their remuneration	For	For	Walker Chandiok & Co LLP's appointment is in line with the requirements of Section 139 of the Companies Act 2013.
6-Jul-17	Satin Creditcare Network Limited	AGM	Management	Reappoint Davis Frederick Golding (DIN: 00440024) as an Independent Director for five years, w.e.f. 30 August 2016	For	For	Appointment is in line with statutory requirements.
6-Jul-17	Satin Creditcare Network Limited	AGM	Management	Issuance of redeemable non-convertible debentures (NCDs) on a private placement basis, aggregating upto ₹ 20.0 bn	For	For	The issuance of Non-Convertible Debentures will be within the overall borrowing limit, which is currently ₹ 60bn.
6-Jul-17	Satin Creditcare Network Limited	AGM	Management	Approve termination of earlier ESOP Schemes	For	For	To implement the new ESOP scheme, Satin proposes to terminate the earlier ESOP schemes.
6-Jul-17	Satin Creditcare Network Limited	AGM	Management	Approve Satin Employee Option Scheme 2017 (SEOS 2017)		For	As per the scheme 0.3 mn options will be issued at market price. The expected dilution on conversion of options will be ~1.0%. The issuance of options will result in an annual expenditure of ~ ₹ 11.6 mn, which is 4.7% of FY17 PAT.
6-Jul-17	Satin Creditcare Network Limited	AGM	Management	Approve Satin Employee Option Scheme 2017 (SEOS 2017) for employees of subsidiaries	For	For	The employees of the subsidiaries will also be entitled to receive options, within the overall size of the scheme.
6-Jul-17	Satin Creditcare Network Limited	AGM	Management	Issuance of equity share or equity linked securities through QIP/ FCCBs/ FCEBs/ ECB/ ADR/ GDR aggregating upto ₹ 3.0 bn	For	For	If Satin were to raise the entire ₹ 3.0 bn at the current market price of ₹ 299.0, it would have to issue ~10 mn shares: this would result in an equity dilution of ~ 21.0% on the post issuance share capital, which is high. Satin will be required raise funds to meet the needs of its growing business and to augment its capital base. Further, it has plan to foray into microfinance and housing finance segments, which will require additional funds.

Meeting Date	Company Name	Type of meetings (AGM/EGM)	Proposal by Management or Shareholder	Proposal's description	Investee company's Management Recommendation	Vote (For/ Against/ Abstain)	Reason supporting the vote decision
6-Jul-17	Satin Creditcare Network Limited	AGM	Management	To approve amendments in the Articles of Association (AOA)	For	For	Satin proposes to incorporate relevant provisions of the shareholder agreement entered with Asian Development Bank (ADB) in the AOA. Further, it proposes to incorporate provisions of sitting fees and to issue different kind of preference shares in accordance with the provisions of Companies Act, 2013 in the AOA. The proposed changes are not prejudicial to the interest of minority shareholders.
6-Jul-17	Hindustan Construction Company Limited	AGM	Management	 Adoption of standalone financial statements for the year ended 31 March 2017. b. Adoption of consolidated financial statements for the year ended 31 March 2017 	For	For	Approved a regular business activity.
6-Jul-17	Hindustan Construction Company Limited	AGM	Management	Reappoint N. R. Acharyulu as Non- Executive Non-Independent Director	For	For	N. R. Acharyulu is the former Chief Operating Officer. His reappointment is in line with the statutory requirements.
6-Jul-17	Hindustan Construction Company Limited	AGM	Management	Ratify appointment of Walker Chandiok & Co LLP as statutory auditors for FY18	For	For	Walker Chandiok & Co LLP's ratification is in line with the requirements of Section 139 of the Companies Act 2013. We are fine with the same.
6-Jul-17	Hindustan Construction Company Limited	AGM	Management	Reappoint Ram Gandhi as an Independent Director for a period of three years from 6 July 2017	For	5	Ram Gandhi has been on the board of the company 17 years. If the company believes that it will benefit from him serving on the board, it should appoint him as a non-independent director and induct additional independent directors to ensure that the board composition is in line with the requirements of SEBI's LODR.
6-Jul-17	Hindustan Construction Company Limited	AGM	Management	Reappoint Sharad Kulkarni as an Independent Director for a period of three years from 6 July 2017	For	Against	Sharad Kulkarni has been on the board of the company 15 years. If the company believes that it will benefit from him serving on the board, it should appoint him as a non-independent director and induct additional independent directors to ensure that the board composition is in line with the requirements of SEBI's LODR.
6-Jul-17	Hindustan Construction Company Limited	AGM	Management	6(a) Approve payment of revised remuneration to Ajit Gulabchand as Chairperson and MD for FY17.	For	For	We are fine with the revised remuneration.
6-Jul-17	Hindustan Construction Company Limited	AGM	Management	6(b) Fix remuneration of Ajit Gulabchand as Chairperson and MD for FY18	For	For	Ajit Gulabchand's proposed FY18 remuneration of ₹ 38.8 mn is within the limits specified under Companies Act 2013. The proposed remuneration is commensurate with the size and complexity of the business and is in line with the peers.
6-Jul-17	Hindustan Construction Company Limited	AGM	Management	Appoint Arjun Dhawan as Group CEO & Whole-time Director for a period of five years from 1 April 2017 and fix his remuneration for three years	For	For	We are fine with appointment of Arjun Dhawan as Group CEO & Whole- time Director for a period of five years from 1 April 2017. His proposed remuneration is commensurate with the size and complexity of the business and is in line with the peers.
6-Jul-17	Hindustan Construction Company Limited	AGM	Management	Ratify remuneration aggregating ₹ 250,000 paid to Joshi Apte & Associates as cost auditor for FY17	For	For	The remuneration of ₹ 250,000 paid to the cost auditor in FY17 is reasonable compared to the size and scale of operations.
6-Jul-17	Hindustan Construction Company Limited	AGM	Management	Option to lenders for conversion of loans into full paid-up equity shares or Optionally Convertible Debentures for outstanding debt	For	For	These clauses are incorporated to enable Scheme for Sustainable Structuring of Stressed Assets (S4A) schemes that the lenders might choose to invoke, in case of default. While the dilution to minority shareholders could be high if all loans are converted to equity, such a provision will help strengthen the company's capital structure.
6-Jul-17	Hindustan Construction Company Limited	AGM	Management	i) Issue upto 12.4 mn equity shares of face value ₹ 1 each (amounting to 1.2% of the share capital) to the lenders/ allottees on a preferential basis ii) Issue upto 1.1 mn Optionally Convertible Debentures (OCDs) of face value ₹ 1000 each on preferential basis		For	The issuance's follow the invocation of the S4A Scheme by lenders. We are fine with the same.
6-Jul-17	Hindustan Construction Company Limited	AGM	Management	lssue securities upto ₹ 10 bn	For	For	The company needs to raise equity to strengthen its capital structure. We are fine with the same.
7-Jul-17	Havells India Limited	AGM	Management	Adoption of financial statements for the year ended 31 March 2017	For	For	Approved as part of normal business activity.
7-Jul-17	Havells India Limited	AGM	Management	Declare a final dividend of ₹ 3.5 per share of face value ₹ 1.0 each	For	For	Havells India Limited (Havells) proposes to pay a final dividend of ₹ 3.5 per share of face value ₹ 1.0 for the year ended 31 March 2017. The total dividend payout (including dividend distribution tax) for FY17 aggregates to ₹ 2.6 bn. The dividend payout ratio for FY17 was 48.8%.
7-Jul-17	Havells India Limited	AGM	Management	Reappoint Rajesh Kumar Gupta as a Whole-time Director	For	For	Rajesh Kumar Gupta (DIN: 00002842) is the Director of Finance and Group CFO at Havells. He retires by rotation, and his reappointment is in line with the statutory requirements.
7-Jul-17	Havells India Limited	AGM	Management	Reappoint TV Mohandas Pai as a Non- Executive Non-Independent Director	For	For	TV Mohandas Pai (DIN: 00042167) is the former CFO of Infosys. He retires by rotation, and his reappointment is in line with the statutory requirements.
7-Jul-17	Havells India Limited	AGM	Management	Ratify SR Batliboi & Co. LLP as statutory auditors for FY18 and fix their remuneration	For	For	SR Batliboi & Co. LLP was appointed as the statutory auditors of the company at the 2011 AGM. The ratification is in line with the statutory requirements.
7-Jul-17	Havells India Limited	AGM	Management	Fix remuneration of ₹ 8,50,000 for M/s Sanjay Gupta & Associates as cost auditors for FY18	For	For	The total remuneration proposed is reasonable compared to the size and scale of the company's operations.

Meeting Date	Company Name	Type of meetings (AGM/EGM)	Proposal by Management or Shareholder	Proposal's description	Investee company's Management Recommendation	Vote (For/ Against/ Abstain)	Reason supporting the vote decision
7-Jul-17	Havells India Limited	AGM	Shareholder	Appoint Vellayan Subbiah as an Independent Director for five years	For	For	Vellayan Subbiah (DIN: 01138759) is the MD of Cholamandalam Investment and Finance Company Ltd. His appointment is in line with statutory requirements.
7-Jul-17	Havells India Limited	AGM	Management	Revise the remuneration terms of Rajesh Kumar Gupta	For	For	The maximum cap on basic salary is proposed to be revised to $\overline{\mathbf{\tau}}$ 60 mn (Rs 36 mn earlier); other remuneration terms remain unchanged. The proposed remuneration in FY18 at $\overline{\mathbf{\tau}}$ 83 mn (excluding ESOPs) and $\overline{\mathbf{\tau}}$ 132 mn (including ESOPs) is higher than peers. However, Rajesh Kumar Gupta is a professional with significant experience in his area of expertise. His remuneration is also commensurate with the size and scale of operations of the company.
7-Jul-17	Bharat Financial Inclusion Limited	AGM	Management	Adoption of financial statements for the year ended 31 March 2017	For	For	Approved as part of routine business activities.
7-Jul-17	Bharat Financial Inclusion Limited	AGM	Management	Reappoint M. Ramachandra Rao as MD & CEO	For	For	M. Ramachandra Rao (DIN: 0327691) is MD and CEO. He retires by rotation, and his reappointment is in line with the statutory requirements.
7-Jul-17	Bharat Financial Inclusion Limited	AGM	Management	Appoint BSR & Co. LLP as statutory auditors for five years and fix remuneration	For	For	The appointment is in line with statutory requirements.
7-Jul-17	Bharat Financial Inclusion Limited	AGM	Shareholder	Appoint Ashish Lakhanpal as Non- Executive Non-Independent Director	For	For	Ashish Lakhanpal (DIN: 2410201) is founder, MD and CEO of Kismet Capital LLC. He retires by rotation, and his appointment is in line with the statutory requirements.
7-Jul-17	Bharat Financial Inclusion Limited	AGM	Management	Approve private placement of non- convertible debentures (NCDs), bonds etc	For	For	The proposed debentures will be within the company's borrowing limit of $\overline{\mathfrak{T}}$ 125 bn, which was approved by shareholders in the June 2016 postal ballot.
7-Jul-17	Bharat Financial Inclusion Limited	AGM	Management	Increase the 'ESOP Plan 2011' pool by 2.75 mn stock options	For	For	Although the stated exercise price is between face value and market price, the company has clarified that the exercise price of the proposed stock options will be at market price. The expected equity dilution will be limited to 2%.
11-Jul-17	Jyothy Laboratories Limited	AGM	Management	 a. Adoption of standalone financial statements for the year ended 31 March 2017 b. Adoption of consolidated financial statements for the year ended 31 March 2017 		For	Approved as part of routine business activities.
11-Jul-17	Jyothy Laboratories Limited	AGM	Management	Declare final dividend of ₹ 6.0 per equity share (face value of ₹ 1)	For	For	The total payout including the dividend tax is ₹ 1.3 bn. The dividend pay-out ratio for the year is 64.3%.
11-Jul-17	Jyothy Laboratories Limited	AGM	Management	Reappoint Ms. MR Jyothy as an Executive Director	For	For	Ms. MR Jyothy is part of the promoter group and the Chief Marketing Officer of the company. She retires by rotation and her reappointment is in line with statutory requirements.
11-Jul-17	Jyothy Laboratories Limited	AGM	Management	Appoint BSR & Co LLP as statutory auditors for a period of five years and fix their remuneration	For	For	BSR & Co LLP's appointment is in line with our Voting Policy on Auditor Re- Appointment and with the requirements of Section 139 of the Companies Act 2013.
11-Jul-17	Jyothy Laboratories Limited	AGM	Management	Approve commission of upto 1% of net profits for Non-Executive directors for five years from 1 April 2017	For	For	The company had earlier sought approval to pay commission to non-executive directors for a period of five years upto 31 March 2017. The company proposes to extend the validity of the approval. In the past, the commission has aggregated ₹ 3.2 mn for the non-executive directors, which is reasonable compared to the size of the company.
11-Jul-17	Jyothy Laboratories Limited	AGM	Management	Ratify remuneration aggregating ₹ 300,000 paid to R. Nanabhoy & Co.as cost auditor for FY17	For	For	The remuneration of ₹ 300,000 paid to the cost auditor in FY17 is reasonable compared to the size and scale of operations.
12-Jul-17	Zee Entertainment Enterprises Limited	AGM	Management	Adoption of financial statements for the year ended 31 March 2017	For	For	Approved as part of routine business activties.
12-Jul-17	Zee Entertainment Enterprises Limited	AGM	Management	To confirm 6% dividend on preference shares	For	For	Total outflow of the dividend paid on the preference shares in FY17 amounted to $\mathbf{\overline{t}}$ 1.2 bn.
12-Jul-17	Zee Entertainment Enterprises Limited	AGM	Management	To declare final dividend of ₹ 2.5 per equity share (face value ₹ 1.0)	For	For	The company has proposed a final dividend of ₹ 2.5 per equity share of face value ₹ 1 for the year ended 31 March 2017. The total dividend outflow including dividend tax for FY17 is ₹ 2.9 bn. The dividend payout ratio is 27.9%.
12-Jul-17	Zee Entertainment Enterprises Limited	AGM	Management	Reappoint Subodh Kumar as Non- Executive Non-Independent Director	For	For	Subodh Kumar is the Vice Chairperson. He is liable to retire by rotation and his reappointment is in line with all statutory requirements.
12-Jul-17	Zee Entertainment Enterprises Limited	AGM	Management	Appoint Deloitte Haskins & Sells LLP as statutory auditors for a period of five years and fix their remuneration	For	For	Deloitte Haskins & Sells LLP's appointment is in line with the requirements of Section 139 of the Companies Act 2013.
12-Jul-17	Zee Entertainment Enterprises Limited	AGM	Management	Ratify remuneration aggregating ₹ 0.3 mn paid to Vaibhav P Joshi & Associates as cost auditor for FY17	For	For	The remuneration of ₹ 0.3 mn paid to the cost auditor in FY17 is reasonable compared to the size and scale of operations.
12-Jul-17	Zee Entertainment Enterprises Limited	AGM	Management	Reappoint Manish Chokhani as an Independent Director for a period of three years from 1 April 2018		For	Manish Chokhani is the Former Chairperson of TPG Growth India. His reappointment is in line with all statutory requirements.
12-Jul-17	Zee Entertainment Enterprises Limited	AGM	Management	Keep the register of members and other documents at the office of the Registrar and Transfer Agent	For	For	At the FY16 AGM, the company sought shareholder approval to keep the register of members and other documents at the office of Link Intime Private Limited in Mumbai. Link Intime Private Limited has shifted its registered office in Mumbai from Bhandup to Vikhroli. The company seeks shareholder approval to keep the registers and other documents at the new location in Mumbai.
12-Jul-17	Essel Propack Limited	AGM	Management	Adoption of financial statements for the year ended 31 March 2017		For	Approved as a part of routine business activity.
12-Jul-17	Essel Propack Limited	AGM	Management	To declare final dividend of ₹ 2.4 per equity share (face value ₹ 2.0)	For	For	Essel Propack Limited (EPL) has proposed a final dividend of ₹ 2.4 per equity share of face value ₹ 2.0 for the year ended 31 March 2017. The total dividend outflow including dividend tax for FY17 is ₹ 453.8 mn. The dividend payout ratio is 71.0%.

Annual Report 2017-2018: Live and Matured FMP

Meeting Date	Company Name	Type of meetings (AGM/EGM)	Proposal by Management or Shareholder	Proposal's description	Investee company's Management Recommendation	Vote (For/ Against/ Abstain)	Reason supporting the vote decision
12-Jul-17	Essel Propack Limited	AGM	Management	Reappoint Atul Goel as Non-Executive Non-Independent Director	For	For	Atul Goel is the Managing Director of E-City Ventures, the corporate brand that represents the retail, realty and cinema exhibition initiatives of the Essel Group. He is liable to retire by rotation and his reappointment is in line with all statutory requirements.
12-Jul-17	Essel Propack Limited	AGM	Management	Appoint Ford Rhodes Parks & Co LLP as statutory auditors for a period of five years and fix their remuneration		For	Ford Rhodes Parks & Co LLP's appointment is in line with our Voting Policy on Auditor Rotation and with the requirements of Section 139 of the Companies Act 2013.
12-Jul-17	Essel Propack Limited	AGM	Management	Approve remuneration of ₹ 0.1 mn for R. Nanabhoy and Co as cost auditors for the financial year ending 31 March 2018	For	For	The total remuneration proposed is reasonable compared to the size and scale of the company's operations.
12-Jul-17	Essel Propack Limited	AGM	Management	Redesignate Ashok Goel as Chairperson and Managing Director for the remainder of the tenure	For	For	Dr. Subhash Chandra resigned as Chairperson and Director of the company from 5 August 2016. The company has proposed to redesignate Ashok Goel as Chairperson and Managing Director. There will be no change in Ashok Goel's other terms of reappointment including remuneration and tenure. Prior to this, he was Vice Chairperson and Managing Director.
12-Jul-17	Laurus Labs Limited	AGM	Management	Adoption of standalone and consolidated financial statements for the year ended 31 March 2017	For	For	Regular business activity.
12-Jul-17	Laurus Labs Limited	AGM	Management	Reappoint Rajesh Kumar Dugar as Director	For	For	Rajesh Kumar Dugar (DIN: 00307729) is nominee of FIL Capital Management, a 11.57% shareholder. His reappointment is in line with all statutory requirements.
12-Jul-17	Laurus Labs Limited	AGM	Management	Reappoint Narendra Ostawal as Director	For	For	Narendra Ostawal (DIN: 06530414) is the nominee of Bluewater Investments, a 19.85% shareholder. His reappointment is in line with all statutory requirements.
12-Jul-17	Laurus Labs Limited	AGM	Management	Declare dividend of ₹ 1.50 per equity share of ₹ 10 each	For	For	The total dividend increased by over two times to ₹ 190.9 mn in FY17. The dividend payout ratio is 9.4% v/s 4.1% in FY16.
12-Jul-17	Laurus Labs Limited	AGM	Management	Appoint Deloitte Haskins & Sells as statutory auditors for five years and fix their remuneration	For	For	The appointment is in line with all statutory requirements.
12-Jul-17	Laurus Labs Limited	AGM	Management	Approve remuneration of ₹ 250,000 payable to Bharathula & Associates, Cost auditors for FY18		For	The total remuneration proposed to be paid to the cost auditors is reasonable compared to the size and scale of operations.
12-Jul-17	Laurus Labs Limited	AGM	Management	Add Article 49A in Articles of Association, which allows one board seat to Bluewater Investment Ltd as long as it holds more than 15% of the company's equity	For	For	Presently, 45% of the board is independent including the nominee of Bluewater Investments (Narendra Ostawal) and the board composition is in line with the requirement of SEBI Listing Obligations and Disclosure Requirements. While we do not favour special rights to a set of investors, given the quantum of shareholding, we support the resolution.
12-Jul-17	Laurus Labs Limited	AGM	Management	Modification to Article 58 in Articles of Association to enable Managing Director and Wholetime Directors to retire by rotation, removal of first paragraph, words 'PART A' and entire 'PART B' from Articles of Association		For	After excluding the five Independent Directors, the company has four executive directors and two nominee directors. Independent Directors are appointed for a fixed term and are not liable to retire by rotation before completion of the appointment term. Therefore, only two (both nominee directors) are liable to retire by rotation. The proposal seeks to make changes to its AoA by modifying Article 58 and enable its Managing Director and Wholetime Directors to retire by rotation. Other modification including removal of first paragraph in Articles of Association are incidental to termination of shareholder agreement between the private equity investors and company after the listing in December 2016. The proposed changes are not detrimental to the interest of minority shareholders. We flag governance risk to the resolution as the company has clubbed three agenda's in one resolution.
12-Jul-17	Laurus Labs Limited	AGM	Management	Ratify creation of charges on assets upto ₹ 20 bn	For	For	Secured loans generally have easier repayment terms, less restrictive covenants, and lower interest rates.
12-Jul-17	Laurus Labs Limited	AGM	Management	Ratify the borrowing limit of ₹ 20 bn	For	For	As on 31 March 2017, the company had consolidated borrowings of ₹ 9.1 bn and its networth was ₹ 13.3 bn. The company's consolidated FY17 debt to EBIDTA and debt to networth is 2.1 times and 0.7 times respectively. In the past, the company has been judicious in raising debt – in the past three years, debt/equity levels on a consolidated basis have been less than 1.5x.
12-Jul-17	Laurus Labs Limited		Management	Appoint Krishna Chaitanya Chava as Assistant Vice President - Corporate Development with effect from 15 April 2017 and fix his remuneration		For	Regular business activity.
12-Jul-17	Laurus Labs Limited	AGM	Management	Increase remuneration payable to Chandrakanth Chereddi with effect from 1 April, 2017	For	For	Chandrakanth Chereddi was appointed as the Wholetime Director on 9 August 2016. His remuneration was then not revised and he continued to draw the same remuneration as in the capacity of Senior Vice President – Synthesis. His remuneration is likely to increase to ₹ 18.7 mn v/s ₹ 7.8 mn paid in FY17, excluding benefits in the form of stock options. The company has clearly disclosed his remuneration structure and capped his bonus based on performance. His is a professional director. His remuneration is in line with peers and commensurate with the size and scale of operations.

Meeting Date	Company Name	Type of meetings (AGM/EGM)	Proposal by Management or Shareholder	Proposal's description	Investee company's Management Recommendation	Vote (For/ Against/ Abstain)	Reason supporting the vote decision
12-Jul-17	Laurus Labs Limited	AGM	Management	Modify the terms of bonus payable to Dr. Satyanarayana Chava with effect from 1 April 2017	For	For	Dr. Satyanarayana Chava is eligible to receive bonus not exceeding 120% of the annual salay. The company proposes to modify their remuneration terms, approved by the shareholders in 2015 AGM, by modifying the bonus component. He will now be eligible to receive bonus based on the achievement of the projected EBIDTA on consolidated basis v/s on standalone basis approved at 2015 AGM. The company has clearly disclosed his remuneration structure and capped his bonus based on performance.
12-Jul-17	Laurus Labs Limited	AGM	Management	Modify the terms of bonus payable to Dr. Srihari Raju Kalidindi with effect from 1 April 2017	For	For	Dr. Srihari Raju Kalidindi is eligible to receive bonus not exceeding 60% of the annual salary. The company proposes to modify their remuneration terms, approved by the shareholders in 2015 AGM, by modifying the bonus component. He will now be eligible to receive bonus based on the achievement of the projected EBIDTA on consolidated basis v/s on standalone basis approved at 2015 AGM. The company has clearly disclosed his remuneration structure and capped his bonus based on performance.
12-Jul-17	Laurus Labs Limited	AGM	Management	Modify the terms of bonus payable to V V Ravi Kumar with effect from 1 April 2017	For	For	V V Ravi Kumar is eligible to receive bonus not exceeding 60% of the annual salary. The company proposes to modify their remuneration terms, approved by the shareholders in 2015 AGM, by modifying the bonus component. He will now be eligible to receive bonus based on the achievement of the projected EBIDTA on consolidated basis v/s on standalone basis approved at 2015 AGM. The company has clearly disclosed his remuneration structure and capped his bonus based on performance.
12-Jul-17	Laurus Labs Limited	AGM	Shareholder	Appoint Dr. M Venu Gopala Rao as Independent Director for five years with effect from 18 May 2017	For	For	Dr. M Venu Gopala Rao (DIN: 00012704) is the Chairperson. His appointment is in line with all statutory requirements.
12-Jul-17	Laurus Labs Limited	AGM	Shareholder	Appoint Dr. Ravindranath Kancherla as Independent Director for five years with effect from 18 May 2017	For	For	Dr. Ravindranath Kancherla (DIN: 00117940) is a Surgical Gastroenterology and Laparoscopic Surgery specialist and is heading Global Hospitals Group. His appointment is in line with all statutory requirements.
12-Jul-17	Laurus Labs Limited	AGM	Management	Ratify 'Laurus Employees Stock Option Scheme 2011' launched before the Initial Public Offering	For	For	The company is required to ratify 'Laurus Employees Stock Option Scheme 2011' – ESOP 2011 - launched prior to its IPO. Under this scheme the company exercises the options at face value of ₹ 10 each. The total cost of ESOP 2011 is ₹ 204.6 mn, of which ₹ 187.3 mn is already provided by the company. Assuming that the balance 29,000 stock options will be granted at ₹ 10, an incremental cost of ₹ 17.3 mn will be booked by the company over vesting period. Considering a four year vesting period, the cost on account of new options granted under the scheme is negligible.
12-Jul-17	Laurus Labs Limited	AGM	Management	Ratify 'Laurus Employees Stock Option Scheme 2016' launched before the Initial Public Offering	For	For	The company is required to ratify 'Laurus Employees Stock Option Scheme 2016' – ESOP 2016 – launched prior to its IPO. Under this scheme the company exercises the options at 25% less than the fair market value of stock options on date of grant. The total cost of ESOP 2016 is ₹ 207.6 mn, of which ₹ 56.5 mn is already provided by the company. Assuming that the balance 530,500 stock options will be granted at ₹ 284.8, an incremental cost of ₹ 151.1 mn will be booked by the company over vesting period. Considering a four year vesting period, the annual cost on account of new options granted under the scheme is ₹ 37.8 mn, or 2% of FY17 consolidated PAT.
13-Jul-17	JSW Energy Limited	AGM	Management	Adoption of standalone and consolidated financial statements for the year ended 31 March 2017	For	Abstain	Passive, non-directional holding as part of arbitrage exposure.
	JSW Energy Limited		Management	Approve dividend of ₹ 0.5 per share of face value ₹ 10.0 each	For	Abstain	
13-Jul-17 13-Jul-17	JSW Energy Limited JSW Energy Limited	AGM AGM	Management Management	Reappoint Nirmal Kumar Jain as a Director Appoint Deloitte Haskins & Sells LLP as statutory auditors for five years and fix their remuneration	For For	Abstain Abstain	Passive, non-directional holding as part of arbitrage exposure. Passive, non-directional holding as part of arbitrage exposure.
13-Jul-17 13-Jul-17		AGM AGM	Shareholder Management	Appoint Prashant Jain as a Director Appoint Prashant Jain as Joint MD and CEO	For For		Passive, non-directional holding as part of arbitrage exposure. Passive, non-directional holding as part of arbitrage exposure.
				for five years w.e.f 16 June 2017 and fix his remuneration			
13-Jul-17	JSW Energy Limited	AGM	Shareholder	Appoint Uday Chitale as an Independent Director for five years w.e.f 22 July 2016			Passive, non-directional holding as part of arbitrage exposure.
13-Jul-17 13-Jul-17	JSW Energy Limited JSW Energy Limited	AGM AGM	Shareholder Management	Appoint Ms. Tanvi Shete as a Director Approve remuneration of ₹ 0.15 mn for S. R. Bhargave & Co as cost auditors for FY18	For For		Passive, non-directional holding as part of arbitrage exposure. Passive, non-directional holding as part of arbitrage exposure.
13-Jul-17	JSW Energy Limited	AGM	Management	Approve related party transactions aggregating to ₹ 90 bn (over 36 months) with JSW International Tradecorp Pte. Limited, Singapore		Abstain	Passive, non-directional holding as part of arbitrage exposure.
13-Jul-17	JSW Energy Limited	AGM	Management	Approve related party transactions aggregating to ₹ 80 bn (over 36 months) with JSW Steel Limited		Abstain	Passive, non-directional holding as part of arbitrage exposure.

Meeting Date	Company Name	Type of meetings (AGM/EGM)	Proposal by Management or Shareholder	Proposal's description	Investee company's Management Recommendation	Vote (For/ Against/ Abstain)	Reason supporting the vote decision
13-Jul-17		AGM		Approve issuance of redeemable per	<u> </u>		
12-JUI-17	JSW Energy Limited	AGIVI	Management	Approve issuance of redeemable non- convertible debentures (NCDs) on a private placement basis, aggregating up to ₹ 50.0 bn	FOI	ADSIdIT	Passive, non-directional holding as part of arbitrage exposure.
13-Jul-17	JSW Energy Limited	AGM	Management	Approve issuance of securities aggregating up to ₹ 75.0 bn	For	Abstain	Passive, non-directional holding as part of arbitrage exposure.
13-Jul-17	JSW Energy Limited	AGM	Management	Approve issuance of non-convertible bonds aggregating up to \$750 mn (₹ 48 bn)	For	Abstain	Passive, non-directional holding as part of arbitrage exposure.
14-Jul-17	Hero Motocorp Limited	AGM	Management	Adoption of financial statements for the year ended 31 March 2017	For	For	Regular business activity.
14-Jul-17	Hero Motocorp Limited	AGM	Management	To confirm interim dividend of Rs, 55.0/- and declare final dividend of ₹ 30.0/- per equity share (face value ₹ 2.0) for FY17	For	For	The total dividend for FY17 is ₹ 85.0/- per share, while it was ₹ 72.0/- in FY16. The total dividend outflow (including dividend tax for FY17) is ₹ 20.4 bn, while the dividend payout ratio is 60.5%.
14-Jul-17	Hero Motocorp Limited	AGM	Management	Reappoint Vikram Kasbekar (DIN: 00985182) as an Executive Director	For	For	Vikram Kasbekar, 63, has been the Head of Operations and Supply Chain for Hero for the past 15 years. He was appointed as an Executive Director for three years in FY16 AGM. He retired by rotation and his reappointment meets all statutory requirements.
14-Jul-17	Hero Motocorp Limited	AGM	Management	Appoint BSR & Co. LLP as statutory auditors for a period of five years and fix their remuneration	For	For	BSR & Co. LLP's appointment is in line with our Voting Guidelines on Auditor Rotation and with the requirements of Section 139 of the Companies Act 2013.
14-Jul-17	Hero Motocorp Limited	AGM	Management	Approve remuneration of ₹ 0.75 mn for Ramanath Iyer & Co. as cost auditors for FY18	For	For	The total remuneration proposed is reasonable compared to the size and scale of the company's operations.
14-Jul-17	The Federal Bank Limited	AGM	Management	Adoption of financial statements for the year ended 31 March 2017	For	For	Approved as part of routine business activities.
14-Jul-17	The Federal Bank Limited	AGM	Management	Declare a dividend of ₹ 0.9 per share of face value ₹ 2.0 each	For	For	Federal Bank proposes to pay a dividend of ₹ 0.9 per share. The dividend payout is 18.7%.
14-Jul-17	The Federal Bank Limited	AGM	Management	Reappoint Ashutosh Khajuria as an Executive Director and CFO	For	For	Ashutosh Khajuria (DIN-05154975) is Federal Bank's ED and CFO. He retires by rotation. His reappointment is in line with statutory requirements.
14-Jul-17	The Federal Bank Limited	AGM	Management	To reappoint BSR & Co. LLP and MM Nissim & Co. LLP as joint central statutory auditors for FY18	For	For	The appointment of BSR & Co. LLP and MM Nissim & Co. LLP as joint central statutory requirements.
14-Jul-17	The Federal Bank Limited	AGM	Management	To authorize the board to appoint branch auditors for FY18 and fix their remuneration in consultation with the joint central statutory auditors	For	For	Federal Bank has 1,252 branches, therefore the bank needs to appoint branch auditors. The resolution enables the Board to appoint branch auditors in consultation with their joint central auditors.
14-Jul-17	The Federal Bank Limited	AGM	Management	Reappoint Shyam Srinivasan as an MD & CEO wef 23 September 2016, for three years and fix his remuneration	For	For	Shyam Srinivasan (DIN-02274773) is Federal Bank's MD and CEO. His reappointment is in line with statutory requirements. His proposed fixed remuneration at ₹ 15.2 mn is in line with peers and reasonable as compared to the size and scale of operations.
14-Jul-17	The Federal Bank Limited	AGM	Management	Grant options under ESOS 2010, for 2016, to Ganesh Sankaran @ ₹ 72.45 per share	For	For	Ganesh Sankaran is the Executive Director of the bank since July 2016 and has over 21 years of banking experience. Federal Bank has granted 3,00,000 stock options to Ganesh Sankaran under the ESOP 2010 plan on 3 November 2016, at an exercise price of ₹ 72.45 per option (in line with market price on the date of grant). These options will be granted over 4 years in equal installments of 75,000 options per year. RBI approval has also been received. The aggregate compensation is comparable to industry peers and is commensurate to the size and performance of the bank.
14-Jul-17	The Federal Bank Limited	AGM	Management	Approve terms of appointment of KM Chandrasekhar as Chairperson	For	For	KM Chandrasekhar was appointed as Chairperson for a period of one year effective 1 March 2017, approved by RBI. He has been an Independent Director on the board since 6 December 2012. The bank proposes to pay him ₹ 1.5 mn per annum, in addition to sitting fees. His terms of appointment mirror those of his predecessor. The payment of ₹ 3.4 mn in FY18 is in line with industry peers.
14-Jul-17	The Federal Bank Limited	AGM	Management	Fix commission of upto ₹ 1 mn to each non-executive director (excluding Chairperson), w.e.f. FY17	For	For	Given the current size and financial performance of the bank, the commission proposed to be paid to non-executive directors is reasonable.
14-Jul-17	The Federal Bank Limited	AGM	Management	Reappoint KM Chandrasekhar as Independent Director wef 17 July 2017 for one year	For	For	KM Chandrasekhar (DIN-06466854), is the former Union Cabinet Secretary. His reappointment is in line with statutory requirements.
14-Jul-17	The Federal Bank Limited	AGM	Management	Reappoint Nilesh Vikamsey as Independent Director wef 17 July 2017 for three years	For	For	Nilesh Vikamsey (DIN-00031213), is senior partner at Khimji Kunverji & Co and former banker. He has been on the board for six years as an independent director; having been appointed on 24 June 2011 as an additional director. The board now proposes to reappoint him as independent director for another three years.
14-Jul-17	The Federal Bank Limited	AGM	Management	Reappoint Dilip Sadarangani as Independent Director wef 17 July 2017 for three years	For	For	Dilip Sadarangani (DIN-06610897) is a former banker. His reappointment is in line with statutory requirements.
14-Jul-17	The Federal Bank Limited	AGM	Management	Reappoint Harish Engineer as Independent Director wef 17 July 2017 for two years	For	For	Harish Engineer (DIN-01843009) is the Former Executive Director, HDFC Bank. His reappointment is in line with statutory requirements.
14-Jul-17	The Federal Bank Limited	AGM	Management	Reappoint Grace Koshie as Independent Director wef 17 July 2017 for three years	For	For	Grace Koshie (DIN-06765216) is the Former Secretary, Central Board RBI. Her reappointment is in line with statutory requirements.

Meeting Date	Company Name	Type of meetings (AGM/EGM)	Proposal by Management or Shareholder	Proposal's description	Investee company's Management Recommendation	Vote (For/ Against/ Abstain)	Reason supporting the vote decision
14-Jul-17	The Federal Bank Limited	AGM	Management	Reappoint Shubhalakshmi Panse as Independent Director wef 17 July 2017 for three years	For	For	Shubhalakshmi Panse (DIN-02599310) is the Former CMD of Allahabad Bank. Her reappointment is in line with statutory requirements.
14-Jul-17	The Federal Bank Limited	AGM	Management	To grant upto 86.2 mn options under Employee Stock Option Scheme 2017 (ESOS 2017)	For	For	The bank has not stated the exercise price of the option. However, the bank has clarified that the exercise price of the proposed stock options will be at market price. The expected equity dilution will be limited to 5%.
14-Jul-17	The Federal Bank Limited	AGM	Management	Amend Articles of Association (AoA) to authorize any attorney or bank official to affix the bank seal on official documents	For	For	Currently, at least two directors and the company secretary are required to be present and sign while affixing the bank's seal on official documents. The proposed amendment is required for administrative convenience.
14-Jul-17	The Federal Bank Limited	AGM	Management	To borrow in Indian/foreign currency by issuing debt securities up to ₹ 40 bn on private placement basis	For	For	These debt instruments issued will be within the bank's overall borrowing limits. Federal Bank's Certificate of Deposits / Short Term deposits are rated CRISIL A1+. This denotes a high degree of safety regarding timely servicing of financial oblications.
14-Jul-17	The Federal Bank Limited	AGM	Management	To approve the increase in the borrowing powers to ₹ 70 bn over and above the paid capital and free reserves of the bank	For	For	Federal Bank's leverage will be comfortable even after raising the additional debt. Moreover, the bank is required to maintain capital adequacy levels as required by RBI; hence, Federal Bank's debt levels will be maintained at manageable levels at all times.
14-Jul-17	Vedanta Limited	AGM	Management	Adoption of standalone and consolidated financial statements for the year ended 31 March 2017	For	For	Approved as regular business activity.
14-Jul-17	Vedanta Limited	AGM	Management	Confirm first interim dividend of ₹ 1.75 per equity share and second interim dividend of ₹ 17.75 per equity share	For	For	We are fine with the dividend payout.
14-Jul-17	Vedanta Limited	AGM	Management	Reappoint Thomas Albanese as Director	For	For	Thomas Albanese is the Chief Executive Officer. His reappointment is in line with all statutory requirements.
14-Jul-17	Vedanta Limited	AGM	Management	Ratify SR Batliboi & Co. as statutory auditors and fix their remuneration		For	The ratification is in line with all statutory requirements.
14-Jul-17	Vedanta Limited	AGM	Management	Appoint GR Arun Kumar as Wholetime Director (Chief Financial Officer) for three years with effect from 22 November 2016 and fix his remuneration		For	GR Arun Kumar is the CFO. His remuneration is in line with peers and commensurate with the size and scale of operations.
14-Jul-17	Vedanta Limited	AGM	Management	Reappoint Thomas Albanese as Wholetime Director (Chief Executive Officer) from 1 April 2017 to 31 August 2017 and fix his remuneration		For	Thomas Albanese's term as Chief Executive Officer expired on 31 March 2017. He has announced his resignation as CEO with effect from 31 August 2017. We are fine with his reappointment.
14-Jul-17	Vedanta Limited	AGM	Shareholder	Appoint K Venkataramanan as Independent Director for three years with effect from 1 April 2017	For	For	Approved as regular business activity.
14-Jul-17	Vedanta Limited	AGM	Shareholder	Appoint Aman Mehta as Independent Director for three years with effect from 17 May 2017	For	For	Approved as regular business activity.
14-Jul-17	Vedanta Limited	AGM	Shareholder	Appoint Ms. Priya Agarwal as Non- Executive Director	For	For	Approved as regular business activity.
14-Jul-17	Vedanta Limited	AGM	Management	Approve remuneration of ₹ 1.8 mn payable to Ramnath Iyer & Co and Shome and Banerjee, cost auditors for FY18	For	For	The total remuneration proposed to be paid to the cost auditors is reasonable compared to the size and scale of operations.
14-Jul-17	Vedanta Limited	AGM	Management	Approve issuance of Non-Convertible Debentures and other debt securities upto ₹ 200 bn on a private placement basis	For	For	The issuance will be within approved borrowing limits of ₹ 800 bn. The company's borrowing programmes are rated CRISIL AA/Stable/CRISIL A1+: these ratings denote a high degree of safety with respect to timely servicing of financial oblications.
14-Jul-17	Vedanta Limited	AGM	Management	Waive recovery of the excess remuneration aggregating ₹ 62.5 mn paid to Navin Agarwal (Chairperson) for FY14	For	For	We support the resolution as his total remuneration is in line with his peers and size and commensurate with the complexity of the business.
17-Jul-17	ICICI Prudential Life Insurance Company Limited	AGM	Management	 a. Adoption of standalone financial statements for the year ended 31 March 2017 b. Adoption of consolidated financial statements for the year ended 31 March 2017 		For	Approved as part of routine business activities.
17-Jul-17	ICICI Prudential Life Insurance Company Limited	AGM	Management	To declare final dividend of ₹ 3.5 per share and confirm interim dividend of ₹ 3.85 per share (face value of ₹ 10 each)	For	For	ICICI Pru Life proposes to pay final dividend of ₹ 3.5 per share (of face value ₹ 10.0) including a special dividend of ₹ 1.2 per share, for FY17. In addition, the company has paid ₹ 3.85 per share as interim dividends during the year. Total dividend amounts to Rs 7.4 per share. The dividend payout for the year is 75.5%.
17-Jul-17	ICICI Prudential Life Insurance Company Limited	AGM	Management	To reappoint Adrian O' Connor (DIN: 02417554) as director liable to retire by rotation	For	For	Adrian O'Connor is a nominee of promoter Prudential Holdings. His reappointment meets all statutory requirements.
17-Jul-17		AGM	Management	To reappoint N.S Kannan (DIN: 00066009) as director liable to retire by rotation	For	For	N. S. Kannan is a nominee of promoter ICICI Bank. His reappointment meets all statutory requirements.
17-Jul-17		AGM	Management	To reappoint B S R & Co LLP for two years and Walker Chandiok & Co LLP for four years, as joint statutory auditors and to authorize the board to fix their remuneration		For	The amended IRDAI Guidelines on Corporate Governance requires insurance companies to appoint auditors for a period of five years, which must be annually ratified. Since B S R & Co. LLP have been the Company's auditors for three years and Walker Chandiok & Co LLP for one year, ICICI Pru Life proposes to reappoint them for a period of two years and four years respectively.

Meeting Date	Company Name	Type of meetings (AGM/EGM)	Proposal by Management or Shareholder	Proposal's description	Investee company's Management Recommendation	Vote (For/ Against/ Abstain)	Reason supporting the vote decision
17-Jul-17	ICICI Prudential Life Insurance Company Limited	AGM	Management	To appoint M. S. Ramachandran (DIN: 00943629) as Independent Director for five years till 28 June 2021	For	For	M. S. Ramachandran was the Chairman of Indian Oil Corporation till 2005. His appointment meets all statutory requirements. He was also Independent Director on the board of ICICI Bank till he completed his tenure of eight years on 24 April 2017.
17-Jul-17	ICICI Prudential Life Insurance Company Limited	AGM	Management	To reappoint Dilip Karnik, (DIN: 06419513) as Independent Director for five years till 28 June 2021	For	For	Dilip Karnik was Judge, High Court of Bombay from 2001 to 2012. He is currently an Advocate. His appointment meets all statutory requirements.
17-Jul-17	ICICI Prudential Life Insurance Company Limited	AGM	Management	8A. To approve and ratify the ICICI Prudential Life Insurance Company Limited - Employees Stock Option Scheme.	For	For	Under the ESOS 2005, a maximum of 37.8 mn stock options can be granted (24.2 mn options have been granted till date). While the scheme provides for the NRC to determine the exercise price of the options, ICICI Pru Life has confirmed that it will follow the ICICI Group compensation practice of granting options at the market linked price.
17-Jul-17	ICICI Prudential Life Insurance Company Limited	AGM	Management	8B. To approve the grant of stock options to the employees/directors of holding, and/or subsidiary company(ies) (present and future) under the scheme as revised above	For	For	The scheme is also to be extended to employees of the holding companies, ICICI Bank and Prudential Holdings.
17-Jul-17	ICICI Prudential Life Insurance Company Limited	AGM	Management	To approve remuneration payable to Sandeep Bakhshi (DIN: 00109206), Managing Director & CEO from 1 April 2017 for one year	For	For	Sandeep Bakhshi was paid a remuneration of ₹ 131.0 mn in FY17 (including the value the ICICI Bank ESOPs granted). The proposed remuneration is ~ ₹ 131.4 mn including the value of ICICI Bank ESOPs. Sandeep Bakhshi will be eligible to receive options under the ICICI Pru Life ESOS 2005 scheme, after it is approved by shareholders. The proposed remuneration, which will be approved by IRDAI, is comparable to peers and in line with the size and complexity of the business.
17-Jul-17	ICICI Prudential Life Insurance Company Limited	AGM	Management	To approve remuneration payable to Puneet Nanda (DIN: 02578795), Executive Director 1 April 2017 for one year	For	For	Puneet Nanda was paid a remuneration of \mathfrak{F} 61.5 mn in FY17 including the value the ICICI Bank ESOPs granted. The proposed remuneration is ~ \mathfrak{F} 72.0 mn including the value of ICICI Bank ESOPs. Puneet Nandsa will be eligible to receive options under the ICICI Pru Life ESOS 2005 scheme, after it is approved by shareholders. The proposed remuneration, which will be approved by IRDAI, is comparable to peers and in line with the size and complexity of the business.
17-Jul-17	ICICI Prudential Life Insurance Company Limited	AGM	Management	To approve remuneration payable to Sandeep Batra (DIN: 03620913), Executive Director 1 April 2017 for one year	For	For	Sandeep Batra was paid a remuneration of ₹ 54.2 mn in FY17 including the value the ICICI Bank ESOPs granted. The proposed remuneration is \sim ₹ 62.3 mn including the value of ICICI Bank ESOPs. Sandeep Batra will be eligible to receive options under the ICICI Pru Life ESOS 2005 scheme, after it is approved by shareholders. The proposed remuneration, which will be approved by IRDAI, is comparable to peers and in line with the size and complexity of the business.
17-Jul-17	ICICI Prudential Life Insurance Company Limited	AGM	Management	To approve annual payment of commission to non-executive directors upto ₹ 750,000 per director	For	For	The Board proposes a fixed amount of ₹ 750,000 per year to each NEDs in proportion with their tenure effective from FY17 and not exceeding one percent of the net profits of the company. The proposed remuneration is reasonable compared to the size and complexity of the business.
18-Jul-17	UltraTech Cement Limited	AGM	Management	Adoption of standalone and consolidated financial statements for the year ended 31 March 2017	For	For	Regular business activity.
18-Jul-17	UltraTech Cement Limited	AGM	Management	Declare final dividend of ₹ 10.0 per equity share (face value ₹ 10.0)	For	For	Ultratech Cement Limited (Ultratech) has proposed a final dividend of ₹ 10.0 per equity share of face value ₹ 10 for the year ended 31 March 2017, as compared to a dividend of ₹ 9.5 in the previous year. The total dividend outflow (including dividend tax for FY17) is ~₹ 3.3 bn, while the dividend payout ratio is 12.6%.
18-Jul-17	UltraTech Cement Limited	AGM	Management	Reappoint DD Rathi as Non-Executive Non-Independent Director	For	For	DD Rathi, 70, is the Former CFO of Grasim Industries Limited. His retires by rotation and his reappointment is in line with statutory requirements.
18-Jul-17	UltraTech Cement Limited	AGM	Management	Ratify the appointment of BSR & Co LLP as joint statutory auditors for one year and fix their remuneration	For	For	BSR & Co. LLP's ratification is in line with our Voting Guidelines on Auditor (Re)appointments and complies with the requirements of Section 139 of the Companies Act 2013.
18-Jul-17	UltraTech Cement Limited	AGM	Management	Ratify the appointment of Khimji Kunverji & Co as joint statutory auditors for one year and fix their remuneration	For	For	Khimji Kunverji & Co's ratification is in line with our Voting Guidelines on Auditor (Re)appointments and complies with the requirements of Section 139 of the Companies Act 2013.
18-Jul-17	UltraTech Cement Limited	AGM	Management	Approve aggregate remuneration of ₹ 1.9 mn payable to DC Dave & Co and ND Birla & Co as cost auditors for FY18		For	The total remuneration proposed to be paid to the cost auditors in FY18 is reasonable compared to the size and scale of operations.
18-Jul-17	UltraTech Cement Limited	AGM	Management	Approve private placement of secured non-convertible debentures of up to ₹ 90 bn		For	The NCDs which are proposed to be issued will be within the overall borrowing limits of ₹ 60 bn over and above the paid up capital and free reserves of the company.
19-Jul-17		Postal Ballot	Management	Buyback of equity shares upto ₹ 5 bn at a price of ₹ 4900 per share through a tender offer		For	At the buyback price of ₹ 4900 per share, the company will buyback 1 mn equity shares resulting in a 2.89% reduction in the equity share capital. The promoters will participate in the buyback. The buyback will enable the company to distribute its surplus cash to its shareholders, and may improve return ratios.
19-Jul-17	Bajaj Finance Limited	AGM	Management	Adoption of standalone and consolidated financial statements for the year ended 31 March 2017		For	Approved as part of routine business activities.

Meeting Date	Company Name	Type of meetings (AGM/EGM)	Proposal by Management or Shareholder	Proposal's description	Investee company's Management Recommendation	Vote (For/ Against/ Abstain)	Reason supporting the vote decision
19-Jul-17	Bajaj Finance Limited		Management	To declare final dividend of ₹ 3.6 per share (face value of ₹ 2 each)	For	For	Bajaj Finance Ltd. Proposes to pay final dividend of \mathfrak{F} 3.6 per share (of face value \mathfrak{F} 2.0) for the FY17. The dividend payout for the year is 12.9% (was 12.7% in FY16).
19-Jul-17	Bajaj Finance Limited		Management	To reappoint Madhur Bajaj (DIN 00014593) as director		For	Madhur Bajaj is a part of the promoter family. His reappointment meets all statutory requirements.
19-Jul-17	Bajaj Finance Limited	AGM	Management	To appoint S R B C & Co LLP, as statutory auditors for five years at a remuneration of ₹ 3.3 mn for the year 2017-18	For	For	The appointment of S R B C & Co LLP is in line with our voting policy and provisions of Section 139 of the Companies Act 2013.
19-Jul-17	Bajaj Finance Limited	AGM	Management	To issue non-convertible debentures under private placement basis	For	For	The issuance of debt securities on private placement basis will be within the overall borrowing limit of the company.
19-Jul-17	Bajaj Finance Limited	AGM	Management	To approve payment of commission to non-executive directors upto 1% of the net profits	For	For	The total commission paid to all the non-executive directors ranges from $0.1\% - 0.2\%$ of the company's net profit over the last five years. Given the level of payouts in the past, we expect BFL to remain judicious in paying commission to its non-executive directors.
20-Jul-17	Kotak Mahindra Bank Limited	AGM	Management	Adoption of financial statements for the year ended 31 March 2017	For	For	Approved as part of routine business activities.
20-Jul-17	Kotak Mahindra Bank Limited	AGM	Management	To declare dividend of ₹ 0.6 per share on equity shares of face value ₹ 5	For	For	Kotak Mahindra Bank proposes to pay ₹ 0.6 per share as dividend. The dividend payout at 3.9% is lower than the payout observed in the preceding two years.
20-Jul-17	Kotak Mahindra Bank Limited	AGM	Management	To reappoint Mark Newman IN:03518417) as a non-executive director	For	For	Mark Newman is Director, ING Bank, Australia, Asia and a nominee of the ING Banking Group. He retires by rotation and his reappointment is in line with all statutory requirements.
20-Jul-17	Kotak Mahindra Bank Limited	AGM	Management	To ratify the appointment of SR Batliboi & Co. LLP as statutory auditors	For	For	SR Batliboi & Co. LLP were appointed as statutory auditor for four years in the 2015 AGM, the ratification of their appointment is in-line with all statutory requirements.
20-Jul-17	Kotak Mahindra Bank Limited	AGM	Management	To reappoint Prof. S. Mahendra Dev (DIN: 06519869) as Independent Director for three years till 14 March 2021	For	For	Prof. Mahendra Gupta is Director and Vice Chancellor, Indira Gandhi Institute of Development Research (IGIDR), Mumbai. He was appointed as Independent Director in the EGM in January 2015 for five years. Since his term expires on 14 March 2018, the Bank proposes to reappoint him for another three years, which will take his aggregate tenure to 8 years. His reappointment is in line with all statutory requirements.
20-Jul-17	Kotak Mahindra Bank Limited	AGM	Shareholder	To appoint Uday Chander Khanna (DIN:00079129), as Independent Director for three years till 15 September 2021		For	Uday Khanna was MD & CEO Larfarge India till July 2011 and executive chairperson till September 2014. He is currently the non-executive chairperson of Bata India Ltd. His reappointment is in line with all statutory requirements.
20-Jul-17	Kotak Mahindra Bank Limited	AGM	Management	To reappoint Uday S. Kotak (DIN: 00007467) as Executive Vice Chairman and Managing Director from 1 January 2018 to 31 December 2020 and to fix his remuneration		For	Uday Kotak was paid a remuneration of ₹ 28.6 mn in FY17. His proposed remuneration is estimated at a maximum of ₹ 58.1 mn by the end of his term. The proposed remuneration is in line with that paid to peers and commensurate with size and complexities of the business.
20-Jul-17	Kotak Mahindra Bank Limited	AGM	Management	To reappoint Dipak Gupta (DIN: 00004771) as Joint Managing Director from 1 January 2018 to 31 December 2020 and to fix his remuneration	For	For	Dipak Gupta was paid a remuneration of \mathfrak{F} 42.6 mn in FY17 (including the value of ESOPs). His proposed remuneration is estimated at a maximum of \mathfrak{F} 76.3 mn by the end of his term. The proposed remuneration is in line with that paid to peers and commensurate with size and complexities of the business.
20-Jul-17	Kotak Mahindra Bank Limited	AGM	Management	To approve increase in borrowing limits to ₹ 600 bn from ₹ 500 bn	For	For	The Bank is well capitalized - its capital adequacy ratio of 16.8% is much higher than RBI's minimum requirement under BASEL III norms. Considering the growth in business and operations of the Bank, its present and future requirements, Kotak Bank needs fresh funds. Since Kotak Bank is required to maintain its capital adequacy ratio at levels prescribed by the RBI, we believe that the Bank's capital structure will be regulated at all times. Kotak Bank's debt is rated CRISIL AAA/Stable/CRISIL A1+, ICRA AAA/Stable/ICRA A1+ and IND AAA/Stable/IND A1+, which indicates a high degree of safety regarding timely servicing of financial obligations. The bank's debt is rated on the global scale at BBB-/Stable y S&P.
20-Jul-17	Kotak Mahindra Bank Limited	AGM	Management	To approve private placement of debentures upto a limit of ₹ 50 bn		For	This limit will be within the overall borrowing limit.
20-Jul-17	Dr. Lal Pathlabs Limited	AGM	Management	Adoption of financial statements for the year ended 31 March 2017		For	Regular business activity.
20-Jul-17	Dr. Lal Pathlabs Limited	AGM	Management	Declare final dividend of ₹ 1.7 per share (FV ₹ 10.0)		For	The total dividend outflow including dividend tax for FY17 is ₹ 0.3 bn. The dividend payout ratio for FY17 is ~20%.
20-Jul-17 20-Jul-17	Dr. Lal Pathlabs Limited Dr. Lal Pathlabs	AGM AGM	Management	Reappoint Dr. Om Prakash Manchanda (DIN: 02099404) as Whole Time Director Appoint Deloitte Haskins & Sells LLP as	For For	For For	Dr. Om Prakash Manchanda (DIN: 02099404) is CEO. He retires by rotation, and his reappointment is in line with the statutory requirements. Deloitte Haskins & Sells LLP's appointment is in line with our Voting Guidelines
20-JUI-17	Limited		Management	statutory auditors for five years and fix their remuneration		FOI	Deforte Haskins & Selis LLP's appointment is in line with our voting Guidelines on Auditor (Re)appointments and with the requirements of Section 139 of the Companies Act 2013.
20-Jul-17	Dr. Lal Pathlabs Limited	AGM	Management	Increase the cap on commission payable to Independent Directors to ₹ 1.0 mn from the earlier ₹ 0.75 mn, for five years effective 1 April 2017		For	The proposed commission to be paid to Independent directors will be capped at ₹ 1.0 mn, and an additional ₹ 0.25 mn for each board committee in which the director is Chairperson. Setting a cap in absolute amounts is a good measure of transparency. In the last two years, the company paid commission to Independent Directors ranging between 0.2% and 0.3% of net profit. The aggregate commission paid has ranged between ₹ 3.2 mn and ₹ 5.3 mn. The aggregate commission paid will be subject to an overall cap of 1% of annual net profits.

	Ð	gs	à		s'yr	lst/	Б ц
Meeting Date	Company Name	Type of meetings (AGM/EGM)	Proposal by Management or Shareholder	Proposal's description	Investee company' Management Recommendation	e (For/ Against/ Abstain)	Reason supporting the vote decision
eting	lipan	of m	Proposal by anagement Shareholdei	ropo	tee co anage mme	(For/ Absta	on sul
Ň	Com	Type (A	Mar Pr		Invest Ma Reco	Vote	Reaso the v
20-Jul-17	Dr. Lal Pathlabs Limited	AGM	Management	Revision in Brig. Dr. Arvind Lal's (DIN: 00576638) remuneration terms from 1	For	For	The revision in remuneration terms includes payment of remuneration in case of inadequate profits: Brig. Dr. Arvind Lal will be paid as per regulatory
	Linited			April 2016 to 31 March 2019, to include			thresholds under such circumstances. All other terms of remuneration remain
				payment in case of inadequate profits			unchanged: in FY18, we estimate his remuneration at ₹ 23.2 mn, which is commensurate with the size and complexity of the business. As a good
							practice, companies must consider setting a cap on the absolute amount of remuneration payable to directors.
20-Jul-17	Dr. Lal Pathlabs Limited	AGM	Management	Revision in Dr. Vandana Lal's (DIN: 00472955) remuneration terms from 1	For	For	The revision in remuneration terms includes payment of remuneration in case of inadequate profits: Dr. Vandana Lal will be paid as per regulatory thresholds
				April 2016 to 31 March 2019, to include			under such circumstances. All other terms of remuneration remain unchanged:
				payment in case of inadequate profits			in FY18, we estimate his remuneration at ₹ 18.6 mn, which is commensurate with the size and complexity of the business. As a good practice, companies
							must consider setting a cap on the absolute amount of remuneration payable to directors.
20-Jul-17	Dr. Lal Pathlabs	AGM	Management	Ratify remuneration of ₹ 50,000 for	For	For	The proposed remuneration is reasonable compared to the size and scale of
201147	Limited			M/s. A.G. Agarwal & Associates, as cost auditor for FY18			operations.
20-Jul-17	Alembic Pharmaceuticals Limited	AGM	Management	Adoption of financial statements for the year ended 31 March 2017	For	For	Regular business activity.
20-Jul-17	Alembic Pharmaceuticals	AGM	Management	To declare final dividend of ₹ 4.0 per equity share (face value ₹ 2.0)	For	For	The total dividend for FY17 is ₹ 4.0/- per share. The total dividend outflow (including dividend tax for FY17) is ₹ 0.9 bn, while the dividend payout ratio
20-Jul-17	Limited Alembic	AGM	Management	Reappoint Pranav Amin as Managing	For	For	is 21.1%. Pranav Amin (DIN: 00245099) is Managing Director and part of the promoter
	Pharmaceuticals Limited			Director			family. He retires by rotation, and his reappointment is in line with the statutory requirements.
20-Jul-17	Alembic Pharmaceuticals Limited	AGM	Management	Ratify K. S. Aiyar & Co. as statutory auditors for one year and fix their remuneration	For	For	Regular business activity.
20-Jul-17	Alembic Pharmaceuticals	AGM	Management	Ratify the remuneration of ₹ 175,000	For	For	The remuneration of $\overline{\mathbf{e}}$ 175,000 proposed to be paid to the cost auditor in
	Limited			payable to H. R. Kapadia, cost auditor for FY18			FY18 is reasonable compared to the size and scale of operations.
20-Jul-17	Bajaj Auto Limited.	AGM	Management	Adoption of financial statements for the year ended 31 March 2017	For	For	Regular business activity.
20-Jul-17	Bajaj Auto Limited.	AGM	Management	Declare final dividend of ₹ 55.0/- per equity share (face value ₹ 10.0) for FY17	For	For	Dividend of ₹ 55.0/- proposed for FY17 is same as paid in the previous year. The total dividend outflow (including dividend tax for FY17) is ₹ 19.2 bn, while the dividend payout ratio is 50.1%.
20-Jul-17	Bajaj Auto Limited.	AGM	Management	Reappoint Madhur Bajaj (DIN: 00014593) as a Non- Executive Director	For	For	Madhur Bajaj, 64, has been associated with Bajaj Auto for the past 31 years. He was appointed as an Executive Vice Chairperson for five years in FY15
							AGM. He has stepped down from his executive responsibilities from 1 April
							2017, but will continue as the Non-Executive Chairperson of the company. His reappointment meets all statutory requirements.
20-Jul-17	Bajaj Auto Limited.	AGM	Management	Reappoint Shekhar Bajaj (DIN: 00089358) as a Non- Executive Director	For	For	Reappointment. We recommend directors take their responsibilities seriously
20-Jul-17	Bajaj Auto Limited.	AGM	Management	Appoint SRBC & Co. LLP as statutory	For	For	and attend all board meetings. SRBC & Co. LLP's appointment is in line with our Voting Guidelines on Auditor
				auditors for a period of five years and fix their remuneration			Appointment/Reappointment and with the requirements of Section 139 of the Companies Act 2013.
20-Jul-17	Bajaj Auto Limited.	AGM	Shareholder	Appoint Dr. Naushad Forbes (DIN: 00630825) as an Independent Director	For	For	Dr. Naushad Forbes, 57, is currently the Co-Chairperson of Forbes Marshall (a leading steam engineering and control instrumentation firm). His appointment
				for five years, w.e.f. 18 May 2017			as an independent director meets all the statutory requirements.
20-Jul-17	Bajaj Auto Limited.	AGM	Shareholder	Appoint Dr. Omkar Goswami (DIN: 00004258) as an Independent Director	For	For	Dr. Omkar Goswami, 60, served as the Chief Economist for CII and has been a consultant to the World Bank, the IMF, the ADB and the OECD. His
21 10 17	Ashok Leyland		Management	for five years, w.e.f. 18 May 2017	5	5	appointment as an independent director meets all the statutory requirements.
21-Jul-17	Limited	AGM	Management	Adoption of standalone and consolidated financial statements for the year ended 31 March 2017	For	For	Regular business activity.
21-Jul-17	Ashok Leyland Limited	AGM	Management	Approve dividend of ₹ 1.56 per share of face value ₹ 1.0 each	For	For	The total dividend payout (including dividend distribution tax) for FY17 aggregates to ₹ 5.49 bn. The dividend payout ratio for FY17 was 44.9%.
21-Jul-17	Ashok Leyland	AGM	Management	Reappoint Dheeraj G Hinduja as a Director	For	For	Dheeraj G Hinduja (DIN: 00133410) is part of the promoter group and non-executive Chairperson of Ashok Leyland. He retires by rotation and his
21			Man	Annalist Drive Markel	-	-	reappointment is in line with the statutory requirements.
21-Jul-17	Ashok Leyland Limited	AGM	Management	Appoint Price Waterhouse & Co as statutory auditors for five years and fix their remuneration		For	Price Waterhouse & Co are replacing M S Krishnaswami & Rajan and Deloitte Haskins & Sells LLP as the statutory auditors. The appointment is in line with the statutory requirements.
21-Jul-17	Ashok Leyland Limited	AGM	Management	Appoint Jose Maria Alapont as an Independent Director for five years w.e.f 25 January 2017	For	For	Jose Maria Alapont (DIN: 07712699) is the former CEO of Federal-Mogul Corporation. His appointment is in line with the statutory requirements.
21-Jul-17	Ashok Leyland Limited	AGM	Management	Approve remuneration of ₹ 0.6 mn for Geeyes & Co. as cost auditors for FY18	For	For	The remuneration to be paid to the cost auditor is reasonable compared to the size and scale of the company's operations.
21-Jul-17	Ashok Leyland	AGM	Management	Amend Articles of Association (AoA) to	For	For	With the coming into force of the Companies Act, 2013, several provisions of
	Limited			align with Companies Act 2013			the existing Articles of Association (AoA) of the company require alteration or deletion. Accordingly, the company has proposed to amend its existing AoA. Shareholders will be required to visit the company's premises to understand the alterations and review the revised AoA.

•

Meeting Date	Company Name	Type of meetings (AGM/EGM)	Proposal by Management or Shareholder	Proposal's description	Investee company's Management Recommendation	Vote (For/ Against/ Abstain)	Reason supporting the vote decision
21-Jul-17	Kajaria Ceramics Limited	Court convened	Management	Reverse merger of 40.5% holding company, Kajaria Securities Private Ltd	For	For	Kajaria Securities Private Limited (KSPL) is listed as a promoter and owns 40.5% equity. The structure proposes to merger KSPL in a manner where its holding of 64.36 mn shares in Kajaria Ceramics will be cancelled and fresh shares will be issued to KSPL's shareholders – who are the ultimate promoters of Kajaria Ceramics. This transaction will simplify the holding structure – as the promoters will directly hold equity in Kajaria Ceramics (rather than through the KSPL). There is no change in overall promoter holding nor will the transaction result in any dilution for minority shareholders.
21-Jul-17	Quess Corp Limited	AGM	Management	Adoption of financial statements for the year ended 31 March 2017	For	For	Approved as part of routine business activities.
21-Jul-17	Quess Corp Limited	AGM	Management	Reappoint Chandran Ratnawsami (DIN: 00109215) as Non-Executive Non- Independent Director	For	For	Chandran Ratnaswami is the CEO of Fairfax India Holdings Corporation and the MD of Hamblin Watsa Investment Counsel. He retires by rotation, and his reappointment is in line with the statutory requirements.
21-Jul-17	Quess Corp Limited	AGM	Management	Appoint BSR & Associates LLP as statutory auditors for FY18 and fix their remuneration	For	For	BSR & Associates LLP were appointed in the year 2014, and the audit network has been auditing the company's financials since July 2008. Their ratification is in line with the requirements of Section 139 of the Companies Act 2013.
21-Jul-17	Quess Corp Limited	AGM	Management	Issue equity shares so that the public shareholding in the company increases to 25% of paid up equity share capital	For	For	The company seeks to increase the public shareholding in the company to 25% of the paid-up equity share capital. To adhere to this regulatory requirement, the company has options including issuance of new equity shares. If the company opts to dilute the promoter shareholding through issuance of new equity shares, it will have to issue 23.6 mn shares to public shareholders and raise ₹ 22.1 bn (at current market price of ₹ 937.8 per share). The issuance is 15.7% of the post issuance equity share capital of the company.
21-Jul-17	Quess Corp Limited	AGM	Management	Approve payment of revised remuneration to Ajit Isaac (DIN: 00087168) as Chairperson and MD for FY17 and fix his remuneration for FY18	For	For	The board had appointed Ajit Isaac for a period of five years wef 14 May 2013 to 14 May 2018 and fixed his remuneration. Subsequent to a revision of his remuneration terms in July 2015, the board has revised his remuneration terms for FY17 and seeks ratification to pay him ₹ 16.7 mn. Ajit Isaac's proposed FY18 remuneration of ₹ 18.9 mn is commensurate with the size and complexity of the business and is in line with the peers.
21-Jul-17	Quess Corp Limited	AGM	Management	Approve payment of revised remuneration to Subrata Kumar Nag (DIN: 02234000) for FY17 and fix his remuneration for FY18	For	For	The board had appointed Subrata Kumar Nag for a period of five years wef 29 July 2013 and fixed his remuneration. Subsequent to a revision of his remuneration terms in July 2015, the board has revised his remuneration terms for FY17 and seeks ratification to pay him ₹ 10.5 mn. His FY18 remuneration terms have also been revised for which the company seeks approval. Subrata Kumar Nag's proposed FY18 remuneration of ~Rs. 12.01 mn is commensurate with the size and complexity of the business and is in line with the peers.
21-Jul-17	Reliance Industries Limited	AGM	Management	Adoption of standalone financial statements for the year ended 31 March, 2017. 1b. Adoption of consolidated financial statements for the year ended 31 March 2017	For	For	Approved as part of routine business activities.
21-Jul-17	Reliance Industries Limited	AGM	Management	Declare final dividend of ₹ 11.0 per equity share (face value ₹ 10.0)	For	For	The company has proposed a final dividend of ₹ 11.0 per equity share of face value ₹ 10.0 for the year ended 31 March 2017. In FY16, the total dividend was ₹ 10.5 per equity share. The total dividend outflow including dividend tax for FY17 is ₹ 39.2 bn. The dividend payout ratio is 12.5%.
21-Jul-17	Reliance Industries Limited	AGM	Management	Reappoint Ms. Nita Ambani as Non- Executive Non-Independent Director	For	For	Ms. Nita Ambani, 54, is part of the promoter family and Chairperson of Reliance Foundation, the umbrella organization for the company's social development activities. Her reappointment is in line with statutory requirements.
21-Jul-17	Reliance Industries Limited	AGM	Management	Reappoint Hital Meswani as Director	For	For	Hital Meswani, 48, is the Whole-time Director, Petroleum, Technology & Projects. He retires by rotation and his reappointment is in line with statutory requirements.
21-Jul-17	Reliance Industries Limited	AGM	Management	Appoint SRBC & Co LLP and DTS & Associates as statutory auditors for five years and fix their remuneration	For	For	Their appointment is in line with our Voting Guidelines on Auditor (Re) appointments and with the requirements of Section 139 of the Companies Act 2013.
21-Jul-17	Reliance Industries Limited	AGM	Management	Reappoint Pawan Kumar Kapil as Whole- time Director for five years and fix his remuneration	For	For	Pawan Kumar Kapil, 71, is Whole-time Director and has an experience of over four decades in the petroleum industry. He was appointed on the board as an executive director in 2010. His past remuneration has been in line with company performance. He is a professional and his estimated FY19 remuneration of ₹ 32.2 mn excluding stock options is in line with peers and commensurate with the size and complexity of the business.
21-Jul-17	Reliance Industries Limited	AGM	Management	Reappoint Nikhil Meswani as Whole- time Director for five years and fix his remuneration	For	For	Nikhil Meswani, 51, is Whole-time Director and has worked primarily in the petrochemicals division. He joined RIL in 1986 and was promoted to the board as an executive director in 1988. His past remuneration has been in line with company performance. His estimated FY19 remuneration of ₹ 194.1 mn excluding stock options is in line with peers and commensurate with the size and complexity of the business.
21-Jul-17	Reliance Industries Limited		Management	Reappoint Yogendra Trivedi as Independent Director for five years	For	For	Reappointment is in line with statutory requirements.
21-Jul-17	Reliance Industries Limited	AGM	Management	Reappoint Prof. Ashok Misra as Independent Director for five years	For	For	Reappointment is in line with statutory requirements.
21-Jul-17	Reliance Industries Limited	AGM	Management	Reappoint Mansingh Bhakta as Independent Director for five years	For	For	Reappointment is in line with statutory requirements.

		10			s, c	Ę	ວຸ
Meeting Date	Company Name	Type of meetings (AGM/EGM)	l by ent or Ider	al's	rvestee company' Management Recommendation	vgains n)	portin
ting	any	pe of meetin (AGM/EGM)	Proposal by anagement Shareholder	Proposal's description	e cor Iager Imen	or/ A bstai	i sup
Mee	Comp	Type o (AG	Proposal by Management or Shareholder	d P	Investee company Management Recommendation	Vote (For/ Against/ Abstain)	Reason supporting the vote decision
21-Jul-17	Reliance Industries Limited	AGM	Management	Reappoint Dr. Dipak Jain as Independent Director for five years	For	For	Reappointment is in line with statutory requirements.
21-Jul-17	Reliance Industries	AGM	Management	Reappoint Dr. Raghunath Mashelkar as Independent Director for five years	For	For	Reappointment is in line with statutory requirements.
21-Jul-17	Reliance Industries Limited	AGM	Management	Appoint Dr. Shumeet Banerji as Independent Director for five years	For	For	Dr. Shumeet Banerji, 57, is the Founder, Condorcet LP, an advisory and investment firm specializing in developing early stage companies. He was the founding CEO of Booz & Company. His appointment as independent director for five years is in line with statutory requirements.
21-Jul-17	Reliance Industries Limited	AGM	Management	Alter Articles of Association to conform with Reserve Bank of India regulations	For	For	As per the terms of the payments bank license granted to Jio Payments Bank Limited (subsidiary of the company) by Reserve Bank of India (RBI), the company is required to add an additional clause to its Articles of Association. The clause indicates the necessity of RBI approval for any acquisition of equity shares or voting rights of the company, which will take the holding of the acquirer in the company above 5%. This is a regulatory requirement.
21-Jul-17	Reliance Industries Limited	AGM	Management	Ratify payment of aggregate remuneration of ₹ 6.1 mn to cost auditors for FY18	For	For	The total remuneration proposed to be paid to the cost auditors in FY18 is reasonable compared to the size and scale of operations.
21-Jul-17	Reliance Industries Limited	AGM	Management	Approve private placement of non- convertible debentures of up to ₹ 250 bn	For	For	The issuance will be within the overall borrowing limit of the company.
22-Jul-17		convened	Management	To approve the Scheme of Arrangement for amalgamation of Surya Global Steel Tubes Limited with Surya Roshni Limited	For	For	The amalgamation shall result in consolidation of the steel tubes business of the Surya Group in the main listed company. Surya Global Steel Tubes' (SGSTL) proximity to the Kandla and Mundra ports and access to the middle east markets will also aid Surya Roshni's (SRL) lighting division's foray into exports. The acquisition will be paid through the issue of shares – the dilution for existing shareholders will be 19.4% of the expanded capital base. Following the amalgamation, the promoters' voting rights and economic interest in the combined entity will remain unchanged at 63.3%.
24-Jul-17	Reliance Capital Limited	Court convened	Management	Approve the demerger and vesting of the of the real estate lending business to its subsidiary Reliance Home Finance Ltd.	For	Abstain	Passive, non-directional holding as part of arbitrage exposure
24-Jul-17	Swaraj Engines Limited	AGM	Management	Adoption of standalone financial statements for the year ended 31 March 2017	For	For	Approved as a part of routine activity.
24-Jul-17	Swaraj Engines Limited	AGM	Management	Declare final dividend and special dividend aggregating ₹ 43.0 per share of face value ₹ 10.0	For	For	Swaraj Engines Limited (Swaraj) has proposed a final dividend of ₹ 18.0 per equity share of face value ₹ 10.0 for the year ended 31 March 2017. It has also proposed a special dividend of ₹ 25.0 per equity share. The total dividend outflow including dividend tax for FY17 is ₹ 0.7 bn. The dividend payout ratio is 108.9%.
24-Jul-17	Swaraj Engines Limited	AGM	Management	Reappoint S. Durgashankar (DIN 00044713) as Non-Executive Non- Independent Director	For	For	S. Durgashankar is liable to retire by rotation and his reappointment is in line with all statutory requirements. He has attended 25% of the board meetings held in FY17 and 58% of the board meetings held over a three-year period. We expect directors to take their responsibilities seriously and attend all meetings.
24-Jul-17	Swaraj Engines Limited	AGM	Management	Reappoint Dr. Pawan Goenka (DIN 00254502) as Non-Executive Non- Independent Director	For	For	Dr. Pawan Goenka is the Managing Director of Mahindra & Mahindra Limited (M&M). He is liable to retire by rotation and his reappointment is in line with all statutory requirements.
24-Jul-17	Swaraj Engines Limited	AGM	Management	Appoint B.K. Khare & Co as statutory auditors for a period of five years and fix their remuneration	For	For	B. K. Khare & Co's appointment is in line with our Voting Policy on Auditor (Re)appointment and with the requirements of Section 139 of the Companies Act 2013.
24-Jul-17	Swaraj Engines Limited	AGM	Shareholder	Appoint Rajesh Jejurikar (DIN 00046823) as Non-Executive Non-Independent Director	For	For	Rajesh Jejurikar is the President of Farm Equipment Sector (FES) and a member of the Group Executive Board of Mahindra & Mahindra Limited. He is liable to retire by rotation and his appointment is in line with all statutory requirements.
24-Jul-17	Swaraj Engines Limited	AGM	Shareholder	Appoint Subhash Mago (DIN 07797207) as an Executive Director	For	For	Subhash Mago was appointed as an Additional Director from 25 April 2017. He is a Bachelor of Engineering from IIT, Roorkee. He is liable to retire by rotation and his appointment is in line with all statutory requirements.
24-Jul-17	Swaraj Engines Limited	AGM	Management	Appoint Subhash Mago as Whole Time Director and Chief Executive Officer from 25 April 2017 to 31 March 2020 and fix his remuneration	For	For	The appointment of Subhash Mago as Whole Time Director and Chief Executive Officer is in line with the statutory requirements. The proposed remuneration of ₹ 11.0 mn is commensurate with the size and complexity of the business and is in line with the peers.
24-Jul-17	Swaraj Engines Limited	AGM	Management	Approve remuneration of ₹ 0.1 mn for V. Kumar & Associates as cost auditors for the financial year ending 31 March 2018	For	For	The total remuneration proposed is reasonable compared to the size and scale of the company's operations.
24-Jul-17	HDFC Bank Limited	AGM	Management	Adoption of financial statements (standalone and consolidated) for the year ended 31 March 2017	For	For	Approved as part of routine business activities.
24-Jul-17	HDFC Bank Limited	AGM	Management	To declare dividend of ₹ 11.0 per equity share (face value ₹ 2)	For	For	For the last few years HDFC Bank has been paying dividend in the range of the 20-25% of annual profits. The payout for FY17 is 23.3%.
24-Jul-17	HDFC Bank Limited	AGM	Management	To reappoint Paresh Sukthankar as director liable to retire by rotation	For	For	Paresh Sukthankar has been with HDFC Bank since its inception in 1994. He is the Deputy Managing Director of the Bank. His reappointment as director is in line with all statutory requirements.
24-Jul-17	HDFC Bank Limited	AGM	Management	To reappoint Kaizad Bharucha as director liable to retire by rotation	For	For	Kaizad Bharucha has been associated with HDFC Bank since 1995. He is Executive Director of the Bank. His reappointment as director is in line with all statutory requirements.

Meeting Date	Company Name	Type of meetings (AGM/EGM)	Proposal by Management or Shareholder	Proposal's description	Investee company's Management Recommendation	Vote (For/ Against/ Abstain)	Reason supporting the vote decision
24-Jul-17	HDFC Bank Limited	AGM	Management	To reappoint Deloitte Haskins & Sells as statutory auditors at an annual remuneration of ₹ 19.0 mn for FY18	For	For	Deloitte Haskins & Sells have been the statutory auditors of the bank for three years. Their reappointment is in-line with the statutory requirements.
24-Jul-17	HDFC Bank Limited	AGM	Management	To appoint Srikanth Nadhamuni (DIN:02551389)asdirectorwithexpertisein information technology who is liable to retire by rotation	For	For	Srikanth Nadhamuni is a technologist and an entrepreneur with 28 years of experience in the areas of CPU design, healthcare, e-governance, national ID, biometrics, financial technology and banking. He is Chairman, Novopay Solutions Pvt. Ltd., (involved in mobile payments) and CEO, Khosla Labs Pvt. Ltd., (start-up incubator). He was Chief Technology Officer of Aadhaar (UID Authority of India) from 2009-12. Prior to this he was in the Silicon Valley for 14 years. His appointment is in line with all statutory requirements.
24-Jul-17	HDFC Bank Limited	AGM	Management	To reappoint Paresh Sukhthankar as Deputy Managing Director for three years upto 12 June 2020 and to fix his remuneration	For	For	Paresh Sukthankar was paid a remuneration of ₹ 60.8 mn in FY17. No ESOPs were granted to the Executive Directors in the year. The proposed remuneration is in line with that paid to peers and commensurate with size and complexities of the business.
24-Jul-17	HDFC Bank Limited	AGM	Management	To reappoint Kaizad Bharucha as Executive Director for three years upto 12 June 2020 and to fix his remuneration	For	For	Kaizad Bharucha was paid a remuneration of ₹ 46.6 mn in FY17. No ESOPs were granted to the Executive Directors in the year. The proposed remuneration is in line with that paid to peers and commensurate with size and complexities of the business.
24-Jul-17	HDFC Bank Limited	AGM	Management	To reappoint Shyamala Gopinath as part time non-executive chairperson and Independent director for three years upto 1 January 2021 and to fix her remuneration	For	For	Her reappointment is in line with all statutory requirements and her proposed remuneration is in line with that of her peers.
24-Jul-17	HDFC Bank Limited	AGM	Management	To ratify and approve related party transactions with Housing Development Finance Corporation Limited ("HDFC Limited") for FY18	For	For	The transactions include sourcing, assigment and securitisation of home loans, and other banking transactions. The value of these transactions will likely exceed 10% of revenues. The transactions are in the ordinary course of business and on an arm's length basis.
24-Jul-17	HDFC Bank Limited	AGM	Management	To ratify and approve the related party transactions with HDB Financial Services Limited ("HDBFSL") for FY18	For	For	The Bank periodically undertakes asset backed/mortgage backed securitization/loan assignment transactions with various originators including HDBFSL, subsidiary company. In FY18, HDFC Bank expects these transactions and other banking transactions to exceed the materiality threshold of 10% of consolidated revenues. In FY17 HDFC Bank purchased debt securities from HDB Financial Services Limited for ₹ 14.3 bn. The transactions are in the ordinary course of business of the Bank and on an arm's length basis.
24-Jul-17	HDFC Bank Limited	AGM	Management	To issue debt securities up to ₹ 500.0 bn on private placement basis	For	For	The issuance of debt securities on private placement basis will be within the bank's overall borrowing limit of ₹ 500.0 bn over and above the aggregate of paid up capital and free reserves.
24-Jul-17	Excel Crop Care Limited	AGM	Management	Adoption of financial statements for the year ended 31 March 2017	For	For	Approved as a part of routine business activity.
24-Jul-17	Excel Crop Care Limited	AGM	Management	Appoint BSR & Associates LLP as statutory auditors for five years and fix their remuneration	For	For	BSR & Associates LLP are replacing SRBC & Co LLP as the statutory auditors. The appointment is in line with the statutory requirements.
24-Jul-17	Excel Crop Care Limited	AGM	Shareholder	Appoint Tadashi Katayama as a Director	For	For	Tadashi Katayama (DIN: 07628973) is a representative of Sumitomo Chemical Company. His appointment is in line with the statutory requirements.
24-Jul-17	Excel Crop Care Limited	AGM	Shareholder	Appoint Seiji Ota as a Director	For	For	Seiji Ota (DIN: 00396752) is a representative of Sumitomo Chemical Company. His appointment is in line with the statutory requirements.
24-Jul-17	Excel Crop Care Limited	AGM	Management	Reappoint Dipesh K. Shroff as a Director	For	For	Dipesh K. Shroff (DIN: 00030792) was the MD till 6 October 2016. His reappointment as a nonexecutive director is in line with the statutory requirements.
24-Jul-17	Excel Crop Care Limited	AGM	Shareholder	Appoint Ms. Preeti Mehta as an Independent Director for five years w.e.f 7 October 2016	For	For	Ms. Preeti Mehta (DIN: 00727923) is a lawyer and advocate in Bombay High Court. Her appointment is in line with the statutory requirements.
24-Jul-17	Excel Crop Care Limited	AGM	Management	Appoint Chetan Shah as MD & CEO for a period of three years w.e.f 7 October 2016 and fix his remuneration	For	For	Chetan Shah is the former Joint MD of Sumitomo Chemical India Private Ltd. His proposed remuneration of ₹ 34.7 mn is in line with peers and commensurate with the scale and size of operations.
24-Jul-17	Excel Crop Care Limited	AGM	Management	Appoint Ninad D. Gupte as Joint MD for a period of two years w.e.f 26 October 2016 and fix his remuneration	For	For	Ninad Gupte was Joint MD of Excel Crop Care between 2012 to 2015. He has more than 40 years of experience in the field of agrochemicals. His proposed remuneration of ₹ 30.0 mn is in line with peers and commensurate with the scale and size of operations.
24-Jul-17	Excel Crop Care Limited	AGM	Management	Approve remuneration of ₹ 0.4 mn for Kishore Ajitshi Bhatia as cost auditors for FY18	For	For	The remuneration to be paid to the cost auditor is reasonable compared to the size and scale of the company's operations.
25-Jul-17	Geojit Financial Services Limited	AGM	-	Adoption of Financial Statements	-	For	Approved as part of routine business activities.
25-Jul-17	Geojit Financial Services Limited	AGM	-	To declare a final dividend of ₹ 1.25 per equity shares for the financial year 2016- 17.	-	For	Dividend Payment approved as regular payout ratio.
25-Jul-17	Geojit Financial Services Limited	AGM	-	To appoint a Director in place of Mr. Punnoose George (DIN 00049968) who retires by rotation and, being eligible, offers himself for reappointment.	-	For	Approved as director appointment meets statutory requirements
25-Jul-17	Geojit Financial Services Limited	AGM	-	Ratification of Appointment of Statutory Auditors	-	For	Approved as auditor appointment meets all statutory requirements.

Date	Vame	etings SM)	by ent or der	il's ion	ıpany's ıent dation	gainst/ (orting
Meeting Date	Company Name	Type of meetings (AGM/EGM)	Proposal by Management or Shareholder	Proposal's description	Investee company's Management Recommendation	Vote (For/ Against/ Abstain)	Reason supporting the vote decision
26-Jul-17	Housing Development Finance Corporation Limited	AGM	Management	Adoption of financial statements for the year ended 31 March 2017	For	For	Approved as part of routine business activities.
26-Jul-17	Housing Development Finance Corporation Limited	AGM	Management	Confirm interim dividend of ₹ 3 per share and approve final dividend of ₹ 15.0 per share of face value ₹ 2.0 each	For	For	The total dividend payout (including dividend distribution tax) for FY17 aggregates to ₹ 34.4 bn. The dividend payout ratio for FY17 was 46.2%.
26-Jul-17	Housing Development Finance Corporation Limited	AGM	Management	Reappoint Ms. Renu Sud Karnad as a Director	For	For	Ms. Renu Sud Karnad (DIN: 00008064) is the Managing Director. She retires by rotation and her reappointment is in line with the statutory requirements.
26-Jul-17	Housing Development Finance Corporation Limited	AGM	Management	Reappoint V. Srinivasa Rangan as a Director	For	For	V. Srinivasa Rangan (DIN: 00030248) is an Executive Director. He retires by rotation and his reappointment is in line with the statutory requirements.
26-Jul-17	Housing Development Finance Corporation Limited	AGM	Management	Appoint B S R & Co. LLP as statutory auditors for five years and fix their remuneration at ₹ 16.7 mn for FY18	For	For	B S R & Co. LLP are replacing Deloitte, Haskins & Sells LLP as the statutory auditors. The appointment is in line with the statutory requirements.
26-Jul-17	Housing Development Finance Corporation Limited	AGM	Management	Approve issuance of Non-Convertible Debentures of up to ₹ 850 bn	For	For	The issuance will be within the overall borrowing limit of ₹ 3.50 trillion.
26-Jul-17	Housing Development Finance Corporation Limited	AGM	Management	Approve related party transactions aggregating to ~Rs.200 bn with HDFC Bank for FY18	For	For	HDFC Bank sources home loans for HDFC through its branches across India. HDFC, after necessary due diligence, approves and disburses the loans. The loans are booked with HDFC and HDFC Bank is paid commission for its services. The transactions are in the ordinary course of business and will be conducted on an arm's length basis. It will enable HDFC to expand its reach, leverage on group expertise and cross sell its products.
26-Jul-17	Housing Development Finance Corporation Limited	AGM	Management	Approve revision in basic salary for executive directors w.e.f 1 January 2017	For	For	The proposed annual basic salary of ₹ 18.0-32.4 mn for the managing directors (Keki Mistry and Ms Renu Sud Karnad) and ₹ 6.0-24.0 mn for other executive directors will result in an increase in the final pay levels by ~35%. The estimated remuneration for all the directors is in line with peers and commensurate with the size and scale of operations.
26-Jul-17	Housing Development Finance Corporation Limited	AGM	Management	Amend Articles of Association (AoA) to align with Companies Act 2013	For	For	With the coming into force of the Companies Act, 2013, several provisions of the existing Articles of Association (AoA) of the company require alteration or deletion. Accordingly, the company has proposed to amend its existing AoA. The proposed changes to the AoA are available in the notice and the new AoA is available on the website.
26-Jul-17	Indusind Bank Limited	AGM	Management	Adoption of financial statements for the year ended 31 March 2017	For	For	Approved as part of routine business activities.
26-Jul-17	Indusind Bank Limited	AGM	Management	Declare final dividend of ₹ 0.5/- per equity share (face value ₹ 10.0) for FY17	For	For	Dividend for FY17 is ₹ 6.0/-, while it paid a dividend of ₹ 4.5/- in FY16. The total dividend outflow (including dividend tax for FY17) is ₹ 4.3 bn. The dividend payout ratio is 15.1%, which is in line with the company's dividend distribution policy.
26-Jul-17	Indusind Bank Limited	AGM	Management	Reappoint Romesh Sobti (DIN: 00031034) as an Executive Director	For	For	Ramesh Sobti, 67, has been the Managing Director & CEO for the past nine years. His reappointment meets all statutory requirements.
26-Jul-17	Indusind Bank Limited	AGM	Management	Reappoint Price Waterhouse Chartered Accountants LLP as statutory auditors for FY18 and fix their remuneration		For	Price Waterhouse Chartered Accountants LLP's appointment is in line with our Voting Guidelines on Auditor Appointment/Reappointment and with the requirements of Section 139 of the Companies Act 2013.
26-Jul-17	Indusind Bank Limited	AGM	Management	Reappoint R. Seshasayee (DIN: 00047985) as the Non-Independent Non- Executive Chairperson	For	For	R. Seshasayee, 69, has been the Chairperson for the past ten years. His reappointment meets all statutory requirements.
26-Jul-17	Indusind Bank Limited	AGM	Management	Increase borrowing limits to ₹ 500 bn from ₹ 350 bn	For	For	Given the growth in advances, IndusInd will need fresh funds to meet its capital requirements. It has a long-term credit rating of CRISIL AA+/Stable on its debt programmes, which indicates a high degree of safety regarding timely servicing of financial obligations.
26-Jul-17	Indusind Bank Limited	AGM	Management	Issuance of Long-Term Bonds or Non- Convertible Debentures (NCDs) on a private placement basis upto ₹ 100 bn	For	For	The issuance of Long-Term Bonds or NCDs on private placement basis will be within the overall borrowing limit.
26-Jul-17	Tata Metaliks Limited	AGM	Management	Adoption of financial statements for the year ended 31 March 2017	For	For	Approved as a part of routine business activity.
26-Jul-17	Tata Metaliks Limited	AGM	Management	Declare final dividend of ₹ 2.5 per equity share (face value ₹ 10.0)	For	For	Dividend is line with previous trends.
26-Jul-17	Tata Metaliks Limited	AGM	Management	Reappoint Ms. Samita Shah as Non- Executive Non-Independent Director	For	For	Appointment is in line with the statutory requirements. Approved.
26-Jul-17	Tata Metaliks Limited	AGM	Management	Appoint Price Waterhouse & Co LLP as statutory auditors for five years and fix their remuneration		For	Appointment is in line with the statutory requirements. Approved.
26-Jul-17	Tata Metaliks Limited	AGM	Shareholder	Appoint Amit Ghosh as Independent Director for five years	For	For	Appointment is in line with the statutory requirements. Approved.

ate	ame	tings M)	by ntor ler	s, E	pany's ent ation	ainst/	orting
Meeting Date	Company Name	Type of meetings (AGM/EGM)	Proposal by Management or Shareholder	Proposal's description	Investee company' Management Recommendation	Vote (For/ Against/ Abstain)	Reason supporting the vote decision
26-Jul-17	Tata Metaliks	AGM	Shareholder	Appoint Dr. Rupali Basu as Independent	 For	For	Appointment is in line with the statutory requirements. Approved.
26-Jul-17	Limited Tata Metaliks	AGM	Shareholder	Director for five years Appoint Sandeep Kumar as Director	For	For	Appointment is in line with the statutory requirements. Approved.
26-Jul-17	Limited Tata Metaliks	AGM	Management	Appoint Sandeep Kumar as Executive	For	For	Appointment is in line with the statutory requirements. Remuneration is in line
20-301-17	Limited	Adm	management	Director from 10 April 2017 to 30 June 2017 and Managing Director with effect from 1 July 2017 for three years and fix his remuneration	101	101	with size and nature of the work. Approved.
26-Jul-17	Tata Metaliks Limited	AGM	Management	Approve related party transactions aggregating to ₹ 2.5 bn in FY18 with T S Global Procurement Company Pte. Limited, Singapore	For	For	We believe that most the transaction will take place on arm's length basis. Approved.
26-Jul-17	Tata Metaliks Limited	AGM	Management	Ratify remuneration of ₹ 0.2 mn for Shome & Banerjee as cost auditors for FY18	For	For	Remuneration is line with the size of the company. Approved.
27-Jul-17	Exide Industries Limited	AGM	Management	Adoption of financial statements for the year ended 31 March 2017	For	For	Regular business activity.
27-Jul-17	Exide Industries Limited	AGM	Management	To confirm the interim dividend of ₹ 1.6 per equity share and declare final dividend of ₹ 0.8 per equity share of face value ₹ 1 each	For	For	Exide paid an interim dividend of ₹ 1.6 per equity share of face value ₹ 1. It has now proposed a final dividend of ₹ 0.8 per share. The total payout including the (final dividend, interim dividend and dividend tax) is ₹ 2.5 bn. The dividend payout for FY17 is 35.4%.
27-Jul-17	Exide Industries Limited	AGM	Management	Reappoint Subir Chakraborty as an Executive Director	For	For	Subir Chakraborty (DIN: 00130864) is the Director (Automotive). He retires by rotation and his reappointment is in line with all statutory requirements.
27-Jul-17	Exide Industries Limited	AGM	Management	Reappoint Rajan Raheja as a Non- Executive, Non-Independent Director	For	For	Rajan Raheja (DIN: 00037480) is the Promoter Vice chairperson. He retires by rotation and his reappointment is in line with all statutory requirements.
27-Jul-17	Exide Industries Limited	AGM	Management	Appoint BSR & Co. LLP as statutory auditors for a period of five years	For	For	The company proposes BSR & Co. LLP in place of SR Batliboi & Co. LLP. BSR & Co. LLP's appointment as statutory auditors is in line with our Voting Guidelines on Auditor (Re)Appointments and with the requirements of Section 139 of the Companies Act 2013.
27-Jul-17	Exide Industries Limited	AGM	Management	Ratify remuneration of ₹ 900,000 (plus service tax and out of pocket expenses) for Shome & Banerjee, as cost auditors for FY18	For	For	The proposed remuneration is comparable to the size and complexity of the business.
27-Jul-17	Mayur Uniquoters Limited	AGM	Management	Adoption of financial statements for the year ended 31 March 2017	For	For	Approved as a part of Routine business activity.
27-Jul-17	Mayur Uniquoters Limited	AGM	Management	Confirm three interim dividends of ₹ 0.25 each and approve final dividend of ₹ 0.25 per share of face value ₹ 5.0	For	For	The total dividend payout (including dividend distribution tax) for FY17 aggregates to ₹ 55.2 mn. The dividend payout ratio for FY17 was 6.8%.
27-Jul-17	Mayur Uniquoters Limited	AGM	Management	Reappoint Arun K Bagaria as a Director	For	For	Arun K Bagaria (DIN: 00373862) is part of the promoter group and an executive director. He retires by rotation and his reappointment is in line with the statutory requirements.
27-Jul-17	Mayur Uniquoters Limited	AGM	Management	Appoint Price Waterhouse Chartered Accountants LLP as statutory auditors for five years and fix their remuneration	For	For	Price Waterhouse Chartered Accountants LLP are replacing Madhukar Garg & Co. As the statutory auditors. The appointment is in line with the statutory requirements.
27-Jul-17	Mayur Uniquoters Limited	AGM	Management	Approve remuneration of ₹ 0.18 mn for Pavan Gupta & Associates as cost auditors for FY18	For	For	The remuneration to be paid to the cost auditor is reasonable compared to the size and scale of the company's operations.
27-Jul-17	Mayur Uniquoters Limited	AGM	Shareholder	Appoint Ratan K Roongta as an Independent Director for five years w.e.f 28 September 2016	For	For	Ratan K Roongta (DIN: 03056259) has worked in the banking industry and has been on the board of State Bank of Bikaner & Jaipur. His appointment is in line with the statutory requirements.
27-Jul-17	Crompton Greaves Consumer Electricals Limited	AGM	Management	Adoption of financial statements for the year ended 31 March 2017	For	For	Approved as part of routine business activity.
27-Jul-17	Crompton Greaves Consumer Electricals Limited	AGM	Management	Declare final dividend of ₹ 1.5/- per equity share (face value ₹ 2.0) for FY17	For	For	Dividend for FY17 is ₹ 1.5/-, its first year as a listed entity. The total dividend outflow (including dividend tax for FY17) is ₹ 1.1 bn, while the dividend payout ratio is 38.9%.
27-Jul-17	Crompton Greaves Consumer Electricals Limited	AGM	Management	Reappoint Shantanu Khosla (DIN: 00059877) as an Executive Director	For	For	Shantanu Khosla, 56, is the Managing Director, since January 2016. His reappointment meets all statutory requirements.
27-Jul-17	Crompton Greaves Consumer Electricals Limited	AGM	Management	Ratify reappointment of Sharp & Tannan as statutory auditors for FY18 and fix their remuneration	For	For	The ratification of Sharp & Tannan's reappointment is in line with our Voting Guidelines on Auditor (Re)appointment and with the requirements of Section 139 of the Companies Act 2013.
27-Jul-17	Crompton Greaves Consumer Electricals Limited	AGM	Management	Revise remuneration terms of Shantanu Khosla, Managing Director		For	Shantanu Khosla was appointed as the MD of CGCEL, effective 1 January 2016 for five years. He served as the MD & CEO of Procter & Gamble India and Gillette India Ltd. From July 2002 to June 2015. His proposed remuneration of $₹$ 70.0 mn for FY18 is in line with peers and commensurate with the size and complexity of the business.
27-Jul-17	Crompton Greaves Consumer Electricals Limited	AGM	Shareholder	Appoint Ms. Shweta Jalan (DIN: 00291675) as a Non-Independent Non- Executive Director	For	For	Ms. Shweta Jalan, 41, is MD & Head of Advent India PE Advisors (promoters). Her appointment as a non-independent non-executive director meets all the statutory requirements.

e	a	, (_ or	_	any's it tion	inst/	ting
Meeting Date	Company Name	Type of meetings (AGM/EGM)	Proposal by Management or Shareholder	Proposal's description	Investee company' Management Recommendation	Vote (For/ Against/ Abstain)	Reason supporting the vote decision
					-		
27-Jul-17	Crompton Greaves Consumer Electricals Limited	AGM	Shareholder	Appoint Sahil Dalal (DIN: 07350808) as a Non- Independent Non-Executive Director	For	For	Sahil Dalal, 37, is Director at Advent India PE Advisors (promoters). His appointment as a non-independent non-executive director meets all the statutory requirements.
27-Jul-17	Crompton Greaves Consumer Electricals Limited	AGM	Shareholder	Appoint Ravi Narain (DIN: 00062596) as a Non- Independent Non-Executive Director	For	For	Ravi Narain, 62, is the former CEO of NSE. He currently is an Advisor at Advent India PE Advisors (promoters). His appointment as a non-independent non- executive director meets all the statutory requirements.
27-Jul-17	Crompton Greaves Consumer Electricals Limited	AGM	Shareholder	Appoint Promeet Ghosh (DIN: 05307658) as a Non- Independent Non-Executive Director	For	For	Promeet Ghosh, 49, is the MD of Temasek Holdings Advisors India (promoters). His appointment as a non-independent non-executive director meets all the statutory requirements.
27-Jul-17	Crompton Greaves Consumer Electricals Limited	AGM	Management	Ratify remuneration of ₹ 0.35 mn paid for FY17 and approve remuneration of ₹ 0.42 mn for FY18, to Ashwin Solanki and Associates, as cost auditors		For	The remuneration is reasonable compared to the size and scale of the company's operations.
27-Jul-17	Crompton Greaves Consumer Electricals Limited	AGM	Management	Increase borrowing limit to ₹ 25.0 bn from ₹ 18.0 bn	For	For	CGCEL's net worth is expanding and it has been judicious in raising debt in the past. It is possible that the company may be looking at inorganic growth. The outstanding rating on the company's debt programme is IND AA-/Stable.
27-Jul-17	Crompton Greaves Consumer Electricals Limited	AGM	Management	Creation of charge on assets upto ₹ 25.0 bn	For	For	Secured loans generally have easier repayment terms, less restrictive covenants, and lower interest rates.
27-Jul-17	Cera Sanitaryware Limited	AGM	Management	Adoption of standalone and consolidated financial statements for the year ended 31 March 2017	For	For	Approved as apart of routine business activity.
27-Jul-17	Cera Sanitaryware Limited	AGM	Management	Declare dividend of ₹ 12 per equity share of face value of ₹ 5 each	For	For	The company has proposed a dividend of ₹ 12 per equity share of face value ₹ 5.0 for the year ended 31 March 2017. The total dividend proposed to be paid (including dividend tax) is ₹ 187.8 mn in FY17. The dividend payout ratio is 18.5% v/s 17.0% in FY16.
27-Jul-17	Cera Sanitaryware Limited	AGM	Management	Reappoint Atul Sanghvi as Director	For	For	Atul Sanghvi (DIN: 00045903) is the Executive Director. His reappointment is in line with all statutory requirements.
27-Jul-17	Cera Sanitaryware Limited	AGM	Management	Appoint NM Nagari & Co as statutory auditors for five years and fix their remuneration	For	For	NM Nagari & Co will replace HV Vasa & Co as statutory auditors. The appointment is in line with all statutory requirements. As a best practice, the company must provide a brief profile of the statutory audit firm, its partner and their experience, at the time of appointment and reappointment.
27-Jul-17	Cera Sanitaryware Limited	AGM	Management	Approve remuneration of ₹ 75,000 payable to KG Goyal & Co, cost auditors for FY18	For	For	The total remuneration proposed to be paid to the cost auditors is reasonable compared to the size and scale of operations.
27-Jul-17	Cera Sanitaryware Limited	AGM	Shareholder	Appoint Jugal Kishore Taparia as Independent Director for five years with effect from 29 July 2016	For	For	Jugal Kishore Taparia (DIN: 07509049) is a Chartered Accountant. His appointment is in line with all statutory requirements.
27-Jul-17	Cera Sanitaryware Limited	AGM	Management	Reappoint Atul Sanghvi as Executive Director for a three-year term effective 1 April 2017	For	For	Atul Sanghvi is a professional. His annual proposed remuneration is estimated at ₹ 23.7 mn. The company has provided limited information with respect to the terms of remuneration. In the past, his remuneration has been in line with peers and commensurate with the size and complexity of the business. We expect the company to remain judicious in its remuneration.
27-Jul-17	Cera Sanitaryware Limited	AGM	Management	Reappoint Vikram Somany as Chairperson and Managing Director for five-year term effective 1 July 2017 and fix his remuneration	For	For	Vikram Somany is the promoter and Chairperson and Managing Director. His annual proposed remuneration is estimated at ₹ 56.4 mn. The company has provided limited information with respect to the terms of remuneration. We expect the company to remain judicious in its remuneration.
27-Jul-17	Cera Sanitaryware Limited	AGM	Management	Pay upto 1% of net profit as commission to Non-Executive directors for five years beginning 1 April 2018		For	In the last five years, the company paid commission to Non-Executive Directors ranging between 0.12% and 0.23% of net profit. The aggregate commission has ranged between ₹ 1.0 mn and ₹ 1.5 mn. We expect companies to cap the absolute amount of commission payable to its Non-Executive directors.
28-Jul-17	ITC Limited	AGM	Management	Adoption of financial statements for the year ended 31 March 2017		For	Approved as part of routine business activities.
28-Jul-17	ITC Limited	AGM	Management	Declare a final dividend of ₹ 4.75 per equity share (face value of ₹ 1.0 per share)	For	For	The company proposes to pay a total dividend of \mathfrak{F} 4.75 per equity share carrying a face value of \mathfrak{F} 1.0 each. The total dividend (including dividend tax) amounts to \mathfrak{F} 69.4 bn. For FY17, the dividend payout ratio is 68.1%.
28-Jul-17	ITC Limited	AGM	Management	Reappoint Suryakant Balkrishna Mainak (DIN: 02531129) as a Non-Executive Non- Independent Director	For	For	Suryakant Balkrishna Mainak is a representative of LIC. His reappointment is in line with all statutory requirements.
28-Jul-17	ITC Limited	AGM	Management	Ratification of Deloitte Haskins & Sells as statutory auditor and to fix their remuneration at ₹ 29.5mn for FY18		Against	ITC proposes to ratify Deloitte Haskins & Sells as statutory auditors: Deloitte Haskins & Sells were first appointed as the statutory auditors for ITC in FY10, and last reappointed at the FY14 AGM for a period of five years. Prior to that, the company's auditors were A. F Perguson & Co for 12 years (part of the same Deloitte network). Hence the audit network has a tenure of 20 years. This is in violation of the Companies (Audit and Auditor) Rules, 2014. The ratification is not in line with the requirements of Section 139 of the Companies Act 2013.
28-Jul-17	ITC Limited	AGM	Shareholder	Appoint Zafir Alam (DIN: 07641534) as a Non-Executive Non-Independent Director for a period of three years from 28 July 2017		For	Zafir Alam was appointed as an Additional Director from 26 October 2016 as a representative of General Insurer's (Public Sector) Association of India. He is the General Manager of the New India Assurance Company Limited. His appointment is in line with the statutory requirements.

Meeting Date	Company Name	Type of meetings (AGM/EGM)	Proposal by Management or Shareholder	Proposal's description	Investee company's Management Recommendation	Vote (For/ Against/ Abstain)	Reason supporting the vote decision
28-Jul-17	ITC Limited	AGM	Shareholder	Appoint David Robert Simpson (DIN: 07717430) as a Non-Executive Non- Independent Director for a period of three years from 28 July 2017	For	For	David Robert Simpson was appointed as an Additional Director from 27 January 2017 as a representative of Tobacco Manufacturer's (India) Ltd. He is a Trustee, Cardiff University, UK. His appointment is in line with the statutory requirements.
28-Jul-17	ITC Limited	AGM	Shareholder	Appoint Ashok Malik (DIN: 07075819) as a Non-Executive Non-Independent Director for a period of three years from 28 July 2017	For	For	Ashok Malik was appointed as an Additional Director from 11 April 2017 as a representative of Specified Undertaking of the Unit Trust of India. He is a member of the Board of Governors of the Indian Institute of Corporate Affairs His appointment is in line with the statutory requirements.
28-Jul-17	ITC Limited	AGM	Management	Approve the additional remuneration of Yogesh Chander Deveshwar as a Non- Executive Chairperson for a term of three years with effect from 5 February 2017	For	For	At an aggregate remuneration estimated at ₹ 127.1 million,. His proposed remuneration is in commensurate with the scale and complexity of the business.
28-Jul-17	ITC Limited	AGM	Management	Revision in terms of Sanjiv Puri as CEO & Whole-Time Director for a period of three years with effect from 5 February 2017	For	For	Sanjiv Puri was appointed as CEO from 5 February 2017. He is a professional. The proposed remuneration, estimated at ₹ 112.6 mn, is commensurate with the size and performance of the company.
28-Jul-17	ITC Limited	AGM	Management	Ratify remuneration of ₹ 0.4 mn (plus reimbursement of actual expenses) for P. Raju lyer, cost auditors for the 'Paper and Paperboard' and 'Nicotine Gum' products of the company for the financial year ending 31 March 2018	For	For	The proposed remuneration is comparable to the size and complexity of the business.
28-Jul-17	ITC Limited	AGM	Management	Ratify remuneration of ₹ 0.5 mn (plus reimbursement of actual expenses) for Shome & Banerjee, cost auditors for all products other than the 'Paper and Paperboard' and 'Nicotine Gum' products of the company for the financial year ending 31 March 2018	For	For	The proposed remuneration is comparable to the size and complexity of the business.
28-Jul-17	Atul Limited	AGM	Management	 a. Adoption of standalone financial statements for the year ended 31 March 2017; b. Adoption of consolidated financial statements for the year ended 31 March 2017 	For	For	Approved as a part of routine activity.
28-Jul-17	Atul Limited	AGM	Management	Declare final dividend of ₹ 10.0/- per equity share (face value ₹ 10.0) for FY17	For	For	Dividend for FY17 is ₹ 10.0/-, which is same as paid in the previous year. The total dividend outflow (including dividend tax for FY17) is ₹ 0.4 bn, while the dividend payout ratio is 12.5%.
28-Jul-17	Atul Limited	AGM	Management	Reappoint Rajendra Shah (DIN: 00009851) as a Non-Executive Non-Independent Director	For	For	Rajendra Shah, 84, has been associated with Atul for the past 34 years. His reappointment meets all statutory requirements.
28-Jul-17	Atul Limited	AGM	Management	Reappoint T Gopi Kannan (DIN: 00048645) as an Executive Director	For	For	T Gopi Kannan, 58, has been associated with Atul for past 24 years and is currently the CFO. His reappointment as an executive director meets all the statutory requirements.
28-Jul-17	Atul Limited	AGM	Management	Appoint Deloitte Haskins & Sells LLP as statutory auditors for a period of five years and fix their remuneration	For	For	Deloitte Haskins & Sells LLP's appointment is in line with our Voting Guidelines on Auditor (Re)appointments and with the requirements of Section 139 of the Companies Act 2013.
28-Jul-17	Atul Limited	AGM	Management	ReappointSamvegLalbhai(DIN:00009278) as Managing Director for five years w.e.f. 15 December 2017 and fix his remuneration	For	For	Samveg Lalbhai, 56, is part of the promoter family. He has been on the board of the company for past 17 years. His proposed remuneration of ₹ 30.4 mn for FY18 is in line with peers and commensurate with the size and complexity of the business.
28-Jul-17	Atul Limited	AGM	Management	Approval for reclassification of members of Sanjay Lalbhai family from promoter to public shareholders	For	For	In FY17 the members of Sanjay Lalbhai family (along with Arvind Ltd. And its subsidiaries) have sold their shares in Atul. As a result, the promoter shareholding has fallen from 51% to 44.5%. They now hold 4,431 shares in aggregate, which is 0.01% of the issued share capital. These shareholders are neither involved in daily operations, nor are able to influence the decisions made by the company and its management. The change will not materially impact non-promoter shareholders.
28-Jul-17	Atul Limited	AGM	Management	Approve remuneration of ₹ 0.27 mn for R Nanabhoy & Co. as cost auditors for FY18		For	The total remuneration proposed is reasonable compared to the size and scale of the company's operations.
28-Jul-17	Coromandel International Limited	AGM	Management	Adoption of standalone financial statements for the year ended 31 March 2017	For	For	Approved as a Part of routine business activity.
28-Jul-17	Coromandel International Limited	AGM	Management	Adoption of consolidated financial statements for the year ended 31 March 2017	For	For	Approved as a Part of routine business activity.
28-Jul-17	Coromandel International Limited	AGM	Management	To declare final dividend of ₹ 5.0 per share of face value ₹ 1.0	For	For	The total dividend outflow including dividend tax for FY17 is ₹ 1.8 bn. The dividend payout ratio is 36.8%.
28-Jul-17	Coromandel International Limited	AGM	Management	Reappoint V Ravichandran (DIN: 00110086) as a Non-Executive Non- Independent Director	For	For	V Ravichandran is the Vice-Chairperson. He is liable to retire by rotation and his reappointment is in line with all statutory requirements.
28-Jul-17	Coromandel International Limited	AGM	Management	Ratify Deloitte Haskins & Sells' reappointment as statutory auditors and fix remuneration	For	For	Deloitte Haskins & Sells were reappointed for a period of 5 years in the company's FY14 AGM. Under the Companies Act 2013, auditor appointment must be ratified annually. The ratification is in line the spirit of Section 139 of the Companies Act, 2013.

Meeting Date	Company Name	Type of meetings (AGM/EGM)	Proposal by Management or Shareholder	Proposal's description	Investee company's Management Recommendation	Vote (For/ Against/ Abstain)	Reason supporting the vote decision
28-Jul-17	Coromandel International Limited	AGM	Shareholder	Appoint Ms. Nirupama Rao (DIN 06954879) as an Independent Director for five years from 5 September 2016	For	For	Ms. Nirupama Rao is Former Foreign Secretary of India. Her appointment is in line with the statutory requirements.
28-Jul-17	Coromandel International Limited	AGM	Management	Approve remuneration of ₹ 1.1 mn for V Kalyanaraman and Ms. Jyothi Satish as cost auditors for FY18	For	For	The total remuneration proposed is reasonable compared to the size and scale of the company's operations.
28-Jul-17	CESC Limited	AGM	Management	Adoption of standalone and consolidated financial statements for the year ended 31 March 2017	For	For	Approved as part of routine business activities.
28-Jul-17	CESC Limited	AGM	Management	Confirm interim dividend of ₹ 10 per equity share of face value ₹ 1 each	For	For	The company has already paid an interim dividend of ₹ 10 per equity share. No final dividend is being paid. The total dividend is ₹ 1.6 bn, same as previous year. The dividend payout ratio is 18.6% v/s 19.0% in FY16.
28-Jul-17	CESC Limited	AGM	Management	Appoint Aniruddha Basu as Director	For	For	Aniruddha Basu (DIN: 06593527) is the Managing Director. His appointment is in line with all statutory requirements.
28-Jul-17	CESC Limited	AGM	Management	Appoint SR Batliboi & Co as statutory auditors for five years and fix their remuneration	For	For	SR Batliboi & Co will replace Lovelock & Lewes as statutory auditors. Their appointment is in line with all statutory requirements.
28-Jul-17	CESC Limited	AGM	Management	Approve creation of mortgage on assets against debt and financial guarantees aggregating to ₹ 20.1 bn	For	For	CESC has raised secured loans from ICICI Bank, HDFC Bank, Karnataka Bank, Citi Bank, Central Bank, State Bank of India and DSB Bank aggregating ₹ 18.4 bn and availed financial guarantee of ₹ 1.7 bn to ICICI Bank. The secured debt has easier repayment terms, less restrictive covenants and marginally lower interest rates.
28-Jul-17	CESC Limited	AGM	Management	Approve remuneration of ₹ 600,000 payable to Shome and Banerjee, cost auditors for FY18	For	For	The total remuneration proposed to be paid to the cost auditors is reasonable compared to the size and scale of operations.
28-Jul-17	IFB Industries Limited	AGM	Management	Adoption of Standalone financial statements for the year ended 31 March 2017	For	For	Approved as apart of routine business activity.
28-Jul-17	IFB Industries Limited	AGM	Management	Adoption of Consolidated financial statements for the year ended 31 March 2017	For	For	Approved as apart of routine business activity.
28-Jul-17	IFB Industries Limited	AGM	Management	Reappoint Sudip Banerjee as a Non- Executive, Non-Independent Director	For	For	Sudip Banerjee is the Former L&T Infotech, CEO. He retires by rotation and his reappointment is in line with all statutory requirements.
28-Jul-17	IFB Industries Limited	AGM	Management	Ratify Deloitte Haskins & Sells as statutory auditors and to fix their remuneration	For	Against	IFB Industries Limited (IFB) proposes to ratify Deloitte Haskins & Sells as statutory auditors: Deloitte Haskins & Sells have been the statutory auditors for IFB from FY02-FY12. BSR & Co. LLP were the statutory auditors for FY13-FY14. Deloitte Haskins & Sells was last reappointed at the 2014 AGM for a period of five years. Hence, the aggregate tenure for the audit network is 14 years. Deloitte Haskins & Sells' ratification as statutory auditors is not in line with the requirements of Section 139 of the Companies Act 2013.
28-Jul-17	IFB Industries Limited	AGM	Management	Reappoint Bijkram Nag as Joint Executive Chairperson and Managing Director for a period of three years from 1 November 2016 and fix his remuneration	For	For	The company seeks shareholder's approval to reappoint Bijkram Nag as Joint Executive Chairperson and Managing Director for a further period of three years at no remuneration. Bijkram Nag is part of the promoter group and has declined to take any remuneration. He will be reimbursed for all expenses incurred in connection with the business of the company. He did not receive any remuneration in FY17.
28-Jul-17	IFB Industries Limited	AGM	Shareholder	Appoint Rahul Choudhuri (DIN 06817748) as an Independent Director for a term of three years from 28 July 2017	For	For	Rahul Choudhuri is a Director of Calcutta South Club Limited. His appointment is in line with all the statutory requirements.
28-Jul-17	IFB Industries Limited	AGM	Management	Ratify remuneration of ₹ 500,000 (plus service tax and out of pocket expenses) for Mani & Co., as cost auditors for FY18		For	The proposed remuneration is comparable to the size and complexity of the business.
28-Jul-17	SKF India Limited	AGM	Management	Adoption of financial statements for the year ended 31 March 2017	For	For	Regular Business Activity.
28-Jul-17	SKF India Limited	AGM	Management	Declare final dividend of ₹ 10.0 per equity share (face value ₹ 10.0)	For	For	The company has proposed a final dividend of ₹ 10.0 per equity share of face value ₹ 10.0 for the year ended 31 March 2017. In FY16, the total dividend was ₹ 15.0 per equity share. The total dividend outflow including dividend tax for FY17 is ₹ 0.6 bn. The dividend payout ratio is 26.0%.
28-Jul-17	SKF India Limited	AGM	Management	Reappoint Rakesh Makhija as Non- Executive Non-Independent Director	For	For	Rakesh Makhija, 66, is the current Chairperson and former MD, SKF India Limited. He retires by rotation and his reappointment is in line with the statutory requirements.
28-Jul-17	SKF India Limited	AGM	Management	Ratify Price Waterhouse & Co. as statutory auditors for one year and fix their remuneration	For	For	Price Waterhouse & Co. Were appointed as the statutory auditors for SKF India Ltd in the year 2012. Their ratification is in line with our Voting Policy on Auditor (Re)appointment and with the requirements of Section 139 of the Companies Act 2013.
28-Jul-17	SKF India Limited	AGM	Shareholder	Appoint Bernd Stephan as Non-Executive Non-Independent Director	For	For	Bernd Stephan, 61, is President, Automotive and Aerospace, SKF Group and member of SKP Group management. His appointment is in line with the statutory requirements.
28-Jul-17	SKF India Limited	AGM	Management	Ratify remuneration of ₹ 380,000 payable to RA & Co. as cost auditor for FY17	For	For	The total remuneration proposed to be paid to the cost auditors in FY17 is reasonable compared to the size and scale of operations.
28-Jul-17	Oriental Carbon & Chemicals Limited	AGM	Management	Adoption of standalone and consolidated financial statements for the year ended 31 March 2017	For	For	Approved as a part of routine business activity.

Meeting Date	Company Name	Type of meetings (AGM/EGM)	Proposal by Management or Shareholder	Proposal's description	Investee company's Management Recommendation	Vote (For/ Against/ Abstain)	Reason supporting the vote decision
28-Jul-17	Oriental Carbon & Chemicals Limited	AGM	Management	Confirm interim dividend of ₹ 3 per equity share and approve final dividend of ₹ 7 per equity share of face value ₹ 10 each	For	For	Dividend payout is in line with previous trends.
28-Jul-17	Oriental Carbon & Chemicals Limited	AGM	Management	Reappoint JP Goenka as Non-Executive Non-Independent Director	For	For	Appointment is in line with statutory requirements.
28-Jul-17	Oriental Carbon & Chemicals Limited	AGM	Management	Appoint SS Kothari Mehta & Co as statutory auditors for five years and fix their remuneration	For	For	Appointment is in line with statutory requirement.
28-Jul-17	Oriental Carbon & Chemicals Limited	AGM	Management	Approve remuneration of ₹ 135,000 payable to J K Kabra & Co, cost auditors for FY18	For	For	Remuneration is in line with the size of the company.
28-Jul-17	Oriental Carbon & Chemicals Limited	AGM	Management	Tocharge fees from shareholders in advance for the dispatch of documents in the mode requested by them	For	For	This will help the company to use the technology and save certainunnecessary expenses. But the company should make sure that none of the minority shareholders should be at disadvantage.
28-Jul-17	Oriental Carbon & Chemicals Limited	AGM	Management	Reclassify Shreyans Goenka and Ms. Shreya Goenka as public shareholders	For	For	Approved.
29-Jul-17	J.K. Cement Limited	AGM	Management	Adoption of standalone and consolidated financial statements for the year ended 31 March 2017	For	For	Regular Business Activity.
29-Jul-17	J.K. Cement Limited	AGM	Management	Declare final dividend of ₹ 8.0 per equity share (face value ₹ 10.0)	For	For	The company has proposed a final dividend of ₹ 8.0 per equity share of face value ₹ 10.0 for the year ended 31 March 2017. In FY16, the total dividend was ₹ 4.0 per equity share. The total dividend outflow including dividend tax for FY17 is ₹ 0.7 bn. The dividend payout ratio is 25.9%. SEBI has made it mandatory for the top 500 listed companies to formulate and disclose a 'dividend distribution policy'. The policy requires companies to disclose the circumstances under which the shareholders may or may not expect a dividend and a policy outlining how the retained earnings will be utilized. JK Cement is a constituent of S&P BSE 500 and should have a dividend policy accessible to shareholders.
29-Jul-17	J.K. Cement Limited	AGM	Management	Reappoint Paul Hugentobler as Non- Executive Non-Independent Director	For	For	Paul Hugentobler, 68, is former member of the Executive Committee of Holcim Limited. He retires by rotation and his reappointment is in line with statutory requirements.
29-Jul-17	J.K. Cement Limited	AGM	Management	Appoint SR Batliboi & Co. as statutory auditors for five years and fix their remuneration	For	For	Their appointment is in line with our Voting Guidelines on Auditor (Re) appointments and with the requirements of Section 139 of the Companies Act 2013.
29-Jul-17	J.K. Cement Limited	AGM	Management	Ratify remuneration of ₹ 525,000 payable to KG Goyal & Company as cost auditors for FY18	For	For	The total remuneration proposed to be paid to the cost auditors in FY18 is reasonable compared to the size and scale of operations.
29-Jul-17	J.K. Cement Limited	AGM	Management	Approve private placement of non- convertible debentures of upto ₹ 5 bn	For	For	The NCDs which are proposed to be issued will be within the overall borrowing limits.
29-Jul-17	J.K. Cement Limited	AGM	Management	lssue securities upto ₹ 10 bn	For	For	At current market price of ₹ 979.9 per share, in order to raise ₹ 10.0 bn, 10.2 mn fresh shares need to be allotted. Assuming the entire amount is raised, this will result in equity dilution of 12.7% on the post–issuance share capital. The company is likely to use the capital to expand its wall putty production capacity and for future expansion.
31-Jul-17	Torrent Pharma Limited	AGM	Management	Adoption of financial statements for the year ended 31 March 2017	For	For	Regular business activity.
31-Jul-17	Torrent Pharma Limited	AGM	Management	Confirm interim dividend of ₹ 10.0 per equity share and declare final dividend of ₹ 4.0	For	For	The total dividend for FY17 is ₹ 14.0/- per share and the total dividend outflow (including dividend tax for FY17) is ₹ 2.9 bn, while the dividend payout ratio is 33.4%.
31-Jul-17	Torrent Pharma Limited	AGM	Management	Reappoint Dr. Chaitanya Dutt (DIN: 00110312) as Director retiring by rotation	For	For	Dr. Chaitanya Dutt has been on the company's board since 2000. His reappointment is in line with all the statutory requirements.
31-Jul-17	Torrent Pharma Limited	AGM	Management	Approve appointment of B S R & Co. LLP as statutory auditors for a period of five years and fix their remuneration	For	For	B S R & Co. LLP is part of the KPMG audit network. Their appointment is in line with our Voting Guidelines on Auditor (Re)Appointments and with the requirements of Section 139 of the Companies Act 2013.
31-Jul-17	Torrent Pharma Limited	AGM	Management	Ratify remuneration of ₹ 750,000 payable to M/s Kirit Mehta & Co. as cost auditors for FY18		For	The proposed remuneration to be paid to the cost auditor in FY18 is reasonable compared to the size and scale of operations.
31-Jul-17	Torrent Pharma Limited	AGM	Management	Reappoint Dr. Chaitanya Dutt as Whole- time Director for a term of three years with effect from 1 January 2018 and fix his remuneration		For	Chaitanya Dutt, Director (Research & Development), has been associated with the company for more than three decades. His current term expires on 31 December 2017, and the company seeks approval to reappoint him for a period of three years. The proposed fixed remuneration for Chaitanya Dutt aggregates ₹ 80.3 mn. Remuneration paid to him in FY17 of ₹ 52.0 mn is comparable to peers and has been commensurate with the size and performance of the business. Notwithstanding, as a good practice, companies must cap the absolute amount of short term incentives payable to board members.
31-Jul-17	Torrent Pharma Limited	AGM	Management	Approve issuance of Non-Convertible Debentures of up to ₹ 75 bn		For	The issuance will be within the overall borrowing limit of ₹ 100 bn.
31-Jul-17	Shree Cement Limited	AGM	Management	Adoption of standalone and consolidated financial statements for the year ended 31 March 2017	For	For	Normal business Activity.

Date	Name	eetings EGM)	al by 1ent or older	aal's rtion	mpany's ment ndation	Against/ iin)	porting lecision
Meeting Date	Company Name	Type of meetings (AGM/EGM)	Proposal by Management or Shareholder	Proposal's description	Investee company's Management Recommendation	Vote (For/ Against/ Abstain)	Reason supporting the vote decision
31-Jul-17	Shree Cement Limited	AGM	Management	Ratify interim dividend of ₹ 16.0 per share and special dividend of ₹ 100 per share (face value ₹ 10.0)	For	For	The total dividend outflow including dividend tax on account of the interim and special dividend for FY17 is ₹ 4.9 bn.
31-Jul-17	Shree Cement Limited	AGM	Management	Declare final dividend of ₹ 24.0 per equity share (face value ₹ 10.0)	For	For	The company has proposed a final dividend of ₹ 24.0 per equity share of face value ₹ 10.0 for the year ended 31 March 2017, in addition to the interim dividend of ₹ 16.0 per share and special dividend of ₹ 100 per share. In FY16, the total dividend was ₹ 24.0 per equity share. The aggregate dividend outflow including dividend tax for FY17 is ₹ 5.9 hn (including interim, special and final dividends). The dividend payout ratio is 43.8%.
31-Jul-17	Shree Cement Limited	AGM	Management	Reappoint Ramakant Sharma as Non- Executive Non-Independent Director	For	For	Ramakant Sharma, 73, is Former Senior Vice President, Public Relations, Shree Cement Limited. He retires by rotation and his reappointment is in line with statutory requirements.
31-Jul-17	Shree Cement Limited	AGM	Management	Appoint Gupta & Dua as statutory auditors for five years and fix their remuneration	For	For	Their appointment is in line with our Voting Guidelines on Auditor (Re) appointments and with the requirements of Section 139 of the Companies Act 2013. We recommend that a brief profile of the statutory audit firm and its partner and their relevant experience be provided at the time of appointment and reappointment.
31-Jul-17	Shree Cement Limited	AGM	Management	Ratify remuneration of ₹ 350,000 payable to KG Goyal & Associates as cost auditors for FY18	For	For	The total remuneration proposed to be paid to the cost auditors in FY18 is reasonable compared to the size and scale of operations.
31-Jul-17	Shree Cement Limited	AGM	Management	Reappoint Prashant Bangur as Joint Managing Director for five years and fix his remuneration	For	For	Prashant Bangur, 37, is part of the promoter family. He is being reappointed as Joint MD for five years with effect from 1 April 2017. His commission is at the discretion of the board and is open-ended - we expect the company to cap the absolute amount of commission payable, to give clarity to investors.
31-Jul-17	Shree Cement Limited	AGM	Management	Approve private placement of non- convertible debentures	For	For	The issuance will be within the overall borrowing limit of the company, which is currently at ₹ 75 bn. However, the company has not disclosed the quantum of NCDs that it plans to issue.
31-Jul-17	Carborundum Universal Limited	AGM	Management	Adoption of standalone financial statements for the year ended 31 March 2017	For	For	Approved as regular business activity.
31-Jul-17	Carborundum Universal Limited	AGM	Management	Adoption of consolidated financial statements for the year ended 31 March 2017	For	For	Approved as regular business activity.
31-Jul-17	Carborundum Universal Limited	AGM	Management	Ratify interim dividend of ₹ 1.0 per equity share and declare final dividend of ₹ 0.75 per equity share (face value ₹ 1.0)	For	For	We are fine with the dividend payout.
31-Jul-17	Carborundum Universal Limited	AGM	Management	Reappoint M M Murugappan as Non- Executive Non-Independent Director	For	For	M M Murugappan is the promoter and Chairperson, Carborundum Universal Limited. He retires by rotation and his reappointment is in line with statutory requirements.
31-Jul-17	Carborundum Universal Limited	AGM	Management	Appoint Price Waterhouse Chartered Accountants LLP as statutory auditors for five years and fix their remuneration	For	For	Their appointment is in line with the requirements of Section 139 of the Companies Act 2013.
31-Jul-17	Carborundum Universal Limited	AGM	Shareholder	Appoint M A M Arunachalam as Non- Executive Non-Independent Director	For	For	M A M Arunachalam, 49, is part of the promoter group and MD, Parry Enterprises India Limited. His appointment is in line with statutory requirements.
31-Jul-17	Carborundum Universal Limited	AGM	Shareholder	Appoint PS Raghavan as Independent Director for five years	For	For	PS Raghavan, 61, is an Indian Foreign Services Officer and Former Secretary, Ministry of External Affairs. His appointment as independent director is in line with statutory requirements.
31-Jul-17	Carborundum Universal Limited	AGM	Shareholder	Appoint Sujjain Talwar as Independent Director for five years	For	For	Sujjain Talwar, 53, is a solicitor and founding partner, Economic Laws Practice. His appointment as independent director is in line with statutory requirements.
31-Jul-17	Carborundum Universal Limited	AGM	Management	Reappoint K Srinivasan as Managing Director for two years with effect from 23 November 2017 and fix his remuneration	For	For	His estimated FY18 remuneration is in line with peers and commensurate with the size and complexity of the business.
31-Jul-17	Carborundum Universal Limited	AGM	Management	Approve remuneration of ₹ 400,000 payable to S Mahadevan & Co as cost auditors for FY18	For	For	The total remuneration proposed to be paid to the cost auditors in FY18 is reasonable compared to the size and scale of operations.
31-Jul-17	Carborundum Universal Limited	AGM	Management	Approve private placement of non- convertible debentures of up to ₹ 2.5 bn	For	For	The issuance will be within the overall borrowing limit of the company.
31-Jul-17	V-Guard Industries Limited	AGM	Management	Adoption of financial statements for the year ended 31 March 2017	For	For	Approved as part of routine business activities.
31-Jul-17	V-Guard Industries Limited	AGM	Management	Declare final dividend of ₹ 0.7/- per equity share (face value ₹ 1.0) for FY17	For	For	Dividend for FY17 is ₹ 0.7/-, which is same as paid in the previous year. The total dividend outflow (including dividend tax for FY17) is ₹ 357.8 mn, while the dividend payout ratio is 23.6%.
31-Jul-17	V-Guard Industries Limited	AGM	Management	Reappoint Mithun Chittilappilly (DIN: 00027610) as an Executive Director	For	For	Mithun Chittilappilly, 37, represents the promoter family on the board. He has been associated with V-Guard for the past 14 years. His reappointment meets all statutory requirements.
31-Jul-17	V-Guard Industries Limited	AGM	Management	Reappoint SR Batliboi & Associates LLP as statutory auditors for a period of five years and fix their remuneration	For	For	SR Batiliboi & Associates LLP's reappointment is in line with our Voting Guidelines on Auditor (Re)appointment and with the requirements of Section 139 of the Companies Act 2013.
31-Jul-17	V-Guard Industries Limited	AGM	Management	Approve remuneration of ₹ 0.3 mn for RA & Co. as cost auditors for FY18	For	For	The total remuneration proposed is reasonable compared to the size and scale of the company's operations.
1-Aug-17	Kalyani Steels Limited	AGM	Management	Adoption of standalone and consolidated financial statements for the year ended 31 March 2017	For	For	Approved as a part of routine activity.

Meeting Date	Company Name	Type of meetings (AGM/EGM)	Proposal by Proposal by Management or Shareholder	Proposal's description	Investee company's Management Recommendation	Vote (For/ Against/ Abstain)	Reason supporting the vote decision
1-Aug-17	Kalyani Steels Limited	AGM	Management	Declare dividend of ₹ 5 per equity share of face value of ₹ 5 each	For	For	The company has proposed a dividend of ₹ 5 per equity share of face value ₹ 5.0 for the year ended 31 March 2017. The total dividend proposed to be paid (including dividend tax) is ₹ 262.7 mn. The dividend payout ratio is low at 16.9%.
1-Aug-17	Kalyani Steels Limited	AGM	Management	Reappoint Ms Sunita B. Kalyani as Non- Executive Non-Independent Director	For	For	Ms Sunita B. Kalyani (DIN: 00089496) belongs to the promoter family. Her reappointment is in line with all statutory requirements.
1-Aug-17	Kalyani Steels Limited	AGM	Management	Reappoint Amit B Kalyani as Non- Executive Non-Independent Director	For	For	Amit B Kalyani (DIN: 00089430) belongs to the promoter family and is the Chairperson. His reappointment is in line with all statutory requirements.
1-Aug-17	Kalyani Steels Limited	AGM	Management	Reappoint PG Bhagwat as statutory auditors for five years and fix their remuneration	For	For	PG Bhagwat have audited the financial statements of the company since FY13. The company proposes to appoint them for another five years. Their reappointment is in line with all statutory requirements.
1-Aug-17	Kalyani Steels Limited	AGM	Management	Approve remuneration of ₹ 500,000 payable to SR Bhargave & Co, cost auditors for FY18	For	For	The total remuneration proposed to be paid to the cost auditors is reasonable compared to the size and scale of operations.
1-Aug-17	Care Ratings Limited	AGM	Management	Adoption of financial statements for the year ended 31 March 2017	For	For	Approved as apart of routine business activity.
1-Aug-17	Care Ratings Limited	AGM	Management	Confirm interim dividend of ₹ 18 per share and declare final dividend of ₹ 10 per share (FV ₹ 10)	For	For	CARE proposes to pay a final dividend of ₹ 10 per share (FV ₹ 10). This is in addition to the total interim dividend of ₹ 18.0 per share paid during the year. This aggregates to a total dividend of ₹ 28.0 per share. Total dividend including the dividend distribution tax for the year is ₹ 1.0 bn. Payout ratio was at 65.5% for FY17.
1-Aug-17	Care Ratings Limited	AGM	Management	Reappoint Rajesh Mokashi as an Executive Director	For	For	Rajesh Mokashi is the MD & CEO. He retires by rotation and his reappointment is in line with all statutory requirements.
1-Aug-17	Care Ratings Limited	AGM	Management	Ratify Khimji Kunverji & Co as statutory auditors and to fix their remuneration	For	For	The company proposes to ratify Khimji Kunverji & Co as statutory auditors: Khimji Kunverji & Co have been the statutory auditors since FY12. Khimji Kunverji & Co's ratification as statutory auditors is in line with our Voting Guidelines on Auditor (Re)Appointments and with the requirements of Section 139 of the Companies Act 2013.
1-Aug-17	Care Ratings Limited	AGM	Management	Appoint Ms. Sadhana Dhamane (DIN 01062315) as a Non- Executive Director	For	For	Ms. Sadhana Dhamane manages Stressed Assets in the Central Office of LIC. Her appointment is in line with all the statutory requirements.
1-Aug-17	Care Ratings Limited		Management	Appoint S. B. Mainak (DIN 02531129) as an Independent Director for a term of three years from 1 August 2017	For	For	S. B. Mainak is the Chairperson. He has been the Non-Executive, Non- Independent Director since 17 August 2015. He is the former Managing Director of LIC. He retired from his post at LIC on 1 March 2016. After the cooling off period of one year from his retirement, he is eligible to be appointed as an Independent Director. His appointment is in line with all the statutory requirements.
1-Aug-17	Care Ratings Limited		Management	Appoint Milind Sarwate (DIN 00109854) as an Independent Director for a term of three years from 1 August 2017	For	For	Milind Sarwate is the Founder & CEO of Increate Value Advisors LLP. He has 33 years of experience in Finance, HR and strategy. His appointment is in line with all the statutory requirements.
1-Aug-17	Jamna Auto Industries Limited	AGM	Management	Adoption of financial statements for the year ended 31 March 2017	For	For	Approved as a part of routine business activity.
1-Aug-17	Jamna Auto Industries Limited	AGM	Management	Confirm interim dividend of ₹ 1.5 per share and approve final dividend of ₹ 2 per share of face value ₹ 5.0 each	For	For	The total dividend payout (including dividend distribution tax) for FY17 aggregates to ₹ 0.3 bn. The dividend payout ratio for FY17 was 32.5%.
1-Aug-17	Jamna Auto Industries Limited	AGM	Management	Reappoint R. S. Jauhar as a Director	For	For	R. S. Jauhar (DIN: 00746186) is part of the promoter group and the executive Vice Chairperson. He retires by rotation and his reappointment is in line with the statutory requirements.
1-Aug-17	Jamna Auto Industries Limited	AGM	Management	Ratify appointment of SR Batliboi & Co. LLP as statutory auditors for FY18	For	For	SR Batliboi & Co. LLP was appointed as the statutory auditors in the 2014 AGM for five years. The ratification of their appointment is in line with the statutory requirements.
1-Aug-17	Jamna Auto Industries Limited	AGM	Management	Authorize board to fix remuneration for Jangira & Associates as cost auditors for FY18	For	For	The board has approved the appointment of Jangira & Associates as cost auditors for FY18. The remuneration to be paid to the cost auditors will be decided by the Audit Committee/board.
1-Aug-17	Jamna Auto Industries Limited	AGM	Management	Reappoint R. S. Jauhar as Executive Vice-Chairperson for a period of three years w.e.f 1 January 2017 and fix his remuneration		For	R. S Jauhar's proposed pay of ₹ 75.5 mn is slightly higher than peers. In FY17, the family remuneration aggregated to 9% of consolidated PBT, which is high. However, 75% of his remuneration is in the form of variable pay – which helps link his remuneration with the company's performance. In the last three years, his remuneration has been broadly aligned to the profits of the company.
1-Aug-17	Jamna Auto Industries Limited	AGM	Management	Approve related party transactions with Jai Suspension Systems LLP (JSSL) of up to ₹ 5 bn per annum	For	For	JSSL is a 99.9985% subsidiary of the company. JSSL procures semi-finished products from the company and does value addition operations (assembly, painting and packing) before selling to end customers. In FY16 and FY17, such transactions aggregated to ₹ 3.45 bn and ₹ 2.12 bn respectively. The company has stated that all transactions will be carried out on an arms- length basis. Given that JSSL is almost a wholly owned subsidiary, there will be no material impact on the consolidated financials.
1-Aug-17	Jamna Auto Industries Limited	AGM	Management	Sub-division of one equity share of face value ₹ 5 each into five equity shares of ₹ 1 each	For	For	With the objective of improving liquidity and to make the share more affordable to small shareholders, the company proposes to sub-divide the equity shares of ₹ 5 each to ₹ 1 each. Accordingly, the capital clause in the Memorandum of Association (MoA) will also be modified.
1-Aug-17	Jamna Auto Industries Limited	AGM	Management	Approve Employee Stock Option Scheme 2017 (ESOP 2017)	For	For	The company is seeking shareholder approval to introduce ESOP 2017. The board/committee will decide the exercise price of the options. In the past, stock options have been granted at market price by the company. We expect the company to continue to remain judicious in deciding the exercise price - in such a case, there will be limited impact on the P&L.

Meeting Date	Company Name	Type of meetings (AGM/EGM)	Proposal by Management or Shareholder	Proposal's description	Investee company's Management Recommendation	Vote (For/ Against/ Abstain)	Reason supporting the vote decision
Meet	Comps	Type of (AGI	Prop Manag Shar	Pro	Investee Mana Recomi	Vote (Fc Ab	Reason the vol
1-Aug-17	Jamna Auto Industries Limited	AGM	Management	Approval to grant options to employees/ directors of subsidiaries, under ESOP 2017	For	For	The company requires shareholder approval in a separate resolution to extend the ESOS 2017 Plan to the employees of subsidiaries. There will be no additional impact on account of this extension.
1-Aug-17	Tech Mahindra Limited	AGM	Management	Adoption of standalone financial state- ments for the year ended 31 March 2017	For	For	Approved as part of routine business activities.
1-Aug-17	Tech Mahindra Limited	AGM	Management	Adoption of consolidated financial state- ments for the year ended 31 March 2017	For	For	Approved as part of routine business activities.
1-Aug-17	Tech Mahindra Limited	AGM	Management	Declare dividend of ₹ 9.0 per share (FV ₹ 5.0)	For	For	Tech Mahindra proposes to pay a dividend of ₹ 9.0 per equity share of face value ₹ 5. The dividend payout ratio is 34.6%.
1-Aug-17	Tech Mahindra Limited	AGM	Management	Reappointment of Ulhas N. Yargop (DIN: 00054530) as director liable to retire by rotation	For	For	Ultas N. Yargop has been is Group President of the Mahindra Group. He has been the Group's Chief Technology Officer and Chairman of the Group Sustainability Council in the past. He is a nominee of the promoter on the board of Tech Mahindra. His reappointment as director liable to retire by rotation is in line with all statutory requirements.
1-Aug-17	Tech Mahindra Limited	AGM	Management	Appoint B S R & Co. LLP as statutory auditors for five years	For	For	The appointment of B S R & Co. LLP is in line with our voting policy and provisions of Section 139 of the Companies Act 2013.
2-Aug-17	Edelweiss Financial Services Limited	AGM	Management	 a. Adoption of standalone financial statements for the year ended 31 March 2017 b. Adoption of consolidated financial statements for the year ended 31 March 2017 		For	Approved as part of routine business activities.
2-Aug-17	Edelweiss Financial Services Limited	AGM	Management	To declare dividend of ₹ 0.3 on equity shares of face value ₹ 1	For	For	Edelweiss has paid an interim dividend of ₹ 1.0 during the year and now proposes a final dividend of ₹ 0.3 per share taking total dividend for FY17 to ₹ 1.3 per share. The amount of dividend paid during the year remains unchanged from that paid in FY16 despite a 16% fall in standalone PAT. The payout ratio was 84.6%.
2-Aug-17	Edelweiss Financial Services Limited	AGM	Management	To reappoint Rujan Panjwani (DIN 00237366) as Director liable to retire by rotation		For	Rujan Panjwani has been associated with the Company since 2000. He is an Executive Director. He retires by rotation and his reappointment is in line with statutory requirements.
2-Aug-17	Edelweiss Financial Services Limited	AGM	Management	To reappoint Price Waterhouse as statutory auditors for a period of five years	For	For	The appointment of Price Waterhouse & Co LLP is in line with our voting policy and provisions of Section 139 of the Companies Act 2013.
2-Aug-17	Edelweiss Financial Services Limited	AGM	Management	To reappoint Rashesh Shah (DIN 00008322) as MD & CEO for a period of 5 years from 1 April 2017 and to fix his remuneration		For	Rashesh Shah was paid a remuneration of \mathfrak{T} 61.2 mn from Edelweiss Financial Services and \mathfrak{T} 118.7 mn from the Edelweiss Group as a whole. The estimated salary is comparable with that paid to peers and commensurate with the size and complexities of the business.
2-Aug-17	Edelweiss Financial Services Limited	AGM	Management	To reappoint Venkatchalam Ramaswamy (DIN 00008509) as Executive Director for a period of 5 years from 1 April 2017 and to fix his remuneration	For	For	Venkatchalam Ramaswamy was paid a remuneration of ₹ 2.7 mn from Edelweiss Financial Services and ₹ 59.8 mn from the Edelweiss Group as a whole. The estimated salary is comparable with that paid to peers and commensurate with the size and complexities of the business.
2-Aug-17	Edelweiss Financial Services Limited	AGM	Management	To reappoint P. N. Venkatachalam (DIN 00499442) as Independent Director for five years till the AGM in the year 2022	For	Abstain	P. N. Venkatachalam retired in 2004 as Managing Director, State Bank of India. He has been associated with the company for an extended tenure of 10 years (completed 10 years in 2017). Ideally, the company should appoint him as a non-independent director.
2-Aug-17	Edelweiss Financial Services Limited	AGM	Management	To reappoint Berjis Desai (DIN 00153675) as Independent Director for five years till the AGM in the year 2022	For	For	Berjis Desai is Managing Partner, J. Sagar Associates, law firm. , He has been on the board of Edelweiss for 8 years. Reappointment for five years will take his total tenure to over 10 years. Ideally, the company should appoint him as a non independent director after 10 years.
2-Aug-17	Edelweiss Financial Services Limited	AGM	Management	To reappoint Sanjiv Misra (DIN 03511635) as Independent Director for five years till the AGM in the year 2022	For	For	Sanjiv Misra is the President of Phoenix Advisers Pte. Ltd., an advisory and principal investing firm. He has been on the board of Edelweiss for 6 years. Reappointment for five years will take his total tenure to over 10 years. Ideally, the company should appoint him as a non independent director after 10 years.
2-Aug-17	Edelweiss Financial Services Limited	AGM	Management	To reappoint Navtej S. Nandra (DIN 02282617) as Independent Director for five years till the AGM in the year 2022		For	Navtej S. Nandra is President of E*TRADE Financial Corporation and former CEO of Morgan Stanley Investment Management Ltd. He has been on the board of Edelweiss for 8 years. Ideally, the company should appoint him as a non independent director after 10 years.
2-Aug-17	Edelweiss Financial Services Limited	AGM	Management	To reappoint Kunnasagaran Chinniah (DIN 01590108) as Independent Director for five years till the AGM in the year 2022		Abstain	Kunnasagaran Chinniah recently retired as the Managing Director/Global Head of Portfolio, Strategy & Risk Group with GIC Special Investments, the private equity arm of the Government of Singapore Investment Corporation. He has been associated with the company for an extended tenure of 10 years (completed 10 years in 2017). Ideally, the company should appoint him as a non-independent director.
2-Aug-17	Kaya Limited	AGM	Management	Adoption of financial statements for the year ended 31 March 2017	For	For	Approved as a part of routine business activity.
2-Aug-17	Kaya Limited	AGM	Management	Reappoint Rajen Mariwala as a Non- Executive, Non-Independent Director	For	For	Rajen Mariwala is part of the promoter group. He attended 50% of the board meetings in FY17 and 71% of the meetings in the past three years. We expect directors to take their responsibilities seriously and attend all board meetings.
2-Aug-17	Kaya Limited	AGM	Management	Appoint BSR & Co. LLP as statutory auditors for a period of five years and fix their remuneration		For	The company proposes to appoint BSR & Co. LLP as statutory auditors in place of the retiring auditors Price Waterhouse. BSR & Co. LLP's appointment as statutory auditors is in line with our Voting Guidelines on Auditor (Re) Appointments and with the requirements of Section 139 of the Companies Act 2013. As a best practice, the company must provide a brief profile of the statutory audit firm and its partners, and their experience, at the time of (re) appointment.
2-Aug-17	Kaya Limited	AGM	Management	To charge fees from shareholders in advance for the dispatch of documents in the mode requested by them	For	For	This will help the company to use the technology and save certain unnecessary expenses. But the company should make sure that none of the minority shareholders should be at disadvantage in receiving information.

Meeting Date	Company Name	Type of meetings (AGM/EGM)	Proposal by Management or Shareholder	Proposal's description	Investee company's Management Recommendation	Vote (For/ Against/ Abstain)	Reason supporting the vote decision
2-Aug-17	Gateway Distriparks Limited	AGM	Management	Adoption of financial statements for the year ended 31 March 2017	For	For	Approved as regular business activity.
2-Aug-17	Gateway Distriparks Limited	AGM	Management	To confirm interim dividends aggregating ₹ 7.0 per share of face value ₹ 10.0	For	For	We are fine with the dividend payout.
2-Aug-17	Gateway Distriparks Limited	AGM	Management	Appoint S.R. Batliboi & Co. LLP as statutory auditors for a period of five years and fix their remuneration	For	For	S. R. Batliboi & Co. LLP's appointment is in line with the requirements of Section 139 of the Companies Act 2013. We are fine with the same.
2-Aug-17	Gateway Distriparks Limited	AGM	Management	Reappoint Ms. Mamta Gupta (DIN: 00160916) as a Non-Executive Non- Independent Director	For	For	Ms. Mamta Gupta is a partner in the family business firm - Newsprint Trading and Sales Corporation and is involved in its business development. She is liable to retire by rotation and we are fine with her reappointment.
2-Aug-17	Gateway Distriparks Limited	AGM	Management	Redesignate Ishaan Gupta (DIN: 05298583) as Joint Managing Director for five years from 8 February 2017 and fix his remuneration	For	For	Ishaan Gupta is the son of Prem Kishan Gupta, the promoter and CMD of the company. We are fine with his elevation.
2-Aug-17	Gateway Distriparks Limited		Management	Reappoint Prem Kishan Gupta as CMD (DIN: 00011670) for five years from 20 July 2017 and fix his remuneration		For	We are fine with his reappointment.
2-Aug-17	Gateway Distriparks Limited	AGM	Management	Fix commission for non-executive directors at an amount not exceeding 1% of net profits from 1 April 2017	For	For	We are fine with the same
2-Aug-17	Wockhardt Limited	AGM	Management	 a. Adoption of standalone financial statements for the year ended 31 March 2017. b. Adoption of consolidated financial statements for the year ended 31 March 2017 		For	Regular business activity.
2-Aug-17	Wockhardt Limited	AGM	Management	To declare dividend on preference shares at the rate of 0.01%, aggregating to ₹ 0.4 mn	For	For	Wockhardt Limited ('Wockhardt') proposes to pay dividend on preference shares at the rate of 0.01% for FY17 aggregating to ₹ 0.4 mn (including dividend tax).
2-Aug-17	Wockhardt Limited	AGM	Management	Confirm interim dividend of ₹ 10.0 per equity share (face value of ₹ 5.0	For	For	The total dividend for FY17 is ₹ 10.0/- per equity share and the total dividend outflow (including dividend tax for FY17) is ₹ 1.3 bn, while the dividend payout ratio is 97.0%.
2-Aug-17	Wockhardt Limited	AGM	Management	Reappoint Dr. Murtaza Khorakiwala (DIN: 00102650) as Director retiring by rotation	For	For	His reappointment is in line with all the statutory requirements.
2-Aug-17	Wockhardt Limited	AGM	Management	Ratify reappointment of Haribhakti & Co. LLP as statutory auditors for one year and fix their remuneration	For	For	The ratification of their reappointment is in line with our Voting Guidelines on Auditor (Re)Appointments and with the requirements of Section 139 of the Companies Act 2013.
2-Aug-17	Wockhardt Limited	AGM	Shareholder	Appoint Vinesh Kumar Jairath as an Independent Director for a period of five years until 9 November 2021	For	For	His appointment is in line with all the statutory requirements.
2-Aug-17	Wockhardt Limited	AGM	Management	Ratify remuneration of ₹ 335,000 payable to M/s Kirit Mehta & Co. as cost auditors for FY18	For	For	The proposed remuneration to be paid to the cost auditor in FY18 is reasonable compared to the size and scale of operations.
2-Aug-17	Wockhardt Limited	AGM	Management	Approve issuance of Non-Convertible Debentures of up to ₹ 12 bn	For	For	The proposed NCD issuance and existing borrowings will not exceed the borrowing limits of the company.
2-Aug-17	Igarashi Motors India Limited	AGM	Management	Adoption of financial statements for the year ended 31 March 2017	For	For	Approved as part of routine business activities.
2-Aug-17	Igarashi Motors India Limited	AGM	Management	Declare final dividend of ₹ 6.61 per equity share (face value ₹ 10.0)	For	For	The company has proposed a final dividend of ₹ 6.61 per equity share of face value ₹ 10.0 for the year ended 31 March 2017. In FY16, the total dividend was ₹ 5.50 per equity share. The total dividend outflow including dividend tax for FY17 is ₹ 243.5 mn. The dividend payout ratio is 33.0%.
2-Aug-17	Igarashi Motors India Limited	AGM	Management	Appoint Ms. Eva Maria Rosa Schork as Non-Executive Non-Independent Director	For	For	Ms. Eva Maria Rosa Schork, 53, is the Managing Director, Igarashi Motoren GmbH, Germany. She has more than three decades of experience in motor business development and application engineering. She retires by rotation and her reappointment is in line with statutory requirements.
2-Aug-17	Igarashi Motors India Limited	AGM	Management	Appoint BSR & Co LLP as statutory auditors for five years and fix their remuneration	For	For	The company proposes to appoint BSR & Co LLP as statutory auditors replacing Sharp & Tannan. Their appointment is in line with our Voting Guidelines on Auditor (Re)appointments and with the requirements of Section 139 of the Companies Act 2013.
2-Aug-17	Igarashi Motors India Limited	AGM	Management	Reappoint Hemant Nerurkar as Independent Director for three years	For	For	Hemant Nerurkar, 68, is the former MD, Tata Steel Limited. His reappointment is in line with statutory requirements.
2-Aug-17	Igarashi Motors India Limited	AGM	Management	Reappoint S Radhakrishnan as Independent Director for three years	For	For	S Radhakrishnan, 54, is the former MD, Nelcast Limited. His reappointment is in line with statutory requirements.
2-Aug-17	Igarashi Motors India Limited	AGM	Management	Approve 'The Igarashi Motors Employees Stock Option Scheme 2017' (ESOP 2017)	For	For	ESOPs are good for boosting motivation of employees.
2-Aug-17	Igarashi Motors India Limited	AGM	Management	Approve ESOP 2017 (ESOP 2017) employees of holding company	For	For	Through a separate resolution, the company proposes to extend the ESOP 2017 scheme to employees of the holding company - Agile Electric Sub Assembly Private Limited.
2-Aug-17	Igarashi Motors India Limited	AGM	Management	Amend the Articles of Association (AoA)	For	For	The company proposes to amend the Article 110 in the AoA to allow the promoter group to appoint a majority of the directors as long as they directly or indirectly hold at least 26% of the shareholding. Practically, they can appoint a majority of directors on the board.

Meeting Date	Company Name	Type of meetings (AGM/EGM)	Proposal by Management or Shareholder	Proposal's description	Investee company's Management Recommendation	Vote (For/ Against/ Abstain)	Reason supporting the vote decision
2-Aug-17	Lupin Limited	AGM	Management	Adoption of standalone financial statements for the year ended 31 March 2017	For	For	Regular business activity.
2-Aug-17	Lupin Limited	AGM	Management	Adoption of consolidated financial statements for the year ended 31 March 2017	For	For	Regular business activity.
2-Aug-17	Lupin Limited	AGM	Management	Declare final dividend of ₹ 7.5 per equity share (face value of ₹ 2.0)	For	For	The total dividend for FY17 is ₹ 7.5/- per share and the total dividend outflow (including dividend tax for FY17) is ₹ 4.1 bn, while the dividend payout ratio is 13.0%.
2-Aug-17	Lupin Limited	AGM	Management	Reappoint Dr. Kamal K. Sharma (DIN: 00209430) as Director retiring by rotation	For	For	Dr. Kamal K. Sharma is Vice-Chairperson. His reappointment is in line with all the statutory requirements.
2-Aug-17	Lupin Limited	AGM	Management	Ratify reappointment of B S R & Co. LLP as statutory auditors for one year and fix their remuneration	For	For	B S R & Co. LLP is part of the KPMG audit network. The ratification of their reappointment is in line with our Voting Guidelines on Auditor (Re) Appointments and with the requirements of Section 139 of the Companies Act 2013.
2-Aug-17	Lupin Limited	AGM	Management	Ratify remuneration of ₹ 600,000 payable to S.D. Shenoy as cost auditor for FY18	For	For	The proposed remuneration to be paid to the cost auditor in FY18 is reasonable compared to the size and scale of operations.
2-Aug-17	Lupin Limited	AGM	Management	To increase the intercorporate transaction limit to ₹ 50.0 bn over and above the aggregate of free reserves and securities premium account	For	For	The company's inter-corporate transactions as on 31 March 2017 aggregate ₹ 117.5 bn. The additional headroom will give it flexibility to allow for further loans and investments. We highlight 'transparency risk' to the resolution as the company has not provided any details regarding the companies it proposes to transact with, nor the proposed nature of such transactions.
2-Aug-17	VST Industries Limited	AGM	Management	Adoption of financial statements for the year ended 31 March 2017	For	For	Approved as part of routine business activities.
2-Aug-17	VST Industries Limited	AGM	Management	Declare final dividend of ₹ 75.0/- per equity share (face value ₹ 10.0) for FY17	For	For	Dividend for FY17 is ₹ 75.0/-, while it paid a dividend of ₹ 70.0/ last year. The total dividend outflow (including dividend tax for FY17) is ₹ 1.4 bn, while the dividend payout ratio is 83.4%.
2-Aug-17	VST Industries Limited	AGM	Management	Reappoint Ramakrishna Addanki (DIN: 07147591) as a Non-Executive Non- Independent Director	For	For	Ramakrishna Addanki represents, The Raleigh Investment Company Limited (promoter) on the board. His reappointment meets all statutory requirements.
2-Aug-17	VST Industries Limited	AGM	Management	Ratify appointment of BSR & Associates LLP as statutory auditors for FY18 and fix their remuneration	For	For	The ratification of BSR & Associates LLP's appointment is in line with our Voting Guidelines on Auditor (Re)appointment and with the requirements of Section 139 of the Companies Act 2013.
3-Aug-17	Colgate Palmolive India Limited	AGM	Management	Adoption of financial statements for the year ended 31 March 2017	For	For	Approved as part of routine business activities.
3-Aug-17	Colgate Palmolive India Limited	AGM	Management	Appoint SRBC & Co LLP as statutory auditors for five years and to fix their remuneration	For	For	The company proposes to appoint SRBC & Co LLP as statutory auditors in place of Price Waterhouse, Chartered Accountants. SRBC & Co LLP' appointment as statutory auditors is in line with the requirements of Section 139 of the Companies Act 2013.
3-Aug-17	Colgate Palmolive India Limited	AGM	Management	Appoint Jacob Sebastian Madukkakuzy (DIN : 07645510) as Whole-Time Director	For	For	Jacob Sebastian Madukkakuzy has been appointed as the CFO since 7 October 2016. His appointment is in line with all statutory requirements.
3-Aug-17	Colgate Palmolive India Limited	AGM	Management	Appoint Jacob Sebastian Madukkakuzy as Whole-Time Director & CFO for a period of five years from 28 October 2016 and fix his remuneration as minimum remuneration	For	For	The company proposes to appoint Jacob Sebastian Madukkakuzy as Whole- time Director and CFO of the company with proposed maximum remuneration of $₹$ 77.6 mn. The proposed remuneration is commensurate with the size and complexity of the business and is in line with the peers.
3-Aug-17	Colgate Palmolive India Limited	AGM	Shareholder	Appoint Chandrasekar Meenakshi Sundaram (DIN : 07667965) as Whole- Time Director	For	For	Chandrasekar Meenakshi Sundaram is Executive Vice-President – Sales & Customer Development. His appointment is in line with all statutory requirements.
3-Aug-17	Colgate Palmolive India Limited	AGM	Management	Appoint Chandrasekar Meenakshi Sundaram (DIN : 07667965) as Whole- Time Director for a period of five years from 2 January 2017 and fix his remuneration as minimum remuneration		For	The company proposes to appoint Chandrasekar Meenakshi Sundaram as Whole-time Director of the company with proposed maximum remuneration of ₹ 77.6 mn. The proposed remuneration is commensurate with the size and complexity of the business and is in line with the peers.
3-Aug-17	Colgate Palmolive India Limited	AGM	Management	Approve commission of upto 1% of net profits for independent directors upto ₹ 0.1 mn each for a period of three years from 1 April 2016	For	For	The company proposes to increase the individual cap from the earlier approved \mathbf{E} 0.5 mn to \mathbf{E} 1.0 mn, upto 1% of net profits. The proposed remuneration is comparable to peers.
3-Aug-17	Colgate Palmolive India Limited	AGM	Management	Keep the register of members and other documents at the office of the Registrar and Transfer Agent	For	For	At the FY16 AGM, the company sought shareholder approval to keep the register of members and other documents at the office of Link Intime Private Limited in Mumbai. Link Intime Private Limited has shifted its registered office in Mumbai from Bhandup to Vikhroli. The company seeks shareholder approval to keep the registers and other documents at the new location in Mumbai. The documents will be maintained within the same city where the registered office is located; we believe that this will not inconvenience shareholders.
3-Aug-17	Titan Company Limited	AGM	Management	Adoption of standalone and consolidated financial statements for the year ended 31 March 2017	For	For	Approved as part of routine business activities.
3-Aug-17	Titan Company Limited	AGM	Management	Approve dividend of ₹ 2.60 per equity share of face value ₹ 1 each	For	For	The company proposes final dividend of ₹ 2.6 per equity share, an increase from ₹ 2.2 per share paid in the previous year. The total dividend is ₹ 2.8 bn. The dividend payout ratio is 36.5% v/s 33.3% in FY16.

DSP BLACKROCK

Meeting Date	Company Name	Type of meetings (AGM/EGM)	Proposal by Management or Shareholder	Proposal's description	Investee company's Management Recommendation	Vote (For/ Against/ Abstain)	Reason supporting the vote decision
3-Aug-17	Titan Company Limited	AGM	Management	Reappoint Harish Bhat as Non-Executive Non-Independent Director	For	For	Harish Bhat (DIN 00478198) is the former CEO of Tata Global Beverages. His reappointment is in line with all statutory requirements.
3-Aug-17	Titan Company	AGM	Management	Appoint BSR & Co as statutory auditors	For	For	BSR & Co will replace Deloitte Haskins & Sells as statutory auditors. Their
3-Aug-17	Limited Titan Company Limited	AGM	Shareholder	for five years and fix their remuneration Appoint Atulya Misra as Non-Executive Non-Independent Director	For	For	appointment is in line with all the statutory requirements. Atulya Misra (DIN 02210369) is IAS officer and the nominee of TIDCO. His appointment is in line with all statutory requirements.
3-Aug-17	Titan Company Limited	AGM	Management	Authorize the board to appoint branch auditors	For	For	The company seeks approval to authorize the Board of Directors to appoint branch auditors in consultation with the company's auditors – these auditors will audit the branches outside India.
3-Aug-17	Cummins India Limited	AGM	Management	Adoption of standalone financial statements for the year ended 31 March 2017	For	For	Approved as part of routine business activities.
3-Aug-17	Cummins India Limited	AGM	Management	Adoption of consolidated financial statements for the year ended 31 March 2017	For	For	Approved as part of routine business activities.
3-Aug-17	Cummins India Limited	AGM	Management	Ratify interim dividend of ₹ 5.0 and declare final dividend of ₹ 9.0 per share	For	For	In addition to interim dividend of ₹ 5.0 per share, Cummins India Ltd. Proposes to pay final dividend of ₹ 9.0 per share (FV ₹ 2.0). The total dividend for the year is ₹ 14.0 per share (unchanged from FY16) and the pay-out ratio is ~64.0%.
3-Aug-17	Cummins India Limited	AGM	Management	Reappoint Suzanne Wells (DIN: 06954891), as director liable to retire by rotation	For	For	Her appointment is in line with all statutory requirements.
3-Aug-17	Cummins India Limited	AGM	Management	Ratify the appointment of S R B C & Co LLP as auditors for one year	For	For	Cummins India replaced Price Waterhouse & Co (tenure of 14 years) with S R B C & Co LLP (of the Ernst & Young Group) in the AGM of FY16. The appointment was for five years. The ratification is in line with our Voting Policy and provision of Section 139 of the Companies Act 2013.
3-Aug-17	Cummins India Limited	AGM	Management	Appoint Norbert Nusterer (DIN: 07640359) as director liable to retire by rotation	For	For	Norbert Nusterer is Vice President – Cummins Inc., USA and President of the Power Systems business. He is being appointed as nominee of the parent company. His appointment is in line with all statutory requirements.
3-Aug-17	Cummins India Limited	AGM	Management	Ratify payment of remuneration to cost auditors, Ajay Joshi and Associates for FY18	For	For	Remuneration of ₹ 0.95 mn to be paid to the cost auditor, Ajay Joshi and Associates, Cost Accountants, in FY18 is reasonable compared to the size and scale of operations.
3-Aug-17	Cummins India Limited	AGM	Management	Approve related party transactions entered into with Cummins Limited, UK for FY18 upto a limit of ₹ 12.0 bn	For	For	Cummins India proposes to sell internal combustion engines, their parts and accessories amounting to ₹ 12.0 bn to Cummins Ltd, UK. The proposed transaction is ~22% of total income and 33% of the networth of Cummins India for FY17. We note that the company has sold goods (including engines and related accessories) of around ₹ 5.8 bn and ₹ 6.1 bn to Cummins Ltd, UK in FY16 and FY17 respectively. As the transaction is over 20% of networth of the company, the company needs to take shareholders' approval in order to ensure compliance with Regulation 23 of SEBI's (LODR) Regulations 2015. The transactions are in the ordinary course of business and will be at arm's length.
3-Aug-17	Cummins India Limited	AGM	Management	Approve related party transactions entered into with Tata Cummins Pvt Ltd for FY18 upto a limit of ₹ 12.5 bn	For	For	Cummins India proposes to purchase of B and L series internal combustion engines, parts and accessories amounting to ₹ 12.5 bn from Tata Cummins Pvt. Ltd on arm's length basis. The proposed transaction is ~23% of total income and 33% of networth of Cummins India for FY17. We note that the company had purchases from TCPL of around ₹ 5.7 bn and ₹ 7.8 bn in FY16 and FY17 respectively. As the transaction is over 20% of networth of the company, the company needs to take shareholders' approval in order to ensure compliance with Regulation 23 of SEBI's (LODR) Regulations 2015. The transactions are in the ordinary course of business and will be at arm's length.
3-Aug-17	Cummins India Limited	AGM	Management	To approve payment of commission to payment of commission to the independent non-executive directors from 1 April 2018		For	Cummins India seeks shareholders' approval to extend payment of commission from 1 April 2018, of upto 1% of net profits. This seems reasonable.
3-Aug-17	Kirloskar Ferrous Industries Limited	AGM	Management	Adoption of financial statements for the year ended 31 March 2017	For	For	Approved as a part of routine business activity.
3-Aug-17	Kirloskar Ferrous Industries Limited	AGM	Management	Declare final dividend of ₹ 1.75 per equity share (face value ₹ 5.0)	For	For	The company has proposed a final dividend of ₹ 1.75 per equity share of face value ₹ 5.0 for the year ended 31 March 2017. In FY16, the total dividend was ₹ 1.25 per equity share. The total dividend outflow including dividend tax for FY17 is ₹ 289.2 mn. The dividend payout ratio is 32%.
3-Aug-17	Kirloskar Ferrous Industries Limited	AGM	Management	Reappoint Atul Kirloskar as Non-Executive Non-Independent Director	For	For	Atul Kirloskar, 61, is part of the promoter family and Chairperson, Kirloskar Ferrous Industries Limited. He retires by rotation and his reappointment is in line with statutory requirements.
3-Aug-17	Kirloskar Ferrous Industries Limited	AGM	Management	Ratify Kirtane & Pandit LLP as statutory auditors for one year	For	For	Their ratification is in line with the requirements of Section 139 of the Companies Act 2013.
3-Aug-17	Kirloskar Ferrous Industries Limited	AGM	Management	Approve remuneration of ₹ 300,000 payable to Parkhi Limaye and Co as cost auditors for FY18	For	For	The total remuneration proposed to be paid to the cost auditors in FY18 is reasonable compared to the size and scale of operations.
3-Aug-17	Kirloskar Ferrous Industries Limited	AGM	Shareholder	Appoint Y S Bhave as Independent Director for five years	For	For	Y S Bhave, 67, is the Former Secretary to the Government of India, Ministry of Consumer Affairs. His appointment as independent director for five years is in line with statutory requirements.

•

Meeting Date	Company Name	Type of meetings (AGM/EGM)	Proposal by Management or Shareholder	Proposal's description	Investee company's Management Recommendation	Vote (For/ Against/ Abstain)	Reason supporting the vote decision
3-Aug-17	Kirloskar Ferrous Industries Limited	AGM	Management	Fix remuneration for non-executive directors at an amount not exceeding 1% of net profits starting 1 April 2017	For	For	The commission paid to non-executive directors for the year ended 31 March 2017 is ₹ 7.3 mn which is ~0.8% of the net profits of ₹ 905.7 mn, comparable to peers. As a good governance practice, we expect companies to fix the absolute amount of commission payable to non-executive directors.
3-Aug-17	Kirloskar Ferrous Industries Limited	AGM	Management	Approve 'KFIL Employee Stock Option Scheme 2017' (KFIL ESOP 2017) comprising of 2.5 mn stock options	For	For	At a 40% discount to the current market price of ₹ 102.45 per equity share, the exercise price will be ₹ 61.47 per option. The annual cost to the company over the vesting period of four years will be 2.8% of FY17 net profit. While we do not favour stock options issued at a discount to market price, the cost of the scheme is relatively low compared to profits.
3-Aug-17	Kirloskar Ferrous Industries Limited	AGM	Management	Appoint Ms. Gauri Kirloskar as Senior General Manager with effect from 1 September 2017 and fix her remuneration	For	For	Ms. Gauri Kirloskar, 34, is the daughter of Atul Kirloskar, Chairperson. She will be appointed as Senior General Manager with effect from 1 September 2017. She will be involved in business strategy and her estimated annual remuneration of $₹$ 3.5 mn is commensurate with her experience and expertise.
4-Aug-17	Arvind Limited	AGM	Management	Adoption of financial statements for the year ended 31 March 2017	For	For	Approved as a part of routine business activity.
4-Aug-17	Arvind Limited	AGM	Management	Declare final dividend of ₹ 2.4/- per equity share (face value ₹ 10.0) for FY17	For	For	Dividend for FY17 is ₹ 2.4/-, which is same as paid in the previous year. The total dividend outflow (including dividend tax for FY17) is ₹ 0.7 bn, while the dividend payout ratio is 27.6%.
4-Aug-17	Arvind Limited	AGM	Management	Reappoint Jayesh Shah (DIN: 00008349) as an Executive Director	For	For	Jayesh Shah, 57, is currently designated as CFO and has been on the board of Arvind for past 15 years. His reappointment meets all statutory requirements.
4-Aug-17	Arvind Limited	AGM	Management	Appoint Deloitte Haskins & Sells LLP as statutory auditors for a period of five years and fix their remuneration	For	For	Deloitte Haskins & Sells LLP's appointment is in line with the requirements of Section 139 of the Companies Act 2013.
4-Aug-17	Arvind Limited	AGM	Management	Approve remuneration of ₹ 0.38 mn for Kiran J. Mehta & Co. as cost auditors for FY18	For	For	The total remuneration proposed is reasonable compared to the size and scale of the company's operations.
4-Aug-17	Arvind Limited	AGM	Management	Reappoint Punit Lalbhai (DIN: 05125502) as an Executive Director for five years w.e.f. 1 August 2017 and fix his remuneration	For	For	Punit Lalbhai, 35, is son of Sanjay Lalbhia, the promoter. He was appointed as the Executive Director in FY12 AGM for five years. He is a graduate in science from University of California and an M. B. A. From INSEAD, France. His proposed remuneration of ₹ 34.3 mn for FY18 is in line with peers and commensurate with the size and complexity of the business. As a good practice, companies must consider setting a cap in absolute amounts on commission and the overall remuneration payable to executive directors.
4-Aug-17	Arvind Limited	AGM	Management	Reappoint Kulin Lalbhai (DIN: 05206878) as an Executive Director for five years w.e.f. 1 August 2017 and fix his remuneration	For	For	Kulin Lalbhai, 32, is son of Sanjay Lalbhia, the promoter. He was appointed as the Executive Director in FY12 AGM for five years. He is a graduate in science from Stanford University and an M. B. A. From Harvard Business School, USA. His proposed remuneration of ₹ 34.3 mn for FY18 is in line with peers and commensurate with the size and complexity of the business. As a good practice, companies must consider setting a cap in absolute amounts on commission and the overall remuneration payable to executive directors.
4-Aug-17	Arvind Limited	AGM	Management	Issuance of Non-Convertible Debentures (NCDs) on a private placement basis upto ₹ 5.0 bn	For	For	The NCDs will be issued within the overall borrowing limit.
4-Aug-17	Ipca Laboratories Limited	AGM	Management	 a. Adoption of standalone financial statements for the year ended 31 March 2017; b. Adoption of consolidated financial statements for the year ended 31 March 2017 		For	Regular business activity.
4-Aug-17	Ipca Laboratories Limited	AGM	Management	Declare final dividend of ₹ 1.0 per share (FV ₹ 2.0)	For	For	The total dividend outflow including dividend tax for FY17 is ₹ 151.9 mn. The dividend payout ratio for FY17 is 8.1%.
4-Aug-17	Ipca Laboratories Limited	AGM	Management	Reappoint Prashant Godha (DIN: 00012759) as a Whole-time Director	For	For	Prashant Godha, 43, is part of the promoter group. He retires by rotation and his reappointment is in line with the statutory requirements.
4-Aug-17	Ipca Laboratories Limited	AGM	Management	Reappoint Premchand Godha (DIN: 00012691) as Managing Director	For	For	Premchand Godha, 70, is Chairperson and Managing Director/CEO. He retires by rotation and his reappointment is in line with the statutory requirements.
4-Aug-17	Ipca Laboratories Limited	AGM	Management	Appoint M/s. G. M. Kapadia & Co. as statutory auditors for five years and fix their remuneration	For	For	G. M. Kapadia & Co. 's appointment is in line with our Voting Guidelines on Auditor (Re)appointments and with the requirements of Section 139 of the Companies Act 2013.
4-Aug-17	Ipca Laboratories Limited	AGM	Management	Ratify remuneration of ₹ 550,000 for M/s. ABK & Associates, as cost auditor for FY18	For	For	The proposed remuneration is reasonable compared to the size and scale of operations.
4-Aug-17	Mahindra & Mahindra Limited	AGM	Management	Adoption of financial statements for the year ended 31 March 2017		For	Regular Business Activity.
4-Aug-17	Mahindra & Mahindra Limited	AGM	Management	Declare final dividend of ₹ 13.0/- per equity share (face value ₹ 5.0) for FY17	For	For	Dividend for FY17 is ₹ 13.0/-, while it paid a dividend of ₹ 12.0/- in the previous year. The total dividend outflow (including dividend tax for FY17) is ₹ 9.3 bn, while the dividend payout ratio is 23.5%.
4-Aug-17	Mahindra & Mahindra Limited	AGM	Management	Reappoint Dr. Pawan Goenka (DIN: 00254502) as an Executive Director	For	For	Pawan Goenka, 62, has been associated with M&M for the past 24 years. His reappointment meets all statutory requirements.
4-Aug-17	Mahindra & Mahindra Limited	AGM	Management	Appoint BSR & Co. LLP as statutory auditors for a period of five years and fix their remuneration		For	BSR & Co. LLP's appointment is in line with our Voting Guidelines on Auditor (Re)appointments and with the requirements of Section 139 of the Companies Act 2013. We appreciate the detailed disclosures on the profile and experience of BSR & Co. LLP and the audit partner made by the company.
4-Aug-17	Mahindra & Mahindra Limited	AGM	Management	Approve remuneration of ₹ 0.75 mn for DC Dave & Co. as cost auditors for FY18	For	For	The total remuneration proposed is reasonable compared to the size and scale of the company's operations.

Meeting Date	Company Name	Type of meetings (AGM/EGM)	Proposal by Management or Shareholder	Proposal's description	Investee company's Management Recommendation	Vote (For/ Against/ Abstain)	Reason supporting the vote decision
4-Aug-17	Mahindra & Mahindra Limited	AGM	Shareholder	Appoint TN Manoharan (DIN: 01186248) as an Independent Director for five years, w.e.f. 11 November 2016	For	For	TN Manoharan, 61, is a Chartered Accountant, a graduate and post graduate in commerce. He has served on various committees of IRDA, RBI, SEBI, CAG and CBDT. He also serves on board of Tech Mahindra and Canara Bank. His appointment as an independent director meets all the statutory requirements. TN Manoharan, 61, is a Chartered Accountant, a graduate and post graduate in commerce. He has served on various committees of IRDA, RBI, SEBI, CAG and CBDT. He also serves on board of Tech Mahindra and Canara Bank. His appointment as an independent director meets all the statutory requirements.
4-Aug-17	Mahindra & Mahindra Limited	AGM	Management	Reappoint Anand Mahindra (DIN: 00004695) as the Executive Chairperson for five years, w.e.f. 12 November 2016	For	For	Anand Mahindra, 62, is part of the promoter family. He has been on the board of M&M for past 28 years and was last reappointed FY12 AGM for a period of five years. The proposed remuneration is likely to range between ₹ 85 mn and ₹ 110 mn, which is commensurate with the size and complexity of the business, and comparable to peers.
4-Aug-17	Mahindra & Mahindra Limited	AGM	Management	Reappoint Dr. Pawan Goenka (DIN: 00254502) as the Managing Director for four years, w.e.f. 12 November 2016	For	For	Dr. Pawan Goenka, 62, joined M&M in 1993 as General Manager (R&D). He was appointed as an Executive Director for five years in FY14 AGM. The proposed remuneration is likely to range between ₹ 120 mn and ₹ 150 mn (including fair value of ESOPs), which is commensurate with the size and complexity of his responsibilities, and comparable to peers.
4-Aug-17	Mahindra & Mahindra Limited	AGM	Management	Issuance of Non-Convertible Debentures (NCDs) and/or Commercial Paper on a private placement basis upto ₹ 50.0 bn	For	For	The NCDs and / or CPs will be issued within the overall borrowing limit, at an interest rate not exceeding 10% p. A.
4-Aug-17	Majesco Limited	AGM	Management	a. Adoption of standalone financial statements for the year ended 31 March 2017, b. Adoption of consolidated financial statements for the year ended 31 March 2017	For	For	Approved as part of routine business activities.
4-Aug-17	Majesco Limited	AGM	Management	Reappoint Radhakrishnan Sundar (DIN: 00533952) as an Executive Director	For	For	Radhakrishnan Sundar is the Co-Founder of Mastek. He was appointed as an Executive Director for three years in June 2015. His reappointment meets all statutory requirements.
4-Aug-17	Majesco Limited	AGM	Management	Ratify appointment of Varma & Varma as statutory auditors for FY18 and fix their remuneration	For	For	The ratification of Varma & Varma's appointment is in line with the requirements of Section 139 of the Companies Act 2013.
4-Aug-17	Majesco Limited	AGM	Management	Reappoint Farid Kazani (DIN: 06914620) as the Managing Director for three years, w.e.f. 4 July 2017	For	For	Farid Kazani has over 25 years of experience in Corporate Finance. He was the Director - Finance and CFO in Mastek since 2009 till May 2015. He was appointed as the Managing Director for three years, w.e.f. 1 June 2015. Majesco proposes to reappoint him for another three years. His proposed remuneration of ₹ 15.8 mn for FY18 is in line with peers and commensurate with the size and complexity of the business.
4-Aug-17	The Ramco Cements Limited	AGM	Management	Adoption of standalone and consolidated financial statements for the year ended 31 March 2017	For	For	Regular business activity.
4-Aug-17	The Ramco Cements Limited	AGM	Management	Declare final dividend of ₹ 3.0 per equity share (face value ₹ 1.0)	For	For	The company has proposed a final dividend of ₹ 3.0 per equity share of face value ₹ 1.0 for the year ended 31 March 2017. The total dividend outflow including dividend tax for FY17 is ₹ 0.9 bn. The dividend payout ratio is 13.2%.
4-Aug-17	The Ramco Cements Limited	AGM	Management	Reappoint PR Venketrama Raja as Non- Executive Non-Independent Director	For	For	PR Venketrama Raja, 58, is part of the promoter family and the Chairperson and Managing Director with effect from 4 June 2017, subject to shareholder approval. Previously, he was a non-executive director on the board. He retires by rotation and his reappointment is in line with statutory requirements.
4-Aug-17	The Ramco Cements Limited	AGM	Management	Appoint Ramakrishna Raja and Co and SRSV & Associates as statutory auditors for five years and fix their remuneration	For	For	Their appointment is in line with our Voting Guidelines on Auditor (Re) appointments and with the requirements of Section 139 of the Companies Act 2013. We believe the company could have avoided clubbing the appointments of two audit firms to allow shareholders to vote on each of them separately. We recommend that a brief profile of the statutory audit firm and its partner and their relevant experience be provided at the time of appointment and reappointment.
4-Aug-17	The Ramco Cements Limited	AGM	Management	Appoint PR Venketrama Raja as Chairperson and Managing Director for five years with effect from 4 June 2017 and fix his remuneration	For	For	We expect the remuneration to be within the limits prescribed by The Companies Act. We expect the company to cap the absolute amount of commission payable.
4-Aug-17	The Ramco Cements Limited	AGM	Management	Approve private placement of non- convertible debentures of up to ₹ 5 bn	For	For	The NCDs which are proposed to be issued will be within the overall borrowing limits of ₹ 50 bn.
4-Aug-17	The Ramco Cements Limited	AGM	Management	Ratify remuneration of ₹ 400,000 payable to Geeyes & Co as cost auditors for FY18	For	For	The total remuneration proposed to be paid to the cost auditors in FY18 is reasonable compared to the size and scale of operations.
5-Aug-17	Satin Creditcare Network Limited	EGM	Management	To raise ₹ 350 mn by issuing 1.23 mn 0.01% Optionally Convertible Redeemable Preference Shares (OCRPS), on a preferential basis to Capital First Ltd	For	For	This is a strategic investment by Capital First, which will result in it holding 3% equity should it decide to convert the preference shares to equity. Satin Creditcare, on the other hand, be able to monetize its distribution channels by providing access to Capital First's products. The capital infusion is in the long- term interest of the company.
5-Aug-17	Sun Pharma Advanced Research Company Limited	AGM	Management	Adoption of financial statements for the year ended 31 March 2017	For	For	Regular business activity.
5-Aug-17	Sun Pharma Advanced Research Company Limited	AGM	Management	Reappoint Dr. T. Rajamannar (DIN: 01415412) as a Non-Executive Non- Independent Director	For	For	He retires by rotation and his reappointment is in line with all the statutory requirements.

Meeting Date	Company Name	Type of meetings (AGM/EGM)	Proposal by Management or Shareholder	Proposal's description	Investee company's Management Recommendation	Vote (For/ Against/ Abstain)	Reason supporting the vote decision
5-Aug-17	Sun Pharma Advanced Research Company Limited	AGM	Management	Appoint S R B C & Co. LLP as statutory auditors for a period of five years and fix their remuneration	For	For	Their appointment is in line with our Voting Guidelines on Auditor (Re) Appointments and with the requirements of Section 139 of the Companies Act 2013.
5-Aug-17	Sun Pharma Advanced Research Company Limited	AGM	Shareholder	Appoint Dr. Ferzaan Engineer (DIN: 00025758) as an Independent Director for a period of three years	For	For	Ferzaan Engineer is co-founder and Jt. Chairperson of Medwell Ventures Private Limited. His appointment is in line with all the statutory requirements.
5-Aug-17	Sun Pharma Advanced Research Company Limited	AGM	Shareholder	Appoint Mark Simon (DIN: 07807378) as an Independent Director for a period of three years	For	For	Mark Simon is co-founder of Torreya Partners, leading the biotech advisory team. He has over 30 years of experience advising life sciences companies. His appointment is in line with all the statutory requirements.
5-Aug-17	Sun Pharma Advanced Research Company Limited	AGM	Management	Enter into Shared Services Agreement with Sun Pharmaceutical Industries Inc., USA	For	For	In order to manage the company's affairs in USA, SPARC proposes to enter into a Shared Services Agreement with Sun Pharmaceutical Industries Inc., USA (SPII). Certain employees of SPII will provide services involving various research and development activities and other support services to SPARC, for which SPARC will reimburse SPII employee costs based on the man hours spent. All the transactions will be at arms-length. The company will approach shareholders for their re-approval/ratification for the transactions after a period of five years.
5-Aug-17	Sun Pharma Advanced Research Company Limited	AGM	Management	Enter into Master Support Services Agreement with Sun Pharmaceutical Industries Inc., USA	For	For	In order to facilitate easier execution of its research related activities, the company proposes to enter into a Master Support Service Agreement with Sun Pharmaceutical Industries Inc., USA. The companies have agreed to provide a certain range of research and development activities and other support services to each other in their ordinary course of business, based on their requirements from time to time. All the transactions will be at arms-length. The company will approach shareholders for their re-approval/ratification for the transactions after a period of five years.
5-Aug-17	Sun Pharma Advanced Research Company Limited	AGM	Management	Buy office premises, measuring 74,300 sq. mt., in plot No. 5, Savli Industrial Estate, Taluka Savli, District Vadodara, Gujarat, for a lump sum consideration of ₹ 300.0 mn from Sun Pharmaceutical Industries Limited (SPIL)	For	For	SPARC intends to shift and expand its research and development facilities, for which it will require larger premises. Consequently, the company will purchase an industrial plot of ~74,300 square meters in Taluka Savli, which is at a distance of over 20 km from its current Tandajja premises. The board has concluded that the transaction is at arms-length. The consideration of ₹ 300.0 mn, determined by an independent valuer, reflects a price of ₹ 4038.0 per square meter, which is in line with market trends in the locality.
5-Aug-17	Sun Pharma Advanced Research Company Limited	AGM	Management	Sell 14,500 sq. meters of premises at Sun Pharma Advanced Research Centre (SPARC), Tandalja, District Vadodara, Gujarat, for a total consideration of ₹ 600.0 mn to Sun Pharmaceutical Industries Limited (SPIL)	For	For	The company intends to shift its existing research and development facilities, to Taluka Savli. The premises is co-owned by SPIL (listed). It proposes to sell its Tandalja premises measuring $-14,500$ square meters, to SPIL. The board has concluded that the transaction is at arms-length. The consideration of $₹$ 600.0 mm, determined by an independent valuer, reflects a price of $₹$ 41,380.0 per square meter.
7-Aug-17	Eveready Industries India Limited	AGM	Management	 Adoption of standalone financial statements for the year ended 31 March 2017; b. Adoption of consolidated financial statements for the year ended 31 March 2017 	For	For	Approved as a part of routine business activity.
7-Aug-17	Eveready Industries India Limited	AGM	Management	Reappoint Brij Mohan Khaitan as a Non- Executive, Non-Independent Director	For	For	Brij Mohan Khaitan is the Promoter Chairperson. He retires by rotation and his reappointment is in line with all statutory requirements.
7-Aug-17	Eveready Industries India Limited	AGM	Management	Appoint Price Waterhouse & Co Chartered Accountants LLP as statutory auditors for a period of five years and to fix their remuneration	For	For	Price Waterhouse & Co Chartered Accountants LLP's appointment as statutory auditors is in line with the requirements of Section 139 of the Companies Act 2013.
7-Aug-17	Eveready Industries India Limited	AGM	Shareholder	Appoint Ajay Kaul (DIN: 00062135) as an Independent Director for a period of five years from 30 May 2017	For	For	Ajay Kaul is the former CEO, Jubilant Foodworks Limited. He has 26 years of experience. His appointment is in line with all the statutory requirements.
7-Aug-17	Eveready Industries India Limited	AGM	Management	Reappoint Amritanshu Khaitan as MD for a period of five years from 5 May 2017 and fix his remuneration	For	For	Amritanshu Khaitan is the Promoter MD. His proposed estimated remuneration of ₹ 40.7 mn is commensurate with the size and complexities of his responsibilities. His FY17 remuneration was 77.33x the median employee remuneration.
7-Aug-17	Eveready Industries India Limited	AGM	Management	Reappoint Suvamoy Saha as Whole-Time Director for a period of five years from 22 March 2017 and fix his remuneration	For	For	Suvamoy Saha is the Whole-Time Director & CFO. His proposed remuneration estimated at ₹ 29.3 mn is commensurate with the size and complexities of his responsibilities. His FY17 remuneration was 64.17x the median employee remuneration.
7-Aug-17	Eveready Industries India Limited	AGM	Management	Ratify remuneration of ₹ 350,000 (plus service tax and out of pocket expenses) for Mani & Co., as cost auditors for FY18	For	For	The total remuneration proposed to be paid to the cost auditors in FY18 is reasonable compared to the size and scale of the company's operations.
7-Aug-17	Eveready Industries India Limited	AGM	Management	Keep the register of members and other documents at the office of the Registrar and Transfer Agent, which has shifted but remains within Kolkata	For	For	The documents will be maintained within the same city where the registered office is located; we believe that this will not inconvenience shareholders.
7-Aug-17	Britannia Industries Limited	AGM	Management	Adoption of financial statements for the year ended 31 March 2017	For	For	Approved as part of routine business activities.

Meeting Date	Company Name	Type of meetings (AGM/EGM)	Proposal by Management or Shareholder	Proposal's description	Investee company's Management Recommendation	Vote (For/ Against/ Abstain)	Reason supporting the vote decision
7-Aug-17	Britannia Industries Limited	AGM	Management	Declare final dividend of ₹ 22.0 per share (FV ₹ 2.0)	For	For	The company proposes to pay a final dividend of ₹ 22.0 per share of face value ₹ 2.0 for the year ended 31 March 2017. The total dividend payout (including dividend distribution tax) for FY17 aggregates to ₹ 3.2 bn. The payout ratio for FY17 is 37.7%.
7-Aug-17	Britannia Industries Limited	AGM	Management	Reappoint AK Hirjee as a Non- Executive, Non-Independent Director	For	For	AK Hirjee is part of the promoter group. He is the Vice Chairperson of Bombay Burmah Trading Corp Ltd. He retires by rotation and his reappointment is in line with all statutory requirements.
7-Aug-17	Britannia Industries Limited	AGM	Management	Ratify BSR & Co LLP as statutory auditors for FY18	For	For	BSR & Co LLP have been auditing the company's financial statements for the past seven years (since FY11). BSR & Co LLP were reappointed for a period of 5 years in the company's FY14 AGM. BSR & Co LLP's ratification as statutory auditors is in line with the requirements of Section 139 of the Companies Act 2013.
7-Aug-17	Limited	AGM	Shareholder	Appoint Dr. Ajay Shah (DIN:01141239) as an Independent Director for a period of five years from 13 February 2017		For	Dr. Ajay Shah is a professor at National Institute of Public Finance and Policy, New Delhi. He was appointed as an Additional Director from 13 February 2017. His appointment is in line with all the statutory requirements.
7-Aug-17	Britannia Industries Limited	AGM	Shareholder	Appoint Dr. Yashwantrao Thorat (DIN: 02652734) as an Independent Director for a term of five years from 13 February 2017	For	For	Dr. Yashwantrao Thorat is the former Chairperson, NABARD. He was appointed as an Additional Director from 13 February 2017. His appointment is in line with all the statutory requirements.
7-Aug-17	/	Postal Ballot	Management	Shift the registered office from the National Capital Territory (NCT) of Delhi to the state of West Bengal	For	For	Somany Ceramics intends to enlarge business operations and explore new markets. To achieve this, the company believes shifting the registered office to West Bengal is important, as it will allow it to run and administer day to day operations more economically, and enable better coordination with clients. We approve the same.
7-Aug-17	Amara Raja Batteries Limited	AGM	Management	Adoption of financial statements for the year ended 31 March 2017	For	For	Regular business activity.
7-Aug-17	Amara Raja Batteries Limited	AGM	Management	Declare dividend of ₹ 4.25 per share (Face Value: ₹ 1)	For	For	The company proposes a final dividend of ₹ 4.25 per share. The total dividend outflow including dividend tax for the year is ₹ 0.9 bn. The dividend payout ratio for the year is 18.3%.
7-Aug-17	Amara Raja Batteries Limited	AGM	Management	Reappoint Raphael J Shemanski as a Non- Executive, Non-Independent Director	For	For	Raphael Shemanski is the Head of Johnson Controls power solutions global aftermarket business. He retires by rotation and his reappointment is in line with all statutory requirements.
7-Aug-17	Amara Raja Batteries Limited	AGM	Management	Ratify Brahmayya & Co. and Deloitte Haskins & Sells LLP as joint statutory auditors for FY18 at a remuneration of ₹7.0 mn	For	For	Brahmayya & Co. And Deloitte Haskins & Sells LLP were appointed as the joint statutory auditors at the 2015 AGM for a period of five years. Under the Companies Act 2013, auditor reappointment must be ratified annually. The ratification of Brahmayya & Co. And Deloitte Haskins & Sells LLP is in line with our Voting Policy on Auditor (Re)Appointments and with the requirements of Section 139 of the Companies Act 2013.
7-Aug-17	Amara Raja Batteries Limited	AGM	Shareholder	Appoint Trent Moore Nevill (DIN: 07699463) as a Non- Executive, Non- Independent Director	For	For	Trent Moore Nevill is the President of Johnson Controls - Asia Pacific. His appointment is in line with all the statutory requirements.
7-Aug-17	Amara Raja Batteries Limited	AGM	Management	Ratify remuneration of ₹ 350,000 (plus service tax and out of pocket expenses) for Sagar & Associates, as cost auditors for 2018	For	For	The board has approved the appointment of Sagar & Associates as cost auditors for the year ending 31 March 2018 on a total remuneration of ₹ 350,000 plus applicable service tax and out of pocket expenses. The total remuneration proposed to be paid to the cost auditors in FY18 is reasonable compared to the size and scale of the company's operations.
7-Aug-17	Amara Raja Batteries Limited		Management	Ratify and approve related party transactions with Mangal Industries Limited, aggregating ₹ 10.0 bn in each financial year		For	The Company sources quality components needed for the batteries from Mangal Industries Limited (MIL). At the FY15 AGM shareholders had approved transactions with MIL upto an amount of $\overline{\bf C}$ 6.0 m in any financial year commencing from FY16. The cumulative transactions with MIL in FY17 are $\overline{\bf C}$ 6.5 m. This is 12.1% of the FY17 consolidated turnover. The company seeks to ratify the additional transaction value of $\overline{\bf C}$ 0.5 m for FY17. Further, the company expects the transactions with MIL to reach $\overline{\bf C}$ 10.0 m per business projections. The company seeks shareholder approval for related party transactions MIL upto an amount of $\overline{\bf C}$ 10.0 bn in any financial year commencing from FY18. The company has clarified that the pricing of the components are competitive and are at an arm's length basis.
7-Aug-17	Amara Raja Batteries Limited	AGM	Management	Adopt a new set of Articles of Association in keeping with Companies Act 2013	For	Against	With the coming into force of the Companies Act, 2013, several provisions of the existing Articles of Association (AoA) of the Company require alteration or deletion. Accordingly, the Company has proposed to replace the entire existing AoA. The proposed changes to their AoA are available on their website. The revised AoA provides certain overriding powers to the promoters, which are susceptible to potential misuse and are prejudicial to the interest of minority shareholders. Two changes w.r.t. AoA a) AoA being changed to make Mr R Galla and J Galla as Chairman and Vice Chairman would give them absolute power on the board. b) As per one of the proposed changes, Whatever chairperson declares no proof in terms of (internal) voting would be required on the same. Both the above are susceptible to potential misuse and are prejudicial to the interest of minority shareholders.

Date	Vame	etings iM)	by ent or der	<u>s</u> 6	ipany's ient dation	gainst/ וו	borting cision
Meeting Date	Company Name	Type of meetings (AGM/EGM)	Proposal by Management or Shareholder	Proposal's description	Investee company's Management Recommendation	Vote (For/ Against/ Abstain)	Reason supporting the vote decision
8-Aug-17	Nilkamal Limited	AGM	Management	Adoption of standalone & consolidated financial statements for the year ended 31 March 2017	For	For	Approved as a part of routine business activity.
8-Aug-17	Nilkamal Limited	AGM	Management	Declare dividend of ₹ 7.0 on equity shares of face value ₹ 10	For	For	Nilkamal Ltd. Has paid an interim dividend of ₹ 4.0 per share and declared a final dividend of ₹ 7.0 per share, taking total dividend for FY17 to ₹ 11.0 per share. Total outflow on account of dividend will be ₹ 181.2 mn for the year and payout ratio is 14.6%.
8-Aug-17	Nilkamal Limited	AGM	Management	Reappoint Manish V. Parekh (DIN: 00037724) as director liable to retire by rotation	For	For	Manish Parekh is President and Executive Director (Furniture) and represents the promoter family. His reappointment as director liable to retire by rotation is in line with statutory requirements. Manish Parekh has attended 50% or 2/4 board meetings in FY17. He has attended 85% or 11/13 board meetings in the last three years.
8-Aug-17	Nilkamal Limited	AGM	Management	Ratify the appointment of BSR & Co. LLP as statutory auditors for FY18	For	For	Nilkamal Ltd. Had appointed BSR and Co. LLP as joint statutory auditors in the AGM of FY14 for four years along with Vora & Associates. Vora & Associates have been the company's auditor for the last 25 years and retire from their position in FY17. The KPMG audit network have been the company's auditors for four years (since FY13). The ratification of BSR and Co. LLP's appointment is in line with all statutory requirements.
8-Aug-17	Nilkamal Limited	AGM	Shareholder	Appoint K. Venkataramanan (DIN: 00001647) as Independent Director for three years till the AGM of 2020	For	For	K. Venkataramanan, 72, is an alumnus of IIT, Delhi. He was associated with L&T for over four decades, and was appointed as CEO and Managing Director in April 2012 and retired in September 2015. His appointment is in line with all statutory requirements.
8-Aug-17	Nilkamal Limited	AGM	Management	Ratify the remuneration to BF Modi & Associates, Cost Auditors, for FY18	For	For	Payment to cost auditors for FY18 aggregates ₹ 0.325 mn which is commensurate to the size of the company.
8-Aug-17	Nilkamal Limited	AGM	Management	Revise remuneration payable to Mihir Parekh - Associate Vice President, relative of director, for five years from 1 April 2017 to 31 March 2022	For	For	Mihir H. Parekh is son of Joint MD Hiten Parekh. He holds a B. E. (Hons) Engineering Business Management from the University of Warwick and MSc Management degree from the London Business School. He joined Nilkamal in June 2015 and looks after the expansion in new product line. Nilkamal proposes a basic pay ranging from ₹ 0.9 mn to ₹ 2.1 mn over the five-year period. In addition, he will be paid HRA, provident fund, other perquisites and allowances as per the company's policy, which have not been disclosed. Nilkamal has also not disclosed his past remuneration for us to estimate his proposed pay nor have they disclosed remuneration being paid to other AVPs in the Company. We expect the company to remain judicious in its remuneration payouts.
8-Aug-17	SRF Limited	AGM	Management	Adopt the standalone and consolidated financial statements for the year ended 31 March 2017	For	For	Approved as a part of routine business activity.
8-Aug-17	SRF Limited	AGM	Management	Reappoint Arun Bharat Ram (DIN 00694766) as director liable to retire by rotation	For	For	Arun Bharat Ram is the promoter and Executive Chairperson of SRF Limited. His reappointment is in line with all statutory requirements.
8-Aug-17	SRF Limited	AGM	Management	Ratify Deloitte Haskins & Sells as statutory auditors for FY18	For	For	Deloitte Haskins & Sells have been auditing the company's accounts for the past nine years. Prior to that, Thakur, Vaidyanath Aiyar & Co. Were the statutory auditors. The ratification is in line with the requirements of Section 139 of the Companies Act 2013.
8-Aug-17	SRF Limited	AGM	Shareholder	Appoint Pramod Gopaldas Gujarathi (DIN 00418958) as director liable to retire by rotation	For	For	Pramod Gopaldas Gujarathi is being appointed as Director (Safety & Environment) and Occupier of Factories. His appointment is in line with all statutory requirements.
8-Aug-17	SRF Limited	AGM	Management	Appoint Pramod Gopaldas Gujarathi as Director (Safety & Environment) and Occupier of factories for three years from 1 April 2017 and to fix his remuneration	For	For	Pramod Gujrathi's predecessor Ravichandra Kambhampaty was paid a remuneration of ₹ 1.7 mn in FY17. Assuming a 25% growth we estimate the proposed remuneration at ₹ 2.1 mn for FY18. We raise concerns over the quality of resolution presented, since there are no details available, except that the remuneration will be less than 5% of profits. While we believe such resolutions do not provide us sufficient information, we have used the company's past practices to arrive at a considered estimation of remuneration. We expect the company to remain judicious in its remuneration payouts.
8-Aug-17	SRF Limited	AGM	Management	Reappoint Arun Bharat Ram as Executive Chairman for five years effective 15 June 2017 and fix his remuneration	For	For	Arun Bharat Ram was paid a remuneration of ₹ 48.4 mn in FY17 and we estimate the proposed remuneration at ₹ 51.0 mn. We raise concerns over the quality of resolution presented, since there are no details available, except that the remuneration will be less than 5% of profits. While we believe such resolutions do not provide us sufficient information, we have used the company's past practices to arrive at a considered estimation of remuneration. We expect the company to remain judicious in its remuneration payouts, and the nomination and remuneration committee to provide greater clarity on the performance metrics used to base Arun Bharat Ram's overall remuneration.
8-Aug-17	SRF Limited	AGM	Management	Fix remuneration to cost auditors, H Tara & Co. and Sanjay Gupta & Associates, for FY18	For	For	Payment to cost auditors for FY18 aggregates ₹ 0.86 mn (excluding service tax and reimbursement of out-of-pocket expenses) which is commensurate to the size of the company.
8-Aug-17	SRF Limited	AGM	Management	Issue secured/unsecured redeemable non- convertible debentures up to ₹ 20.0 bn via private placement	For	For	The non-convertible debentures will be carved out of the approved borrowing limits. SRF's long term rating is CRISIL AA+/Stable and short-term rating is CRISIL A1+.

Meeting Date	Company Name	Type of meetings (AGM/EGM)	Proposal by Management or Shareholder	Proposal's description	Investee company's Management Recommendation	Vote (For/ Against/ Abstain)	Reason supporting the vote decision
8-Aug-17	Astral Poly Technik Limited	AGM	Management	 a. Adoption of standalone financial statements for the year ended 31 March 2017; b. Adoption of consolidated financial statements for the year ended 31 March 2017 	For	For	Approved as a part of routine business activity.
8-Aug-17	Astral Poly Technik Limited	AGM	Management	Confirm interim dividend of ₹ 0.2 per equity share (FV of ₹ 1.0)	For	For	The total dividend outflow including dividend tax on account of the interim dividend for FY17 is ₹ 28.8 mn.
8-Aug-17	Astral Poly Technik Limited	AGM	Management	Declare final dividend of ₹ 0.3 per equity share (FV of ₹ 1.0)	For	For	The company has proposed a final dividend of ₹ 0.3 per equity share of face value ₹ 1.0 for the year ended 31 March 2017, in addition to the interim dividend of ₹ 0.2 per share. The aggregate dividend outflow including dividend tax for FY17 is ₹ 72.0 mn (including interim and final dividends). The dividend payout ratio is 6.8%.
8-Aug-17	Astral Poly Technik Limited	AGM	Management	Reappoint Anil Kumar Jani (DIN: 07078868) as a Non-Executive Non- Independent Director retiring by rotation	For	For	His reappointment is in line with all the statutory requirements.
8-Aug-17	Astral Poly Technik Limited	AGM	Management	Appoint S R B C & Co. LLP as statutory auditors for a period of five years and fix their remuneration	For	For	Their appointment is in line with the requirements of Section 139 of the Companies Act 2013.
8-Aug-17	Astral Poly Technik Limited	AGM	Management	Reappoint Jagruti S. Engineer (DIN: 00067276) as a Whole-time Director for a period of three years with effect from 1 May 2017 and fix her remuneration	For	For	Astral proposes to reappoint Ms. Jagruti Engineer as its Whole-time Director for a period of 3 years with effect from 1 May 2017. She is heading the Administration and Human Resource department of the company. Her reappointment is in line with all statutory requirements. The proposed remuneration of ₹ 6.6 mn for FY18, is in line with peers and commensurate with the size and scale of operations. The remuneration structure does not have any variable pay component. We believe, as a board member, her pay must be aligned with the performance of the company.
8-Aug-17	Astral Poly Technik Limited	AGM	Management	Approve issuance of Non-Convertible Debentures of up to ₹ 2 bn	For	For	The proposed NCD issuance and existing borrowings will not exceed the borrowing limits of the company.
8-Aug-17	Astral Poly Technik Limited	AGM	Management	Ratify remuneration of ₹ 125,000 payable to V. H. Savalia & Associates as cost auditors for FY18	For	For	The proposed remuneration to be paid to the cost auditor in FY18 is reasonable compared to the size and scale of operations.
8-Aug-17	Eicher Motors Limited	AGM	Management	Adoption of financial statements for the year ended 31 March 2017	For	For	Regular business activity.
8-Aug-17	Eicher Motors Limited	AGM	Management	Declare final dividend of ₹ 100.0/- per equity share (face value ₹ 10.0) for FY17	For	For	Dividend for FY17 is ₹ 100.0/-, which is same as paid in the previous year. The total dividend outflow (including dividend tax for FY17) is ₹ 3.3 bn, while the dividend payout ratio is 21.0%.
8-Aug-17	Eicher Motors Limited	AGM	Management	Appoint SR Batliboi & Co. LLP as statutory auditors for a period of five years and fix their remuneration	For	For	SR Batliboi & Co. LLP's appointment is in line with our Voting Guidelines on Auditor (Re)appointments and with the requirements of Section 139 of the Companies Act 2013.
8-Aug-17	Eicher Motors Limited	AGM	Management	Approve remuneration for Siddhartha Lal, Managing Director for one year, w.e.f. from 1 May 2017	For	For	Siddhartha Lal, 44, belongs to the promoter group of the company. He has been on the board since 2006 and was re-appointed as managing director of the company with effect in the previous AGM for five years. As per the Eicher's remuneration policy, Siddhartha Lal's salary is revised each year. His proposed remuneration of ₹ 104.6 mn for FY18 is in line with peers and is commensurate with the size and complexity of the business.
8-Aug-17	Eicher Motors Limited	AGM	Management	Approve remuneration of ₹ 0.2 mn for V Kalyanaraman as cost auditors for FY18	For	For	The total remuneration proposed is reasonable compared to the size and scale of the company's operations.
8-Aug-17	Tata Steel Limited	AGM	Management	 a). Adoption of standalone financial statements for the year ended 31 March 2017b). Adoption of consolidated financial statements for the year ended 31 March 2017 		For	Approved as regular business activity.
8-Aug-17	Tata Steel Limited	AGM	Management	Declare dividend of ₹ 10 per equity share of face value of ₹ 10 each	For	For	We are fine with the dividend payout.
8-Aug-17	Tata Steel Limited	AGM	Management	Reappoint Dinesh Kumar Mehrotra as Non-Executive Non-Independent Director	For	For	Dinesh Kumar Mehrotra is the former Chairperson of Life Insurance Corporation of India. His reappointment is in line with all statutory requirements.
8-Aug-17	Tata Steel Limited	AGM	Management	Reappoint Koushik Chatterjee as Director	For	For	Koushik Chatterjee is in charge of Tata Steel's operations in Europe. We are fine with his appointment.
8-Aug-17	Tata Steel Limited	AGM	Management	Appoint Price Waterhouse & Co as statutory auditors for five years and fix their remuneration	For	For	Price Waterhouse & Co will replace Deloitte Haskins and Sells as statutory auditors. Their appointment is in line with all statutory requirements.
8-Aug-17	Tata Steel Limited	AGM	Shareholder	Appoint N Chandrasekaran as Director	For	For	N Chandrasekaran is the Chairperson of Tata Sons Limited – the holding company and former CEO and Managing Director of Tata Consultancy Services Limited. We are fine with his appointment.
8-Aug-17	Tata Steel Limited	AGM	Shareholder	Appoint Dr. Peter (Petrus) Blauwhoff as Independent Director for five years beginning 7 February 2017	For	For	Dr. Peter (Petrus) Blauwhoff is the former Chief Executive Officer of Deutsche Shell Holding GmbH. We are fine with his appointment.
8-Aug-17	Tata Steel Limited	AGM	Shareholder	Appoint Aman Mehta as Independent Director from 29 March 2017 to 21 August 2021	For	For	Aman Mehta is the former CEO of HSBC (Asia Pacific region). He is Independent Director of Tata Consultancy Services Ltd since May 2004. We are fine with his appointment.
8-Aug-17	Tata Steel Limited	AGM	Shareholder	Appoint Deepak Kapoor as Independent Director for five years beginning 1 April 2017	For	For	Deepak Kapoor is the former Chairperson of PwC India. His appointment is in line with all statutory requirements.

	1				,v		
Meeting Date	Company Name	Type of meetings (AGM/EGM)	Proposal by Management or Shareholder	Proposal's description	Investee company's Management Recommendation	Vote (For/ Against/ Abstain)	Reason supporting the vote decision
8-Aug-17	Tata Steel Limited	AGM	Management	Approve remuneration of ₹ 1.8 mn payable to Shome & Banerjee, cost auditors for FY18	For	For	The total remuneration proposed to be paid to the cost auditors is reasonable compared to the size and scale of operations.
8-Aug-17	Tata Steel Limited	AGM	Management	Issue Non-Convertible Debentures upto ₹ 100 bn on private placement basis	For	For	The proposed issuance will be carved out of the company's ₹ 700 bn borrowing limit, which was approved by shareholders in August 2014 postal ballot.
9-Aug-17	Triveni Turbine Limited	AGM	Management	Adoption of standalone and consolidated financial statements for the year ended 31 March 2017	For	For	Approved as part of routine business activities.
9-Aug-17	Triveni Turbine Limited	AGM	Management	Ratify interim dividend of ₹ 0.45 per equity share and declare final dividend of ₹ 0.75 per equity share (face value ₹ 10.0)	For	For	The company has proposed a final dividend of ₹ 0.75 per equity share of face value ₹ 10.0 for the year ended 31 March 2017. It has already paid an interim dividend of ₹ 0.45 per equity share. In FY16, the total dividend was ₹ 1.10 per equity share. The total dividend outflow including dividend tax for FY17 is ₹ 0.5 bn. The dividend payout ratio is 41.0%.
9-Aug-17	Triveni Turbine Limited	AGM	Management	Reappoint Tarun Sawhney as Non- Executive Non-Independent Director	For	For	Tarun Sawhney, 44, is part of the promoter family and Vice Chairperson and Managing Director, Triveni Engineering and Industries Limited. He retires by rotation and his reappointment is in line with the statutory requirements.
9-Aug-17	Triveni Turbine Limited	AGM	Management	Appoint Walker Chandiok & Co LLP as statutory auditors for five years and fix their remuneration	For	For	Their appointment is in line with our Voting Guidelines on Auditor (Re) appointments and with the requirements of Section 139 of the Companies Act 2013.
9-Aug-17	Triveni Turbine Limited	AGM	Management	Ratify remuneration of ₹ 80,000 payable to JH & Associates as cost auditors for FY18	For	For	The total remuneration proposed to be paid to the cost auditors in FY18 is reasonable compared to the size and scale of operations.
9-Aug-17	Triveni Turbine Limited	AGM	Shareholder	Appoint Dr. Santosh Pande as Independent Director for five years	For	For	Dr. Santosh Pande, 65, is part of the founding team of Nihilent Technologies Limited. His appointment as Independent Director for five years is in line with statutory requirements.
9-Aug-17	Century Textiles And Industries Limited	AGM	Management	Adoption of financial statements for the year ended 31 March 2017	For	Abstain	Passive, non-directional holding as part of arbitrage exposure.
9-Aug-17	Century Textiles And Industries Limited	AGM	Management	Approve final dividend of ₹ 5.50 per equity share of face value ₹ 10 each	For	Abstain	Passive, non-directional holding as part of arbitrage exposure.
9-Aug-17	Century Textiles And Industries Limited	AGM	Management	Reappoint Ms. Rajashree Birla as Non- Executive Non-Independent Director	For	Abstain	Passive, non-directional holding as part of arbitrage exposure.
9-Aug-17	Century Textiles And Industries Limited	AGM	Management	Ratify SRBC & Co as statutory auditors and fix their remuneration at ₹ 13 mn (excluding applicable taxes) for FY18	For	Abstain	Passive, non-directional holding as part of arbitrage exposure.
9-Aug-17	Century Textiles And Industries Limited	AGM	Management	Approve private placement of Non- Convertible Debentures within the overall borrowing limit of the company	For	Abstain	Passive, non-directional holding as part of arbitrage exposure.
9-Aug-17	Century Textiles And Industries Limited	AGM	Management	Approve remuneration of ₹ 548,000 payable to Nanabhoy and Co and M R Dhudhani & Co, cost auditors for FY18	For	Abstain	Passive, non-directional holding as part of arbitrage exposure.
9-Aug-17	Century Textiles And Industries Limited	AGM	Management	Pay upto 1% of net profit as commission to Non-Executive directors for five years beginning 1 April 2017	For	Abstain	Passive, non-directional holding as part of arbitrage exposure.
9-Aug-17	Century Textiles And Industries Limited	AGM	Management	Reclassify Ramavatar Makharia, Ravi Makharia and Ms. Laxmi Devi Makharia as public shareholders	For	Abstain	Passive, non-directional holding as part of arbitrage exposure.
9-Aug-17	Tata Chemicals Limited	AGM	Management	 Adoption of standalone financial statements for the year ended 31 March 2017; Adoption of consolidated financial statements for the year ended 31 March 2017 	For	Abstain	Passive, non-directional holding as part of arbitrage exposure.
9-Aug-17	Tata Chemicals Limited	AGM	Management	To declare final dividend of ₹ 11.0 per share of face value ₹ 10.0	For	Abstain	Passive, non-directional holding as part of arbitrage exposure.
9-Aug-17	Tata Chemicals Limited	AGM	Management	Appoint S Padmanabhan (DIN - 00306299) as Non-Executive Non- Independent Director	For	Abstain	Passive, non-directional holding as part of arbitrage exposure.
9-Aug-17	Tata Chemicals Limited	AGM	Management	Appoint B S R & Co LLP as statutory auditors for a period of five years and fix their remuneration	For	Abstain	Passive, non-directional holding as part of arbitrage exposure.
9-Aug-17	Tata Chemicals Limited	AGM	Management	Approve remuneration of ₹ 0.9 mn for D.C. Dave & Co and ₹ 0.12 for Ramanath lyer & Co as cost auditors for FY18	For	Abstain	Passive, non-directional holding as part of arbitrage exposure.
9-Aug-17	Adani Ports And Special Economic Zone Limited	AGM	Management	Adoption of financial statements for the year ended 31 March 2017	For	For	Approved as regular business activity.
9-Aug-17	Adani Ports And Special Economic Zone Limited	AGM	Management	Declare dividend of ₹ 1.3 per share (Face Value: ₹ 2)	For	For	We are fine with the dividend payout.
9-Aug-17	Adani Ports And Special Economic Zone Limited	AGM	Management	Declare dividend on preference shares	For	For	Approved as regular business activity.

Date	Vame	etings BM)	by ent or der	s'l no	וpany's הפור dation	gainst/ Ո	oorting
Meeting Date	Company Name	Type of meetings (AGM/EGM)	Proposal by Management or Shareholder	Proposal's description	Investee company's Management Recommendation	Vote (For/ Against/ Abstain)	Reason supporting the vote decision
9-Aug-17	Adani Ports And Special Economic Zone Limited	AGM	Management	Reappoint Rajesh S. Adani as a Non- Executive, Non-Independent Director	For	For	We are fine with his reappointment.
9-Aug-17	Adani Ports And Special Economic Zone Limited	AGM	Management	Appoint Deloitte Haskins & Sells LLP as statutory auditors for five years	For	For	Deloitte Haskins & Sells LLP's appointment as statutory auditors is in line with the requirements of Section 139 of the Companies Act 2013. We are fine with the same.
9-Aug-17	Adani Ports And Special Economic Zone Limited	AGM	Management	Reappoint Gautam Adani as MD for a period of five years from 1 July 2017 and fix his remuneration	For	For	We are fine with his reappointment and proposed remuneration.
9-Aug-17	Adani Ports And Special Economic Zone Limited	AGM	Shareholder	Appoint Karan Adani (DIN: 03088095) as an Executive Director	For	For	Karan Adani has been the CEO of the company since 1 January 2016. He is part of the promoter group. His appointment is in line with all the statutory requirements.
9-Aug-17	Adani Ports And Special Economic Zone Limited	AGM	Management	Appoint Karan Adani as CEO & Whole- Time Director for a period of five years from 24 May 2017 and fix his remuneration	For	For	We are fine with his appointment and proposed remuneration.
9-Aug-17	Adani Ports And Special Economic Zone Limited	AGM	Management	Issue securities up to ₹ 50 bn	For	For	Approved as regular business activity.
9-Aug-17	Adani Ports And Special Economic Zone Limited	AGM	Management	Approve private placement of non- convertible debentures	For	For	Approved as regular business activity.
9-Aug-17	Sanghvi Movers Limited	AGM	Management	Adoption of financial statements for the year ended 31 March 2017	For	For	Approved as a part of routine business activity.
9-Aug-17	Sanghvi Movers Limited	AGM	Management	Declare dividend of ₹ 4.0 per equity share (face value of ₹ 2.0) for FY17	For	For	Sanghvi Movers proposes a dividend of ₹ 4.0 per equity share of FV ₹ 2.0. The total dividend paid (including dividend tax) is ₹ 173.1 mn in FY17. The company's dividend payout ratio is 15.9% (13.3% in FY16).
9-Aug-17	Sanghvi Movers Limited	AGM	Management	Reappoint Mrs. Mina C. Sanghvi as director liable to retire by rotation	For	For	Mrs. Mina Sanghvi (DIN 00116748) is a promoter of the company and is the spouse of Chandrakant Sanghvi, the promoter and CMD. She has been on the board for nine years and has attended 75% or 3 of 4 board meetings in FY17. She retires by rotation and her reappointment is in line with all statutory requirements.
9-Aug-17	Sanghvi Movers Limited	AGM	Management	Reappoint C. P. Sanghvi as director liable to retire by rotation	For	For	Chandrakant Sanghvi (DIN 00116599) is the promoter, chairperson and managing director of the company. He has been on the board of the company since inception. He retires by rotation and his reappointment is in line with all statutory requirements.
9-Aug-17	Sanghvi Movers Limited	AGM	Management	Ratify appointment of B S R & Co. LLP as statutory auditors and fix their remuneration for FY18	For	For	BSR & Co. Have been auditing the company's accounts since FY12 for five years. They were reappointed as statutory auditors for a period of five years at the company's 2014 AGM. The ratification of BSR & Co as statutory auditors is in line with the requirements of Section 139 of the Companies Act 2013.
9-Aug-17	Sanghvi Movers Limited	AGM	Management	Revision in remuneration payable to Rishi Sanghvi, General manager – business development, son of promoter from 1 April 2017	For	For	Rishi Sanghvi is son of CMD Chandrakant Sanghvi. He holds a B. S. Mechanical & Minor Economics from Rensselaer Polytechnic Institute, Troy, New York and an MBA from Cornell University New York. He joined the company in July 2011 and is responsible for business development. Sanghvi Movers proposes a remuneration ranging from ₹ 3.4 mm to ₹ 6.2 mm inclusive of ex-gratia, HRA, provident fund, gratuity, other perquisites and allowances and performance incentive as per the company's policy. Rishi Sanghvi was paid a remuneration of ₹ 2.2 mm in FY17. Sanghvi Movers has not disclosed remuneration being paid to other GMs in the company We expect the company to be equitable in its remuneration payouts.
9-Aug-17	Indoco Remedies Limited	AGM	Management	 Adoption of standalone financial statements for the year ended 31 March 2017; b. Adoption of consolidated financial statements for the year ended 31 March 2017 		For	Regular business activity.
9-Aug-17	Indoco Remedies Limited	AGM	Management	Declare final dividend of ₹ 1.6 per equity share (face value ₹ 2.0)	For	For	The total dividend outflow including dividend tax for FY17 is ₹ 0.2 bn. The dividend payout ratio is 22.9%.
9-Aug-17	Indoco Remedies Limited	AGM	Management	Reappoint Dr. Anand M. Nadkarni (DIN: 06881461) as a Non-Executive Non- Independent Director retiring by rotation	For	For	Anand M. Nadkarni, 59, has been on the company's board since 2014. His reappointment is in line with the statutory requirements.
9-Aug-17	Indoco Remedies Limited	AGM	Management	Appoint M/s. Gokhale & Sathe as statutory auditors for a period of five years and fix their remuneration	For	For	Gokhale & Sathe's appointment is in line with our Voting Guidelines on Auditor (Re)Appointments and with the requirements of Section 139 of the Companies Act 2013.
9-Aug-17	Indoco Remedies Limited	AGM	Management	Ratify the remuneration of ₹ 180,000 payable to M/s. Sevekari, Khare & Associates, cost auditors for FY18		For	The remuneration proposed to be paid to the cost auditor in FY18 is reasonable compared to the size and scale of operations.
10-Aug-17	Kajaria Ceramics Limited	AGM	Management	Adoption of standalone and consolidated financial statements for the year ended 31 March 2017	For	For	Approved as a part of routine business activity.
10-Aug-17	Kajaria Ceramics Limited	AGM	Management	Declare final dividend of ₹ 3 per equity share of face value of ₹ 1 each	For	For	The total outflow on account of dividend is ₹ 0.6 bn. The dividend payout is 21.3% v/s 20.4% in the previous year.
10-Aug-17	Kajaria Ceramics Limited	AGM	Management	Reappoint Dev Datt Rishi as Director; liable to retire by rotation	For	For	Dev Datt Rishi (DIN: 00312882) is the Technical Director. His reappointment is in line with all statutory requirements.

Meeting Date	Company Name	Type of meetings (AGM/EGM)	Proposal by Management or Shareholder	Proposal's description	Investee company's Management Recommendation	Vote (For/ Against/ Abstain)	Reason supporting the vote decision
10-Aug-17	Kajaria Ceramics Limited	AGM	Management	Appoint Walker Chandiok & Co as statutory auditors for five years and fix their remuneration	For	For	Walker Chandiok & Co will replace OP Bagla & Co as the statutory auditors of the company. The appointment is in line with all statutory requirements.
10-Aug-17	Kajaria Ceramics Limited	AGM	Management	Adoption of a new set of Articles of Association (AoA) containing regulations in line with the Companies Act, 2013	For	For	The company proposes to adopt a new set of Articles of Association (AoA) to delete/amend the references to various sections and schedules and to substitute them with the provisions of Companies Act, 2013. The new set of AoA are available for inspection on the website of the company.
10-Aug-17	Prabhat Dairy Limited	AGM	Management	Adoption of financial statements for the year ended 31 March 2017	For	For	Approved as a part of routine business activity.
10-Aug-17	Prabhat Dairy Limited	AGM	Management	To declare final dividend of ₹ 0.4 per share of face value ₹ 10.0	For	For	The total dividend outflow including dividend tax for FY17 is ₹ 47.0 mn. The dividend payout ratio for FY17 is 17.2%.
10-Aug-17	Prabhat Dairy Limited	AGM	Management	Reappoint Sarangdhar R. Nirmal (DIN: 00035234) as an Executive Director	For	For	Sarangdhar R. Nirmal, 61, is the Promoter Chairperson and Managing Director. He is liable to retire by rotation and his reappointment is in line with all statutory requirements.
10-Aug-17	Prabhat Dairy Limited	AGM	Management	Appoint M S K A & Associates as statutory auditors for a period of five years and fix their remuneration	For	For	M S K A & Associates will replace B S R & Associates LLP as statutory auditors. Their appointment is in line with our Voting Guidelines on Auditor (Re) appointments and with the requirements of Section 139 of the Companies Act 2013. MSKA & Associates provides services in tax, regulatory and audit assurance domain. BSR & Associates LLP were appointed as statutory auditors for five years in FY16 AGM. B S R & Associates LLP have expressed their unwillingness for ratification of appointment. As a measure of transparency, the company must disclose the reason for the previous auditors' decision to not continue with the audit responsibility.
10-Aug-17	Prabhat Dairy Limited	AGM	Shareholder	Appoint Haresh Shah (DIN: 00228471) as an Independent Director for three years from 23 May 2017	For	For	Haresh Shah is a CA, Bachelors of Law and Ph. D. From University of Pune. He is Promoter Chairperson of HU Consultancy Pvt Ltd, a company providing services in the areas of mergers and acquisitions, corporate restructuring, due diligence, legal approvals. His appointment is in line with the statutory requirements.
10-Aug-17	Prabhat Dairy Limited	AGM	Management	Approve remuneration of ₹ 0.1 mn for JNP & Associates as cost auditors for FY18	For	For	The total remuneration proposed (₹ 0.1 mn plus applicable taxes and reimbursement of travel and out of pocket expenses) is reasonable compared to the size and scale of the company's operations.
10-Aug-17	Allcargo Logistics Limited	AGM	Management	 Adoption of standalone financial statements for the year ended 31 March 2017; Adoption of consolidated financial statements for the year ended 31 March 2017 	For	For	Approved as a part of routine business activity.
10-Aug-17	Allcargo Logistics Limited	AGM	Management	To declare final dividend of ₹ 2.0 per share of face value ₹ 2.0	For	For	The total dividend outflow including dividend tax for FY17 is ₹ 591.4 mn. The dividend payout ratio for FY17 is 55.6%.
10-Aug-17	Allcargo Logistics Limited	AGM	Management	Reappoint Adarsh Hegde (DIN: 00035040) as an Executive Director	For	For	Adarsh Hegde is the Joint Managing Director. He is liable to retire by rotation and his reappointment is in line with all statutory requirements.
10-Aug-17	Allcargo Logistics Limited	AGM	Management	Ratify S R Batliboi & Associates LLP and Shaparia Mehta & Associates LLP's appointment as joint statutory auditors and fix remuneration	For	For	S R Batliboi & Associates LLP were appointed for a period of 5 years in the company's FY15 AGM. Shaparia Mehta & Associates LLP were appointed for a period of 5 years in the company's FY16 AGM. Under the Companies Act 2013, auditor appointment must be ratified annually. The ratification is in line with our Voting Policy on Auditor (Re)Appointment and follows the spirit of Section 139 of the Companies Act, 2013. We believe companies should not club resolutions for appointment of joint auditors and have separate resolutions.
10-Aug-17	Allcargo Logistics Limited	AGM	Management	Reappoint Kaiwan Kalyaniwalla (DIN: 00060776) as Non-Executive Non- Independent Director from 10 August 2016	For	For	Kaiwan Kalyaniwalla is a Solicitor and Advocate of the Bombay High Court and a Senior Partner in the law firm, Maneksha & Sethna. He was an Independent Director on the Board of the company for nine years till 30 October 2014. He is liable to retire by rotation and his reappointment is in line with all statutory requirements.
10-Aug-17	Allcargo Logistics Limited	AGM	Management	Revision in remuneration of Adarsh Hegde, Joint Managing Director, for the remainder of the tenure from 1 April 2017		For	Adarsh Hegde was redesignated as the Joint Managing Director of the company for a period of 5 years from 1 July 2016 in FY16 AGM and his remuneration was fixed. The company has proposed to revise his basic salary scale to maximum of ₹ 36 mn from ₹ 24 mn for the remainder of the tenure from 1 April 2017. Other terms and conditions of the appointment and the remuneration will remain unchanged. The proposed remuneration of ₹ 48.5 mn is commensurate with the size and complexity of the business and in line with the peers. In FY17, the ratio of remuneration (₹ 39.0 mn) to median remuneration was 86x. The company has not provided an absolute cap on the commission payable to him.
10-Aug-17	Allcargo Logistics Limited	AGM	Management	Approve private placement of non- convertible debentures (NCDs) aggregating ₹ 3.0 bn	For	For	The proposed NCDs will be issued within the overall borrowing limit of \gtrless 10 bn.
10-Aug-17	Allcargo Logistics Limited	AGM	Management	Keep the register of members and other documents at the office of the Registrar and Transfer Agent	For	For	The company seeks shareholder approval to keep the registers and other documents at the office of Registrar and Transfer Agent, Link Intime Private Limited. The documents will be maintained within the same city where the registered office is located; we believe that this will not inconvenience shareholders.
10-Aug-17	Dhanuka Agritech Limited	AGM	Management	Adoption of standalone and consolidated financial statements for the year ended 31 March 2017	For	For	Approved as a Part of routine business activity.

•

Meeting Date	Company Name	Type of meetings (AGM/EGM)	Proposal by Management or Shareholder	Proposal's description	Investee company's Management Recommendation	Vote (For/ Against/ Abstain)	Reason supporting the vote decision
10-Aug-17	Dhanuka Agritech Limited	AGM	Management	To declare dividend of ₹ 0.60 per equity share (face value ₹ 2.0)	For	For	The company proposes a final dividend of ₹ 0.6 per share of FV ₹ 2.0. While dividend paid has fallen 90.0% from FY16, Dhanuka bought back 1.88% of issued and paid up equity capital of the company @ ₹ 850 per equity share, equivalent to ₹ 800 mn during FY17. If the amount of buyback is included, dividend payout was at 70% for the year.
10-Aug-17	Dhanuka Agritech Limited	AGM	Management	Reappoint Ram Gopal Agarwal (DIN: 00627386) as director liable to retire by rotation	For	For	Ram Gopal Agarwal is the Executive Chairperson. His reappointment is in line with the statutory requirements.
10-Aug-17	Dhanuka Agritech Limited	AGM	Management	Reappoint Rahul Dhanuka (DIN: 00150140) as director liable to retire by rotation	For	For	Rahul Dhanuka is Director (Marketing) and belongs to the promoter group. He retires by rotation, and his reappointment is in line with the statutory requirements.
10-Aug-17	Dhanuka Agritech Limited	AGM	Management	Reappoint Mridul Dhanuka (DIN: 00199441) as director liable to retire by rotation	For	For	Mridul Dhanuka is Director (Operations) and belongs to the promoter group. He has attended 3/5 board meetings in FY17 and 69% of the board meetings (11/16) in the last three years. We expect directors to take their responsibility seriously and attend all board meetings, else at least 75% of the board meetings over a 3-year period.
10-Aug-17	Dhanuka Agritech Limited	AGM	Management	Appoint Ambani & Associates LLP as statutory auditors for a period of five years	For	For	Dhanuka proposes appoint Ambani & Associates as statutory auditors. The previous auditors Dinesh Mehta & Co have been Dhanuka's statutory auditors for the past 12 years. The appointment is in line with all statutory requirements.
10-Aug-17	Dhanuka Agritech Limited	AGM	Management	Approve remuneration of ₹ 0.22 mn for S. Chander and Associates as cost auditors for FY18	For	For	The board has approved the appointment of S. Chander and Associates as cost auditors to audit cost accounts relating to agro-chemical manufacturing activities for FY18 on a total remuneration of $\textcircled{O.22}$ mn plus applicable service tax and out-of-pocket expenses. The total remuneration proposed to be paid to the cost auditors in FY18 is reasonable compared to the size and scale of the company's operations.
10-Aug-17	Dhanuka Agritech Limited	AGM	Shareholder	Appoint Balvinder Singh Kalsi (DIN: 00012784) as Independent Director for five years from 10 November 2016	For	For	Balvinder Singh Kalsi is a Chartered Accountant. He retired in March 2016 as President, DuPont South Asia & ASEAN and Chairman of the Board, E. I. DuPont India Pvt. Ltd., a wholly owned subsidiary of DuPont U. S. A. His appointment as Independent Director is in line with all statutory requirements.
10-Aug-17	Dhanuka Agritech Limited	AGM	Management	Reappoint Ram Gopal Agarwal (DIN:00627386) as Executive Chairman for five years from 01 November 2017 and fix his remuneration	For	Against	We estimate that proposed remuneration will be $\neg \overline{\mathbf{\xi}}$ 45.2 mn $-\overline{\mathbf{\xi}}$ 50.9 mn over five years. The company has not provided a cap in absolute terms to the commission payable to him. Overall promoter remuneration for the five executive directors for FY17 was $\overline{\mathbf{\xi}}$ 176.9 mn or 14.8% of the PAT which is very high and not commensurate with the size and complexity of the business and nor is it in line with peers.
	Limited	AGM	Management	Appoint Ashish Saraf (DIN: 07767324) as Wholetime Director for five years from 24 March 2017 and fix his remuneration	For	For	Ashish Saraf is being appointed as Executive Director from 24 March 2017. His proposed remuneration for FY18 is ₹ 1.75 mn with annual increments of 25% each year. The proposed remuneration commensurate with the size and complexity of the business.
10-Aug-17	Bharat Forge Limited	AGM	Management	Adoption of standalone and consolidated financial statements for the year ended 31 March 2017	For	For	Regular business activity.
10-Aug-17	Bharat Forge Limited		Management	Ratify interim dividend of ₹ 2.50 per equity share and declare final dividend of ₹ 5.0 per equity share (face value ₹ 2.0)	For	For	Bharat Forge Limited has proposed a final dividend of ₹ 5.0 per equity share of face value ₹ 2.0 for the year ended 31 March 2017. It has already paid an interim dividend of ₹ 2.50 per equity share. The company has paid an aggregate dividend per share of ₹ 7.50 over the past three years. The aggregate dividend outflow including dividend tax for FY17 is ₹ 2.1 bn. The dividend payout ratio is 35.9%.
10-Aug-17	Bharat Forge Limited	AGM	Management	Reappoint G K Agarwal as Director	For	For	G K Agarwal, 66, is the Deputy Managing Director, Bharat Forge Limited. He retires by rotation and his reappointment is in line with statutory requirements.
10-Aug-17 10-Aug-17	Bharat Forge Limited Bharat Forge Limited		Management Management	Reappoint Kishore Saletore as Director Reappoint SRBC & Co LLP as statutory	For For	For For	Kishore Saletore, 51, is the Chief Financial Officer, Bharat Forge Limited. He retires by rotation and his reappointment is in line with statutory requirements. They have been the statutory auditors for the past five years. Their
TO-Aug-17	bharat rorge Linnteu	AGIVI	Ivialiagement	auditors for five years and fix their remuneration	POI	FUI	reappointment is in line with our Voting Guidelines on Auditor (Re) appointments and with the requirements of Section 139 of the Companies Act 2013.
10-Aug-17	Bharat Forge Limited		Management	Approve remuneration of ₹ 1 mn payable to Dhananjay V Joshi & Associates as cost auditors for FY18	For	For	The total remuneration proposed to be paid to the cost auditors in FY18 is reasonable compared to the size and scale of operations.
10-Aug-17	Gujarat Pipavav Port Limited	AGM	Management	Adoption of standalone and consolidated financial statements for the year ended 31 March 2017	For	For	Approved as regular business activity.
10-Aug-17	Gujarat Pipavav Port Limited		Management	Confirm interim dividend of ₹ 2.0 per equity share and approve final dividend of ₹ 1.80 per equity share of face value of ₹ 10 each		For	We are fine with the dividend payout.
10-Aug-17	Gujarat Pipavav Port Limited		Management	Reappoint Julian Bevis as Non-Executive Non-Independent Director	For	For	Julian Bevis is the nominee of APM Terminals Mauritius Ltd. His reappointment is in line with all statutory requirements.
10-Aug-17	Gujarat Pipavav Port Limited		Management	Ratify Price Waterhouse as statutory auditors and fix their remuneration	For	For	Price Waterhousewere appointed as the statutory auditors for five years in July 2015 AGM. The ratification is in line with all statutory requirements.
10-Aug-17	Gujarat Pipavav Port Limited	AGM	Shareholder	Appoint David Skov as Non-Executive Non-Independent Director with effect from 11 May 2017	For	For	David Skov is the head of APM Terminals for Africa, Middle East and India. He is nominee of nominee of APM Terminals Mauritius Ltd. His appointment is in line with all statutory requirements.

Meeting Date	Company Name	Type of meetings (AGM/EGM)	Proposal by Management or Shareholder	Proposal's description	Investee company's Management Recommendation	Vote (For/ Against/ Abstain)	Reason supporting the vote decision
10-Aug-17	Gujarat Pipavav Port Limited		Z Management	Reappoint Jan Damgaard Sorensen as Non-Executive Non-Independent Director	For	S For	₩ are fine with the reappointment.
10-Aug-17	Gujarat Pipavav Port Limited	AGM	Management	with effect from 11 May 2017 Approve related party transaction with Maersk Line A/S for three years beginning	For	For	The proposed transactions with Maersk Line A/S, related to rendering of port services, are in ordinary course and at arm's length. We are fine with the same.
11-Aug-17	S.P. Apparels Limited	AGM	Management	1 April 2017 to 31 March 2020 Adoption of standalone and consolidated financial statements for the year ended 31	For	For	Approved as a part of routine business activity.
11-Aug-17	S.P. Apparels Limited	AGM	Management	March 2017 Declare dividend on 20 mn preference shares at the rate of 10%, aggregating to ₹ 24.1 mn	For	For	The company has proposed a dividend of 10% on 20 mn redeemable preference shares of ₹ 10 each. The total dividend outflow on account of preference dividends is ₹ 24.1 mn, including dividend distribution tax.
11-Aug-17	S.P. Apparels Limited	AGM	Management	Declare final dividend of ₹ 0.5 per equity share (face value ₹ 10)	For	For	The total dividend outflow including dividend tax on account of equity dividends for FY17 is ₹ 15.1 mn. The dividend payout ratio at 2.7% is low – shareholders must consider engaging with management to increase dividend payout.
11-Aug-17	S.P. Apparels Limited	AGM	Management	Reappoint Ms. S Latha as Director	For	For	Ms. S Latha, 53, is part of the promoter family, and Executive Director, SP Apparels Limited. She retires by rotation and her reappointment is in line with statutory requirements.
11-Aug-17	S.P. Apparels Limited	AGM	Management	Appoint ASA & Associates as statutory auditors for five years and fix their remuneration	For	For	The company proposes to appoint ASA & Associates as statutory auditors replacing Deloitte Haskins & Sells. Their appointment is in line with the requirements of Section 139 of the Companies Act 2013.
11-Aug-17	S.P. Apparels Limited	AGM	Management	Revise remuneration payable to P Sundararajan as Chairperson and Managing Director with effect from 1 June 2017 till 20 November 2020	For	For	His estimated FY18 remuneration of ₹ 22.7 mn is in line with peers and commensurate with the size and complexity of the business. His commission structure of upto 1% of net profit is open-ended and at the discretion of the board – we expect companies to cap the absolute amount of commission pavable.
11-Aug-17	S.P. Apparels Limited	AGM	Management	Revise remuneration payable to Ms. S Latha as Executive Director with effect from 1 June 2017 till 15 August 2021	For	For	Her estimated FY18 remuneration of ₹ 16.5 mn is in line with peers and commensurate with the size and complexity of the business. Her commission structure of upto 1% of net profit is open-ended and at the discretion of the board – we expect companies to cap the absolute amount of commission payable.
11-Aug-17	S.P. Apparels Limited	AGM	Management	Revise remuneration payable to S Chenduran as Executive Director with effect from 1 June 2017 till 29 March 2020	For	For	S Chenduran is the son of P Sundararajan and Ms. S Latha. Promoters. He is 28 years old has around three years of industry experience and is expected to receive an estimated FY18 remuneration of ₹ 11.8 mn is in line with peers and commensurate with the size and complexity of the business.
11-Aug-17	Kalpataru Power Transmission Limited	AGM	Management	a) Adoption of financial statements for the year ended 31 March 2017; b) Adoption of consolidated financial statements for the year ended 31 March 2017	For	For	Approved as part of routine business activities.
11-Aug-17	Kalpataru Power Transmission Limited	AGM	Management	Declare final dividend of ₹ 2.0/- per equity share (face value ₹ 2.0) for FY17	For	For	Dividend for FY17 is ₹ 2.0/-, while the company paid a dividend of ₹ 1.5/- in the previous year. The total dividend outflow (including dividend tax for FY17) is ₹ 0.4 bn, and the dividend payout ratio is 13.7%.
11-Aug-17	Kalpataru Power Transmission Limited	AGM	Management	Reappoint Manish Mohnot (DIN: 01229696) as an Executive Director	For	For	Manish Mohnot, 45, has been on the board of KPTL for the past eleven years. His reappointment meets all statutory requirements.
11-Aug-17	Kalpataru Power Transmission Limited	AGM	Management	Ratify reappointment of Deloitte Haskins & Sells LLP as statutory auditors for FY18 and fix their remuneration	For	For	The ratification of Deloitte Haskins & Sells LLP's reappointment is in line with our Voting Guidelines on Auditor (Re)appointment and with the requirements of Section 139 of the Companies Act 2013.
11-Aug-17	Kalpataru Power Transmission Limited	AGM	Management	Appoint Mofatraj Munot (DIN: 00046905) as an Executive Chairperson for five years, w.e.f. 1 April 2017	For	For	Mofatraj Munot, 73, is the founder of Kalpataru Group and the promoter of KPTL. Till now, he served the board as its Non-Executive Chairperson. KPTL proposes to appoint him as the Executive Chairperson for five years, w. E. F. 1 April 2017 till 31 March 2022. The proposed remuneration of ₹ 87.0 mn for FY18 is in line with peers and is commensurate with the size and complexity of the business.
11-Aug-17	Kalpataru Power Transmission Limited	AGM	Management	Issuance of Non-Convertible Debentures (NCDs) on a private placement basis upto ₹ 1.0 bn	For	For	The NCDs will be issued within the overall borrowing limit.
11-Aug-17	Kalpataru Power Transmission Limited	AGM	Management	Approve remuneration of ₹ 0.1 mn for KG Goyal & Associates as cost auditors for FY18	For	For	The remuneration proposed is reasonable compared to the size and scale of the company's operations.
11-Aug-17	Kalpataru Power Transmission Limited	AGM	Shareholder	Appoint Anjali Seth (DIN: 05234352) as an Independent Director for three years, w.e.f. 19 May 2017	For	For	Ms. Anjali Seth, 59, is a graduate in law from University of Delhi. She has over 30 years of experience in Law. She was appointed as a Non-Executive Non- Independent Director in FY15 AGM. She also serves on the board of other companies i. E. Endurance Technologies Ltd. , Adlabs Entertainment Ltd. And JMC Projects (India) Ltd.
11-Aug-17	Kalpataru Power Transmission Limited	AGM	Shareholder	Appoint Subodh Kumar Jain (DIN: 07085318) as a Non-Executive Non- Independent Director	For	For	Subodh Kumar Jain, 63, holds a bachelors degree from IIT Roorkee. He has over 40 years of experience in Indian Railways and Metro Rails. His appointment meets all statutory requirements.
11-Aug-17	NRB Bearings Limited	AGM	Management	Adoption of financial statements for the year ended 31 March 2017	For	For	Approved as a Part of routine business activity.
11-Aug-17	NRB Bearings Limited	AGM	Management	Declare final dividend of ₹ 1.4/- per equity share (face value ₹ 2.0) for FY17	For	For	Dividend for FY17 is ₹ 1.4/-, which is same as paid in the previous year. The total dividend outflow (including dividend tax for FY17) is ₹ 163.3 mn and the dividend payout ratio is 32.0%.

Meeting Date	Company Name	Type of meetings (AGM/EGM)	Proposal by Management or Shareholder	Proposal's description	Investee company's Management Recommendation	Vote (For/ Against/ Abstain)	Reason supporting the vote decision
11-Aug-17	NRB Bearings Limited	AGM	Management	Reappoint Devesh Sahney (DIN: 00003956) as a Non-Executive Non- Independent Director	For	For	Devesh Sahney, 47, represents the promoter family on the board. He is currently the Managing Director of NRB Industrial Bearings. His reappointment meets all statutory requirements.
11-Aug-17	NRB Bearings Limited	AGM	Management	Appoint Walker Chandiok & Co. LLP as statutory auditors for a period of three years and fix their remuneration	For	For	Walker Chandiok & Co. LLP's appointment is in line with our Voting Guidelines on Auditor (Re)appointment and with the requirements of Section 139 of the Companies Act 2013. Prior to their appointment, Deloitte Haskins & Sells were the statutory auditors for past 26 years.
11-Aug-17	NRB Bearings Limited	AGM	Shareholder	Appoint Rustom Desai (DIN: 02448175) as an Independent Director for five years, w.e.f. 23 January 2017	For	For	Rustom Desai, 46, holds a Bachelors' degree from Delhi College of Engineering and M. B. A. From Cornell University, USA. He has over 22 years of experience in Corning Inc. USA. His appointment as an independent director meets all the statutory requirements.
11-Aug-17	NRB Bearings Limited	AGM	Management	Reappoint Satish Rangani (DIN: 00209069) as an Executive Director for one year, w.e.f. 24 January 2017	For	For	Satish Rangani, 68, was appointed as an Executive Director in FY13 for five years. NRB proposes to reappoint him as an executive director for another year. NRB has not disclosed his remuneration structure, but will be decided by the NRC. We expect his remuneration to be around ₹ 8.8 mn for FY18, which is in line with peers and is commensurate with the size and complexity of the business. Further, there is no performance-linked component to his remuneration structure executive remuneration structures should carry a component of performance.
11-Aug-17	Clariant Chemicals India Ltd	AGM	Management	Adoption of financial statements for the year ended 31 March 2017	For	For	Approved as a part of routine business activity.
11-Aug-17	Clariant Chemicals India Ltd	AGM	Management	To declare final dividend of ₹ 25.0 per equity share (face value ₹ 10.0)	For	For	The total dividend for FY17 is ₹ 25.0/- per share. The total dividend outflow (including dividend tax for FY17) is ₹ 0.7 bn, while the dividend payout ratio is 283.7%.
11-Aug-17	Clariant Chemicals India Ltd	AGM	Management	Reappoint Alfred Muench as a Non- Executive Non-Independent Director retiring by rotation	For	For	Alfred Muench (DIN: 03092351) represents the promoter group, Clariant Limited. He has attended 60% of board meetings this year and 39% of board meetings over the last three years (7 meetings attended out of 18). We expect directors to take their fiduciary responsibility seriously and attend all the meetings.
11-Aug-17	Clariant Chemicals India Ltd	AGM	Management	Ratify Price Waterhouse Chartered Accountants LLP as statutory auditors for one year and fix their remuneration	For	For	The ratification of Price Waterhouse Chartered Accountants LLP is in line with the requirements of Section 139 of the Companies Act 2013.
11-Aug-17	Clariant Chemicals India Ltd	AGM	Management	Appoint Adnan Ahmad (DIN: 00046742) as Vice-Chairperson and Managing Director for a period of three years beginning 1 June 2017 and cap his remuneration at ₹ 60 mn with effect from 3 April 2017		For	Adnan Ahmad, 56, has over 32 years of industry experience. His appointment is in line with all the statutory requirements. Adnan Ahmad's estimated FY18 remuneration of ₹ 42.9 mn is in line with peers and commensurate with the size and complexity of the business. The company has provided granular disclosures on components of remuneration and capped the maximum performance incentive payable. His overall remuneration over his tenure is also capped at ₹ 60.0 mn annually.
11-Aug-17	Clariant Chemicals India Ltd	AGM	Management	Ratify the remuneration of ₹ 180,000 payable to RA & Co., cost auditors for FY18	For	For	The remuneration of ₹ 180,000 proposed to be paid to the cost auditors in FY18 is reasonable compared to the size and scale of operations.
11-Aug-17	Disa India Limited	AGM	Management	Adoption of financial statements for the year ended 31 March 2017	For	For	Approved as a part of routine business activity.
11-Aug-17	Disa India Limited	AGM	Management	Reappoint Andrew Thomas Carmichael (DIN: 03634151) as a Non-Executive Non- Independent Director	For	For	Andrew Thomas Carmichael is the Chairperson. He is liable to retire by rotation and his reappointment is in line with all statutory requirements.
11-Aug-17	Disa India Limited	AGM	Management	To declare final dividend of ₹ 2.5 per share of face value ₹ 10.0	For	For	The total dividend outflow including dividend tax for FY17 is \mathbf{E} 4.4 mn. The dividend payout ratio is 3.8%.
11-Aug-17	Disa India Limited	AGM	Management	Ratify Deloitte Haskins & Sells' appointment as statutory auditors and fix remuneration		For	Deloitte Haskins & Sells have been the statutory auditors of the company for the past four years. Under the Companies Act 2013, auditor appointment must be ratified annually. The ratification is in line with our Voting Policy on Auditor (Re)Appointment and follows the spirit of Section 139 of the Companies Act, 2013.
11-Aug-17	Disa India Limited	AGM	Management	Ratify remuneration of ₹ 0.15 mn for Rao, Murthy & Associates as cost auditors for FY17	For	For	The total remuneration proposed is reasonable compared to the size and scale of the company's operations.
11-Aug-17	Disa India Limited	AGM	Management	Appoint Lokesh Saxena (DIN: 07823712) as an Executive Director		For	Lokesh Saxena is a Bachelor of Engineering from MITS, Gwalior and MBA in Marketing. He has 22 years of experience in the industry in Automotive and Industrial businesses. He is being appointed as Managing Director. His appointment is in line with all statutory requirements.
11-Aug-17	Disa India Limited	AGM	Management	Appoint Lokesh Saxena as Managing Director for three years from 21 June 2017 and fix his remuneration		For	Lokesh Saxena's appointment as Managing Director is in line with the statutory requirements. The proposed remuneration of ₹ 9.4 mn is commensurate with the size and complexity of the business and in line with peers.
11-Aug-17	Disa India Limited	AGM	Management	Alteration of Objects Clause of the Memorandum of Association (MoA) to align it with Companies Act, 2013		For	The company proposes to alter the Memorandum of Association of the company to align it with Companies Act, 2013.

		1			Ś		_
Meeting Date	Company Name	Type of meetings (AGM/EGM)	Proposal by Management or Shareholder	Proposal's description	Investee company' Management Recommendation	Vote (For/ Against/ Abstain)	Reason supporting the vote decision
	Disa India Limited	AGM	Management	Adoption of a new set of Articles of Association (AoA) containing regulations in line with the Companies Act, 2013	For	Against	The company proposes to adopt a new set of Articles of Association (AoA) by deleting/amending the references to various sections and schedules and substitute them with the provisions of the Companies Act, 2013. The new AoA has been provided in the AGM notice. We note that the AoA allows the maximum number of directors on the board to exceed 15. We believe that having more than 15 members on the board will hamper decision-making. Also the Chairperson has been given the power to adjourn a meeting if poll is demanded, which does not apply with the provision of e-voting being mandated.
11-Aug-17	Disa India Limited	AGM	Management	Ratify related party transactions with DISA Industries A/S up to ₹ 294 mn for FY17	For	For	DISA and DISA Industries A/S are fellow subsidiaries of DISA Holding A/S. DISA's transactions with DISA Industries A/S are necessary and incidental to the business of the company. Transactions with DISA Industries A/S accounted for approximately 17.3% of total net sales in FY17. Disa Industries A/S has provided technology to the company for manufacture of DISA Brand of Moulding Machines.
11-Aug-17	Disa India Limited	AGM	Management	Approve related party transactions with DISA Industries A/S up to ₹ 755 mn for each financial year	For	For	The transactions are related to purchase, sale, transfer or receipt of products, goods, materials, resources, services, royalty, commission or other obligations. Based on the future business projections of the company, related party transactions with DISA Industries A/S is expected to increase due to higher exports from the company. The proposed transactions to be carried out are at arm's length and in the ordinary course of business.
11-Aug-17	Disa India Limited	AGM	Management	Approve related party transactions with DISA (Changzhou) Machinery Co., China up to ₹ 200 mn for each financial year	For	For	The transactions are related to purchase, sale, transfer or receipt of products, goods, materials, resources, services, royalty, commission or other obligations. DISA and DISA (Changzhou) Machinery Co., China are fellow subsidiaries of DISA Holding AG, Switzerland. DISA has provided technology to DISA (Changzhou) Machinery Co., China for manufacture of filters and there is a technology license agreement. The annual value of the transactions proposed (₹ 200 mn) is estimated on the basis of the company's current transactions and future business projections. DISA (Changzhou) Machinery Co., China is expected to increase the procurement from DISA India Ltd. The proposed transactions to be carried out are at arm's length and in the ordinary course of business.
11-Aug-17	Disa India Limited	AGM	Management	Approve related party transactions with Wheelabrator Czech s.r.o. up to ₹ 200 mn for each financial year	For	For	The transactions are related to purchase, sale, transfer or receipt of products, goods, materials, resources, services, royalty, commission or other obligations. DISA and Wheelabrator Czech s. R. O. Are fellow subsidiaries of DISA Holding AG, Switzerland. Wheelabrator Group Gmbh, Germany (fellow subsidiary) has provided technology to DISA for manufacture of Shot Blasting Machines. The value of exports and imports of DISA with Wheelabrator Czech s. R. O is expected to increase going forward. Products/ machines manufactured in India by DISA are expected to be exported to other countries through Wheelabrator Czech s. R. O. The proposed transactions to be carried out are at arm's length and in the ordinary course of business.
	Essel Propack Limited	Postal Ballot	Management	Approve inter-corporate transactions upto ₹ 12.0 bn	For	For	The company's inter-corporate transactions were ₹ 9.2 bn as on 31 March 2017. The additional headroom of ₹ 2.8 bn will give it flexibility to allow for further loans and investments. Most of these transaction are with the subsidiaries.
5	Cadila Healthcare Limited	AGM	Management	Adoption of financial statements for the year ended 31 March 2017	For	For	Regular business activity.
11-Aug-17	Cadila Healthcare Limited		Management	Confirm interim dividend of ₹ 3.2 per equity share (face value of ₹ 1.0)	For	For	The total dividend for FY17 is ₹ 3.2/- per equity share and the total dividend outflow (including dividend tax for FY17) is ₹ 3.9 bn, while the dividend payout ratio is 59.6%.
	Cadila Healthcare Limited	AGM	Management	Reappoint Mukesh M. Patel (DIN: 00053892) as a Non-Executive Non- Independent Director retiring by rotation	For	For	His reappointment is in line with all the statutory requirements.
	Cadila Healthcare Limited	AGM	Management	Appoint Deloitte Haskins & Sells LLP as statutory auditors for a period of five years and fix their remuneration	For	For	Deloitte Haskins & Sells LLP's appointment is in line with our Voting Guidelines on Auditor (Re)Appointments and with the requirements of Section 139 of the Companies Act 2013.
	Cadila Healthcare Limited	AGM	Management	Appoint Dr. Sharvil P. Patel (DIN: 00131995) as Managing Director for a period of five years with effect from 1 April 2017 and fix his remuneration		For	Dr. Sharvil Patel is Managing Director and the company's promoter. His proposed remuneration is capped at 5% of the net profits. The remuneration terms for Dr. Sharvil Patel are open-ended as there is no cap (in absolute terms) on the overall pay. The former MD, Pankaj Patel was paid ₹ 180.0 mn in FY17. Dr. Sharvil P. Patel's proposed remuneration of ₹ 237.0 mn, is high. However, we observe that payouts to Executive Directors in the past, have been in line with industry peers and aligned with the overall performance of the company. We expect the company will be prudent while paying his remuneration and that it will be commensurate with size and performance in the future.
	Cadila Healthcare Limited	AGM	Management	Ratify remuneration of ₹ 1.0 mn payable to Dalwadi & Associates as cost auditors for FY18	For	For	The proposed remuneration to be paid to the cost auditors in FY18 is reasonable compared to the size and scale of operations.
	Cadila Healthcare Limited	AGM	Management	lssue securities up to ₹ 100.0 bn	For	For	The maximum potential dilution is estimated to be 15.5%. The company has taken similar approvals in the past, but has not issued securities during the validity period of the approval. This is an enabling resolution.

Meeting Date	Company Name	Type of meetings (AGM/EGM)	Proposal by Management or Shareholder	Proposal's description	Investee company's Management Recommendation	Vote (For/ Against/ Abstain)	Reason supporting the vote decision
11-Aug-17	Cadila Healthcare Limited	AGM	Management	Issue secured redeemable non-convertible debentures up to ₹ 35.0 bn on a private- placement basis	For	For	The issuance of non-convertible debentures on private placement basis will be within the company's overall borrowing limit.
11-Aug-17	Cadila Healthcare Limited	AGM	Shareholder	Appoint Ganesh N. Nayak (DIN: 00017481) as a Director liable to retire by rotation	For	For	Ganesh Nayak, 62, is Chief Operating Officer of the company. He has been associated with the group since 1977 and has over 40 years of experience. His appointment is in line with all the statutory requirements.
11-Aug-17	Cadila Healthcare Limited	AGM	Management	Appoint Ganesh N. Nayak as Executive Director and COO for a period of three years with effect from 12 July 2017 and fix his remuneration	For	For	Ganesh Nayak is Chief Operating Officer. His proposed remuneration is capped at 5% of the net profits. The remuneration terms for Ganesh Nayak are open- ended as there is no cap (in absolute terms) on the overall pay. However, we observe that the payouts to Executive Directors is aligned with the overall performance of the company. We expect the company will be prudent while paying his remuneration and that it will be commensurate with size and performance in the future.
11-Aug-17	Cadila Healthcare Limited	AGM	Management	Appoint Dr. Sharvil P. Patel (DIN: 00131995) as Managing Director for a period of five years beginning 1 April 2017	For	For	Dr. Sharvil P. Patel, 39, was previously the Joint Managing Director. The company proposes to appoint him as Managing Director. His appointment is in line with all the statutory requirements.
11-Aug-17	Finolex Industries Limited	AGM	Management	Adoption of financial statements for the year ended 31 March 2017	For	For	Approved as a part of routine business activity.
11-Aug-17	Finolex Industries Limited	AGM	Management	Approve dividend of ₹ 11.5 per share of face value ₹ 10.0 each	For	For	The total dividend payout (including dividend distribution tax) for FY17 aggregates to ₹ 1.7 bn. The dividend payout ratio for FY17 was 48.8%.
11-Aug-17	Finolex Industries Limited	AGM	Management	Reappoint Ms. Ritu P. Chhabria as a Director	For	For	Ms. Ritu P. Chhabria (DIN: 00062144) is part of the promoter group and the Managing Trustee of Mukul Madhav Foundation (MMF), a Pune-based charitable trust. She is a double major in Economics and Marketing from Richmond College, London and holds a Masters degree in Public Relations. Her reappointment is in line with the statutory requirements.
11-Aug-17	Finolex Industries Limited	AGM	Management	Reappoint P.G.Bhagwat as statutory auditors for a period of five years and fix their remuneration	For	For	P. G. Bhagwat were first appointed as the statutory auditor in FY13. The reappointment is in line with the statutory requirements.
11-Aug-17	Finolex Industries Limited	AGM	Management	Approve remuneration of ₹ 0.4 mn for S.R. Bhargave & Co. as cost auditors for FY18	For	For	The remuneration to be paid to the cost auditor is reasonable compared to the size and scale of the company's operations.
11-Aug-17	Finolex Industries Limited	AGM	Management	Approve issuance of non-convertible debentures (NCDs) of up to ₹ 2.5 bn	For	For	The issuance will be within the approved borrowing limit of $\overline{\mathbf{x}}$ 20 bn.
11-Aug-17	Finolex Industries	AGM	Shareholder	Appoint Anil V. Whabi as a Director	For	For	Anil V. Whabi (DIN: 00142052) is the CFO and Director (Finance) of Finolex. His appointment is in line with the statutory requirements.
11-Aug-17	Finolex Industries Limited	AGM	Management	Appoint Anil V. Whabi as Director (Finance) for a period of five years w.e.f 26 August 2016 and fix his remuneration	For	For	His proposed remuneration, estimated at ₹ 27.3 mn, is in line with peers and commensurate with the size and scale of operations. To provide more clarity on the final remuneration, the company should have provided an absolute cap on his variable pay.
11-Aug-17	Finolex Industries Limited	AGM	Management	Fix commission for non-executive directors (NEDs) at an amount not exceeding 1% of net profits, with an aggregate cap of ₹ 20 mn	For	For	The company has seven NEDs, including Ms. Ritu P. Chhabria, who is a promoter representative. The NEDs were paid an aggregate commission of ₹ 11 mn in FY17 (0.2% of PBT).
11-Aug-17	Blue Star Limited	AGM	Management	Adoption of standalone and consolidated financial statements for the year ended 31 March 2017	For	For	Approved as part of routine business activities.
11-Aug-17	Blue Star Limited	AGM	Management	Declare dividend of ₹ 7.50 per equity share of face value of ₹ 2 each	For	For	The total outflow on account of dividend is ₹ 862.7 mn v/s ₹ 745.9 mn in the previous year. The dividend payout is 77% v/s 60.8% in FY16.
11-Aug-17	Blue Star Limited	AGM	Management	Reappoint Vir S Advani as Director; liable to retire by rotation	For	For	Vir S Advani (DIN: 01571278) belongs to the promoter family and is the Managing Director. His reappointment is in line with all statutory requirements.
11-Aug-17	Blue Star Limited	AGM	Management	Ratify SRBC & Co as statutory auditors and fix their remuneration for FY18	For	For	SRBC & Co were appointed as the statutory auditors in the 2014 AGM for five years. The ratification is in line with all statutory requirements.
11-Aug-17	Blue Star Limited	AGM	Management	Approve remuneration of ₹ 1.2 mn payable to Narasimha Murthy & Co, cost auditors for FY18	For	For	The total remuneration proposed to be paid to the cost auditors is reasonable compared to the size and scale of operations.
11-Aug-17	Blue Star Limited	AGM	Shareholder	Appoint Rajiv R Lulla as Non-Executive Non-Independent Director beginning 1 December 2016	For	For	Rajiv R Lulla (DIN: 06384402) is senior advisor at Voltaire Capital. His appointment is in line with all the statutory requirements.
11-Aug-17	Blue Star Limited	AGM	Shareholder	Appoint Dinesh N Vaswani as Non- Executive Non-Independent Director beginning 1 December 2016	For	For	Dinesh N Vaswani (DIN: 00306990) is founder and Managing Director of Acuitas Capital Advisors. His appointment is in line with all the statutory requirements.
11-Aug-17	Blue Star Limited	AGM	Shareholder	Appoint Sam Balsara as Independent Director for five years beginning 20 June 2017	For	For	Sam Balsara (DIN: 00076942) is the Chairperson and Managing Director of Madison World. His appointment is in line with all the statutory requirements.
11-Aug-17	Blue Star Limited	AGM	Management	Remove the cap on commission and performance linked incentives payable to Vir S Advani and B Thiagarajan	For	For	Mr Advani and Mr Thiagrajan are key management personnel and they have played a critical role in the company's turnaround.
12-Aug-17	Thyrocare Technologies Limited	AGM	Management	Adoption of Standalone financial statements for the year ended 31 March 2017	For	For	Regular business activity.

Meeting Date	Company Name	Type of meetings (AGM/EGM)	Proposal by Management or Shareholder	Proposal's description	Investee company's Management Recommendation	e (For/ Against/ Abstain)	Reason supporting the vote decision
2	Ŭ	ΙΛ	Σ		Inve Ree	Vote	Rea
12-Aug-17	Thyrocare Technologies Limited	AGM	Management	Adoption of Consolidated financial state- ments for the year ended 31 March 2017	For	For	Regular business activity.
12-Aug-17	Thyrocare Technologies Limited	AGM	Management	Confirm interim dividend of ₹ 5.0 per share and declare final dividend of ₹ 5.0 per share (Face Value: ₹ 10)	For	For	The company proposes to pay final dividend of $\overline{\mathbf{T}}$ 5 per share of FV $\overline{\mathbf{T}}$ 10.0 for FY17. This is in addition to the interim dividend of $\overline{\mathbf{T}}$ 5.0 per share paid during the year. The aggregate dividend per share is $\overline{\mathbf{T}}$ 10.0. The dividend amount including the dividend tax is $\overline{\mathbf{T}}$ 0.6 bn. The dividend payout ratio for FY17 is 86.4%.
12-Aug-17	Thyrocare Technologies Limited	AGM	Management	Reappoint Sohil Chand as an Non- Independent, Non-Executive Director	For	For	Sohil Chand is a Nominee of Norwest Venture Partners Fund VII A. He attended 50% of the meetings in FY17 and 42% of the meetings in FY16. We expect directors to take their responsibilities seriously and attend all board meetings. We have a threshold of 75% attendance of board meetings, over a three-year period, while voting on re-appointment of directors.
12-Aug-17	Thyrocare Technologies Limited	AGM	Management	Ratify BSR & Co. LLP as statutory auditors for FY18	For	For	BSR & Co. LLP were reappointed as statutory auditors of the company at the FY16 AGM. The ratification of BSR & Co. LLP is in line with IiAS Voting Guidelines on Auditor (Re) Appointments.
12-Aug-17	Thyrocare Technologies Limited	AGM	Management	Reappoint Dr. A. Velumani as MD & CEO for a term of three years from 1 April 2017 and fix his remuneration	For	For	Dr. A. Velumani is the promoter MD & CEO. His FY17 remuneration of ₹ 16.0 mn was 72.73x the median employee remuneration. He has opted to take a token remuneration of ₹ 1.0 per month. He will be eligible to receive perquisites in addition to salary. This will also be the minimum remuneration. The proposed remuneration is commensurate with the size and complexities of his responsibilities.
12-Aug-17	Thyrocare Technologies Limited	AGM	Management	Reappoint A. Sundararaju as ED & CFO for a term of three years from 1 April 2017 and fix his remuneration	For	For	A. Sundararaju is the promoter ED & CFO. His FY17 remuneration of ₹ 8.0 mn was 36.36x the median employee remuneration. His proposed remuneration of ₹ 9.8 mn is commensurate with the size and complexities of his responsibilities.
12-Aug-17	Thyrocare Technologies Limited	AGM	Management	Ratify remuneration of ₹ 100,000 (plus service tax and out of pocket expenses) for S Thangavelu, as cost auditors for FY17	For	For	The total remuneration proposed to be paid to the cost auditors in FY18 is reasonable compared to the size and scale of the company's operations.
12-Aug-17	Thyrocare Technologies Limited	AGM	Management	Approve ESOS 2017 under which 50,529 options will be granted at face value	For	For	The company proposes to grant 50,529 stock options at an exercise price of ₹ 10.0 (Face Value). The cost of 50,529 stock options at the current market price of ₹ Will be ₹ 36.1 mn. The annual cost to the company over the vesting period of three years will be 1.7% of FY17 net profit. While we do not favour stock options issued at a discount to market price, the cost of the scheme is relatively low compared to profits.
12-Aug-17	Wim Plast Limited	AGM	Management	Adopt standalone and consolidated financial statements for the year ended 31 March 2017	For	For	Approved as part of routine business activites.
12-Aug-17	Wim Plast Limited	AGM	Management	Approve dividend of ₹ 7.0 on equity shares (face value ₹ 10)	For	For	The company has proposed a final dividend of ₹ 7.0 per equity share of face value ₹ 10.0 for the year ended 31 March 2017 (after the 1:1 bonus issue in FY17). The total dividend outflow including dividend tax for FY17 is ₹ 101.1 mn. The dividend payout ratio is 20.8%.
12-Aug-17	Wim Plast Limited	AGM	Management	Reappoint Ghisulal Rathod (DIN- 00027607) as director liable to retire by rotation	For	For	Ghisulal Rathod, 76, is the Chairperson and the company's promoter. His reappointment is in line with all statutory requirements.
12-Aug-17	Wim Plast Limited	AGM	Management	Reappoint Fatechand M. Shah (DIN- 00061717) as director liable to retire by rotation	For	For	Fatechand M. Shah has been on the board of Wim Plast for 24 years. His reappointment is in line with all statutory requirements. Fatechand Shah has attended 75% of the board meetings in FY17 and 77% of the board meetings held over the past three years: we expect directors to take their responsibilities seriously and attend all board meetings.
12-Aug-17	Wim Plast Limited	AGM	Management	Reappoint B. P. Shah & Co. as statutory auditors for one year	For	Against	Bharat P. Shah in his individual capacity was the statutory auditor of Wim Plast Ltd. (WPL) from FY98 (atleast) till FY13. From FY14 onwards, his audit firm B. P. Shah & Co. Was appointed as the auditor. Bharat P. Shah has been signing the accounts of the company since FY98. Hence, the aggregate tenure for the auditor / group is 20+ years. We believe auditors / audit group must be rotated once every 10 years. The reappointment is neither in line with our voting policy nor complies with Section 139 of the Companies Act 2013.
12-Aug-17	Wim Plast Limited	AGM	Management	Authorize the board to fix remuneration for Pradip M. Damania as cost auditor for FY18	For	For	The company proposes to authorize the board to fix the remuneration for the cost auditor, Pradip M. Damania, for FY18. The total auditor remuneration (statutory + cost audit) for FY17 amounted to ₹ 1.7 mn. We expect the cost audit fees to remain within reasonable limits. However, as a best practice, we expect companies to disclose the fees to be paid to the cost auditor whilst seeking shareholder approval.
12-Aug-17	Wim Plast Limited	AGM	Management	To charge fees from shareholders in advance for the dispatch of documents in the mode requested by them	For	For	This is required to bring operational efficiency. However, company should ensure that no shareholder is deprived of any access to information
12-Aug-17	Voltamp Transformers Limited	AGM	Management	Adoption of financial statements for the year ended 31 March 2017	For	For	Approved as a part of routine business activity.
12-Aug-17	Voltamp Transformers Limited	AGM	Management	Declare dividend of ₹ 15.0 per share (Face Value: ₹ 10)	For	For	The company proposes to pay final dividend of ₹ 15 per share of FV ₹ 10.0 for FY17. The dividend amount including the dividend tax is ₹ 0.2 bn. The dividend payout ratio for FY17 is 26.9%.
12-Aug-17	Voltamp Transformers Limited	AGM	Management	Reappoint Vallabh N. Madhani as an Non- Independent, Non-Executive Director	For	For	Vallabh N. Madhani is the CFO. He retires by rotation and his reappointment is in line with all statutory requirements.

Meeting Date	Company Name	Type of meetings (AGM/EGM)	Proposal by Management or Shareholder	Proposal's description	Investee company's Management Recommendation	Vote (For/ Against/ Abstain)	Reason supporting the vote decision
12-Aug-17	Voltamp Transformers Limited	AGM	Management	Appoint CNK & Associates LLP as statutory auditors for five years and fix their remuneration	For	For	The company proposes to appoint CNK & Associates LLP as statutory auditors in place of the retiring auditors, Chandulal M. Shah & Co. The appointment of CNK & Associates LLP is in line with the requirements of Section 139 of the Companies Act.
12-Aug-17	Voltamp Transformers Limited	AGM	Management	Reappoint Kunjal L. Patel as Vice Chairperson and MD for a term of five years from 15 March 2017 and fix his remuneration	For	For	The company proposes to appoint Kunjal L. Patel as Vice Chairperson and MD for a further period of five years. The proposed remuneration of $₹ 25.2$ mn is commensurate with the size and complexities of his responsibilities. As a good practice companies must provide an absolute cap on the variable pay.
12-Aug-17	Voltamp Transformers Limited	AGM	Management	Approve remuneration of ₹ 60,000 (plus service tax and out of pocket expenses) for Y. S. Thakar & Co., as cost auditors for FY18	For	For	The total remuneration proposed to be paid to the cost auditors in FY18 is reasonable compared to the size and scale of the company's operations.
18-Aug-17	Lic Housing Finance Limited	AGM	Management	Adoption of financial statements for the year ended 31 March 2017	For	For	Approved as part of routine business activities.
18-Aug-17	Lic Housing Finance Limited	AGM	Management	To declare dividend of ₹ 6.2 per equity share (face value ₹ 2.0)	For	For	The dividend is ₹ 6.2 per share and pay-out ratio is 19.5%.
18-Aug-17	Lic Housing Finance Limited	AGM	Management	To reappoint Usha Sangwan (DIN 02609263) as director liable to retire by rotation	For	For	Usha Sangwan is Managing Director of Life Insurance Corporation of India (LIC / LIC of India). She is an LIC nominee on the Board. Her reappointment meets all statutory requirements.
18-Aug-17	Lic Housing Finance Limited	AGM	Management	To ratify the appointment of Chokshi & Chokshi LLP and Shah Gupta & Co. as joint statutory auditors for one year	For	For	The company had reappointed Chokshi & Chokshi LLP and Shah Gupta & Co. As joint statutory auditors for three years in the AGM of FY16. The ratification of their appointment is line with the provisions of Section 139 of the Companies Act 2013.
18-Aug-17	Lic Housing Finance Limited	AGM	Management	To issue redeemable Non-Convertible Debentures on private placement basis up to ₹ 570.0 bn	For	For	The issuance of debt securities on private placement basis will be within the overall borrowing limit of the company. LICHFL's outstanding Non-Convertible Debentures are rated CRISIL AAA/Stable.
18-Aug-17	Lic Housing Finance Limited	AGM	Management	To appoint Vinay Sah (DIN 02425847) as the Managing Director & CEO for a period of three years from 12 April 2017 and to fix his remuneration		For	Vinay Sah was appointed as MD & CEO of LICHFL for three years from 12 April 2017 on payment of such remuneration as decided by LIC of India and the Board of LICHFL. Remuneration paid to Vinay Sah is as applicable to an officer in the cadre of Executive Director of LIC of India. He would be entitled for Productivity Linked Incentive (PLI) as per criteria approved by the Nomination and Remuneration Committee of LICHFL. However, the company has not provided any details of the proposed remuneration. His predecessor Sunita Sharma was paid a remuneration of ₹ 5.1 mn in FY17 (Rs 5.5 mn in FY16). The emuneration is in line with the size and performance of the company and we believe that there will be no major change in terms of remuneration to Vinay Sah, given the remuneration policy followed by the LIC Group.
18-Aug-17	Lic Housing Finance Limited	AGM	Management	To reappoint Jagdish Capoor (DIN- 00002516) as Independent Director for five years from 27 May 2017	For	For	Jagdish Capoor is former Deputy Governor of the RBI. He has been on the board of LICHFL for five years. His reappointment meets all statutory requirements.
18-Aug-17	Lic Housing Finance Limited	AGM	Management	To appoint Savita Singh as non-executive director for five years from 27 May 2017	For	For	Savita Singh is a partner with the law firm Khaitan & Co. Her appointment meets all statutory requirements.
18-Aug-17	Hindustan Zinc Limited	AGM	Management	Adoption of financial statements for the year ended 31 March 2017	For	For	Approved as regular business activity.
18-Aug-17	Hindustan Zinc Limited	AGM	Management	Ratify interim dividend of ₹ 1.90 per share and special dividend of ₹ 27.50 per share (face value ₹ 2.0)	For	For	We are fine with the dividend payout.
18-Aug-17	Hindustan Zinc Limited	AGM	Management	Reappoint Navin Agarwal as Non- Executive Non-Independent Director	For	For	Navin Agarwal, is part of the promoter family and Executive Vice Chairperson, Vedanta PLC, the ultimate holding company. He retires by rotation and his reappointment is in line with statutory requirements.
18-Aug-17	Hindustan Zinc Limited	AGM	Management	Ratify S R Batliboi & Co LLP as statutory auditors for one year and fix their remuneration	For	For	Their ratification is in line with the requirements of Section 139 of the Companies Act 2013. We are fine with the same.
18-Aug-17	Hindustan Zinc Limited	AGM	Management	Ratify remuneration of ₹ 180,000 payable to KG Goyal & Company as cost auditors for FY18	For	For	The total remuneration proposed to be paid to the cost auditors in FY18 is reasonable compared to the size and scale of operations.
18-Aug-17	Hindustan Zinc Limited	AGM	Management	Pay upto 1% of net profit as commission to Non-Executive directors for five years beginning 1 April 2017	For	For	We are fine with the commission share.
18-Aug-17	Manappuram Finance Limited	AGM	Management	Adoption of standalone and consolidated financial statements for the year ended 31 March 2017	For	For	Approved as part of routine business activities.
18-Aug-17	Manappuram Finance Limited	AGM	Management	To confirm three interim dividends of ₹ 0.5 per share each, aggregating to ₹ 1.50 per share of face value ₹ 2 each	For	For	Manappuram has paid three interim dividends of ₹ 0.5 per share each aggregating to ₹ 1.5 per share for the year ended 31 March 2017.
18-Aug-17	Manappuram Finance Limited	AGM	Management	To reappoint E.A. Kshirsagar (DIN:00121824) as director liable to retire rotation	For	For	E. A. Kshirsagar is a Chartered Accountant and a nominee director of Baring India Equity Fund. His reappointment meets all statutory requirements.
18-Aug-17	Manappuram Finance Limited	AGM	Management	To appoint Deloitte Haskins and Sells LLP as statutory auditors for a period of five years		For	Manappuram proposes to appoint Deloitte Haskins and Sells LLP as statutory auditors for a period of five years with a ratification each year. SR Batliboi & Associates LLP were the previous statutory auditors of the company for ten years. Their appointment is in line with statutory requirements of Section 139 of the Companies Act 2013.

Meeting Date	Сотралу Name	Type of meetings (AGM/EGM)	Proposal by Management or Shareholder	Proposal's description	Investee company's Management Recommendation	Vote (For/ Against/ Abstain)	Reason supporting the vote decision
18-Aug-17	Manappuram Finance Limited	AGM	Management	To reappoint V.P. Nandakumar (DIN:00044512) as MD & CEO for five years from 28 July 2017 and to fix his remuneration	For	For	V. P. Nandakumar's proposed remuneration (of ₹ 113.1 mn from ₹ 81.6 mn in FY16) is line with the size and complexity of a business like Manappuram and comparable to peers in the industry.
18-Aug-17	Manappuram Finance Limited	AGM	Management	To issue secured redeemable Non- Convertible Debentures up to ₹ 20 bn on private placement basis	For	For	The issuance of debt securities on private placement basis will be within the overall borrowing limit of ₹ 200 bn. The NBFCs has outstanding ratings of CRISIL AA-/Stable / CRISIL A1+ and ICRA AA-/Stable / ICRA A1+.
18-Aug-17	Lumax Auto Technologies Limited	AGM	Management	Adoption of financial statements for the year ended 31 March 2017	For	For	Approved as a part of routine business activity.
18-Aug-17	Lumax Auto Technologies Limited	AGM	Management	To declare final dividend of ₹ 4.7 per equity share (face value ₹ 10.0)	For	For	The total dividend for FY17 is \notin 4.7/- per share. The total dividend outflow (including dividend tax for FY17) is \notin 77.1 mn, while the dividend payout ratio is 151.2%.
18-Aug-17	Lumax Auto Technologies Limited	AGM	Management	Reappoint Anmol Jain as Managing Director	For	For	Anmol Jain (DIN: 00004993) is Managing Director and part of the promoter family. He retires by rotation, and his reappointment is in line with the statutory requirements.
18-Aug-17	Lumax Auto Technologies Limited	AGM	Management	Ratify S. R. Batliboi & Co. LLP as statutory auditors for one year and fix their remuneration	For	For	The ratification of S. R. Batliboi & Co. LLP is in line with our Voting Guidelines on Auditor (Re)appointments and complies with the requirements of Section 139 of the Companies Act 2013.
18-Aug-17	Lumax Auto Technologies Limited	AGM	Management	Ratify the remuneration of ₹ 150,000 payable to Jitender Navneet & Co., cost auditors for FY18	For	For	The remuneration of ₹ 150,000 proposed to be paid to the cost auditors in FY18 is reasonable compared to the size and scale of operations.
18-Aug-17	Aarti Drugs Limited	AGM	Management	Adoption of financial statements for the year ended 31 March 2017	For	For	Regular business activity.
18-Aug-17	Aarti Drugs Limited	AGM	Management	Declare final dividend of ₹ 1.0 per equity share (face value of ₹ 10.0)	For	For	The total dividend for FY17 is ₹ 1.0/- per share and the total dividend outflow (including dividend tax for FY17) is ₹ 0.5 bn, while the dividend payout ratio is 73.4%.
18-Aug-17	Aarti Drugs Limited	AGM	Management	Reappoint Harshit M. Savla (DIN: 00005340) as Jt. Managing Director	For	For	He retires by rotation and his reappointment is in line with all the statutory requirements.
18-Aug-17	Aarti Drugs Limited	AGM	Management	Reappoint Prakash M. Patil (DIN: 00005618) as Managing Director	For	For	He retires by rotation and his reappointment is in line with all the statutory requirements.
18-Aug-17	Aarti Drugs Limited	AGM	Management	Appoint GBCA & Associates as statutory auditors for one year and fix their remuneration	For	Against	GBCA & Associates are replacing Gokhale & Sathe as the statutory auditors. However, the proposed appointment for one year is not in line with Section 139(1) of Companies Act 2013, which states that auditors must be appointed for a term of five years. The company must issue a corrigendum to modify the auditor term and comply with the Act.
18-Aug-17	Aarti Drugs Limited	AGM	Management	Reappoint Prakash M. Patil (DIN: 00005618) as Managing Director for a period of five years with effect from 1 June 2017 and fix his remuneration	For	For	Prakash M. Patil, 69, has been on the company's board since 1985. He is promoter Chairperson, Managing Director and Chief Executive Officer. His term expired on 31 May 2017, and the company seeks approval to reappoint him for a period of five years. The maximum proposed remuneration for Prakash M. Patil can aggregate ₹ 30.0 mn. While this is much higher than the remuneration paid to him in FY17 of ₹ 12.5 mn., it is comparable to peers and is commensurate with the size and in line with the company performance. Notwithstanding this, as a good practice, companies must cap the absolute amount of incentives pavable to board members.
18-Aug-17	Aarti Drugs Limited	AGM	Management	Reappoint Rashesh C. Gogri (DIN: 00066291) as Managing Director for a period of five years with effect from 31 October 2017 and fix his remuneration	For	For	Rashesh C. Gogri,43, is part of the promoter group. His term expires on 30 October 2017, and the company seeks approval to reappoint him for a period of five years. The maximum proposed for Rashesh C. Gogri can aggregate ₹ 29.0 mn. While this is much higher than the remuneration paid to him in FY17 of ₹ 11.4 mn., it is comparable to peers and is commensurate with the size and in line with the company performance. Notwithstanding this, as a good practice, companies must cap the absolute amount of incentives payable to board members.
18-Aug-17		AGM	Management	Reappoint Harshit M. Savla (DIN: 00005340) as Joint Managing Director for a period of five years with effect from 1 June 2017 and fix his remuneration	For	For	Harshit M. Savla,55, is part of the promoter group and Joint Managing Director. His term expired on 31 May 2017, and the company seeks approval to reappoint him for a period of five years. The proposed remuneration for Harshit M. Savla aggregates ₹ 29.0 mn. The maximum proposed for Harshit M. Savla can aggregatet ₹ 29.0 mn. While this is much higher than the remuneration paid to him in FY17 of ₹ 11.4 mn., it is comparable to peers and is commensurate with the size and in line with the company performance. Notwithstanding this, as a good practice, companies must cap the absolute amount of incentives payable to board members.
18-Aug-17	Aarti Drugs Limited	AGM	Management	Reappoint Harit P. Shah (DIN: 00005501) as Whole-time Director for a period of five years with effect from 1 June 2017 and fix his remuneration	For	For	Harit P. Shah, 54, has been on the board since 1995. He has over 25 years of experience in sales, purchases and exports. His term expired on 31 May 2017, and the company seeks approval to reappoint him for a period of five years. The maximum proposed for Harit P. Shah can aggregate ₹ 29.0 m. While this is much higher than the remuneration paid to him in FY17 of ₹ 11.4 m. , it is comparable to peers and is commensurate with the size and in line with the company performance. Notwithstanding this, as a good practice, companies must cap the absolute amount of incentives payable to board members.

Meeting Date	Company Name	Type of meetings (AGM/EGM)	Proposal by Management or Shareholder	Proposal's description	Investee company's Management Recommendation	Vote (For/ Against/ Abstain)	Reason supporting the vote decision
18-Aug-17	Aarti Drugs Limited	AGM	Management	Appoint Adhish P. Patil as Chief Financial Officer to a place of profit and fix his remuneration at an annual remuneration greater than ₹ 3.0 mn	For	For	The re-appointment meets statutory requirements.
18-Aug-17	Aarti Drugs Limited	AGM	Management	Appoint Vishwa H. Savla as Vice- President, Formulations to a place of profit and fix his remuneration at an annual remuneration greater than ₹ 3.0 mn	For	For	The re-appointment meets statutory requirements.
18-Aug-17	Aarti Drugs Limited	AGM	Management	Amend the Articles of Association	For	Against	The amendment will give promoter directors - Prakash M. Patil, and Rashesh C. Gogri, a non-rotational position on the board. No individual by name should have a permanent position on the board.
18-Aug-17	Aarti Drugs Limited	AGM	Management	Increase the cap on commission to Prakash M. Patil, Rashesh C. Gogri, Harshit M. Savla, and Harit P. Shah from 2.0% to 2.4% of the net profits with effect from 1 April 2017 until 31 March 2018	For	For	The remuneration structure is proposed to be restructured; such that the cap on the commission component for Prakash M. Patil, Rashesh C. Gogri, Harshit M. Savla, Harit P. Shah increases to 2.4% of FY18's net profits (2.0% earlier). The proposed remuneration structure does not provide an absolute cap on the commission to be paid to the directors. However, we support the resolution as the company has been judicious in its payouts to directors in the past and expect to do so in the future.
18-Aug-17	Aarti Drugs Limited	AGM	Management	Ratify remuneration of ₹ 300,000 payable to GMVP & Associates LLP as cost auditors for FY18	For	For	The proposed remuneration to be paid to the cost auditor in FY18 is reasonable compared to the size and scale of operations.
18-Aug-17	Aarti Drugs Limited	AGM	Management	To charge fees from shareholders in advance for the dispatch of documents in the mode requested by them	For	Against	The company seeks shareholder's approval to charge fee in advance (estimated actual expenses) for delivery of a document requested by them through a particular mode. However, given the nature of the charge, this might become a deterrent for shareholders to seek information.
19-Aug-17	Mangalore Refinery And Petrochemicals Limited	AGM	Management	Adoption of standalone and consolidated financial statements for the year ended 31 March 2017	For	For	Approved as part of routine business activities.
19-Aug-17	Mangalore Refinery And Petrochemicals Limited	AGM	Management	Reappoint Vinod S. Shenoy as Non- Executive Non-Independent Director	For	For	Vinod Shenoy is a chemical engineer and a Director of Ministry of Petroleum and Natural Gas. His reappointment is in line with all statutory requirements.
19-Aug-17	Mangalore Refinery And Petrochemicals Limited	AGM	Management	Declare dividend of ₹ 6 per equity share of face value of ₹ 10 each	For	For	The total outflow on account of dividend is ₹ 12.7 bn. The dividend payout ratio is 34.7% for FY17.
19-Aug-17	Mangalore Refinery And Petrochemicals Limited	AGM	Management	Authorize the Board to fix the remuneration of statutory auditors for FY2017-18 appointed by the Comptroller and Auditor General of India (CAG)	For	For	For state-owned enterprises, the auditors are appointed by the Comptroller and Auditor General (CAG) of India. Their remuneration, however, is decided by the board and approved by shareholders. Audit fees in FY17 aggregated ₹ 4.4 mn (not including reimbursements), which is reasonable given the size of the company. We expect the board to remain judicious in deciding audit fees.
19-Aug-17	Mangalore Refinery And Petrochemicals Limited	AGM	Shareholder	Appoint Ms. Manjula C as Independent Director for three years beginning 31 January 2017	For	For	Ms. Manjula Cheluvegowda is a practicing advocate at the High Court of Karnataka. Her appointment is in line with all statutory requirements.
19-Aug-17	Mangalore Refinery And Petrochemicals Limited	AGM	Management	Approve remuneration of ₹ 195,000 payable to Bandyopadhyaya Bhaumik & Co, cost auditors for FY18	For	For	The total remuneration proposed to be paid to the cost auditors is reasonable compared to the size and scale of operations.
19-Aug-17	Mangalore Refinery And Petrochemicals Limited	AGM	Management	Issue Non-Convertible Debentures upto ₹ 30 bn on private placement basis	For	For	The proposed issuance will be carved out of the company's ₹ 250 bn borrowing limit, which was approved by shareholders in the July 2015 AGM.
21-Aug-17	Solar Industries India Limited		Management	Adoption of financial statements for the year ended 31 March 2017	For	For	Approved as a part of routine business activity.
21-Aug-17	Solar Industries India Limited	AGM	Management	Confirm interim dividend of ₹ 2.0 per equity share and declare final dividend of ₹ 3.0 per equity share (face value of ₹ 2.0)	For	For	The total dividend for FY17 is ₹ 5.0/- per equity share and the total dividend outflow (including dividend tax for FY17) is ₹ 0.5 bn. The dividend payout ratio at 41.1% for FY17 is lower than 44.1% in FY16.
21-Aug-17	Solar Industries India Limited	AGM	Management	Reappoint Kailashchandra Nuwal (DIN: 00374378) as Director	For	For	Kailashchandra Nuwal is Executive Vice-Chairperson. He retires by rotation and his reappointment is in line with all the statutory requirements.
21-Aug-17	Solar Industries India Limited		Management	Appoint SRBC & Co. LLP and Akshay Rathi & Associates as statutory auditors for five years and fix their remuneration		For	Their appointment is in line with the requirements of Section 139 of the Companies Act 2013. We believe the company could have avoided clubbing the appointments of two audit firms to allow shareholders to vote on each of them separately. Further, there is no clarity on the experience or background of Akshay Rathi & Associates. As a best practice, the company must provide a brief profile of the statutory audit firm and its partner and their relevant experience at the time of appointment and reappointment.
21-Aug-17	Solar Industries India Limited		Management	Reappoint Roomie Dara Vakil (DIN: 00180806) as Whole-time Director for a period of one year beginning 1 April 2017	For	For	Roomie Dara Vakil's reappointment is in line with all the statutory requirements. His FY18 proposed remuneration estimated at ₹ 4.7 mn is in line with peers and commensurate with the company's size and scale of operations. The remuneration structure does not have any variable pay component. We believe, as a board member, his pay must be aligned with the performance of the company.
21-Aug-17	Solar Industries India Limited	AGM	Management	Ratify remuneration of ₹ 110,000 payable to Khanuja Patra & Associates as cost auditors for FY18	For	For	The proposed remuneration to be paid to the cost auditors in FY18 is reasonable compared to the size and scale of operations.

Meeting Date	Company Name	Type of meetings (AGM/EGM)	Proposal by Management or Shareholder	Proposal's description	Investee company's Management Recommendation	Vote (For/ Against/ Abstain)	Reason supporting the vote decision
21-Aug-17	Indo Count Industries Limited	AGM	Management	Adoption of standalone financial statements for the year ended 31 March 2017	For	For	Approved as a part of routine business activity.
21-Aug-17	Indo Count Industries Limited	AGM	Management	Adoption of consolidated financial statements for the year ended 31 March 2017	For	For	Approved as a part of routine business activity.
21-Aug-17	Indo Count Industries Limited	AGM	Management	Confirm interim dividend of ₹ 0.4 per equity share (face value of ₹ 2.0)	For	For	Indo Count Industries paid an interim dividend of ₹ 0.4/- during the year and has proposed a final dividend of ₹ 0.4/- per equity share. The total dividend for FV17 is ₹ 0.8/- per share, while it was ₹ 0.4/- in FV16. The total dividend outflow (including dividend tax for FY17) is ₹ 0.2 bn, and the dividend payout ratio is 8.4%.
21-Aug-17	Indo Count Industries Limited	AGM	Management	Declare final dividend of ₹ 0.4 per equity share (face value of ₹ 2.0)	For	For	Indo Count Industries paid an interim dividend of ₹ 0.4/- during the year and has proposed a final dividend of ₹ 0.4/- per equity share. The total dividend for FV17 is ₹ 0.8/- per share, while it was ₹ 0.4/- in FV16. The total dividend outflow (including dividend tax for FY17) is ₹ 0.2 bn, and the dividend payout ratio is 8.4%.
21-Aug-17	Indo Count Industries Limited	AGM	Management	Reappoint Kailash R. Lalpuria (DIN: 00059758) as Director	For	For	He retires by rotation and his reappointment is in line with all the statutory requirements.
21-Aug-17	Indo Count Industries Limited	AGM	Management	Appoint Suresh Kumar Mittal & Co. as statutory auditors for a term of five years and fix their remuneration	For	For	The proposed appointment for five years is in line with the requirements of Section 139 of the Companies Act 2013.
21-Aug-17	Indo Count Industries Limited	AGM	Management	To charge fees from shareholders in advance for the dispatch of documents in the mode requested by them	For	For	This will help the company to use the technology and save certain unnecessary expenses. But the company should make sure that none of the minority shareholders should be at disadvantage in receiving information.
21-Aug-17	Fiem Industries Limited	AGM	Management	Adoption of standalone and consolidated financial statements for the year ended 31 March 2017	For	For	Approved as a part of routine business activity.
21-Aug-17	Fiem Industries Limited	AGM	Management	To declare final dividend of ₹ 8.0 per share of face value ₹ 10.0	For	For	The total dividend outflow including dividend tax for FY17 is ₹ 0.1 bn. The dividend payout ratio is 38.5%.
21-Aug-17	Fiem Industries	AGM	Management	Reappoint Ms. Seema Jain (DIN: 00013523) as an Executive Director	For	For	Ms. Seema Jain is an Executive Director. She is liable to retire by rotation and her reappointment is in line with all statutory requirements.
21-Aug-17	Fiem Industries Limited	AGM	Management	Reappoint J S S Rao (DIN: 00014320) as an Executive Director	For	For	J S S Rao has attended 33% of the board meetings held in FY17 and 59% of the board meetings held over a three-year period. We expect directors to take their responsibilities seriously and attend all meetings going ahead.
21-Aug-17	Fiem Industries Limited	AGM	Management	Appoint V. Sachdeva & Associates as statutory auditors for a period of five years and fix their remuneration	For	For	V. Sachdeva & Associates' appointment is in line with the requirements of Section 139 of the Companies Act 2013. V. Sachdeva & Associates is a Chartered Accountant firm based in New Delhi.
21-Aug-17	Fiem Industries Limited	AGM	Management	Approve remuneration of ₹ 0.25 mn for Krishan Singh Berk as cost auditors for FY18	For	For	The total remuneration proposed is reasonable compared to the size and scale of the company's operations.
21-Aug-17	Fiem Industries Limited	AGM	Management	Reappoint J S S Rao as Whole-time Director for three years from 1 December 2017 and fix his remuneration	For	For	The proposed remuneration, estimated at $\overline{\mathbf{x}}$ 11.2 mn, is commensurate with the size and complexity of the business.
21-Aug-17	Fiem Industries Limited	AGM	Management	Reappoint Kashi Ram Yadav (DIN: 02379958) as Whole-time Director for three years from 25 October 2017 and fix his remuneration	For	For	The proposed remuneration of ₹ 10.5 mn is commensurate with the size and complexity of the business and in line with the peers.
22-Aug-17	Larsen & Toubro Limited	AGM	Management	Adoption of financial statements for the year ended 31 March 2017	For	For	Approved as part of routine business activities.
22-Aug-17	Larsen & Toubro Limited	AGM	Management	Approve final dividend of ₹ 21 per share (pre-bonus) of face value ₹ 2.0 each	For	For	The total dividend payout (including dividend distribution tax) for FY17 aggregates to ₹ 22.8 bn. The dividend payout ratio for FY17 was 41.7%.
22-Aug-17	Larsen & Toubro Limited	AGM	Management	Reappoint Sushobhan Sarker as a Director	For	For	Sushobhan Sarker (DIN: 00088276) is a nominee director of Life Insurance Corporation of India (LIC). He retires by rotation and his reappointment is in line with the statutory requirements.
22-Aug-17	Larsen & Toubro Limited	AGM	Management	Reappoint Shailendra Roy as a Director	For	For	Shailendra Roy (DIN: 02144836) is Senior Executive VP (Power, Heavy Engineering & Defence) in L&T. He retires by rotation and his reappointment is in line with the statutory requirements.
22-Aug-17	Larsen & Toubro Limited	AGM	Management	Reappoint R. Shankar Raman as a Director	For	For	R. Shankar Raman (DIN: 00019798) is the CFO of L&T. He retires by rotation and his reappointment is in line with the statutory requirements.
22-Aug-17	Larsen & Toubro Limited	AGM	Management	Reappoint Subodh Bhargava as an Independent Director for five years w.e.f 30 March 2017	For	For	This is in line with statutory requirements.
22-Aug-17	Larsen & Toubro Limited	AGM	Management	Reappoint S. N. Subrahmanyan as CEO & MD for a period of five years w.e.f 1 July 2017 and fix his remuneration	For	For	As part of the company's succession plan, S. N. Subrahmanyan (currently deputy MD) is being elevated as the CEO & MD. His proposed remuneration of ₹ 287.3 mn is high, but comparable to index peers. We also recognize that he is a seasoned professional, with years of experience working in L&T and the infrastructure domain. His expertise and leadership will be beneficial for the company.
22-Aug-17	Larsen & Toubro Limited	AGM	Shareholder	Appoint Jayant Damodar Patil as a Director	For	For	Jayant Damodar Patil (DIN: 00090360) is Senior Executive VP (Defence) in L&T. His appointment is in line with the statutory requirements. After his appointment (along with Arvind Gupta), the board size increases to 22 members. With such a large board size, consensus on many critical issues may be difficult to achieve.

Meeting Date	Company Name	Type of meetings (AGM/EGM)	Proposal by Management or Shareholder	Proposal's description	Investee company's Management Recommendation	Vote (For/ Against/ Abstain)	Reason supporting the vote decision
22-Aug-17	Larsen & Toubro Limited	AGM	Shareholder	Appoint Arvind Gupta as a Director	For	For	Arvind Gupta (DIN: 01252184) is a nominee director of SUUTI. His appointment is in line with the statutory requirements.
22-Aug-17	Larsen & Toubro Limited	AGM	Management	Appoint Jayant Damodar Patil as Whole Time Director for a period of five years w.e.f 1 July 2017 and fix his remuneration	For	For	His proposed pay of ₹ 73.8 mn is in line with similar sized peers and is commensurate with the size and scale of operations.
22-Aug-17	Larsen & Toubro Limited	AGM	Management	Approve issuance of equity linked securities up to ₹ 40 bn or \$600 mn, whichever is higher		For	Based on current market price, the issuance will result in a maximum dilution of ~3.6% for existing shareholders. The capital infusion will help L&T fund its growth and expansion plans.
22-Aug-17	Larsen & Toubro Limited	AGM	Management	Approve issuance of non-convertible debentures (NCDs) of up to ₹ 60 bn	For	For	The issuance will be within the approved borrowing limit ($\mathbf{\xi}$ 20 bn over and above the aggregate of paid-up capital and free reserves of the company).
22-Aug-17	Larsen & Toubro Limited	AGM	Management	Ratify appointment of Deloitte Haskins & Sells as statutory auditors for FY18	For	For	Deloitte Haskins & Sells LLP was appointed as auditors in FY16. The ratification of their appointment is in line with the statutory requirements.
22-Aug-17	Larsen & Toubro Limited	AGM	Management	Approve remuneration of ₹ 1.2 mn for R. Nanabhoy & Co. as cost auditors for FY18	For	For	The remuneration to be paid to the cost auditor is reasonable compared to the size and scale of the company's operations.
22-Aug-17	Tata Motors Limited	AGM	Management	 a) Adoption of standalone financial statements for the year ended 31 March 2017; b) Adoption of consolidated financial statements for the year ended 31 March 2017 	For	For	Regular business activity.
22-Aug-17	Tata Motors Limited	AGM	Management	Reappoint Dr. Ralph Speth (DIN: 03318908) as a Non-Executive Non- Independent Director	For	For	Dr. Ralf Speth, 62, has been the CEO of Jaguar Land Rover for the past seven years. His reappointment meets all statutory requirements.
22-Aug-17	Tata Motors Limited	AGM	Management	Appoint BSR & Co. LLP as statutory auditors for a period of five years and fix their remuneration	For	For	BSR & Co. LLP's appointment is in line with our Voting Guidelines on Auditor (Re)appointments and with the requirements of Section 139 of the Companies Act 2013.
22-Aug-17	Tata Motors Limited	AGM	Shareholder	Appoint Natarajan Chandrasekaran (DIN: 00121863) as a Non-Executive Non- Independent Director	For	For	Natarajan Chandrasekaran, 54, represents Tata Sons on the board. Prior to joining Tata Sons, he was the MD & CEO of Tata Consultancy Services. His appointment meets all statutory requirements.
22-Aug-17	Tata Motors Limited	AGM	Shareholder	Appoint Om Prakash Bhatt (DIN: 00548091) as an Independent Director for five years, w.e.f. 9 May 2017	For	For	Om Prakash Bhatt, 66, holds a Bachelors' degree in Science and Masters' degree in English Literature. He is the former chairperson of State Bank Group. He is also on the board of HUL, TCS, Tata Steel Ltd. And Standard Chartered PLC, UK. His appointment meets all statutory requirements.
22-Aug-17	Tata Motors Limited	AGM	Management	Reappoint Satish Borwankar (DIN: 00004695) as an Executive Director and COO for two years, w.e.f. 16 July 2017	For	For	Satish Borwankar, 65, has been on the board of Tata Motors for past five years. The proposed remuneration is likely to range between ₹ 29.0 mn and ₹ 45.8 mn, which is commensurate with the size and complexity of the business, and comparable to peers. The disclosures made by Tata Motors are superior to the disclosures made in similar resolutions by other companies. We encourage other companies to emulate such disclosure levels.
22-Aug-17	Tata Motors Limited	AGM	Management	Approve remuneration of ₹ 0.5 mn for Mani & Co. as cost auditors for FY18	For	For	The total remuneration proposed is reasonable compared to the size and scale of the company's operations.
22-Aug-17	Tata Motors Limited	AGM	Management	Issuance of Non-Convertible Debentures (NCDs) on a private placement basis upto ₹ 30.0 bn	For	For	The NCDs a within the overall borrowing limit of ₹ 300.0 bn, for tenors ranging between 2 to 10 years and expected borrowing rate will be lower than 1-year MCLR rate of SBI (currently 8.0%) plus a spread of 100 bps.
22-Aug-17	Tata Motors Limited- Class A	AGM	Management	a) Adoption of standalone financial statements for the year ended 31 March 2017; b) Adoption of consolidated financial statements for the year ended 31 March 2017		For	Regular business activity.
22-Aug-17	Tata Motors Limited- Class A	AGM	Management	Reappoint Dr. Ralph Speth (DIN: 03318908) as a Non-Executive Non- Independent Director	For	For	Dr. Ralf Speth, 62, has been the CEO of Jaguar Land Rover for the past seven years. His reappointment meets all statutory requirements.
22-Aug-17	Tata Motors Limited- Class A	AGM	Management	Appoint BSR & Co. LLP as statutory auditors for a period of five years and fix their remuneration		For	BSR & Co. LLP's appointment is in line with our Voting Guidelines on Auditor (Re)appointments and with the requirements of Section 139 of the Companies Act 2013.
22-Aug-17	Tata Motors Limited- Class A	AGM	Shareholder	Appoint Natarajan Chandrasekaran (DIN: 00121863) as a Non-Executive Non- Independent Director	For	For	Natarajan Chandrasekaran, 54, represents Tata Sons on the board. Prior to joining Tata Sons, he was the MD & CEO of Tata Consultancy Services. His appointment meets all statutory requirements.
22-Aug-17	Tata Motors Limited- Class A	AGM	Shareholder	Appoint Om Prakash Bhatt (DIN: 00548091) as an Independent Director for five years, w.e.f. 9 May 2017	For	For	Om Prakash Bhatt, 66, holds a Bachelors' degree in Science and Masters' degree in English Literature. He is the former chairperson of State Bank Group. He is also on the board of HUL, TCS, Tata Steel Ltd. And Standard Chartered PLC, UK. His appointment meets all statutory requirements.
22-Aug-17	Tata Motors Limited- Class A		Management	Reappoint Satish Borwankar (DIN: 00004695) as an Executive Director and COO for two years, w.e.f. 16 July 2017		For	Satish Borwankar, 65, has been on the board of Tata Motors for past five years. The proposed remuneration is likely to range between ₹ 29.0 mn and ₹ 45.8 mn, which is commensurate with the size and complexity of the business, and comparable to peers. The disclosures made by Tata Motors are superior to the disclosures made in similar resolutions by other companies. We encourage other companies to emulate such disclosure levels.
22-Aug-17	Tata Motors Limited- Class A		Management	Approve remuneration of ₹ 0.5 mn for Mani & Co. as cost auditors for FY18		For	The total remuneration proposed is reasonable compared to the size and scale of the company's operations.
22-Aug-17	Tata Motors Limited- Class A	AGM	Management	Issuance of Non-Convertible Debentures (NCDs) on a private placement basis upto ₹ 30.0 bn		For	The NCDs a within the overall borrowing limit of ₹ 300.0 bn, for tenors ranging between 2 to 10 years and expected borrowing rate will be lower than 1-year MCLR rate of SBI (currently 8.0%) plus a spread of 100 bps.

Ite	ше	ings ()	y tor er		any's nt ition	ainst/	sion
Meeting Date	Company Name	Type of meetings (AGM/EGM)	Proposal by Management or Shareholder	Proposal's description	Investee company Management Recommendation	Vote (For/ Against/ Abstain)	Reason supporting the vote decision
22-Aug-17	Larsen & Toubro Limited	Court convened	Management	Approve amalgamation of Spectrum Infotech Private Limited (SIPL), a wholly owned subsidiary, with L&T	For	For	SIPL is engaged in technology and product development of electronic components in the areas of defence, avionics and aerospace engineering. The merger will complement L&T's enhanced focus on the defence sector. As per the scheme, there will be no issuance of shares and the entire equity share capital of SIPL will be cancelled. The merged entity will benefit from reduced overheads and administrative expenses. There will be no change in the economic interest in SIPL for the shareholders.
23-Aug-17	Bayer Cropscience Limited	AGM	Management	Adoption of financial statements for the year ended 31 March 2017	For	For	Approved as a part of routine business activity.
23-Aug-17	Bayer Cropscience Limited	AGM	Management	Approve dividend of ₹ 17 per share of face value ₹ 10.0 each	For	For	The total dividend payout (including dividend distribution tax) for FY17 aggregates to ₹ 0.7 bn. The dividend payout ratio for FY17 was 24.9%.
23-Aug-17	Bayer Cropscience Limited	AGM	Management	Reappoint Peter Mueller as a Director	For	For	Peter Mueller (DIN: 03582162) is the Finance Head of Bayer AG (holding company). He has attended four out of five board meetings (80%) in FY17.
23-Aug-17	Bayer Cropscience Limited	AGM	Management	Appoint Deloitte Haskins & Sells LLP as statutory auditors for a period of five years and fix their remuneration	For	For	Deloitte Haskins & Sells LLP are replacing Price Waterhouse as the statutory auditors. The appointment is in line with the statutory requirements.
23-Aug-17	Bayer Cropscience Limited	AGM	Shareholder	Appoint Ms. Miriam Colling-Hendelkens as a Director	For	For	Ms. Miriam Colling-Hendelkens (DIN: 07839649) is the Patents Head of Bayer Group. Her appointment is in line with the statutory requirements.
23-Aug-17	Bayer Cropscience Limited	AGM	Management	Approve remuneration of ₹ 0.55 mn for D. C. Dave & Co as cost auditors for FY18	For	For	The remuneration to be paid to the cost auditor is reasonable compared to the size and scale of the company's operations.
23-Aug-17	Bayer Cropscience Limited	AGM	Management	Approve related party transactions with Bayer AG aggregating up to ₹ 18 bn each year	For	For	In the 2015 AGM, the company had taken shareholder approval to enter into related party transactions (pertaining primarily to purchase and sale of goods) with Bayer Cropscience AG (BCS AG) aggregating up to ₹ 18 bn each financial year. BCS AG and Bayer AG are both part of the promoter group. Pursuant to an internal restructuring, Bayer AG will now control all operations for BCS AG. Consequently, all transactions which were earlier being conducted with BCS AG will now be conducted with Bayer AG. The company is therefore seeking fresh approval to transfer the existing RPT approvals with BCS AG to Bayer AG. Given that the limits and nature of transactions remain unchanged, there will be no material impact on minority shareholders.
23-Aug-17	Bayer Cropscience Limited	AGM	Management	Approve related party transactions with Bayer Vapi Private Ltd (BVPL) aggregating up to ₹ 6 bn each year	For	For	BVPL is part of the promoter group. It is engaged in the manufacture of active ingredients and its intermediaries for use in a wide array of agriculture and environment protection products. Currently, Bayer Cropscience India is purchasing certain active ingredients (API) from BVPL. Considering the technical knowledge possessed by BVPL, the company also intends to procure formulations from BVPL. In the last three years, the transactions with BVPL have been negligible. The company expects this to ramp up and proposes a cap of \mathfrak{F} 6 he ach year on the RPTs with BVPL. All transactions will be in the ordinary course of business and at arms-length.
23-Aug-17	IRB Infrastructure Developers Limited	AGM	Management	Adoption of standalone and consolidated financial statements for the year ended 31 March 2017	For	Abstain	Passive, non-directional holding as part of arbitrage exposure.
23-Aug-17	IRB Infrastructure Developers Limited	AGM	Management	Confirm two interim dividends aggregating to ₹ 5 per equity share of ₹ 10 each	For	Abstain	Passive, non-directional holding as part of arbitrage exposure.
23-Aug-17	IRB Infrastructure Developers Limited	AGM	Management	Reappoint Sudhir Rao Hoshing (DIN 02460530) as director, liable to retire by rotation	For	Abstain	Passive, non-directional holding as part of arbitrage exposure.
23-Aug-17	IRB Infrastructure Developers Limited	AGM	Management	Ratify Gokhale & Sathe as statutory auditors for a period of one year	For	Abstain	Passive, non-directional holding as part of arbitrage exposure.
23-Aug-17	IRB Infrastructure Developers Limited	AGM	Management	Appoint B S R & Co. LLP as statutory auditors for a period of five years	For	Abstain	Passive, non-directional holding as part of arbitrage exposure.
23-Aug-17	IRB Infrastructure Developers Limited	AGM	Management	Appoint Mukeshlal Gupta (DIN 02121698) as Joint Managing Director for five years from 30 May 2017	For	Abstain	Passive, non-directional holding as part of arbitrage exposure.
23-Aug-17	IRB Infrastructure Developers Limited	AGM	Management	Reappoint Virendra D. Mhaiskar (DIN 00183554) as Managing Director for five years from 07 September 2017	For	Abstain	Passive, non-directional holding as part of arbitrage exposure.
23-Aug-17	IRB Infrastructure Developers Limited	AGM	Management	Option to lenders for conversion of loans / or interest payable into fully paid-up equity shares in the event of default	For	Abstain	Passive, non-directional holding as part of arbitrage exposure.
23-Aug-17	IRB Infrastructure Developers Limited	AGM	Management	Ratify ₹ 100,000 paid to Ms. Netra Shashikant Apte, Cost accountant as cost auditor for FY17	For	Abstain	Passive, non-directional holding as part of arbitrage exposure.
24-Aug-17	Bajaj Finance Limited	Postal Ballot	Management	To issue securities to Qualified Institutional Buyers (QIB) through Qualified Institutional Placement (QIP) for an amount not exceeding ₹ 45.0 bn	For	For	Approved for growth capital.
24-Aug-17	CL Educate Limited	AGM	Management	Adoption of financial statements for the year ended 31 March 2017	For	For	Approved as a part of routine business activity.
24-Aug-17	CL Educate Limited	AGM	Management	Reappoint Satya Narayanan R as an Executive Director	For	For	Satya Narayanan. R is the promoter chairperson. He retires by rotation and his reappointment is in line with statutory requirements.

Meeting Date	Company Name	Type of meetings (AGM/EGM)	Proposal by Management or Shareholder	Proposal's description	Investee company's Management Recommendation	Vote (For/ Against/ Abstain)	Reason supporting the vote decision
24-Aug-17	CL Educate Limited	AGM	Management	Ratify Haribhakti & Co. LLP as statutory auditors for FY18 and fix their remuneration	For	For	The company proposes to ratify Haribhakti & Co. LLP as statutory auditors for FY18. Haribhakti & Co. LLP have been the statutory auditors of the company since FY12 and were reappointed for a period of five years in the FY14 AGM. Their appointment is in line with all statutory requirements.
24-Aug-17	CL Educate Limited	AGM	Shareholder	Appoint Madhumita Ganguli (DIN: 00676830) as an Independent Director for a period of five years from 2 July 2017	For	For	Ms. Madhumita Ganguli, was Nominee Director (nominee of Housing Development Finance Corporation Limited (HDFC Ltd.) between 16 September 2014 and 7 April 2015. HDFC Limited has exited CL Educate in FY17. Ms. Madhumita Ganguli is a member of the Executive Management, HDFC Ltd. Her appointment is in line with statutory requirements.
24-Aug-17	CL Educate Limited	AGM	Shareholder	Appoint Paresh Surendra Thakker (DIN: 00120892) as an Independent Director for a period of five years from 2 July 2017	For	For	Paresh Surendra Thakker is the Co-founder, Valuequest Capital LLP. His appointment is in line with statutory requirements.
24-Aug-17	CL Educate Limited	AGM	Management	Adoption of a new set of Articles of Association (AoA) of the company containing regulations in line with the listing regulations	For	For	The existing AoA of the company are based on the Companies Act, 2013. The company needs to modify the AoA after the listing of the company, to alignit with the general framework of the listing regulations. Shareholders will be required to visit the company's premises to understand the alterations and review the revised AoA. The company could have been more shareholder- friendly and made the proposed changes to the AoA available in the notice.
24-Aug-17	CL Educate Limited	AGM	Management	Ratify remuneration paid/payable (plus service tax and out of pocket expenses) for Sunny Chhabra and Company, as cost auditors for FY16, FY17 & FY18	For	For	The company had paid $\overline{\mathbf{C}}$ 0.1 mn to Sunny Chhabra and Company as cost auditors for FY16 & FY17. The company proposes to pay $\overline{\mathbf{C}}$ 0.12 mn to Sunny Chhabra and Company as cost auditors for FY18. The total remuneration proposed to be paid to the cost auditors in FY18 is reasonable compared to the size and scale of the company's operations.
24-Aug-17	CL Educate Limited	AGM	Management	Ratify the amended and restated Career Launcher Employee Stock Options Plan 2014' (CL ESOP Plan 2014), and approve the renewal of the ESOP Scheme for a period of one year commencing from 5 September 2017	For	For	The amended CL ESOP Plan 2014 was approved prior to the company's Initial Public Offering (IPO). The company now seeks shareholder ratification to grant options under CL ESOP Plan 2014 in accordance with SEBI (Share based Employee Benefits) Regulations, 2014 post the IPO. The company also seeks shareholder approval to renew the plan for a period of one year from 5 September 2017. Under the CL ESOP Plan 2014, 0.013 mn options remain to be granted. The vesting period will be four years and the stock options will be valued at fair value. The exercise price will be the fair market value of the company as a result of which there will be limited impact on the P&L. Further, the scheme size is small, and will result in a marginal dilution of 0.1%.
24-Aug-17	CL Educate Limited	AGM	Management	Ratify and approve related party transactions with of CL Media Private Limited and promoters and Career Launcher Infrastructure Private Limited and Nalanda Foundation for five years	For	For	The company seeks shareholder approval for the following related party transactions as a matter of abundant caution and good corporate governance. All the transactions are in the ordinary course of business and at an arm's length basis and do not require the shareholder's approval. CL Media Private Limited, a wholly owned subsidiary will pay a remuneration of ₹ 4.8 mn and ₹ 5.5. Mn to Sreenivasan R and R. Shiva Kumar(promoters) respectively. Their remuneration will be subject to annual increment subject to a maximum of 20% per annum. Further there is a lease and revenue sharing arrangement between Career Launcher Infrastructure Private Limited, Step down Wholly Owned Subsidiary and Nalanda Foundation, a Group Entity that has been capped at ₹ 2.5 mn per annum. Given that CL Media Private Limited and Career Launcher Infrastructure Private Limited are wholly owned subsidiary and step down wholly owned subsidiary respectively, there will be no material impact on the consolidated financials.
24-Aug-17	CL Educate Limited	AGM	Management	Change designation of Gopal Jain (DIN: 00032308) to Non-Executive Non- Independent Director from Non-Executive Nominee Director	For	For	Gopal Jain is the Co-founder of Gaja Capital. He has been on the board since 6 March 2008 as Nominee Director, of Gaja Capital. Gaja capital now owns less than 10% stake in the company. His designation changed from Non-Executive Nominee Director to Non-Executive Non-Independent Director from 24 July 2017.
24-Aug-17	NCC Limited	AGM	Management	Adoption of financial statements for the year ended 31 March 2017	For	For	Approved as regular business activity.
24-Aug-17	NCC Limited	AGM	Management	Approve dividend of ₹ 0.4 per share of face value ₹ 2.0 each	For	For	We are fine with the dividend payout.
24-Aug-17	NCC Limited	AGM	Management	Reappoint J V Ranga Raju as a Director	For	For	Mr J V Ranga Raju is one of the Promoter Directors and heads the projects in the Karnataka Region. NCC is executing a number of projects in the State of Karnataka. We are fine with his reappointment.
24-Aug-17	NCC Limited	AGM	Management	Reappoint N R Alluri as a Director	For	For	Mr N R Alluri is also one of the Promoter Directors. He heads the International Division. We are fine with his reappointment.
	NCC Limited	AGM	Management	Appoint S R Batliboi & Associates LLP as statutory auditors for a period of five years and fix their remuneration	For	For	S R Batliboi & Associates LLP are replacing M. Bhaskara Rao & Co and Deloitte Haskins & Sells as the statutory auditors. The appointment is in line with the statutory requirements.
	NCC Limited	AGM	Management	Reappoint A A V Ranga Raju as MD for a period of five years w.e.f 1 April 2017 and fix his remuneration	For	For	A A V Ranga Raju is part of the promoter group and the initial founding team of NCC. We are fine with his reappointment and remuneration.
24-Aug-17	NCC Limited	AGM	Management	Reappoint A G K Raju as Executive Director for a period of five years w.e.f 1 April 2017 and fix his remuneration	For	For	A G K Raju is part of the promoter group and the initial founding team of NCC. We are fine with his reappointment and remuneration.

Meeting Date	Company Name	Type of meetings (AGM/EGM)	Proposal by Management or Shareholder	Proposal's description	Investee company's Management Recommendation	Vote (For/ Against/ Abstain)	Reason supporting the vote decision
	NCC Limited	AGM	Management	Reappoint J V Ranga Raju as Executive Director for a period of five years w.e.f 1 April 2017 and fix his remuneration	For	For	We are fine with the same.
	NCC Limited	AGM	Management	Ratify remuneration of ₹ 0.2 mn paid to Vajralingam & Co as cost auditors for FY17	For	For	The remuneration to be paid to the cost auditor is reasonable compared to the size and scale of the company's operations.
24-Aug-17	Limited	AGM	Management	 a) Adoption of standalone financial statements for the year ended 31 March 2017; b) Adoption of consolidated financial statements for the year ended 31 March 2017 	For	For	Approved as a part of routine business activity.
24-Aug-17	Navkar Corporation Limited	AGM	Management	Reappoint Capt. Dinesh Gautama (DIN: 02384688) as a Director retiring by rotation	For	For	Capt. Dinesh Gautama is Chief Executive Officer. His reappointment is in line with all the statutory requirements.
24-Aug-17	Navkar Corporation Limited	AGM	Management	Ratify S. K. Patodia & Associates as statutory auditors for one year and fix their remuneration	For	For	S. K. Patodia & Associates' reappointment is in line with the requirements of Section 139 of the Companies Act 2013.
24-Aug-17	Navkar Corporation Limited	AGM	Shareholder	Appoint Ashok Kumar Thakur (DIN: 07573726) as an Independent Director for a term of five years beginning 25 January 2017	For	For	Ashok Kumar Thakur, 62, is Vice President – Finance with Nirmal Lifestyle Limited. His appointment is in line with all the statutory requirements.
24-Aug-17	Navkar Corporation Limited	AGM	Management	Reappoint Shantilal Mehta (DIN: 00134162) as Chairperson and Managing Director for a period of three years with effect from 1 October 2017 and fix his remuneration	For	For	Shantilal Mehta, 64, is Managing Director and the company's promoter. His proposed remuneration is estimated at ₹ 8.07 mn (maximum up to ₹ 12.10 mn). The proposed remuneration is commensurate with the size and complexity of the business and in line with peers.
24-Aug-17	Navkar Corporation Limited	AGM	Management	lssue securities up to ₹ 5.0 bn	For	For	If Navkar Corporation were to raise the entire ₹ 5.0 bn at the current market price of ₹ 199.2, it would have to issue ~25.1 mn shares: this would result in an equity dilution of 15% on the post issuance share capital. Navkar Corporation will be required to raise funds to meet the needs of its growing business and to augment its capital base.
24-Aug-17	Navkar Corporation Limited	AGM	Management	To approve increase in the authorized share capital from ₹ 1.6 bn to ₹ 1.7 bn	For	For	The present authorized share capital is ₹ 1.6 bn divided into 155.0 mn equity shares of ₹ 10.0 each and 5.0 mn Cumulative Redeemable Preference Shares of ₹ 10 each and the paid-up capital is ₹ 1.45 bn. To meet its growth objectives and to strengthen its capital adequacy position, the company may be required to raise long term resources by issuing equity shares. The existing authorized share capital of the company may not be sufficient for further issues. The increase in authorized capital would also require consequential amendments to the existing Clause V of the Memorandum of Association of the company.
25-Aug-17	Somany Ceramics Limited	AGM	Management	Adoption of financial statements for the year ended 31 March 2017	For	For	Approved as a part of routine business activity.
25-Aug-17	Somany Ceramics Limited	AGM	Management	Declare final dividend of ₹ 2.7 per equity share (face value of ₹ 2.0)	For	For	The total dividend for FY17 is ₹ 2.7/- per equity share and the total dividend outflow (including dividend tax for FY17) is ₹ 137.7 mn. The dividend payout ratio at 16.0%, is low.
25-Aug-17	Somany Ceramics Limited	AGM	Management	Reappoint Abhishek Somany (DIN: 00021448) as Managing Director	For	For	He retires by rotation and his reappointment is in line with all the statutory requirements.
25-Aug-17	Somany Ceramics Limited	AGM	Management	Appoint Singhi & Co. as statutory auditors for five years and fix their remuneration	For	For	Singhi & Co. 's appointment is in line with the requirements of Section 139 of the Companies Act 2013.
25-Aug-17	Somany Ceramics Limited	AGM	Management	Reappoint Shreekant Somany (DIN: 00021423) as Chairperson and Managing Director for a period of three years beginning 1 September 2017 and fix his remuneration	For	For	Shreekant Somany's reappointment is in line with all the statutory requirements. His FY18 proposed remuneration estimated at $₹$ 86.9 mn, is high. However, we observe that his remuneration in the past has been in line with industry peers and aligned with the overall performance of the company as a large portion of his proposed remuneration is variable, and linked with the company's performance. But, as the company grows, we recommend that the absolute amount of commission payable is capped. We expect the company will be prudent while paying his remuneration and that it will be commensurate with size and performance in the future.
25-Aug-17	Somany Ceramics Limited	AGM	Management	Reappoint Abhishek Somany (DIN: 00021448) as Managing Director for a period of five years beginning 1 June 2017 and fix his remuneration		For	Abhishek Somany's reappointment is in line with all the statutory requirements. His FY18 proposed remuneration estimated at ₹ 91.8 mn, is high. However, we observe that his remuneration in the past has been in line with industry peers and aligned with the overall performance of the company as a large portion of his proposed remuneration is variable, and linked with the company's performance. We recommend that the company cap the absolute amount of commission payable to him. We expect the company will be prudent while paying his remuneration and that it will be commensurate with size and performance in the future.
27-Aug-17	Ashapura Intimates Fashion Limited	Postal Ballot	Management	To issue four warrants amounting to ₹ 108.0 mn on preferential basis to HT Media Limited	For	For	The company proposes to issue convertible warrants to HT Media Limited (HTML) to meet funding requirements towards brand building through advertising in the print and non-print media by leveraging on HT Media's platforms. The post issuance dilution on account of the preferential issue of warrants will be 1.32% on the expanded capital (considering all issuances). Assuming a share price of ₹ 405.94 (as per SEBI ICDR Regulations), the issue will raise ~Rs. 108.0 mn, assuming full conversion. The company should have disclosed the terms of agreement with HT Media.

Meeting Date	Company Name	Type of meetings (AGM/EGM)	Proposal by Management or Shareholder	Proposal's description	Investee company's Management Recommendation	Vote (For/ Against/ Abstain)	Reason supporting the vote decision
27-Aug-17	Ashapura Intimates Fashion Limited	Postal Ballot	Management	To issue non-convertible debentures or bonds on a private placement basis for an amount not exceeding ₹ 250 mn	For	For	The NCDs / bonds issued will be within the overall borrowing limits of the company. Ashapura Intimates Fashion Ltd. Has an outstanding rating of CRISIL BBB+ / Assigned.
28-Aug-17	Voltas Limited	AGM	Management	Adoption of standalone financial statements for the year ended 31 March 2017	For	For	Approved as part of routine business activities.
28-Aug-17	Voltas Limited	AGM	Management	Adoption of consolidated financial statements for the year ended 31 March 2017	For	For	Approved as part of routine business activities.
28-Aug-17	Voltas Limited	AGM	Management	To declare final dividend of ₹ 3.5 per share of face value ₹ 1.0		For	The total dividend outflow including dividend tax for FY17 is ₹ 1.4 bn. The dividend payout ratio for FY17 is 28.7%.
28-Aug-17	Voltas Limited	AGM	Management	Not fill casual vacancy caused by the retirement of Ishaat Hussain (DIN: 00027891)		For	Ishaat Hussain does not seek re-election in view of his retirement effective 2 September 2017 as per the Retirement Age Policy adopted by the board.
28-Aug-17	Voltas Limited	AGM	Management	Appoint S R B C & Co LLP as statutory auditors for a period of five years and fix their remuneration	For	For	S R B C & Co LLP's appointment is in line with our Voting Policy on Auditor Appointment and with the requirements of Section 139 of the Companies Act 2013.
28-Aug-17	Voltas Limited	AGM	Shareholder	Appoint Hemant Bhargava (DIN: 01922717) as Non-Executive Non- Independent Director	For	For	Hemant Bhargava is the Managing Director of Life Insurance Corporation of India. He is LIC's representative on the board of the company. He was appointed as the Additional Director from 23 May 2017. He is liable to retire by rotation and his appointment is in line with all statutory requirements.
28-Aug-17	Voltas Limited	AGM	Shareholder	Appoint Arun Kumar Adhikari (DIN: 00591057) as an Independent Director for five years from 8 June 2017	For	For	Arun Kumar Adhikari works as a Senior Advisor with McKinsey & Company supporting the Consumer Practice and works with their clients on Marketing and Sales strategy related areas. He also works as an Advisor with Aditya Birla Group on their consumer facing businesses in telecom and financial services. He is liable to retire by rotation and his appointment is in line with all statutory requirements.
28-Aug-17	Voltas Limited	AGM	Management	Approve remuneration of ₹ 0.4 mn for Sagar & Associates as cost auditors for the financial year ending 31 March 2018	For	For	The total remuneration proposed is reasonable compared to the size and scale of the company's operations.
28-Aug-17	L&T Finance Holdings Limited	AGM	Management	Adoption of standalone & consolidated financial statements for the year ended 31 March 2017		Abstain	Passive, non-directional holding as part of arbitrage exposure
28-Aug-17	L&T Finance Holdings Limited	AGM	Management	Declare dividend of ₹ 0.8 per share (FV ₹ 10)	For	Abstain	Passive, non-directional holding as part of arbitrage exposure
28-Aug-17	L&T Finance Holdings Limited	AGM	Management	Reappoint R. Shankar Raman as (DIN: 00019798), Director as director liable to retire by rotation	For	Abstain	Passive, non-directional holding as part of arbitrage exposure
28-Aug-17	L&T Finance Holdings Limited	AGM	Management	Ratify appointment of B. K. Khare & Co. and Deloitte Haskins & Sells LLP as joint statutory auditors	For	Abstain	Passive, non-directional holding as part of arbitrage exposure
28-Aug-17	L&T Finance Holdings Limited	AGM	Shareholder	Appoint Nishi Vasudeva (DIN: 03016991) as Independent Director for five years upto 14 June 2022		Abstain	Passive, non-directional holding as part of arbitrage exposure
28-Aug-17	L&T Finance Holdings Limited	AGM	Shareholder	Appoint Vaishali Kasture (DIN: 01837395), as Independent Director for five years upto 14 June 2022	For	Abstain	Passive, non-directional holding as part of arbitrage exposure
28-Aug-17	L&T Finance Holdings Limited	AGM	Management	Appoint Pavninder Singh (DIN: 03048302) of Bain Capital as Nominee Director, not liable to retire by rotation	For	Abstain	Passive, non-directional holding as part of arbitrage exposure
28-Aug-17	L&T Finance Holdings Limited	AGM	Management	Approve private placement of non- convertible debenture (NCD) of upto ₹ 20 bn		Abstain	Passive, non-directional holding as part of arbitrage exposure
28-Aug-17	L&T Finance Holdings Limited	AGM	Management	Approve issue of Non-Convertible Redeemable Preference Shares of upto ₹ 15 bn by way of public offer or on a private placement basis		Abstain	Passive, non-directional holding as part of arbitrage exposure
28-Aug-17	K.P.R.Mill Limited	AGM	Management	Adoption of financial statements for the year ended 31 March 2017	For	For	Approved as a part of routine business activity.
28-Aug-17	K.P.R.Mill Limited	AGM	Management	Approve final dividend of ₹ 0.75 per equity share of face value of ₹ 5 each	For	For	The total dividend (including dividend tax) is ₹ 66.7 mn. The dividend payout ratio is 2.8% v/s 28.2% in FY16. In addition, the company also spent ₹ 970.2 mn in buy back of 1.47 mn equity shares at ₹ 660 each in FY17. Including the buyback, the total outflow for FY17 is ₹ 1,036.7 mn.
28-Aug-17	K.P.R.Mill Limited	AGM	Management	Reappoint CR Anandakrishnan as Director, liable to retire by rotation	For	For	CR Anandakrishnan (DIN: 00003748) is the Wholetime Director. He attended four out of six (67%) meetings held during the year and 71% of the board meetings held over the past three years. We expect directors to take their responsibilities seriously and attend all board meetings.
28-Aug-17	K.P.R.Mill Limited	AGM	Management	Appoint BSR & Co as statutory auditors for a year and fix their remuneration	For	For	BSR & Co will replace Deloitte Haskins & Sells as statutory auditors. The appointment is in line with the requirement of the act.
28-Aug-17	K.P.R.Mill Limited	AGM	Management	Approve remuneration of ₹ 50,000 payable to B Venkateswar, cost auditors for FY18		For	The total remuneration proposed to be paid to the cost auditors is reasonable compared to the size and scale of operations.

Meeting Date	Company Name	Type of meetings (AGM/EGM)	Proposal by Management or Shareholder	Proposal's description	Investee company's Management Recommendation	Vote (For/ Against/ Abstain)	Reason supporting the vote decision
28-Aug-17	Ashiana Housing Limited	AGM	Management	Adoption of standalone & consolidated financial statements for the year ended 31 March 2017	For	For	Approved as a part of routine business activity.
28-Aug-17	Ashiana Housing Limited***	AGM	Management	Confirm interim dividend of ₹ 0.25 per equity share as final dividend	For	For	AHL proposes a final dividend of ₹ 0.25 per share (of face value ₹ 2), down 50% from that paid in FY16 due to a 38% fall in profitability. Dividend payout ratio is very low at 4.6% down from 5.7% in FY17.
28-Aug-17	Ashiana Housing Limited***	AGM	Management	Reappoint Ankur Gupta (DIN: 00059884) as director liable to retire by rotation	For	For	Ankur Gupta is the Joint MD of Ashiana Housing Ltd. (AHL). He is a promoter of the company. Ankur Gupta is BBA from Fairleigh Dickinson University (USA) and an MS in real estate from New York University. He leads marketing and sales of the company. He also looks after hotel and facility management segments. His reappointment is in line with all statutory requirements.
28-Aug-17	Ashiana Housing Limited***	AGM	Management	Appoint VMSS & Associates as statutory auditors for a period of five years	For	For	VMSS & Associates is replacing B. Chhawchharia & Co. As the statutory auditors. It is a Kolkata-based firm of chartered accountants with four partners. The proposed appointment for five years is in line with the requirements of Section 139 of the Companies Act 2013.
28-Aug-17	Ashiana Housing Limited***	AGM	Management	Reappoint Narayan Anand (DIN: 02110727) as director liable to retire by rotation	For	For	Narayan Anand has 19 years of experience in Investment Banking in India. He has been a partner at Veda, a boutique investment bank and 12 years as Vice-President, Investment Banking at IL&FS. His reappointment is in line with all statutory requirements.
28-Aug-17	Ashiana Housing Limited***	AGM	Management	Reappoint Hemant Kaul (DIN: 00551588) as Independent Director for five years	For	For	Hemant Kaul was the Managing Director & CEO of Bajaj Allianz General Insurance Co. Ltd and prior to that was Executive Director at Axis Bank. He has been on the board of AFHL as Independent Director since 30 May 2013. His reappointment is in line with all statutory requirements.
28-Aug-17	Ashiana Housing Limited***	AGM	Management	Reappoint Varun Gupta (DIN: 01666653) as wholetime director (DIN: 01666653) for two years from 1 July 2017 and to fix his remuneration	For	For	Varun Gupta was paid a remuneration of ₹ 16.4 mn in FY17. Based on the company's past practices on remuneration payouts, we estimate his remuneration at ₹ 19.8 mn,which is comparable to peers and commensurate with the size and performance of the business. This includes commission of upto 1% of net profits for the year. As a good practice, companies must provide reasonable information for shareholders for them to make judicious decisions, and provide a cap (in absolute amounts) on the variable (long-term and short-term) components of the remuneration structure.
28-Aug-17	Ashiana Housing Limited***	AGM	Management	Ratify the remuneration paid to Santosh Pant as Cost Accountant for FY17	For	For	The remuneration paid to Santosh Pant as Cost Auditor for FY17 is ₹ 125,000 which is commensurate to the size of the company.
28-Aug-17	Ashiana Housing Limited***	AGM	Management	To issue non-convertible debentures/ bonds on private placement basis upto a limit of ₹ 1.0 bn	For	For	The NCDs which are proposed to be issued will be within the overall borrowing limits which is ₹ 7.2 bn (paid-up share capital and free reserves).
28-Aug-17	Ashiana Housing Limited***	AGM	Management	To provide security against issue non- convertible debentures/ bonds on private placement basis	For	For	The company is seeking the shareholders' approval to create charges/ mortgages on the assets of the company to secure the non-convertible debentures proposed to be issued. Secured loans have easier repayment terms, less restrictive covenants and marginally lower interest rates.
29-Aug-17	Indian Oil Corporation Limited	AGM	Management	Adoption of standalone and consolidated financial statements for the year ended 31 March 2017	For	For	Regular Business Activity.
29-Aug-17	Indian Oil Corporation Limited	AGM	Management	Confirm interim dividend of ₹ 18 per equity share and declare final dividend of ₹ 1 per equity share of ₹ 10 each	For	For	The total outflow on account of dividend is ₹ 3.8 bn. The dividend payout ratio is 36.6% v/s 14.8% in the previous year.
29-Aug-17	Indian Oil Corporation Limited	AGM	Management	Reappoint Verghese Cherian as Director, liable to retire by rotation	For	For	Verghese Cherian (DIN: 07001243) is Wholetime Director (Human Resources). His reappointment is in line with all statutory requirements.
29-Aug-17	Indian Oil Corporation Limited	AGM	Management	Reappoint Anish Aggarwal as Director, liable to retire by rotation	For	For	Anish Aggarwal (DIN: 06993471) is Wholetime Director (Pipelines). His reappointment is in line with all statutory requirements.
29-Aug-17	Indian Oil Corporation Limited	AGM	Management	Appoint Dr. SSV Ramakumar as Director (Research & Development) beginning 1 February 2017 and fix his remuneration	For	For	Dr. SSV Ramakumar holds a Ph. D in Chemistry from IIT Roorkee and has over 28 years of experience in research and development and downstream hydrocarbon sector. His terms of appointment are not disclosed: notwithstanding, he is liable to retire by rotation. He was appointed to the board on 1 February 2017 and was paid ₹ 1.0 mn for his two months of service during FY17. Remuneration in public sector enterprises is usually not high. As a good governance practice, we expect PSE's to disclose the proposed appointment terms including tenure and proposed remuneration to its shareholders through the AGM notice.
29-Aug-17	Indian Oil Corporation Limited	AGM	Management	Approve remuneration of ₹ 1.85 mn payable to cost auditors for FY18	For	For	The company has appointed Chandra Wadhwa & Co, Bandyopadhyaya Bhaumik & Co, Mani & Co, RJ Goel & Co, ABK & Associates and P Raju Iyer, M Pandurangan & Associates as cost auditors for FY18. The total remuneration proposed to be paid to the cost auditors is reasonable compared to the size and scale of operations.
29-Aug-17	Indian Oil Corporation Limited	AGM	Management	Private placement of debentures upto ₹ 200 bn	For	For	The proposed issuance will be carved out of the company's ₹ 1,100 bn borrowing limit, which was approved by shareholders in August 2014 postal ballot.
29-Aug-17	Minda Industries Limited	AGM	Management	Adoption of financial statements for the year ended 31 March 2017	For	For	Regular business Activity.
29-Aug-17	Minda Industries Limited	AGM	Management	Declare dividend on 3.5 mn, 3% cumulative preference shares (face value ₹ 10.0) for FY17	For	For	The dividend on the cumulative preference shares will result in an outflow (including dividend tax for FY17) of ₹ 1.3 mn. Being one of the top 500 listed companies, the company must have a disclosed 'dividend distribution policy' to comply with SEBI regulations.

Meeting Date	Company Name	Type of meetings (AGM/EGM)	Proposal by Management or Shareholder	Proposal's description	Investee company's Management Recommendation	Vote (For/ Against/ Abstain)	Reason supporting the vote decision
29-Aug-17	Minda Industries Limited	AGM	Management	To confirm interim dividend of Rs, 1.2/- and declare final dividend of ₹ 1.0/- per equity share (face value ₹ 2.0) for FY17	For	For	The dividend for FY17 is ₹ 2.2/- per share, while it paid a dividend of ₹ 1.4 in the previous year. The total dividend outflow (including dividend tax for FY17) is ₹ 210.1 mn, and the dividend payout ratio is 22.2%. Being one of the top 500 listed companies, the company must have a disclosed 'dividend distribution policy' to comply with SEBI regulations.
29-Aug-17	Minda Industries Limited	AGM	Management	Reappoint Nirmal Minda (DIN: 00014942) as an Executive Director	For	For	Nirmal Minda, 60, is the promoter of MIL. He has been on the board for the past 25 years. His reappointment meets all statutory requirements.
29-Aug-17	Minda Industries Limited	AGM	Management	Ratify reappointment of BSR & Co. LLP as statutory auditors for FY18 and fix their remuneration	For	For	The ratification of BSR & Co. LLP's reappointment is in line with our Voting Guidelines on Auditor (Re)appointment and with the requirements of Section 139 of the Companies Act 2013.
29-Aug-17	Minda Industries Limited	AGM	Management	Approve remuneration of ₹ 0.3 mn for Jitender Navneet & Co. as cost auditors for FY18	For	For	The total remuneration proposed is reasonable compared to the size and scale of the company's operations.
29-Aug-17	Minda Industries Limited	AGM	Management	To increase the intercorporate transactions limit to ₹ 15.0 bn	For	For	The company's inter-corporate transactions as on 31 March 2017 aggregate ₹ 4.0 bn, while the automatic limit is ₹ 5.0 bn. MIL made investments of ₹ 1.5 bn in FY16 in its subsidiaries, associates and JVs and additional headroom will give it flexibility to allow for further loans and investments. We highlight 'transparency risk' to the resolution as the company has not provided any details regarding the companies it proposes to transact with, nor the proposed nature of such transactions.
29-Aug-17	Minda Industries Limited	AGM	Management	To charge fees from shareholders in advance for the dispatch of documents in the mode requested by them	For		The company seeks shareholder's approval to charge fee in advance (estimated actual expenses) for delivery of a document requested by them through a particular mode. However, given the nature of the charge, this might become a deterrent for shareholders to seek information.
31-Aug-17	Aurobindo Pharma Limited	AGM	Management	Adoption of standalone financial statements for the year ended 31 March 2017	For	For	Regular business activity.
31-Aug-17	Aurobindo Pharma Limited	AGM	Management	Adoption of consolidated financial statements for the year ended 31 March 2017	For	For	Regular business activity.
31-Aug-17	Aurobindo Pharma Limited	AGM	Management	Confirm interim dividend of ₹ 2.5 per equity share (face value of ₹ 1.0)	For	For	The total dividend for FY17 is ₹ 2.5/- per equity share and the total dividend outflow (including dividend tax for FY17) is ₹ 1.8 bn. The dividend payout ratio at 10.3% is low.
31-Aug-17	Aurobindo Pharma Limited	AGM	Management	Reappoint P. Sarath Chandra Reddy (DIN: 01628013) as a Director retiring by rotation	For	For	His reappointment is in line with all the statutory requirements.
31-Aug-17	Aurobindo Pharma Limited	AGM	Management	Reappoint Dr. M. Sivakumaran (DIN: 01284320) as a Director retiring by rotation	For	For	His reappointment is in line with all the statutory requirements.
31-Aug-17	Aurobindo Pharma Limited	AGM	Management	Appoint B S R & Associates LLP as statutory auditors for a period of five years and fix their remuneration	For	For	B S R & Associates LLP's appointment is in line with our Voting Guidelines on Auditor (Re)Appointments and with the requirements of Section 139 of the Companies Act 2013.
31-Aug-17	Aurobindo Pharma Limited	AGM	Management	Reappoint P. V. Ramprasad Reddy as Executive Chairperson and Managing Director, Aurobindo Pharma USA Inc. for a period of five years to a place of profit with effect from 1 December 2017 and fix his remuneration	For	For	P. V. Ramprasad Reddy, 57, is promoter and Non-Executive Non-Independent director on the company's board. The company proposes to reappoint him as Executive Chairperson and Managing Director of Aurobindo Pharma USA Inc., its 100% subsidiary for a term for five years. He will be paid a remuneration of \$350,000 per annum (previously \$300,000 per annum). P. V. Ramprasad Reddy is a professional, and his overall pay estimated at ₹ 22.4 mn is commensurate with his role and scale of operations.
31-Aug-17	Aurobindo Pharma Limited	AGM	Shareholder	Appoint Rangaswamy Rathakrishnan lyer (DIN: 00474407) as an Independent Director for a period of two years with effect from 9 February 2017	For	For	Rangaswamy Rathakrishnan lyer, 64, has 37 years of experience in the pharmaceuticals industry in India. His appointment is in line with all the statutory requirements.
31-Aug-17	Aurobindo Pharma Limited	AGM	Management	Revise remuneration to N. Govindarajan, Managing Director, with effect from 1 April 2017 until 31 May 2018	For	For	The company proposes to revise N. Govindarajan's remuneration terms. His proposed remuneration is estimated at ₹ 141.9 mn. In FY17, he was paid ₹ 124.3 mn which was 329x the median employee remuneration. His remuneration in the past has been in line with that of peers and commensurate with the size and performance of the business and complexities of his role. The company has capped each component of his pay structure, including the variable pay. This provides greater clarity to shareholders on the final pay levels.
1-Sep-17	Reliance Industies Limited	Postal Ballot	Management	Approve increase in authorized share capital to ₹ 150.0 bn and consequently alter the capital clause of the Memorandum of Association (MOA)		For	The company proposes to increase the authorized share capital to ₹ 150 bn (14 bn equity shares of ₹ 10 each and 1 bn preference shares of ₹ 10 each) from ₹ 60 bn (5 bn equity shares of ₹ 10 each and 1 bn preference shares of ₹ 10 each) to accommodate issue of bonus shares discussed in resolution 2.
1-Sep-17	Reliance Industies Limited	Postal Ballot	Management	Issue one equity share of ₹ 10 each as bonus for each equity share held in the company		For	The bonus issue will increase the liquidity of the equity shares with higher floating stock and make the equity shares more affordable.
1-Sep-17	Reliance Industies Limited	Postal Ballot	Management	Approve Reliance Industries Limited Employees Stock Scheme 2017 (ESOS 2017) under which 63.3 mn stock options will be issued		For	The company has not specified an exercise price for the options and has left it to the discretion of the board. Assuming all the options are granted at face value of ₹ 10.0 per share, the cost per year will aggregate to ₹ 10.2 bn (assuming a vesting period of five years). This represents 3.4% of the consolidated FY17 PAT. While we do not favour stock options issued at a discount to market price, the cost of the scheme is relatively low as compared to profits.

ate	eme	ings ()	y it or er	× 5	aany's ent ation	ainst/	ting noisi
Meeting Date	Company Name	Type of meetings (AGM/EGM)	Proposal by Management or Shareholder	Proposal's description	Investee company' Management Recommendation	Vote (For/ Against/ Abstain)	Reason supporting the vote decision
1-Sep-17	Reliance Industies Limited	Postal Ballot	Management	Approve grant of stock options to the employees of subsidiaries of the company under Reliance Industries Limited Employees Stock Scheme 2017 (ESOS 2017)	For	For	Through a separate resolution, the company is seeking approval to grant options to the employees of its subsidiaries.
4-Sep-17	SIP Technologies & Exports Ltd	AGM	Management	Adopt audited balance sheet for the year ended 31 March 2017	-	Against	The current board needs to be replaced to set a new direction for the company
4-Sep-17	SIP Technologies & Exports Ltd	AGM	Management	To appoint director in place of Mr. K C Raghunathan	-	Against	The current board needs to be replaced to set a new direction for the company
4-Sep-17	SIP Technologies & Exports Ltd	AGM	Management	To appoint and fix remuneration of Ausitors	-	Against	The current board needs to be replaced to set a new direction for the company
5-Sep-17	Maruti Suzuki India Limited	AGM	Management	Adoption of financial statements for the year ended 31 March 2017	For	For	Regular Business Activity.
5-Sep-17	Maruti Suzuki India Limited	AGM	Management	Declare final dividend of ₹ 75.0 per equity share (face value ₹ 5.0) for FY17	For	For	The dividend in FY17 has increased to ₹ 75.0 from ₹ 35.0 in FY16. The total dividend outflow (including dividend tax for FY17) is ₹ 27.3 bn, and the dividend payout ratio is 37.2%. This year's dividend payout ratio is almost 2x the dividend payout in FY16 and FY15.
5-Sep-17	Maruti Suzuki India Limited	AGM	Management	Reappoint Toshihiro Suzuki (DIN: 06709846) as a Non-Executive Non- Independent Director	For	For	Toshihiro Suzuki, 59, represents the promoter group on the board. His reappointment meets all statutory requirements.
5-Sep-17	Maruti Suzuki India Limited	AGM	Management	Reappoint Shigetoshi Torii (DIN: 06437336) as an Executive Director	For	For	Shigetoshi Torii, 58, is currently Head – Operations. He has been on the board of MSIL for the past three years. His reappointment meets all statutory requirements.
5-Sep-17	Maruti Suzuki India Limited	AGM	Management	Ratify appointment of Deloitte Haskins & Sells LLP as statutory auditors for FY18 and fix their remuneration	For	For	The ratification of Deloitte Haskins & Sells LLP's appointment is in line with our Voting Guidelines on Auditor (Re)appointment and with the requirements of Section 139 of the Companies Act 2013.
5-Sep-17	Maruti Suzuki India Limited	AGM	Management	Reappoint Shigetoshi Torii (DIN: 06437336) as Director (Production) for three years, w.e.f. 31 July 2017	For	For	Shigetoshi Torii, 58, joined MSIL in 2012. He was appointed as Director (Production) in FY14 for three years. MSIL proposes to extend his tenure by another three years. His proposed remuneration is likely to range between ₹ 34.3 mn and ₹ 54.1 mn, which is commensurate with the size and complexity of the business, and comparable to peers.
5-Sep-17	Maruti Suzuki India Limited	AGM	Shareholder	Appoint Ms. Renu Sud Karnad (DIN: 00008064) as an Independent Director for five years, w.e.f. 27 July 2017	For	For	Ms. Renu Sud Karnad, 64, is a graduate in Economics and Law from from University of Delhi and University of Mumbai, respectively. She has been the MD of HDFC Ltd. For the past seven years. She is also on the board of HDFC Ltd., ABB India Ltd., HDFC Bank Ltd. And Gruh Finance Ltd.
5-Sep-17	Maruti Suzuki India Limited	AGM	Management	Approve remuneration of ₹ 0.22 mn for RJ Goel & Co. as cost auditors for FY18	For	For	The total remuneration proposed is reasonable compared to the size and scale of the company's operations.
5-Sep-17	Maruti Suzuki India Limited	AGM	Management	Adopt new set of Articles of Association (AoA) and Memorandum of Association (MoA) in conformity with Companies Act 2013	For	For	The revised AoA and MoA are being adopted to comply with the provisions of Companies Act, 2013.
5-Sep-17	Quess Corp Limited	Court convened	Management	Approve purchase of Facility Management Business and Catering Business of Manipal Integrated Services Private Limited	For	For	With this purchase, the company will sharpen its focus on facility management capabilities in the healthcare and education sectors. The acquisition price of Manipal Integrated Services' (MIS) demerged businesses is ₹ 6.5 bn. Initially, as part of the transaction, the company has purchased ₹ 2.2 bn compulsorily convertible preference shares of MIS. Subsequently, the remaining consideration amount is being paid through the issue of 7.1 mn equity shares – the dilution for existing shareholders will be 5.3% of the expanded capital base.
5-Sep-17	Skipper Limited	AGM	Management	Adoption of financial statements for the year ended 31 March 2017	For	For	Approved as a part of routine business activity.
5-Sep-17	Skipper Limited	AGM	Management	Declare dividend of ₹ 1.55 per equity share of face value of ₹ 1 each	For	For	The total outflow on account of dividend is ₹ 190.9 mn. The dividend payout is 17.1% v/s 18.1% in the previous year.
5-Sep-17	Skipper Limited	AGM	Management	Reappoint Devesh Bansal Director, liable to retire by rotation	For	For	Devesh Bansal (DIN: 00162513) belongs to the promoter family. He is 34 years old and associated with the company for 15 years as Wholetime Director. His reappointment is in line with all statutory requirements.
5-Sep-17	Skipper Limited	AGM	Management	Ratify Singhi & Co as statutory auditors and fix their remuneration for FY18	For	For	Singhi & Co were appointed as statutory auditors in September 2014 AGM. Their ratification is in line with all statutory requirements.
5-Sep-17	Skipper Limited	AGM	Management	Approve remuneration of ₹ 70,000 pay- able to AB & Co, cost auditors for FY18	For	For	The total remuneration proposed to be paid to the cost auditors is reasonable compared to the size and scale of operations.
5-Sep-17	Skipper Limited	AGM	Management	Reappoint Sharan Bansal as Wholetime Director for three years beginning 1 July 2017 and fix his remuneration	For	For	Sharan Bansal's proposed remuneration (salary and perquisites) is capped at ₹ 24.2 mn. The aggregate remuneration of promoter family is ₹ 120 mn, or, 10.8% of PAT. The proposed resolution is in line with all statutory requirements.
6-Sep-17	Avenue Supermarts Limited	AGM	Management	Adoption of standalone and consolidated financial statements for the year ended 31 March 2017	For	For	Approved as part of routine business activities.
6-Sep-17	Avenue Supermarts Limited	AGM	Management	Reappoint Elvin Machado as Director, liable to retire by rotation	For	For	Approved as appointment meets all statutory requirements.
6-Sep-17	Avenue Supermarts Limited	AGM	Management	Appoint SRBC & Co as statutory auditors for five years and fix their remuneration	For	For	Approved as appointment meets all statutory requirements.
6-Sep-17	Avenue Supermarts Limited	AGM	Management	Pay upto 1% of net profit as commission to Non-Executive Directors for five years beginning FY18	For	For	Approved. Amounts commensurate with size and scale of business.

Meeting Date	Company Name	Type of meetings (AGM/EGM)	Proposal by Management or Shareholder	Proposal's description	Investee company's Management Recommendation	Vote (For/ Against/ Abstain)	Reason supporting the vote decision
6-Sep-17	Avenue Supermarts	AGM	Management	Issue Non-Convertible Debentures upto	For	For	Approved as required for growth of the business.
7-Sep-17	Limited Kewal Kiran	AGM	Management	 ₹ 10 bn on private placement basis Adoption of financial statements for the 	For	For	Approved as a part of routine business activity.
7-Sep-17	Clothing Limited Kewal Kiran Clothing Limited	AGM	Management	year ended 31 March 2017 Confirm interim dividend of ₹ 17.5 per share and approve final dividend of ₹ 1.5 per share of face value ₹ 10.0 each	For	For	The total dividend payout (including dividend distribution tax) for FY17 aggregates to ₹ 0.3 bn. The dividend payout ratio for FY17 was 33.1%.
7-Sep-17	Kewal Kiran	AGM	Management	Reappoint Dinesh P. Jain as a Director	For	For	Dinesh P. Jain (DIN: 00327277) is part of the promoter group and an Executive
7-Sep-17	Clothing Limited Kewal Kiran Clothing Limited	AGM	Management	Appoint Khimji Kunverji & Co as statutory auditors for a period of five years and fix their remuneration		For	Director. His reappointment is in line with the statutory requirements. Khimji Kunverji & Co are replacing Jain & Trivedi and N. A. Shah Associates LLP as the statutory auditors. Their appointment is in line with the statutory requirements.
7-Sep-17	Jk Lakshmi Cement	AGM	Management	Adoption of financial statements for the	For	For	Regular business activity.
7-Sep-17	Limited Jk Lakshmi Cement Limited	AGM	Management	year ended 31 March 2017 Declare final dividend of ₹ 0.75 per equity share (face value ₹ 5.0)	For	For	The total dividend outflow including dividend tax for FY17 is ₹ 0.1 bn. The dividend payout ratio is 13.0%.
7-Sep-17	Jk Lakshmi Cement Limited	AGM	Management	Reappoint Ms. Vinita Singhania as Director	For	For	Michael Bayour Halo is 15:0%. Ms. Vinita Singhania, 65, is part of the promoter family and Vice Chairperson and Managing Director, JK Lakshmi Cement Limited. She retires by rotation and her reappointment is in line with statutory requirements.
7-Sep-17	Jk Lakshmi Cement Limited	AGM	Management	Appoint SS Kothari Mehta & Co as statutory auditors for three years and fix their remuneration		Against	SS Kothari Mehta & Co are replacing Lodha & Co as the statutory auditors. However, the proposed appointment for three years is not in line with Section 139(1) of Companies Act 2013, which states that auditors must be appointed for a period of five years. The company must issue a corrigendum to modify the auditor term and comply with the Act.
7-Sep-17	Jk Lakshmi Cement Limited	AGM	Management	Approve remuneration of ₹ 125,000 for R J Goel & Co as cost auditors for FY18	For	For	The remuneration to be paid to the cost auditor is reasonable compared to the size and scale of the company's operations.
7-Sep-17	Jk Lakshmi Cement Limited	AGM	Management	lssue securities up to ₹ 5.0 bn	For	For	Assuming the issue price is the current market price (₹ 419.8 as on 14 August 2017), the company will issue ~12 mn shares, if it raises the maximum amount of ₹ 5 bn. The maximum dilution is -9.2% on the expanded capital base, considering the shareholding as on 30 June 2017. We also expect promoters to be diluted by an equitable amount.
8-Sep-17	Yes Bank Limited	Postal Ballot	Management	Sub-division of one equity share of FV ₹ 10.0 each into five equity shares of ₹ 2.0 each		For	In order to improve the liquidity of the company's shares in the stock market and to make the shares affordable to small investors, the company seeks shareholder approval for the sub-division of its equity shares from face value of $₹$ 10.0 per share to two shares of face value of $₹$ 2.0 per share.
8-Sep-17	Yes Bank Limited	Postal Ballot	Management	Alteration of Capital Clause of Memorandum of Association following the sub-division of equity shares	For	For	The proposed sub-division of equity shares requires amendment to the existing Clause V of the MoA of the company. While the amount of the authorised capital will remain the same, the number of authorised shares will increase due to the stock split.
8-Sep-17	Alkem Laboratories Limited	AGM	Management	 Adoption of standalone financial statements for the year ended 31 March 2017; b. Adoption of consolidated financial statements for the year ended 31 March 2017 		For	Regular business activity.
8-Sep-17	Alkem Laboratories Limited	AGM	Management	Confirm interim dividend of ₹ 6.0 per equity share and declare final dividend of ₹ 9.0 per equity share (FV ₹ 2.0)	For	For	The total dividend for FY17 is ₹ 15.0/- per share and the total dividend outflow (including dividend tax for FY17) is ₹ 2.2 bn, while the dividend payout ratio is 24.4%.
8-Sep-17	Alkem Laboratories Limited	AGM	Management	Reappoint Balmiki Prasad Singh (DIN 00739856) as a Director retiring by rotation		For	Balmiki Prasad Singh, 62, is part of the promoter family. He has attended 50% of the board meetings held in FY17 and 55% over a two-year period (since listing). While attendance is not a criterion for deciding on reappointment of promoter executives, we expect directors to take their responsibilities seriously and attend all meetings.
8-Sep-17	Alkem Laboratories Limited	AGM	Management	Ratify B S R & Co. LLP as statutory auditors for FY18 and fix their remuneration	For	For	Alkern Laboratories Limited (ALL) proposes to ratify B S R & Co. LLP (part of the KPMG audit network) as statutory auditors. The ratification of their reappointment is in line with our Voting Guidelines on Auditor (Re) Appointments and with the requirements of Section 139 of the Companies Act 2013.
8-Sep-17	Alkem Laboratories Limited	AGM	Management	Ratify remuneration of ₹ 850,000 payable to Suresh D. Shenoy, as cost auditor for FY18		For	The remuneration proposed to be paid to the cost auditor in FY18 is reasonable compared to the size and scale of operations.
8-Sep-17	Alkem Laboratories Limited	AGM	Management	Appoint Dr. Dheeraj Sharma (DIN: 07683375) as an Independent Director for a period of five years with effect from 26 May 2017		For	Dr. Dheeraj Sharma, 41, is director of IIM – Rohtak and professor at IIM – Ahmedabad. His appointment is in line with all the statutory requirements.
8-Sep-17	Indiabulls Housing Finance Limited	AGM	Management	Adoption of financial statements for the year ended 31 March 2017	For	Abstain	Passive, non-directional holding as part of arbitrage exposure
8-Sep-17	Indiabulls Housing Finance Limited	AGM	Management	To confirm three interim dividends amounting to ₹ 27 per equity share (FV ₹ 2)		Abstain	Passive, non-directional holding as part of arbitrage exposure
8-Sep-17	Indiabulls Housing Finance Limited	AGM	Management	To reappoint Ajit Kumar Mittal (DIN: 02698115), as director liable to retire by rotation		Abstain	Passive, non-directional holding as part of arbitrage exposure
8-Sep-17	Indiabulls Housing Finance Limited	AGM	Management	To reappoint Ashwini Omprakash Kumar (DIN: 03341114), as director liable to retire by rotation		Abstain	Passive, non-directional holding as part of arbitrage exposure

	Q	gs	2		s, Kr	lst/	<u></u> <u></u> <u></u> <u></u> <u></u> <u></u>
Meeting Date	Company Name	Type of meetings (AGM/EGM)	Proposal by Management or Shareholder	Proposal's description	Investee company' Management Recommendation	Vote (For/ Against/ Abstain)	Reason supporting the vote decision
8-Sep-17	Indiabulls Housing	AGM	Management	To appoint S.R. Batliboi & Co. LLP as	For	≯ Abstain	متع ب Passive, non-directional holding as part of arbitrage exposure.
8-Sep-17	Finance Limited	AGM	Management	statutory auditors for five years To increase the borrowing limit from ₹	For	Abstain	Passive, non-directional holding as part of arbitrage exposure.
	Finance Limited			1250.0 bn from ₹ 1450.0 bn			
8-Sep-17	Indiabulls Housing Finance Limited	AGM	Management	To issue redeemable non-convertible debentures on private placement basis, upto the current borrowing limits of ₹ 1250.0 bn	For	Abstain	Passive, non-directional holding as part of arbitrage exposure.
8-Sep-17	Indiabulls Housing Finance Limited	AGM	Management	Approval for amendment to Articles of Association	For	Abstain	Passive, non-directional holding as part of arbitrage exposure.
8-Sep-17	Indiabulls Housing Finance Limited	AGM	Management	Re-appointment of Sameer Gehlaut (DIN: 00060783) as Executive Chairman for five years from 19 March 2018 and to fix his remuneration	For	Abstain	Passive, non-directional holding as part of arbitrage exposure.
8-Sep-17	Indiabulls Housing Finance Limited	AGM	Management	Re-appointment of Gagan Banga (DIN: 00010894) as Vice Chairman, Managing Director and CEO for five years from 19 March 2018 and to fix his remuneration	For	Abstain	Passive, non-directional holding as part of arbitrage exposure.
8-Sep-17	Indiabulls Housing Finance Limited	AGM	Management	Re-appointment of Ajit Kumar Mittal (DIN: 02698115) as Executive Director for five years from 19 March 2018 and to fix his remuneration	For	Abstain	Passive, non-directional holding as part of arbitrage exposure.
8-Sep-17	Indiabulls Housing Finance Limited	AGM	Management	Re-appointment of Ashwini Omprakash Kumar (DIN: 03341114) as Deputy Managing Director for five years from 19 March 2018 and to fix his remuneration	For	Abstain	Passive, non-directional holding as part of arbitrage exposure.
8-Sep-17	Indiabulls Housing Finance Limited	AGM	Management	Appointment of Sachin Chaudhary (DIN: 02016992) as Wholetime Director for five years from 21 October 2016 and to fix his remuneration	For	Abstain	Passive, non-directional holding as part of arbitrage exposure.
8-Sep-17	Symphony Limited	AGM	Management	Adoption of financial statements for the year ended 31 March 2017	For	For	Approved as a part of routine business activity.
8-Sep-17	Symphony Limited	AGM	Management	Ratify interim dividends aggregating to ₹ 3.5 per equity share and declare final dividend of ₹ 1 per equity share (face value ₹ 2.0)	For	For	The total dividend outflow including dividend tax for FY17 is ₹ 315.7 mn. The dividend payout ratio is 18.2%.
8-Sep-17	Symphony Limited	AGM	Management	Reappoint Ms. Jonaki Bakeri as Non- Executive Non-Independent Director	For	For	Ms. Jonaki Bakeri, 31, is part of the promoter family. She retires by rotation and her reappointment is in line with statutory requirements.
8-Sep-17	Symphony Limited	AGM	Management	Ratify Deloitte Haskins & Sells as statutory auditors for one year and fix their remuneration	For	For	Their ratification is in line with the requirements of Section 139 of the Companies Act 2013.
8-Sep-17	Symphony Limited	AGM	Management	Reappoint Achal Bakeri as Managing Director for five years with effect from 1 December 2017 and fix his remuneration	For	For	Achal Bakeri's estimated maximum FY18 remuneration of ₹ 51.5 mn is in line with peers and commensurate with the size and complexity of the business. The commission payable is at the discretion of the board - we expect companies to cap the absolute commission payable to directors.
8-Sep-17	Wim Plast Limited	AGM	Management	Appoint Jeswani & Rathore as statutory auditors for five years at a remuneration of ₹ 1.7 mn p.a	For	For	Bharat P. Shah and his audit firm B. P. Shah & Co. Have been auditors of the company since FY98. The company proposes to appoint Jeswani & Rathore as statutory auditors for five years at a remuneration of ₹ 1.7 mn p. A. With a ratification each year. The appointment is in line with our voting policy and also complies with Section 139 of the Companies Act 2013.
9-Sep-17	Siyaram Silk Mills Limited	AGM	Management	Adoption of financial statements for the year ended 31 March 2017	For	For	Approved as a part of routine business activity.
9-Sep-17	Siyaram Silk Mills Limited	AGM	Management	Approve dividend of ₹ 15 per equity share of face value of ₹ 10 each	For	For	The outflow on account of dividend (including dividend tax) is ₹ 169.2 mn. The dividend payout is 18.6% v/s 14.8% in FY16.
9-Sep-17	Siyaram Silk Mills Limited	AGM	Management	Reappoint Ms. Ashadevi R. Poddar as Director, liable to retire by rotation	For	For	Ms. Ashadevi R. Poddar (DIN 00169841) belongs to the promoter family and is the Wholetime Director of the company. Her reappointment is in line with all statutory requirements.
9-Sep-17	Siyaram Silk Mills Limited	AGM	Management	Appoint Songira & Associates as statutory auditors for five years and fix their remuneration	For	For	Songira & Associates will replace Jayantilal Thakkar & Co. As statutory auditors. Their appointment is in line with all statutory requirements. As a best practice, the company must provide a brief profile of the statutory audit firm, its partner and their experience, at the time of appointment and reappointment.
9-Sep-17	Siyaram Silk Mills Limited	AGM	Management	Approve remuneration of ₹ 450,000 payable to Bhuta & Associates, cost auditors for FY18	For	For	The total remuneration proposed to be paid to the cost auditors is reasonable compared to the size and scale of operations.
9-Sep-17	Siyaram Silk Mills Limited	AGM	Management	Reappoint Ashok M. Jalan as Senior President and Wholetime Director for five years beginning 30 January 2017 and fix his remuneration	For	For	Ashok M. Jalan is a professional. His proposed remuneration is estimated at ₹ 8.7 mn, including salary, perquisites and commission, which is in line with peers and commensurate with the size and performance of the company. We expect companies to cap the absolute amount of commission payable to executive directors.
9-Sep-17	Siyaram Silk Mills Limited	AGM	Management	Reappoint Gaurav P Poddar as President and Wholetime Director for five years	For	For	Gaurav P Poddar's proposed remuneration is estimated at ₹ 34.4 mn, including salary, perquisites and commission. The appointment is line with the
				beginning 1 August 2017 and fix his remuneration			statutory requirements. We expect companies to cap the absolute amount of commission payable to executive directors.

Meeting Date	Company Name	Type of meetings (AGM/EGM)	Proposal by Management or Shareholder	Proposal's description	Investee company's Management Recommendation	Vote (For/ Against/ Abstain)	Reason supporting the vote decision
9-Sep-17	Siyaram Silk Mills Limited	AGM	Management	Appoint Ramesh D. Poddar as Chairperson and Managing Director for five years beginning 1 November 2017	For	For	Ramesh D. Poddar's proposed remuneration is estimated at ₹ 41.34 mn, including salary, perquisites and commission. The appointment is line with the statutory requirements. We expect companies to cap the absolute amount of commission payable to executive directors.
9-Sep-17	Siyaram Silk Mills Limited	AGM	Management	Reappoint Shrikishan D. Poddar as Wholetime Director for five years beginning 1 November 2017 and fix his remuneration	For	For	Shrikishan D. Poddar's proposed remuneration is estimated at ₹ 36.5 mn, including salary, perquisites and commission. The appointment is line with the statutory requirements. We expect companies to cap the absolute amount of commission payable to executive directors.
9-Sep-17	Siyaram Silk Mills Limited	AGM	Management	Pay upto 1% of net profit as commission to Non-Executive directors for five years beginning 1 April 2018	For	For	The company proposes to pay up to 1% of net profit as commission to Non-Executive Directors annually for a period of five years from FY18. The company has not capped the absolute amount of commission payable to its Non-Executive Directors. We expect the company to be judicious in paying commission to its non-executive directors.
9-Sep-17	Siyaram Silk Mills Limited	AGM	Management	Charge fees from shareholders for the dispatch of documents in the mode requested by them	For	For	This will help the company to use the technology and save certain unnecessary expenses. But the company should make sure that none of the minority shareholders should be at disadvantage in receiving information.
9-Sep-17	Siyaram Silk Mills Limited	AGM	Management	Sub-divide face value of equity shares from 1 equity shares of ₹ 10 each to five equity shares of ₹ 2 each	For	For	Sub-division in the face value of equity shares will improve the liquidity of shares in the market and make it affordable to small investors.
9-Sep-17	Siyaram Silk Mills Limited	AGM	Management	Modify clause V of Memorandum of Association	For	For	Sub-division in face value will require alteration to clause V of Memorandum of Association.
9-Sep-17	Siyaram Silk Mills Limited	AGM	Management	Modify article 4 of the Articles of Association	For	For	Sub-division in face value will require alteration to article 4 of Articles of Association.
11-Sep-17	Dilip Buildcon Limited	Postal Ballot	Management	Create charges/mortgages on the company's assets up to ₹ 110 bn	For	For	We are fine with the same.
11-Sep-17	Dilip Buildcon Limited	Postal Ballot	Management	To approve variation in terms of IPO proceeds	For	For	The unutilized quantum is not material and the change in utilization will not impact the financials or operations of the company. We are fine with the same.
11-Sep-17	Dilip Buildcon Limited	Postal Ballot	Management	Approve divestment of stake in wholly owned subsidiaries	For	For	The disposal will help deleverage the balance sheet and provide capital for further growth. We are fine with the same.
11-Sep-17	Advanced Enzyme Tech Limited	AGM	Management	Adoption of standalone and consolidated financial statements for the year ended 31 March 2017	For	For	Regular business activity.
11-Sep-17	Advanced Enzyme Tech Limited	AGM	Management	To declare final dividend of ₹ 0.4 per share of face value ₹ 2.0	For	For	The total dividend outflow including dividend tax for FY17 is ₹ 53.7 mn. The dividend payout ratio for FY17 is 16.0%. SEBI has made it mandatory for the top 500 listed companies to formulate and disclose a 'dividend distribution policy'. Advanced Enzymes Technologies Limited (AETL) is a constituent of S&P BSE 500 and should have a dividend policy accessible to shareholders.
11-Sep-17	Advanced Enzyme Tech Limited	AGM	Management	Reappoint Vasant Rathi (DIN: 01233447) as Non-Executive Non-Independent Director	For	For	Regular business activity.
11-Sep-17	Advanced Enzyme Tech Limited	AGM	Management	Ratify B S R & Co LLP's appointment as statutory auditors and fix remuneration	For	For	B S R & Co LLP were appointed for a period of 5 years in the company's FY16 AGM. Under the Companies Act 2013, auditor appointment must be ratified annually. The ratification is in line with our Voting Policy on Auditor (Re)Appointment and follows the spirit of Section 139 of the Companies Act, 2013.
11-Sep-17	Advanced Enzyme Tech Limited	AGM	Management	Approve related party transactions with Advanced Bio-Agro Tech Limited (60% subsidiary) from 1 April 2017 to 30 September 2018 upto ₹ 700 mn	For	For	AETL markets its enzyme-based products for animal nutrition and feed through Advanced Bio-Agro Tech Limited. In FY17, the value of transactions with Advanced Bio-Agro Tech Limited was ₹ 233.3 m. While the quantum of the proposed limit is high (21.0% of FY17 sales), the proposed transactions are in the ordinary course of business and will be conducted at arm's length.
11-Sep-17	Advanced Enzyme Tech Limited	AGM	Management	Approve related party transactions with JC Biotech Private Limited (70% subsidiary) from 1 April 2017 to 30 September 2018 upto ₹ 800 mn	For	For	AETL markets its enzyme-based products for pharma sector through JC Biotech Private Limited, which has a dominant share of the Indian API Serratiopeptidase (an anti-inflammatory enzyme) market. In FY17, the value of transactions with JC Biotech Ltd was ₹ 138.5 mn. While the quantum of proposed transactions is high (24.0% of FY17 sales), they are in the ordinary course of business and will be conducted at arm's length.
11-Sep-17	Advanced Enzyme Tech Limited	AGM	Shareholder	Appoint Pramod Kasat (DIN: 00819790) as an Independent Director for five years from 14 December 2016	For	For	Pramod Kasat is the Country Head of Investment Banking at IndusInd Bank. His appointment is in line with all statutory requirements.
11-Sep-17	Advanced Enzyme Tech Limited	AGM	Management	Reappoint Mukund Kabra (DIN: 00148294) as Whole-Time Director for five years from 1 April 2017 and fix his remuneration	For	For	Mukund Kabra has been associated with the company since 1995. The reappointment of Mukund Kabra as Whole-Time Director is in line with the statutory requirements. The proposed remuneration of $\vec{\xi}$ 16.1 mn is commensurate with the size and complexity of the business and in line with the peers. In FY17, the ratio of remuneration ($\vec{\xi}$ 14.8 mn) to median remuneration was 34.8x. The company has not given a cap in absolute terms on the commission payable. He has attended 71% of the board meetings held over a two-year period. We expect directors to take their responsibilities seriously and attend all meetings.

Meeting Date	Company Name	Type of meetings (AGM/EGM)	Proposal by Management or Shareholder	Proposal's description	Investee company's Management Recommendation	Vote (For/ Against/ Abstain)	Reason supporting the vote decision
11-Sep-17	Advanced Enzyme Tech Limited	AGM	Management	To charge fees from shareholders in advance for the dispatch of documents in the mode requested by them	For	Against	The company seeks shareholder's approval to charge in advance an amount equivalent to the actual expenses of documents for delivery of a document requested by them through a particular mode. However, given the nature of the charge, this might become a deterrent for shareholders to seek information.
11-Sep-17	Polyplex Corporation Ltd	AGM	Management	 a. Adoption of standalone financial statements for the year ended 31 March 2017; b. Adoption of consolidated financial statements for the year ended 31 March 2017 	For	For	Approved as a part of routine business activity.
11-Sep-17	Polyplex Corporation Ltd	AGM	Management	Declare final dividend of ₹ 4.0 per equity share (FV ₹ 10.0)	For	For	The total dividend for FY17 is ₹ 7.0/- per share (including interim dividend of ₹ 3.0 per equity share) and the total dividend outflow (including dividend tax for FY17) is ₹ 0.3 bn, while the dividend payout ratio is 75.4%.
11-Sep-17	Polyplex Corporation Ltd	AGM	Management	Reappoint Sanjiv Saraf (DIN: 00003998) as a Non-Executive Non-Independent Director retiring by rotation	For	For	Sanjiv Saraaf is promoter and Non-Executive Chairperson. His reappointment is in line with all the statutory requirements.
11-Sep-17	Polyplex Corporation Ltd	AGM	Management	Appoint S. S. Kothari Mehta & Co. as statutory auditors for a period of five years and fix their remuneration	For	For	Polyplex Corporation Limited (PCL) proposes to appoint S. S. Kothari Mehta & Co. As statutory auditors. Their appointment is in line with the requirements of Section 139 of the Companies Act 2013.
11-Sep-17	Polyplex Corporation Ltd	AGM	Management	Ratify remuneration of ₹ 300,000 payable to Sanjay Gupta & Associates, as cost auditors for FY18	For	For	The remuneration proposed to be paid to the cost auditor in FY18 is reasonable compared to the size and scale of operations.
11-Sep-17	Dilip Buildcon Limited	AGM	Management	Adoption of financial statements for the year ended 31 March 2017	For	For	Approved as regular business activity.
11-Sep-17	Dilip Buildcon Limited	AGM	Management	Approve final dividend of ₹ 1 per share of face value ₹ 10.0 each	For	For	We are fine with the dividend payout.
11-Sep-17	Dilip Buildcon Limited	AGM	Management	Reappoint Ms. Seema Suryavanshi as a Director	For	For	Ms. Seema Suryavanshi (DIN: 00039946) is part of the promoter group and an Executive Director. She retires by rotation and her reappointment is in line with the statutory requirements.
11-Sep-17	Dilip Buildcon Limited	AGM	Management	Ratify appointment of Mukund M. Chitale & Co. as joint statutory auditors for FY18	For	For	Mukund M. Chitale & Co. Was appointed as joint auditors in the 2014 AGM. The ratification of their appointment is in line with the statutory requirements.
11-Sep-17	Dilip Buildcon Limited	AGM	Management	Appoint MSG & Associates as joint statutory auditors for a period of five years and fix their remuneration	For	For	MSG & Associates are replacing Naresh Rajani & Co. As the joint auditors. MSG & Associates is a Bhopal based CA firm, with three partners. We are fine.
11-Sep-17	Dilip Buildcon Limited	AGM	Shareholder	Appoint Vijay Chhibber as an Independent Director for five years w.e.f 28 February 2017	For	For	Vijay Chhibber (DIN: 00396838) is a retired IAS officer and the former Chairperson of National Highways Authority of India. His reappointment is in line with the statutory requirements.
11-Sep-17	Dilip Buildcon Limited	AGM	Management	Approve remuneration of ₹ 0.04 mn for Yogesh Chourasia & Associates as cost auditors for FY18	For	For	The remuneration to be paid to the cost auditor is reasonable compared to the size and scale of the company's operations.
11-Sep-17	Dilip Buildcon Limited	AGM	Management	Revise gross salary of Dilip Suryavanshi, CMD, from ₹ 85 mn to ₹ 120 mn w.e.f 1 April 2017 for the remainder of his term	For	For	We are fine with the remuneration.
11-Sep-17	Dilip Buildcon Limited	AGM	Management	Revise basic salary of Ms. Seema Suryavanshi, Whole Time Director, from ₹ 18 mn to ₹ 20 mn w.e.f 1 April 2017 for the remainder of her term	For	For	We are fine with the remuneration.
11-Sep-17	Dilip Buildcon Limited	AGM	Management	Revise basic salary of Devendra Jain, CEO, from ₹ 85 mn to ₹ 110 mn w.e.f 1 April 2017 for the remainder of his term	For	For	We are fine with the remuneration.
11-Sep-17	Dilip Buildcon Limited	AGM	Management	Increase remuneration of Rohan Suryavanshi, Head – Strategy and Planning to ₹ 12 mn p.a	For	For	We are fine with the remuneration.
11-Sep-17	Dilip Buildcon Limited	AGM	Management	Increase remuneration of Karan Suryavanshi, Head – Business Development to ₹ 9.6 mn p.a	For	For	We are fine with the remuneration.
11-Sep-17	Dilip Buildcon Limited	AGM	Management	Increase borrowing limit to ₹ 110 bn from ₹ 90 bn	For	For	The increase in limit will allow the company to implement its capex plans and service its order book.
11-Sep-17	Dilip Buildcon Limited	AGM	Management	Issue non-convertible debentures (NCDs) up to ₹ 10 bn	For	For	The issuance will be within the approved borrowing limit.
11-Sep-17	Dilip Buildcon Limited	AGM	Management	Issue Commercial Papers (CPs) up to ₹ 10 bn	For	For	The issuance will be within the approved borrowing limit.
11-Sep-17	Dilip Buildcon Limited	AGM	Management	Charge fees from shareholders in advance for the dispatch of documents in the mode requested by them	For	For	We are fine with the same.
11-Sep-17	Dilip Buildcon Limited	AGM	Management	Keep company documents at the Mumbai office of the equity Registrar & Share Transfer Agent (RTA) and/or in any other office/place in Mumbai		For	We are fine with the same.

Meeting Date	Company Name	Type of meetings (AGM/EGM)	Proposal by Management or Shareholder	Proposal's description	Investee company's Management Recommendation	Vote (For/ Against/ Abstain)	Reason supporting the vote decision
11-Sep-17	Dilip Buildcon Limited	AGM	Management	Keep debenture related documents at the New Delhi office of the debenture Registrar & Share Transfer Agent (RTA) and/or in any other office/place in New Delhi	For	For	We are fine with the same.
12-Sep-17	Punjab National Bank	EGM	Management	Issue of equity shares upto ₹ 30.0 bn by way of QIP to QIBs, follow on public offer, rights issue or ESOPs or any other mode / combination thereof	For	For	Assuming current market price of ₹ 137.8 per share as the issuance price of securities, PNB will issue ~217.7 mn equity shares to raise ₹ 30.0 bn. The dilution from the entire allotment will be ~3.3% on the expanded capital base. The Gol's stake will reduce to 59.0% from the current 65.0%. PNB confirms that the Gol shall continue to hold at least 52% of the total paid up equity capital of the Bank, post the issuance. We believe the equity infusion will help support the bank's capital adequacy requirements and expansion plans.
12-Sep-17	Techno Electric & Engineering Company Limited	AGM	Management	Adoption of standalone and consolidated financial statements for the year ended 31 March 2017	For	For	Approved as part of routine business activities.
12-Sep-17	Techno Electric & Engineering Company Limited	AGM	Management	Reappoint Ankit Saraiya as Director, liable to retire by rotation	For	For	Ankit Saraiya (DIN: 02771647) belongs to the promoter family. His reappointment is in line with all statutory requirements.
12-Sep-17	Techno Electric & Engineering Company Limited	AGM	Management	Appoint Singhi & Co as statutory auditors for five years and fix their remuneration	For	For	Singhi & Co will replace SS Kothari & Co as statutory auditors. Their appointment is in line with all statutory requirements.
12-Sep-17	Techno Electric & Engineering Company Limited	AGM	Management	Appoint Dr. Rajendra Prasad Singh as Independent Director for five years beginning 5 August 2016	For	For	Dr. Rajendra Prasad Singh (DIN: 00004812) is the former Chairperson and Managing Director of Power Grid Corporation of India. His appointment is in line with all statutory requirements.
12-Sep-17	Ratnamani Metals & Tubes Limited	AGM	Management	 a) Adoption of standalone financial statements for the year ended 31 March 2017; b) Adoption of consolidated financial statements for the year ended 31 March 2017 	For	For	Approved as a part of routine business activity.
12-Sep-17	Ratnamani Metals & Tubes Limited	AGM	Management	Declare final dividend of ₹ 5.5 per equity share (face value of ₹ 2.0)	For	For	The total dividend for FY17 is \mathfrak{F} 5.5/- per share and the total dividend outflow (including dividend tax for FY17) is \mathfrak{F} 0.3 bn, while the dividend payout ratio is 21.4%.
12-Sep-17	Ratnamani Metals & Tubes Limited	AGM	Management	Reappoint Jayanti M. Sanghvi (DIN: 00006178) as a Director liable to retire by rotation	For	For	Jayanti M. Sanghvi belongs to the promoter family. His reappointment is in line with all the statutory requirements.
12-Sep-17	Ratnamani Metals & Tubes Limited	AGM	Management	Ratify S. R. B. C. & Co. as statutory auditors for one year and fix their remuneration	For	For	S. R. B. C. & Co. Have been the company's statutory auditors for six years. Their reappointment is in line with the requirements of Section 139 of the Companies Act 2013.
12-Sep-17	Ratnamani Metals & Tubes Limited	AGM	Management	Ratify remuneration of ₹ 100,000 payable to N. D. Birla & Co. as cost auditors for FY18	For	For	The proposed remuneration to be paid to the cost auditor in FY18 is reasonable compared to the size and scale of operations.
12-Sep-17	Ratnamani Metals & Tubes Limited	AGM	Management	Charge fees from shareholders for the dispatch of documents in the mode requested by them	For	For	This will help the company to use the technology and save certain unnecessary expenses. But the company should make sure that none of the minority shareholders should be at disadvantage in receiving information.
12-Sep-17	Ratnamani Metals & Tubes Limited		Management	Reappoint Manoj P. Sanghvi as Business Head (C.S. Pipes) to a place of profit for a period of one year beginning 1 October 2017 and pay him remuneration of up to ₹ 9.6 mn per annum	For	For	Manoj P. Sanghvi is son of promoter Chairperson and Managing Director, Prakash M. Sanghvi. He was appointed as Business Head (C. S. Pipes) for a period of 40 months with effect from 1 June 2014 and was paid ₹ 8.2 mn in FY17. The appointment is line with the statutory requirements. We expect companies to cap the absolute amount of commission payable to executive directors.
12-Sep-17	Ratnamani Metals & Tubes Limited		Management	Reappoint Prashant J. Sanghvi as Business Head (L.S.A.W.) to a place of profit for a period of one year beginning 1 October 2017 and pay him remuneration of up to ₹ 9.6 mn per annum	For	For	Prashant J. Sanghvi, belongs to the promoter family and is son of Jayanti M. Sanghvi, Whole-time Director. He was appointed as Business Head (L. S. A. W.) for a period of 40 months with effect from 1 June 2014 and was paid ₹ 7 mn in FY17. The appointment is line with the statutory requirements. We expect companies to cap the absolute amount of commission payable to executive directors.
12-Sep-17	Ratnamani Metals & Tubes Limited		Management	Reappoint Nilesh P. Sanghvi as Chief Executive (Strategic Business Development) to a place of profit for a period of one year beginning 1 October 2017 and pay him remuneration of up to ₹ 8.4 mn per annum	For	For	Nilesh P. Sanghvi is son of promoter Chairperson and Managing Director, Prakash M. Sanghvi. He was appointed as Chief Executive (Strategic Business Development) for a period of 40 months with effect from 1 June 2014 and was paid ₹ 5.9 mn in FY17. The appointment is line with the statutory requirements. We expect companies to cap the absolute amount of commission payable to executive directors.
12-Sep-17	Ratnamani Metals & Tubes Limited	AGM	Management	Amend Articles of Association (AoA) to align with Companies Act 2013	For	For	With the coming into force of the Companies Act, 2013, several provisions of the existing Articles of Association (AoA) of the company require alteration or deletion. Accordingly, the company has proposed to amend its existing AoA. The new set of AoA are not available on its website.
12-Sep-17	Gail (India) Limited	AGM	Management	Adoption of standalone and consolidated financial statements for the year ended 31 March 2017	For	For	Approved as part of routine business activities.
12-Sep-17	Gail (India) Limited	AGM	Management	Confirm interim dividend of ₹ 8.50 per equity share and declare final dividend of ₹ 2.70 per equity share of ₹ 10 each	For	For	The total outflow on account of dividend is ₹ 19.9 bn. The dividend payout is 56.7% v/s 37.7% in the previous year.

					,s	2	0_
Meeting Date	Company Name	Type of meetings (AGM/EGM)	Proposal by Management or Shareholder	Proposal's description	Investee company's Management Recommendation	Vote (For/ Against/ Abstain)	Reason supporting the vote decision
12-Sep-17	Gail (India) Limited	AGM	Management	Reappoint Dr. Ashutosh Karnatak as Director, liable to retire by rotation	For	For	Dr. Ashutosh Karnatak (DIN: 03267102) is Wholetime Director (Projects). His reappointment is in line with all statutory requirements.
12-Sep-17	Gail (India) Limited	AGM	Management	Fix remuneration of joint statutory auditors to be appointed by the Comptroller and Auditor General of India for FY18	For	For	The Comptroller & Auditor General of India (C&AG) appoints the statutory auditors. As per Section 142 of the Companies Act, 2013, shareholder approval is required to authorize the board to fix the remuneration of statutory auditors at appropriate level. The total audit fees of \mathfrak{F} 6.1 m in FY17 (excluding tax and reimbursements) is commensurate with the size and complexity of the company: we expect audit fees in FY18 to be in same range.
12-Sep-17	Gail (India) Limited	AGM	Management	Appoint Dinkar Prakash Srivastava as Independent Director for three years beginning 31 January 2017	For	For	Dinkar Prakash Srivastava (DIN: 07418753) is former IFS officer. His appointment is in line with all statutory requirements.
12-Sep-17	Gail (India) Limited	AGM	Management	Appoint Dr. Anup K. Pujari as Independent Director for three years beginning 31 January 2017	For	For	Dr. Anup K. Pujari (DIN: 02556335) is former IAS officer. His appointment is in line with all statutory requirements.
12-Sep-17	Gail (India) Limited	AGM	Management	Appoint PK Gupta as Wholetime Director (Human Resources) beginning 1 February 2017 and fix his remuneration	For	For	PK Gupta is Mechanical Engineer. He has over three decades of experience in Oil & Gas Sector. His terms of appointment are not disclosed. He was appointed to the board on 1 February 2017 and was paid ₹ 0.9 mn for his two months of service during FY17. Remuneration in public sector enterprises is usually not high.
12-Sep-17	Gail (India) Limited	AGM	Management	Appoint Gajendra Singh as Wholetime Director (Marketing) beginning 5 April 2017 and fix his remuneration	For	For	Gajendra Singh holds M. Sc. In Physics. He has over three decades of experience in hydrocarbon sector. His terms of appointment are not disclosed. He was appointed to the board on 5 April 2017. Remuneration in public sector enterprises is usually not high.
12-Sep-17	Gail (India) Limited	AGM	Management	Ratify remuneration of ₹ 2.1 mn paid to cost accountants for FY17 and payable in FY18	For	For	GAIL proposes to ratify remuneration of ₹ 2.1 mn paid to its cost auditors for FY17 and authorize the board to fix the remuneration of cost auditors for FY18. The FY17 remuneration is reasonable compared to the size and scale of operations. The company has not disclosed the remuneration proposed in FY18. We expect it to be in the same range.
12-Sep-17	Gail (India) Limited	AGM	Management	Approve related party transaction upto ₹ 191 bn with Petronet LNG Ltd during FY18	For	For	GAIL holds 12.5% in Petronet LNG Ltd (Petronet LNG). GAIL procures LNG cargoes and re-gasified Liquefied Natural Gas from Petronet LNG. GAIL also uses regasification facilities of Petronet LNG (located at Dahej, Gujarat and Kochi, Kerala). The value of these transaction in FY17 aggregated ₹ 131 bn. The transactions are in ordinary course of business and at am's length.
12-Sep-17	Gail (India) Limited	AGM	Management	Increase authorized share capital from ₹ 20 bn to ₹ 50 bn and subsequent alteration to Memorandum and Articles of Association	For	For	Increase in authorized share capital will require alteration to Memorandum and Articles of Association.
12-Sep-17	Gail (India) Limited	AGM	Management	Alteration to Article 40 of the Articles of Association to enable consolidation and re-issuance of debt securities	For	For	In order to reissue and consolidate its debt securities, the company is required to take an enabling provision as per the recent SEBI circular. GAIL has raised funds through issuance of debt securities including debentures to finance its ongoing capital expenditure. The proposal seeks approval to comply with SEBI's requirement.
12-Sep-17	Gail (India) Limited	AGM	Management	Issuance of non-convertible bonds upto ₹ 25 bn on private placement basis	For	For	The proposed issuance will be carved out of the company's borrowing limit. The company's automatic borrowing limit is ₹ 381.5 bn.
12-Sep-17	Bharat Petroleum Corporation Limited	AGM	Management	Adoption of standalone and consolidated financial statements for the year ended 31 March 2017	For	For	Approved as part of routine business activities.
12-Sep-17	Bharat Petroleum Corporation Limited	AGM	Management	Confirm interim dividend of ₹ 31.50 per equity share and declare final dividend of ₹ 1 per equity share of ₹ 10 each	For	For	The total outflow on account of dividend is ₹ 55.9 bn. The dividend payout is 69.5% v/s 37.3% in the previous year.
12-Sep-17	Bharat Petroleum Corporation Limited	AGM	Management	Reappoint Ramesh Srinivasan as Director, liable to retire by rotation	For	For	Ramesh Srinivasan (DIN: 07164250) is Wholetime Director (Marketing). His reappointment is in line with all statutory requirements.
12-Sep-17	Bharat Petroleum Corporation Limited	AGM	Management	Fix remuneration of joint statutory auditors to be appointed by the Comptroller and Auditor General of India for FY18	For	For	The Comptroller & Auditor General of India (C&AG) appoints the statutory auditors. As per Section 142 of the Companies Act, 2013, shareholder approval is required to authorize the board to fix the remuneration of statutory auditors at appropriate level. The total audit fees of \mathcal{R} 4.7 mn in FY17 (excluding tax and reimbursements) is commensurate with the size and complexity of the company: we expect audit fees in FY18 to be in same range.
12-Sep-17	Bharat Petroleum Corporation Limited	AGM	Management	Appoint Rajkumar Duraiswamy as Chairperson and Managing Director beginning 1 October 2016 and fix his remuneration		For	Rajkumar Duraiswamy is holds a Post Graduate Diploma in Management from IIM, Bangalore. He has over three decades of experience in petroleum sector including marketing, pipeline projects and integrated upstream and downstream oil sector. His terms of appointment are not disclosed. He was appointed to the board on 1 October 2016 and was paid ₹ 2.6 mn for his six months of service during FY17. Remuneration in public sector enterprises is usually not high.
12-Sep-17	Bharat Petroleum Corporation Limited	AGM	Shareholder	Appoint Vishal V Sharma as Independent Director for three years beginning 9 February 2017		For	Vishal V Sharma (DIN: 01213441) is partner at Vishabh Business Services. His appointment is in line with all statutory requirements.
12-Sep-17	Bharat Petroleum Corporation Limited	AGM	Shareholder	Appoint Paul Antony as nominee director of Government of India with effect from 19 April 2017, liable to retire by rotation	For	For	Paul Antony (DIN: 02239492) is Additional Chief Secretary, Government of Kerala. His appointment is in line with all statutory requirements.

Meeting Date	Company Name	Type of meetings (AGM/EGM)	Proposal by Management or Shareholder	Proposal's description	Investee company's Management Recommendation	Vote (For/ Against/ Abstain)	Reason supporting the vote decision
12-Sep-17	Bharat Petroleum Corporation Limited	AGM	Management	Appoint Sivakumar Krishnamurthy as Wholetime Director (Finance) beginning 1 May 2017 and fix his remuneration		For	Sivakumar Krishnamurthy is a Chartered Accountant, Cost Accountant, and Company Secretary. He joined BPCL in 1987 and has worked in various division of the company including finance, internal audit, ERP and secretarial functions. His terms of appointment are not disclosed. He was appointed to the board on 1 May 2017. Remuneration in public sector enterprises is usually not high.
12-Sep-17	Bharat Petroleum Corporation Limited	AGM	Management	Private placement of non-convertible debentures and/or other debt securities	For	For	The proposed issuance will be carved out of the company's borrowing limit, which was approved by shareholders in September 2014 postal ballot. The company has an approved borrowing limit of two times its networth.
12-Sep-17	Bharat Petroleum Corporation Limited	AGM	Management	Ratify related party transaction with Bharat Oman Refineries Limited for FY17 and approve transactions for FY18		For	BPCL proposes to ratify transactions with Bharat Oman Refineries Limited (BORL) for purchase of goods (Crude oil, MS, HSD, LPG, Naphtha, SKO, ATF, project materials, etc), sale of goods (crude oil, lubricants, etc), and interest income on loans, rendering/receiving of services, canalizing commission, demurrage, port charges, employee deputation, lease rental, etc amounting to ₹ 310.5 bn in FY17. The company also expects similar transactions in FY18 aggregating to ₹ 345.6 bn. The FY17 ratification and proposed transactions for FY18 are in the ordinary course and at arm's length.
12-Sep-17	Bharat Petroleum Corporation Limited	AGM	Management	Ratify payment of ₹ 320,000 as remuneration to cost auditors, ABK & Associates and Bandyopadhyaya Bhaumik & Co, for FY18		For	The company has appointed ABK & Associates and Bandyopadhyaya Bhaumik & Co as cost auditors for FY18. The total remuneration proposed to be paid to the cost auditors is reasonable compared to the size and scale of operations.
13-Sep-17	Arrow Greentech Limited	AGM	Management	Adoption of financial statements for the year ended 31 March 2017	For	For	Approved as a part of routine business activity.
13-Sep-17	Arrow Greentech Limited	AGM	Management	Declare dividend of ₹ 5.6 per equity share (of face value ₹ 10)		For	The company has proposed a final dividend of ₹ 4.5 per equity share and a special dividend of ₹ 1.1 per equity share for the year ended 31 March 2017 taking total dividend to ₹ 5.6 per share. The total dividend outflow including dividend tax for FY17 is ₹ 79.1 mn. The dividend payout ratio is 61.5%.
13-Sep-17	Arrow Greentech Limited	AGM	Management	Reappoint Neil S Patel (DIN: 00607101) as director liable to retire by rotation	For	For	Neil S Patel, 31, belongs to the promoter group. He has been working with Arrow Greentech in various capacities since the last 10 years and was appointed on the board in the AGM of 2013 as wholetime director (WTD). He is MSc. (Bio Medical Science) from Kingston College, London. His reappointment is in line with all statutory requirements.
13-Sep-17	Arrow Greentech Limited	AGM	Management	Ratify appointment of Haribhakti & Co. LLP as statutory auditors for one year	For	For	Haribhakti & Co. LLP were appointed as the statutory auditors in the AGM of 2016 for five years with a ratification each year. Prior to the appointment, J. A. Rajani & Co were the company's auditors for the past 18 years atleast. The ratification is in line with the provisions of Section 139 of the Companies Act 2013.
13-Sep-17	Arrow Greentech Limited	AGM	Management	Reappoint Shilpan P Patel (DIN: 00341068) as Managing Director for three years till 31 March 2020 and to fix his remuneration		For	Shilpan Patel was paid a remuneration of ₹ 7.5 mn in FY17 and the terms of his proposed remuneration remain largely unchanged over the next three years. The remuneration is in line with the performance of the company and commensurate with that paid to peers in the industry.
13-Sep-17	Arrow Greentech Limited	AGM	Management	Redesignate Neil S Patel (DIN: 00607101) as Joint Managing Director for three years till 31 March 2020 and to fix his remuneration		For	Neil Patel, 31, has been working with Arrow Greentech in various capacities since the last 10 years and was appointed on the board in the AGM of 2013 as WTD. He was paid a remuneration of ₹ 4.2 mn in FY17 and his proposed remuneration amounts to ₹ 8.7 mn as Joint MD. The remuneration is in line with the performance of the company and commensurate with that paid to peers in the industry.
13-Sep-17	Arrow Greentech Limited	AGM	Shareholder	Appoint Prof. Dinkarray D Trivedi (DIN: 00380306) as Independent Director for five years till 31 March 2022		For	Prof. Dinkarray D. Trivedi, is a management consultant focusing on corporate planning, enterprise transfer and strategy formulation. He has taught at H. L. College of Commerce in Ahmedabad, Indian Institute of Management, Ahmedabad, Management Development Institute, New Delhi, UTI Institute of Capital Markets, Ahmedabad Management Association and Bank of Baroda Regional Training Centre. His appointment is in line with all statutory requirements.
13-Sep-17	Arrow Greentech Limited	AGM	Management	Approve related party transactions	For	For	Most of the related party transaction are expected to be with Wholly Owned Subsidiary.
13-Sep-17	Arrow Greentech Limited	AGM	Management	To amend Memorandum of Association	For	For	Arrow Greetech proposes to enter into manufacturing of equipment related to and dealing in security related businesses and seeks approval to amend the objects clause of its MoA.
13-Sep-17	Hindalco Industries Limited	AGM	Management	Adoption of financial statements for the year ended 31 March 2017	For	For	Approved as regular business activity.
13-Sep-17	Hindalco Industries Limited	AGM	Management	Declare final dividend of ₹ 1.1 per equity share (face value ₹ 1.0) for FY17	For	For	We are fine with the dividend payout.
13-Sep-17	Hindalco Industries Limited	AGM	Management	Reappoint AK Agarwala (DIN: 00023684) as a Non-Executive Non-Independent Director		For	AK Agarwala, is a former Executive Director of Hindalco. He has been on the board for the past 19 years. We are fine with his reappointment.
13-Sep-17	Hindalco Industries Limited	AGM	Management	Appoint Price Waterhouse & Co. LLP as statutory auditors for a period of five years and fix their remuneration		For	Price Waterhouse & Co. LLP's appointment is in line with requirements of Section 139 of the Companies Act 2013.
13-Sep-17	Hindalco Industries Limited	AGM	Management	Approve remuneration of ₹ 1.2 mn for Nanabhoy & Co. as cost auditors for FY18		For	The total remuneration proposed is reasonable compared to the size and scale of the company's operations.
13-Sep-17	Hindalco Industries Limited	AGM	Management	Issuance of Non-Convertible Debentures (NCDs) on a private placement basis upto ₹ 60.0 bn	For	For	The NCDs will be issued within the overall borrowing limit.

Meeting Date	Company Name	Type of meetings (AGM/EGM)	Proposal by Management or Shareholder	Approve amalgamation of Asian Paints	며 Management Recommendation	o Vote (For/ Against/ Abstain)	builting bui
		convened		(International) Limited (APIL), a wholly owned subsidiary, with Asian Paints Limited			investment holding. As per the scheme, there will be no issuance of shares and the entire equity share capital of Asian Paints (International) Limited will be cancelled. The proposed amalgamation will result in simplification of the existing organizational structure and reduction of administrative and operating costs. There will be no change in the economic interest in Asian Paints Limited for the shareholders.
14-Sep-17	Sintex Plastics Tech Limited	AGM	Management	Adoption of standalone and consolidated financial statements for the year ended 31 March 2017	For	For	Approved as regular business activity.
14-Sep-17	Sintex Plastics Tech Limited	AGM	Management	Reappoint Rahul A. Patel (DIN: 00171198) as a Non-Executive Non-Independent Director liable to retire by rotation	For	For	Rahul A. Patel, 57, is promoter director. His reappointment is in line with all the statutory requirements.
14-Sep-17	Sintex Plastics Tech Limited	AGM	Management	Appoint R. Choudhary & Associates as statutory auditors for FY18 and fix their remuneration	For	For	R. Choudhary & Associates' appointment complies with Section 139 of the Companies Act 2013.
14-Sep-17	Sintex Plastics Tech Limited	AGM	Shareholder	Appoint Pravin Kanubhai Laheri (DIN: 00499080) as an Independent Director for a period of three years	For	For	His appointment is in line with all the statutory requirements.
14-Sep-17	Sintex Plastics Tech Limited	AGM	Shareholder	Appoint Desh Raj Dogra (DIN: 00226775) as an Independent Director for a period of three years	For	For	His appointment is in line with all the statutory requirements.
14-Sep-17	Sintex Plastics Tech Limited	AGM	Shareholder	Appoint Dr. Gauri S. Trivedi (DIN: 06502788) as an Independent Director for a period of three years	For	For	Her appointment is in line with all the statutory requirements.
14-Sep-17	Sintex Plastics Tech Limited	AGM	Shareholder	Appoint Sandeep M. Singhi (DIN: 01211070) as an Independent Director for a period of three years	For	For	His appointment is in line with all the statutory requirements.
14-Sep-17	Sintex Plastics Tech Limited	AGM	Shareholder	Appoint Kirit C. Shah (DIN: 00011586) as an Independent Director for a period of one year	For	For	His appointment is in line with all the statutory requirements.
14-Sep-17	Sintex Plastics Tech Limited	AGM	Shareholder	Appoint (Ms.) Namita R. Shah (DIN: 07141132) as an Independent Director for a period of one year	For	For	Her appointment is in line with all the statutory requirements.
14-Sep-17	Sintex Plastics Tech Limited	AGM	Management	Charge fees from shareholders for the dispatch of documents in the mode requested by them	For	For	We are fine with the same.
14-Sep-17	Sintex Plastics Tech Limited	AGM	Management	To approve change in place of keeping Registers and Index of Members, Debenture holders and copies of Annual Returns	For	For	We are fine with the same.
14-Sep-17	Music Broadcast Limited	AGM	Management	Adoption of financial statements for the year ended 31 March 2017	For	For	Approved as part of routine business activities.
14-Sep-17	Music Broadcast Limited	AGM	Management	Reappoint Sameer Gupta as an Non- Executive, Non-Independent Director	For	For	The reappointment of Sameer Gupta is in line with all statutory requirements.
14-Sep-17	Music Broadcast Limited	AGM	Management	Ratify Price Waterhouse Chartered Accountant LLP as Statutory auditors for FY18 and fix their remuneration	For	For	The ratification of PwC LLP as statutory auditors for FY18 is in line with all statutory requirements.
14-Sep-17	Music Broadcast Limited	AGM	Management	Ratify remuneration of ₹ 60,000 (plus service tax and out of pocket expenses) Kishore Bhatia and Associates, as cost auditors for FY18	For	For	The proposed remuneration to the cost auditors is commensurate with the size and complexity of the business.
14-Sep-17	Music Broadcast Limited	AGM	Management	Appoint Madhukar Kamath (DIN- 00230316) as an Independent Director for a period of five years from 25 May 2017	For	For	The appointment of Madhukar Kamath as Independent Diirector is in line with all statutory requirements.
14-Sep-17	Coal India Limited	AGM	Management	Adoption of standalone and consolidated financial statements for the year ended 31 March 2017	For	For	Approved as regular business activity.
14-Sep-17	Coal India Limited	AGM	Management	Confirm interim dividend of ₹ 19.90 per equity share of ₹ 10 each	For	For	We are fine with the dividend payout.
14-Sep-17	Coal India Limited	AGM	Management	Reappoint SN Prasad as Director, liable to retire by rotation	For	For	SN Prasad is Wholetime Director (Marketing). His reappointment is in line with all statutory requirements.
14-Sep-17	Coal India Limited	AGM	Shareholder	Appoint Ms. Reena Sinha Puri as Non- Executive Non-Independent Director	For	For	Ms. Reena Sinha Puri is Joint Secretary and Financial Advisory, Ministry of Coal. Her appointment is in line with all statutory requirements.
14-Sep-17	Coal India Limited	AGM	Management	Ratify remuneration of ₹ 201,094 paid to Balwinder & Associates, cost accountants for FY17	For	For	The total remuneration paid to the cost auditors is reasonable compared to the size and scale of operations.
14-Sep-17	Coal India Limited	AGM	Shareholder	Appoint VK Thakral as Independent Director for three years beginning 6 September 2017	For	Abstain	This was the Addendum to the Notice of AGM. Please note that we couldn't vote for this resolution as we hadn't received addendum to the AGM notice till last date of voting.
15-Sep-17	Chambal Fertilizers And Chemicals Limited	AGM	Management	Adoption of standalone and consolidated financial statements for the year ended 31 March 2017	For	For	Approved as a part of routine business activity.

Meeting Date	Company Name	Type of meetings (AGM/EGM)	Proposal by Management or Shareholder	Proposal's description	Investee company's Management Recommendation	Vote (For/ Against/ Abstain)	Reason supporting the vote decision
15-Sep-17	Chambal Fertilizers And Chemicals Limited	AGM	Management	To declare final dividend of ₹ 1.9 per share of face value ₹ 10.0	For	For	The total dividend outflow including dividend tax for FY17 is ₹ 1.0 bn. The dividend payout ratio for FY17 is 22.4%.
15-Sep-17	Chambal Fertilizers And Chemicals Limited	AGM	Management	Reappoint Chandra Nopany (DIN: 00014587) as Non-Executive Non- Independent Director	For	For	Chandra Nopany is former President of the Indian Chamber of Commerce and Indian Sugar Mills Association. He is liable to retire by rotation and his appointment is in line with all statutory requirements.
15-Sep-17	Chambal Fertilizers And Chemicals Limited	AGM	Management	Appoint Price Waterhouse Chartered Accountants LLP as statutory auditors for a period of five years and fix their remuneration	For	For	Price Waterhouse Chartered Accountants LLP's appointment is in line with the requirements of Section 139 of the Companies Act 2013.
15-Sep-17	Chambal Fertilizers And Chemicals Limited	AGM	Management	Approve remuneration of ₹ 0.1 mn for K. G. Goyal & Associates as cost auditors for the financial year ending 31 March 2018	For	For	The total remuneration proposed is reasonable compared to the size and scale of the company's operations.
15-Sep-17	Chambal Fertilizers And Chemicals Limited	AGM	Shareholder	Appoint Nimesh Kampani (DIN:00009071) as an Independent Director for three years from 15 September 2017	For	For	Nimesh Kampani is Founder and Chairman of the JM Financial Group of companies. His appointment is in line with all statutory requirements.
15-Sep-17	Chambal Fertilizers And Chemicals Limited	AGM	Management	Reappoint Marco Wadia (DIN: 00244357) as an Independent Director for five years from 15 September 2017	For	Against	Marco Wadia has been associated with the company for an extended tenure of 23 years. We believe the length of the tenure is inversely proportionate to the independence of a director. If the company believes it will benefit from Marco Wadia serving on its board, it should appoint him as non-independent director.
15-Sep-17	Chambal Fertilizers And Chemicals Limited	AGM	Management	Reappoint Ms. Radha Singh (DIN: 02227854) as an Independent Director for five years from 15 September 2017	For	For	Ms. Radha Singh has been associated with the company for 8 years: reappointment for another 5 years will result in a cumulative tenure of over 10 years. We note that the reappointment is currently in line with the requirements of Companies Act 2013 and SEBI's (LODR) Regulations 2015. Notwithstanding, we believe that the tenure of directors is inversely proportionate to their independence. Therefore, we will consider her as non- independent once her tenure crosses 10 years: this will impact our view on the company's board composition and on coming board (re)appointments.
15-Sep-17	Chambal Fertilizers And Chemicals Limited	AGM	Management	Approve private placement of redeemable non-convertible debentures (NCDs) aggregating ₹ 5 bn	For	For	As on 31 March 2017, the company's outstanding consolidated debt aggregated ₹ 46.2 bn and its debt/equity ratio was 2.2x. The company's debt has an outstanding rating of CRISIL AA-/ Stable/ CRISIL A1+, which denotes high degree of safety regarding timely servicing of financial obligations.
15-Sep-17	Strides Shasun Limited	AGM	Management	Adoption of financial statements for the year ended 31 March 2017	For	For	Regular business activity.
15-Sep-17	Strides Shasun Limited	AGM	Management	Approve final dividend of ₹ 4.5 per share of face value ₹ 10.0 each	For	For	The total dividend payout (including dividend distribution tax) for FY17 aggregates to ₹ 0.4 bn. The dividend payout ratio for FY17 was 38.5%.
15-Sep-17	Strides Shasun Limited	AGM	Management	Reappoint Deepak Vaidya as a Director	For	For	Deepak Vaidya (DIN: 00337276) is the former head of Schroder Capital Partners. He retires by rotation and his reappointment is in line with the statutory requirements.
15-Sep-17	Strides Shasun Limited	AGM	Management	Appoint BSR & Co. LLP as the statutory auditors for a period of five years and fix their remuneration	For	For	BSR & Co. LLP are replacing Deloitte Haskins & Sells as the statutory auditors. Their appointment is in line with the statutory requirements.
15-Sep-17	Strides Shasun Limited	AGM	Shareholder	Appoint Homi Rustam Khusrokhan as an Independent Director for five years w.e.f 18 May 2017	For	For	Homi Rustam Khusrokhan (DIN: 00005085) is the former MD of Tata Chemicals. His appointment is in line with the statutory requirements.
15-Sep-17	Strides Shasun Limited	AGM	Management	Appoint Shashank Sinha as MD for a period of three years w.e.f 18 May 2017 and fix his remuneration	For	For	Shashank Sinha was appointed as the Group CEO in March 2016 and is now being promoted to the board. His estimated pay of ₹ 92.9 mn is broadly in line with peers and commensurate with the size and scale of operations. In addition, a large portion of his remuneration is variable, which aligns pay with performance. The company has capped each component of his remuneration which provides shareholders clarity on the final remuneration.
15-Sep-17	Strides Shasun Limited	AGM	Management	Appoint Badree Komandur as Executive Director - Finance for a period of three years w.e.f 18 May 2017 and fix his remuneration		For	Badree Komadur was earlier the Group CFO of the company and is now being appointed on the board. His estimated pay of ₹ 51.9 mn is broadly in line with peers and commensurate with the size and scale of operations. In addition, a large portion of his remuneration is variable, which aligns pay with performance. The company has capped each component of his remuneration which provides shareholders clarity on the final remuneration.
15-Sep-17	Strides Shasun Limited	AGM	Management	Amend Articles of Association (AoA) to make all directors, other than independent and nominee directors, liable to retire by rotation	For	For	The company's current AoA states that the MD, independent directors and nominee directors will not be liable to retire by rotation at AGMs. After the amendment, even the MD will be liable to retire by rotation. We encourage this as a good practice, as shareholders will now periodically get to vote on the MD's position on the board.
15-Sep-17	Strides Shasun Limited	AGM	Management	Ratify remuneration of ₹ 0.2 mn paid to Rao, Murthy & Associates, as cost auditors for FY17	For	For	The remuneration paid to the cost auditor is reasonable compared to the size and scale of the company's operations.
15-Sep-17	Hindustan Petroleum Corporation Limited	AGM	Management	Adoption of financial statements for the year ended 31 March 2017	For	For	Approved as part of routine business activities.
15-Sep-17	Hindustan Petroleum Corporation Limited	AGM	Management	Confirm interim dividend of ₹ 28.90 per equity share and declare final dividend of ₹ 1.10 per equity share of ₹ 10 each	For	For	The total outflow on account of dividend is ₹ 36.7 bn. The dividend payout is 59.1% v/s 37.8% in the previous year.
15-Sep-17	Hindustan Petroleum Corporation Limited	AGM	Management	Reappoint Sandeep Poundrik as Non- Executive Non-Independent Director	For	For	Sandeep Poundrik (DIN: 01865958) is Joint Secretary (Refineries) of the Ministry of Petroleum & Natural Gas. His reappointment is in line with all statutory requirements.

Meeting Date	Company Name	Type of meetings (AGM/EGM)	Proposal by Management or Shareholder	Proposal's description	Investee company's Management Recommendation	Vote (For/ Against/ Abstain)	Reason supporting the vote decision
Mee	Com	Type (A(Pro Mana Sha	de P	Investe Mai Recor	Vote (I	Reason the v
15-Sep-17	Hindustan Petroleum Corporation Limited	AGM	Management	Reappoint J Ramaswamy as Director, liable to retire by rotation	For	For	J Ramaswamy (DIN: 06627920) is the Wholetime Director (Finance). His reappointment is in line with all statutory requirements.
15-Sep-17	Hindustan Petroleum Corporation Limited	AGM	Management	Appoint S Jeyakrishnan as Wholetime Director (Marketing) for five years beginning 1 November 2016 and fix his remuneration	For	For	S Jeyakrishnan is associated with the company since 1981 and has experience in marketing. S Jeyakrishnan was appointed on the board on 1 November 2016 and was paid ₹ 1.7 mn for his five months of service in FY17. His proposed remuneration is not disclosed: remuneration in public sector enterprises is usually not high.
15-Sep-17	Hindustan Petroleum Corporation Limited	AGM	Management	Appoint Vinod S Shenoy as Wholetime Director (Refineries) for five years beginning 1 November 2016 and fix his remuneration	For	For	Vinod S Shenoy is a Bachelor in Chemical Engineering from IIT Bombay. He is associated with the company since 1985. He was appointed on the board on 1 November 2016 and was paid ₹ 1.6 mn for his five months of service each in FY17. His proposed remuneration is not disclosed: remuneration in public sector enterprises is usually not high.
15-Sep-17	Hindustan Petroleum Corporation Limited	AGM	Shareholder	Appoint Ms. Asifa Khan as Independent Director for three years beginning 13 February 2017	For	For	Ms. Asifa Khan has experience in print and electronic media journalism, representation and analysis. Her appointment is in line with all statutory requirements.
15-Sep-17	Hindustan Petroleum Corporation Limited	AGM	Shareholder	Appoint GV Krishna as Independent Director for three years beginning 13 February 2017	For	For	GV Krishna is a Chartered Accountant. His appointment is in line with all statutory requirements.
15-Sep-17	Hindustan Petroleum Corporation Limited	AGM	Shareholder	Appoint Dr. Trilok Nath Singh as Independent Director for three years beginning 20 March 2017	For	For	Dr. Trilok Nath Singh is Chair Professor at IIT, Mumbai. His appointment is in line with all statutory requirements.
15-Sep-17	Hindustan Petroleum Corporation Limited	AGM	Management	Approve payment of ₹ 295,000 as remuneration to cost auditors, ABK & Associates and Dhananjay V Joshi & Associates, for FY18	For	For	The company has appointed ABK & Associates and Dhananjay V Joshi & Associates as cost auditors for FY18. The total remuneration proposed to be paid to the cost auditors is reasonable compared to the size and scale of operations.
15-Sep-17	Hindustan Petroleum Corporation Limited	AGM	Management	Approve related party transactions with HPCL Mittal Energy Limited aggregating to ₹ 454.5 bn in FY18 and ₹ 487.8 bn in FY19	For	For	HMEL is a joint venture of HPCL (48.9%) and Mittal Energy Investments Pte. Ltd (MEI), Singapore (51.1%). The company proposes purchase and sale of petroleum products, employee deputation, infrastructure charges etc. From HMEL during FY18 and FY19. The value of these transactions is likely to be ₹ 454.5 bn and ₹ 487.8 bn in FY18 and FY19 respectively. The transactions are in the ordinary course of business and at arm's length.
15-Sep-17	Hindustan Petroleum Corporation Limited		Management	Private placement of non-convertible debentures/bonds aggregating to ₹ 60 bn		For	The proposed issuance will be carved out of the company's borrowing limit of ₹ 300 bn approved by shareholders in August 2014.
15-Sep-17	Petronet LNG Limited	AGM	Management	Adoption of financial statements for the year ended 31 March 2017	For	For	Approved as part of routine business activities.
15-Sep-17	Petronet LNG Limited	AGM	Management	Declare final dividend of ₹ 5 per equity share of ₹ 10 each	For	For	After adjusting for bonus issuance of one equity share for one equity share of ₹ 10 each held in the company, dividend per share reduces to ₹ 2.50 per equity share. The total outflow on account of dividend is ₹ 4.5 bn v/s ₹ 2.3 bn in FY16. The dividend payout is 26.5% v/s 24.7% in the previous year.
15-Sep-17	Petronet LNG Limited	AGM	Management	Reappoint KD Tripathi as Non-Executive Non-Independent Director	For	For	KD Tripathi (DIN: 07239755), IAS, is the Secretary to the Government of India in the Ministry of Petroleum & Natural Gas. He is the nominee of the Government of India and the Chairperson of the company. His reappointment is in line with all statutory requirements.
15-Sep-17	Petronet LNG Limited	AGM	Management	Reappoint Subir Purkayastha as Non- Executive Non-Independent Director	For	For	Subir Purkayastha (DIN 06850526) is the Wholetime Director (Finance) of GAIL and its nominee director. His reappointment is in line with all statutory requirements.
15-Sep-17	Petronet LNG Limited	AGM	Management	Reappoint DK Sarraf as Non-Executive Non-Independent Director	For	For	DK Sarraf (DIN 00147870) is the Chairperson and Managing Director of ONGC and its nominee director. His reappointment is in line with all statutory requirements.
15-Sep-17	Petronet LNG Limited	AGM	Management	Reappoint TR Chadha & Co LLP as statutory auditor for five years and fix their remuneration for FY18	For	For	TR Chadha & Co LLP have been the statutory auditors for the past five years. They are proposed to be reappointed for five years with a remuneration of ₹ 1.05 mn for FY18 excluding out of pocket expenses and applicable taxes. Their reappointment is in line with all statutory requirements.
15-Sep-17	Petronet LNG Limited	AGM	Shareholder	Appoint GK Satish as Non-Executive Non- Independent Director	For	For	GK Satish (DIN 06932170) is Wholetime Director (Planning & Business Development) of IOCL and its nominee director. His appointment is in line with all statutory requirements.
15-Sep-17	Petronet LNG Limited	AGM	Shareholder	Appoint Dr. T Natarajan as Non-Executive Non-Independent Director		For	Dr. T Natarajan (DIN 00396367), IAS, is the Joint Managing Director of Gujarat State Petroleum Corporation Limited and Gujarat State Petronet Limited. He is the nominee director of Gujarat Maritime Board.
15-Sep-17	Petronet LNG Limited	AGM	Shareholder	Appoint D Rajkumar as Non-Executive Non-Independent Director		For	D Rajkumar (DIN 00872597) is the Chairperson and Managing Director of BPCL and its nominee director. His appointment is in line with all statutory requirements.
15-Sep-17	Petronet LNG Limited	AGM	Management	Approve remuneration of ₹ 99,990 payable to KL Jaisingh & Co, cost accountants for FY18	For	For	The proposed remuneration of the cost auditors is reasonable compared to the size and scale of operations.

Meeting Date	Company Name	Type of meetings (AGM/EGM)	Proposal by Management or Shareholder	Proposal's description	Investee company's Management Recommendation	Vote (For/ Against/ Abstain)	Reason supporting the vote decision
15-Sep-17	Petronet LNG Limited	AGM	Management	Approve related party transactions for FY18	For	For	The company has an existing arrangement with companies including BPCL, IOCL, GAIL, ONGC, Adani Petronet (Dahej) Port Pvt Ltd, Petronet LNG foundation and Indian LNG Transport Company (No. 4) Pvt. Ltd for LNG sales and regasification services. In FY17, the total quantum of transactions amounted to ₹ 234.4 bn (~94% of revenues). To execute these contracts, the company seeks to approve transactions to be undertaken in FY18 with these entities and its other associates and JVs. According to the company, it is currently not possible to ascertain the exact value of the transactions to be undertaken in FY18. However, the company has specified that these transactions will be in the ordinary course of business and at arms-length.
15-Sep-17	Petronet LNG Limited	AGM	Management	Appoint Subhash Kumar as Wholetime Director (Finance) for five years beginning 5 August 2017 and fix his remuneration	For	For	Subhash Kumar is a Cost Accountant and Company Secretary. He was appointed as Wholetime Director (Finance) for five years on 5 August 2017. His proposed remuneration is not disclosed: but, remuneration in public sector enterprises is usually not high.
15-Sep-17	Petronet LNG Limited	AGM	Management	Reappoint Rajender Singh as Wholetime Director (Technical) from 14 November 2017 until 19 July 2019 and fix his remuneration	For	For	Rajender Singh has experience in handling oil & gas projects from conceptualization to commissioning stage. He was reappointed on 14 November 2017 until he superannuates on 19 July 2019. He was paid ₹ 8.5 mn for in FY17. His proposed remuneration is not disclosed: but, remuneration in public sector enterprises is usually not high.
15-Sep-17	Petronet LNG Limited	AGM	Management	Increase FII investment limit from 30% to 40% of the paid-up equity share capital	For	For	This is an enabling provision, which will enable FIIs to further invest in the company.
15-Sep-17	NIIT Technologies Limited	Postal Ballot	Management	Merger of PIPL Business Advisors and Investment Private Limited (PIPL) and GSPL Advisory Services and Investment Private Limited (GSPL) with NIIT Technologies Limited (NIIT Tech)	For	For	The merger will simplify the promoter's shareholding structure and there would be no change in promoters' aggregate shareholding. Hence, there would be no dilution for minority shareholders.
18-Sep-17	Subros Limited	AGM	Management	Adoption of financial statements for the year ended 31 March 2017	For	For	Approved as a part of routine business activity.
18-Sep-17	Subros Limited	AGM	Management	Declare final dividend of ₹ 0.5 per equity share (face value ₹ 2.0) for FY17	For	For	Dividend for FY17 is ₹ 0.5, while it paid a dividend of ₹ 0.8 in the previous year. The total dividend outflow (including dividend tax for FY17) is ₹ 36.1 mn and the dividend payout ratio is 25.7%.
18-Sep-17	Subros Limited	AGM	Management	Reappoint Kenichi Ayukawa (DIN: 02262755) as a Non-Executive Non- Independent Director	For	For	Kenichi Ayukawa, 62, represents Suzuki Motor Corporation, Japan on the board. His reappointment meets all the statutory requirements.
18-Sep-17	Subros Limited	AGM	Management	Appoint Price Waterhouse Chartered Accountants LLP as statutory auditors for a period of five years and fix their remuneration	For	For	Price Waterhouse Chartered Accountants LLP's appointment is in line with the requirements of Section 139 of the Companies Act 2013.
18-Sep-17	Subros Limited	AGM	Management	Approve remuneration of ₹ 0.35 mn for Chandra Wadhwa & Co. as cost auditors for FY18	For	For	The total remuneration proposed is reasonable compared to the size and scale of the company's operations.
18-Sep-17	Subros Limited	AGM	Management	To approve material related party transactions with Global Autotech Ltd., aggregating upto ₹ 3.5 bn	For	For	Global Autotech Limited is a tier-2 vendor for child parts of hose and pipes, compressors, evaporators and heaters. The aggregate purchase of material from Global Autotech Ltd. Was ₹ 2.2 bn in FY17 and ₹ 1.3 bn in FY16. Subros expects that its transactions with Global Autotech will exceed 10% of turnover, and seeks approval for undertaking transactions upto ₹ 3.5 bn every year with Global Autotech Ltd. The transactions are in the ordinary course of business and at arm's length pricing.
18-Sep-17	Subros Limited	AGM	Management	To approve increase in authorized share capital to ₹ 250.0 mn and consequent alteration of the capital clause in the Memorandum of Association (MOA)	For	For	The proposed resolution will enable the company to issue equity shares in future to meet its long-term growth objectives.
18-Sep-17	Whirlpool Of India Limited	AGM	Management	Adoption of standalone and consolidated financial statements for the year ended 31 March 2017	For	For	Approved as part of routine business
18-Sep-17	Whirlpool Of India Limited	AGM	Management	To declare final dividend of ₹ 3.0 per share of face value ₹ 10.0	For	For	While the payout ratio is low, it is better than nil payout last 3-4years
18-Sep-17	Whirlpool Of India Limited	AGM	Management	Reappoint Anil Berera (DIN: 00306485) as an Executive Director	For	For	His appointment is in line with statutory requirements
18-Sep-17	Whirlpool Of India Limited	AGM	Management	Appoint MZSK & Associates as statutory auditors for a period of five years and fix their remuneration	For	For	This is in line with statutory requirements
18-Sep-17	Whirlpool Of India Limited	AGM	Management	Approve remuneration of ₹ 0.35 mn for R J Goel & Co as cost auditors for the financial year ending 31 March 2018	For	For	This is in line with statutory requirements
19-Sep-17	Tamil Nadu Newsprint and Papers Limited	AGM	Management	Adoption of financial statements for the year ended 31 March 2017	For	For	Approved as a part of routine business activity.
19-Sep-17	Tamil Nadu Newsprint and Papers Limited	AGM	Management	Declare final dividend of ₹ 7.5 per share (Face Value: ₹ 10.0)	For	For	The company proposes to pay final dividend of \gtrless 7.5 per share of FV \gtrless 10.0 for FY17. The dividend amount including the dividend tax is \gtrless 0.6 bn. The dividend payout ratio for FY17 is 23.7%.

Meeting Date	Company Name	Type of meetings (AGM/EGM)	Proposal by Management or Shareholder	Proposal's description	Investee company's Management Recommendation	Vote (For/ Against/ Abstain)	Reason supporting the vote decision
19-Sep-17	Tamil Nadu Newsprint and Papers Limited	AGM	Management	Reappoint K Shanmugam as a Non- Executive, Non-Independent Director	For	For	K Shanmugam is Nominee, Government of Tamil Nadu. He attended 29% of the board meetings in FY17. We expect directors to take their responsibilities seriously and attend all board meetings. We have a minimum threshold of 75% attendance of board meetings over a three-year period, while voting on re-appointment of directors.
19-Sep-17	Tamil Nadu Newsprint and Papers Limited	AGM	Management	Fix remuneration of auditors to be appointed by the Comptroller and Auditor General of India for FY18	For	For	The statutory auditors of the company, Raman Associate, has been appointed by the Comptroller and Auditor General of India. The company proposes to authorize the board to pay remuneration of ₹ 1.0 mn plus reimbursements up to ₹ 75000 to the audit firm for FY18, which is reasonable compared to the size and scale of operations.
19-Sep-17	Tamil Nadu Newsprint and Papers Limited	AGM	Management	Ratify remuneration of ₹ 275,000 (plus service tax and out of pocket expenses) for Raman & Associates as cost auditors for FY18	For	For	The cost auditor of the company, Raman & Associates, has been appointed by the Comptroller and Auditor General of India. The company proposes to authorize the board to pay remuneration of $\overline{\mathbf{C}}$ 275,000 and reimbursements (up to $\overline{\mathbf{C}}$ 30,000) to the cost auditor for FY17, which is reasonable compared to the size and scale of operations.
19-Sep-17	Tamil Nadu Newsprint and Papers Limited	AGM	Shareholder	Appoint Atulya Misra, IAS (DIN 02210369) as a Non-Executive, Non-Independent Director from 20 April 2017	For	For	Atulya Misra is Principal Secretary, Industries Department, and the current Chairperson of the board. His appointment is in line with statutory requirements.
19-Sep-17	Tamil Nadu Newsprint and Papers Limited	AGM	Management	Appoint Dr. R. Selvaraj, IAS (DIN 01797405) as Managing Director for a period of five years from 24 April 2017		For	Dr. R. Selvaraj was appointed as an Additional Director from 24 April 2017. He is an IAS Officer and has held various positions in departments of Government of Tamil Nadu. He will succeed Vikram Kapur as MD. His terms of appointment are not disclosed. Remuneration in public sector enterprises is usually not high. As a good governance practice, we expect PSE's to disclose the proposed appointment terms including proposed remuneration to its shareholders through the AGM notice.
19-Sep-17	Tamil Nadu Newsprint and Papers Limited	AGM	Management	Reappoint A. Velliangiri as Deputy Managing Director from 1 April 2017 to 31 March 2018 on contractual basis and fix his remuneration as minimum remuneration	For	For	A Velliangiri, the former CFO of the company, is currently serving as a Deputy MD on a contractual basis. The company now wants to extend his contract for a period of one year. His proposed remuneration of ₹ 3.9 mn is commensurate with the size and complexities of his responsibilities.
19-Sep-17	Tamil Nadu Newsprint and Papers Limited	AGM	Management	Reappoint V. Narayanan as an Independent Director for a period of three years from 1 April 2017	For	Against	V. Narayanan is the Former CMD Pond's (India) Limited. V Narayanan has been on the board of the company for the past 16 years. The length of tenure is inversely proportionate to the independence of a director. Due to his long association (>10 years) with the company, he is considered non-independent. If the company believes that it will benefit from his serving on the board, it should appoint him as a non-independent director and induct additional independent directors to ensure that the board composition is in line with SEBI LODR.
19-Sep-17	Tamil Nadu Newsprint and Papers Limited	AGM	Management	Reappoint M.R. Kumar as an Independent Director for a period of three years from 1 April 2017	For	Against	M. R. Kumar is the Zonal Manager, LIC of India Northern Zone. Even though the company has classified him as an Independent Director, he is a nominee of LIC on the board. Hence IIAS considers him as non-independent. If the company believes that it will benefit from his serving on the board, it should appoint him as a non-independent director and induct additional independent directors to ensure that the board composition is in line with SEBI LODR.
19-Sep-17	Tamil Nadu Newsprint and Papers Limited	AGM	Management	Reappoint V Nagappan as an Independent Director for a period of three years from 1 April 2017	For	For	V Nagappan is the President, Securities & Timeshare Owners Welfare Association. His reappointment is in line with statutory requirements.
19-Sep-17	Tamil Nadu Newsprint and Papers Limited	AGM	Shareholder	Appoint Ms. Soundara Kumar (DIN01974515) as an Independent Director for a period of three years from 1 April 2017		For	Ms. Soundara Kumar is the Former Deputy Managing Director and Group Executive of Stressed Assets Management of State Bank of India. Her appointment is in line with statutory requirements.
19-Sep-17	J. B. Chemicals & Pharmaceuticals Limited	AGM	Management	Adoption of standalone and consolidated financial statements for the year ended 31 March 2017	For	For	Regular business activity.
19-Sep-17	J. B. Chemicals & Pharmaceuticals Limited	AGM	Management	Declare final dividend of ₹ 1.0 per equity share (face value of ₹ 2.0)	For	For	The total dividend for FY17 is ₹ 1.0/- per share and the total dividend outflow (including dividend tax for FY17) is ₹ 102.1 mn, while the dividend payout ratio at 5.9% is low.
19-Sep-17	J. B. Chemicals & Pharmaceuticals Limited	AGM	Management	Reappoint Kamlesh L. Udani (DIN: 00036215) as a Director retiring by rotation		For	His reappointment is in line with all statutory requirements.
19-Sep-17	J. B. Chemicals & Pharmaceuticals Limited	AGM	Management	Appoint M/s. Damania & Varaiya as statutory auditors for a term of five years and fix their remuneration		For	M/s. Damania & Varaiya's appointment is in line with our Voting Guidelines on Auditor (Re)appointments and with the requirements of Section 139 of the Companies Act 2013.
19-Sep-17	J. B. Chemicals & Pharmaceuticals Limited	AGM	Shareholder	Appoint Dr. Manoj R. Mashru (DIN: 07624554) as an Independent Director for a period of five years beginning 18 November 2016		For	Dr. Manoj R. Mashru, 61, is a cardiologist, working as Chief of Cardiac Sciences at H. N. Reliance Foundation Hospital, Mumbai. His appointment is in line with all statutory requirements.
19-Sep-17	J. B. Chemicals & Pharmaceuticals Limited	AGM	Management	Ratify remuneration of ₹ 460,000 payable to Kishore Bhatia & Associates, as cost auditors for FY18	For	For	The proposed remuneration to be paid to the cost auditor in FY18 is reasonable compared to the size and scale of operations.

DSP BLACKROCK

Meeting Date	Company Name	Type of meetings (AGM/EGM)	Proposal by Management or Shareholder	Proposal's description	Investee company's Management Recommendation	Vote (For/ Against/ Abstain)	Reason supporting the vote decision
19-Sep-17	J. B. Chemicals & Pharmaceuticals Limited	AGM	Management	Approve annual increment in remuneration of Jyotindra B. Mody, Managing Director	For	Against	Jyotindra B. Mody, 88, is promoter director. The company seeks approval to fix his remuneration for FY19, FY20 and FY21. We estimate his remuneration to be ₹ 72.1 mn in FY19 (assuming no commission will be paid). The pay-outs to him in the past have been high compared to peers and not commensurate with the size of the company. Additionally, promoter family remuneration is high – the promoter family's aggregate remuneration was ~Rs. 221 mn for FY17 which is 12% of the consolidated PAT.
19-Sep-17	J. B. Chemicals & Pharmaceuticals Limited	AGM	Management	Approve annual increment in remuneration of Dinesh B. Mody, Whole- time Director (Administration)	For	Against	Dinesh B. Mody, 81, is promoter director. The company seeks approval to fix his remuneration for FY19, FY20 and FY21. We estimate his remuneration to be ₹ 72.1 mn in FY19 (assuming no commission will be paid). The pay-outs to him in the past have been high compared to peers and not commensurate with the size of the company. Additionally, promoter family remuneration is high – the promoter family's aggregate remuneration was ~Rs. 221 mn for FY17 which is 12% of the consolidated PAT.
19-Sep-17	J. B. Chemicals & Pharmaceuticals Limited	AGM	Management	Approve annual increment in remuneration of Shirish B. Mody, Whole- time Director (Marketing)	For	Against	Shirish B. Mody, 77, is promoter director. The company seeks approval to fix his remuneration for FY19, FY20 and FY21. We estimate his remuneration to be ₹ 72.1 mn in FY19 (assuming no commission will be paid). The pay-outs to him in the past have been high compared to peers and not commensurate with the size of the company. Additionally, promoter family remuneration is high – the promoter family's aggregate remuneration was ~Rs. 221 mn for FY17 which is 12% of the consolidated PAT.
19-Sep-17	J. B. Chemicals & Pharmaceuticals Limited	AGM	Management	Approve annual increment in remuneration of Bharat P. Mehta, Whole- time Director (Planning and Development)	For	For	Bharat P. Mehta, 69, is promoter director. The company seeks approval to fix his remuneration for FY19, FY20 and FY21. He was paid a fixed remuneration of $\overline{\mathbf{q}}$ 25 mn in FY17 and will be paid $\overline{\mathbf{q}}$ 28.1 mn in FY18. We estimate his remuneration to be $\overline{\mathbf{q}}$ 31.6 mn in FY19. While the promoter family's aggregate remuneration is high (12% of the consolidated PAT), the pay-outs to him in the past have been in line with peers and commensurate with the size of the company.
19-Sep-17	J. B. Chemicals & Pharmaceuticals Limited	AGM	Management	Approve annual increment in remuneration of Pranabh Mody, President & Whole-time Director (Operations)		For	Pranabh Mody, 54, is promoter director. The company seeks approval to fix his remuneration for FY19, FY20 and FY21. He was paid a fixed remuneration of $\overline{\mathfrak{q}}$ 25 mn in FY17 and will be paid $\overline{\mathfrak{q}}$ 28.1 mn in FY18. We estimate his remuneration to be $\overline{\mathfrak{q}}$ 31.6 mn in FY19. While the promoter family's aggregate remuneration is high (12% of the consolidated PAT), the pay-outs to him in the past have been in line with peers and commensurate with the size of the company.
19-Sep-17	J. B. Chemicals & Pharmaceuticals Limited	AGM	Management	Approve annual increment in remuneration of Kamlesh L. Udani, Director (Technical & Production)	For	For	Kamlesh L. Udani, 63, is a professional and has been on the company's board since 2001. He is Director (Technical & Production). The company seeks approval to fix his remuneration for FY19, FY20 and FY21. He was paid a fixed remuneration of ₹ 14.4 mn in FY17 and will be paid ₹ 16.2 mn in FY18. We estimate his remuneration to be ₹ 18.2 mn in FY19. The pay-outs to him in the past have been in line with peers and commensurate with the size and performance of the company. His remuneration structure does not have any variable pay component. We believe, as a board member, his pay must be aligned with the performance of the company.
19-Sep-17	Power Grid Corporation Of India Limited	AGM	Management	Adoption of standalone and consolidated financial statements for the year ended 31 March 2017	For	For	Approved as part of routine business activities.
19-Sep-17	Power Grid Corporation Of India Limited	AGM	Management	Confirm interim dividend of ₹ 1 per equity share and declare final dividend of ₹ 3.35 per equity share of ₹ 10 each	For	For	The total outflow on account of dividend is ₹ 27.4 bn. The dividend payout ratio is 36.4% v/s 24.1% in the previous year.
19-Sep-17	Power Grid Corporation Of India Limited	AGM	Management	Reappoint Ravi P Singh as Director, liable to retire by rotation	For	For	Ravi P Singh (DIN:05240974) is the Wholetime Director (Personnel). His reappointment is in line with all statutory requirements.
19-Sep-17	Power Grid Corporation Of India Limited	AGM	Management	Fix remuneration of statutory auditors to be appointed by the Comptroller and Auditor General of India for FY18		For	The Comptroller & Auditor General of India (C&AG) has appointed SK Mittal & Co, RG. N. Price & Co, Kothari & Co and Parakh & Co. As statutory auditors for FY18. As per Section 142 of the Companies Act, 2013, shareholder approval is required to authorize the board to fix the remuneration of statutory auditors at appropriate level. The total audit fees of ₹ 9 mn in FY17 (excluding tax and reimbursements) is commensurate with the size and complexity of the company: we expect audit fees in FY18 to be in same range.
19-Sep-17	Power Grid Corporation Of India Limited	AGM	Management	Appoint K Sreekant as Wholetime Director (Finance) for five years beginning 16 August 2016 and fix his remuneration	For	For	K Sreekant has over three decades of experience in the power sector in fields including accounting, long term financial planning, investment appraisals, formulation of capital budgets, resource mobilization and corporate accounts. He was appointed on the board on 16 August 2016 and was paid ₹ 1.9 mn for his six months of service in FY17. His proposed remuneration is not disclosed: remuneration in public sector enterprises is usually not high. The company has clarified that the term of an executive director in the public-sector enterprise five years, or, until the age of superannuation (i. E. 60 years), or, as per the orders from the respective ministries, whichever lower.

-•

Meeting Date	Company Name	Type of meetings (AGM/EGM)	Proposal by Management or Shareholder	Appoint Prabhakar Singh as Wholetime	Investee company's Management Recommendation	o Vote (For/ Against/ Abstain)	But the second s
13-3ep-17	Corporation Of India Limited	AGM	management	Director (Projects) for five years beginning 8 February 2017 and fix his remuneration	FUI	FUI	MPSEB, NTPC, Power Grid and Jaypee Powergrid Ltd (a joint venture of JP Power Ventures Limited and POWERGRID) as Director Projects. He was appointed on the board on 8 February 2017 and was paid ₹ 1.1 mn for his two months of service in FY17. His proposed remuneration is not disclosed: remuneration in public sector enterprises is usually not high. The company has clarified that the term of an executive director in the public-sector enterprise five years, or, until the age of superannuation (i. E. 60 years), or, as per the orders from the respective ministries, whichever lower.
19-Sep-17	Power Grid Corporation Of India Limited	AGM	Management	Appoint Tse Ten Dorji as Independent Director for three years beginning 16 February 2017	For	For	Tse Dorji (DIN:03469466) a retired civil servant and has been an former IAS officer. His reappointment is in line with all statutory requirements.
19-Sep-17	Power Grid Corporation Of India Limited	AGM	Shareholder	Appoint Ms. Jyotika Kalra as Independent Director beginning 16 February 2017 to 6 April 2017	For	For	Ms. Jyotika Kalra was appointed as Independent Director for three years with effect from 16 February 2017. She resigned on 6 April 2017 as she was appointed as the member of the National Human Rights Commission.
19-Sep-17	Power Grid Corporation Of India Limited	AGM	Management	Approve payment of ₹ 250,000 as remuneration payable to Chandra Wadhwa & Co, cost auditors for FY18	For	For	The total remuneration proposed to be paid to the cost auditors is reasonable compared to the size and scale of operations.
19-Sep-17	Power Grid Corporation Of India Limited	AGM	Management	Increase borrowing limit from ₹ 1,500 bn to ₹ 1,800 bn and provide charge on assets	For	For	The company's outstanding consolidated debt of ₹ 1,189 bn is 2.4x the networth and 5.1x the EBIDTA as on 31 March 2017. The company's bank loans are rated CRISIL AAA/Stable/ CRISIL A1+, which denotes highest degree of safety regarding timely servicing of financial obligations. The company would need to create a charge on its assets to raise incremental debt: secured debt usually carries a lower interest cost than unsecured debt.
19-Sep-17	Power Grid Corporation Of India Limited	AGM	Management	Private placement of non-convertible debentures/bonds/other securities aggregating to ₹ 200 bn	For	For	The proposed issuance will be carved out of the company's borrowing limit.
19-Sep-17	Power Grid Corporation Of India Limited	AGM	Management	Alteration to objects clause of the Memorandum of Association in order to bring it in line with the Companies Act 2013	For	For	With the coming into force of the Companies Act, 2013, some provisions of the existing Memorandum of Association (AoA) of the Company require alteration or deletion. Accordingly, the company has proposed modifications to its MoA. The proposed changes are available in the notice.
19-Sep-17	Power Grid Corporation Of India Limited	AGM	Management	Alteration to Articles of Association in order to bring it in line with the Companies Act 2013	For	For	With the coming into force of the Companies Act, 2013, several provisions of the existing Articles of Association (AoA) of the Company require alteration or deletion. Accordingly, the company has proposed modifications to its AoA. The proposed changes are available in the notice.
19-Sep-17	Engineers India Limited	AGM	Management	Adoption of standalone and consolidated financial statements for the year ended 31 March 2017	For	For	Approved as part of routine business activities.
19-Sep-17	Engineers India Limited	AGM	Management	Confirm interim dividend of ₹ 2.50 per equity share and declare final dividend of ₹ 0.50 per equity share of ₹ 10 each	For	For	The total outflow on account of dividend is ₹ 2.4 bn. The dividend payout is 74.9% v/s 57.9% in the previous year. During the year the company issued bonus shares in the ratio of 1:1. Dividend per share of ₹ 3 per equity share is on the expanded capital base.
19-Sep-17	Engineers India Limited	AGM	Management	Reappoint Ajay Narayan Deshpande as Director, liable to retire by rotation	For	For	Ajay Narayan Deshpande (DIN: 03435179) is Wholetime Director (Technical). His reappointment is in line with all statutory requirements.
19-Sep-17	Engineers India Limited	AGM	Management	Fix remuneration of statutory auditors to be appointed by the Comptroller and Auditor General of India for FY18	For	For	The Comptroller & Auditor General of India (C&AG) appoints the statutory auditors. As per Section 142 of the Companies Act, 2013, shareholder approval is required to authorize the board to fix the remuneration of statutory auditors at appropriate level. The total audit fees of ₹ 1 mn in FY17 (excluding tax and reimbursements) is commensurate with the size and complexity of the company: we expect audit fees in FY18 to be in same range.
19-Sep-17	Engineers India Limited	AGM	Management	Appoint Vipin Chander Bhandari as Wholetime Director (Human Resources) for five years beginning 26 August 2016 and fix his remuneration	For	For	Vipin Chander Bhandari is associated with the company for over 35 years. He has experience in engineering design, project management and HR functions. He was appointed to the board on 26 August 2016 and was paid ₹ 2.2 mn for his seven months of service during FY17. His proposed remuneration is not disclosed. Remuneration in public sector enterprises is usually not high.
19-Sep-17	Engineers India Limited	AGM	Management	Appoint Rakesh Kumar Sabharwal as Wholetime Director (Commercial) for five years beginning 27 September 2016 and fix his remuneration	For	For	Rakesh Kumar Sabharwal has over three decades of experience in international trade, EXIM procedures, taxation, legal aspects and systems development. He was appointed to the board on 27 September 2016 and was paid ₹ 1.8 mn for his six months of service during FY17. His proposed remuneration is not disclosed. Remuneration in public sector enterprises is usually not high.
19-Sep-17	Engineers India Limited	AGM	Management	Appoint Ms. Shazia Ilmi Malik as Independent Director beginning 27 March 2017 until 30 January 2020	For	For	Her appointment is in line with the statutory requirements.
19-Sep-17	Engineers India Limited	AGM	Management	Appoint Jagdish Chander Nakra as Wholetime Director (Projects) for five years beginning 12 April 2017 and fix his remuneration	For	For	Jagdish Chander Nakra is associated with the company since 1983 as a Mechanical Engineer. His proposed remuneration is not disclosed. Remuneration in public sector enterprises is usually not high.
20-Sep-17	Power Finance Corporation Limited	AGM	Management	Adopt standalone and consolidated financial statements for the year ended 31 March 2017	For	Abstain	Passive, non-directional holding as part of arbitrage exposure.
20-Sep-17	Power Finance Corporation Limited	AGM	Management	Confirm interim dividend of ₹ 5.0 per equity share as final dividend (face value of ₹ 10.0 each)	For	Abstain	Passive, non-directional holding as part of arbitrage exposure.

Meeting Date	Company Name	Type of meetings (AGM/EGM)	Proposal by Management or Shareholder	Proposal's description	Investee company's Management Recommendation	Vote (For/ Against/ Abstain)	Reason supporting the vote decision
20-Sep-17	Power Finance Corporation Limited	AGM	Management	Reappoint Arun Kumar Verma (DIN: 02190047), as director liable to retire by rotation	For	Abstain	Passive, non-directional holding as part of arbitrage exposure
20-Sep-17	Power Finance Corporation Limited	AGM	Management	Fix remuneration of joint statutory auditors, M. K. Aggarwal & Co. and Gandhi Minocha & Co., for FY18	For	Abstain	Passive, non-directional holding as part of arbitrage exposure
20-Sep-17	Power Finance Corporation Limited	AGM	Management	Appoint Rajeev Sharma (DIN: 00973413), as Chairman and Managing Director for a term of five years with effect from 1 October 2016 and to fix his remuneration	For	Abstain	Passive, non-directional holding as part of arbitrage exposure
20-Sep-17	Power Finance Corporation Limited	AGM	Management	Appoint Chinmoy Gangopadhyay (DIN: 02271398), as Director (Projects) for a term of five years with effect from 1 January 2017 and fix his remuneration	For	Abstain	Passive, non-directional holding as part of arbitrage exposure
20-Sep-17	Power Finance Corporation Limited	AGM	Shareholder	Appoint Sitaram Pareek (DIN: 00165036) as Independent Director a period of three years from 6 February 2017	For	Abstain	Passive, non-directional holding as part of arbitrage exposure
20-Sep-17	Power Finance Corporation Limited	AGM	Management	Appoint N. B. Gupta (DIN:00530741) as Director (Finance), liable to retire by rotation and to fix his remuneration	For	Abstain	Passive, non-directional holding as part of arbitrage exposure
20-Sep-17	Power Finance Corporation Limited	AGM	Management	Issue non-convertible debentures up to ₹ 650.0 bn via private placement	For	Abstain	Passive, non-directional holding as part of arbitrage exposure
20-Sep-17	Welspun Corp Limited	AGM	Management	Adoption of financial statements for the year ended 31 March 2017	For	For	Approved as a part of routine business activity.
20-Sep-17	Welspun Corp Limited	AGM	Management	Declare dividend of ₹ 0.5 per equity share (face value ₹ 5.0)	For	For	The total dividend outflow including dividend tax for FY17 is ₹ 159.6 mn. The dividend payout ratio is 9.1%.
20-Sep-17	Welspun Corp Limited	AGM	Management	Reappoint Balkrishan Goenka as Director	For	For	Balkrishan Goenka, 51, is part of the promoter family and Non-Executive Chairperson, Welspun Corp Limited. He retires by rotation and his reappointment is in line with statutory requirements.
20-Sep-17	Welspun Corp Limited	AGM	Management	Reappoint Utsav Baijal As Non-Executive Non-Independent Director	For	Against	Utsav Baijal, 40, is Nominee Director, Insight Solutions Limited, a strategic investor. He has attended 40% of meetings held in FY17 and 35% of meetings held over the past three years. We expect directors to take their responsibilities seriously and attend all board meetings or at the very least 75% of the meetings over a three-year period.
20-Sep-17	Welspun Corp Limited	AGM	Management	Ratify Price Waterhouse Chartered Accountants LLP as statutory auditors for one year and fix their remuneration	For	For	The company proposes to ratify Price Waterhouse Chartered Accountants LLP as statutory auditors for one year – they were appointed as statutory auditors for five years in the 2014 AGM. The appointments and with the requirements of Section 139 of the Companies Act 2013.
20-Sep-17	Welspun Corp Limited	AGM	Shareholder	Appoint Desh Raj Dogra as Independent Director for five years	For	For	Desh Raj Dogra (DIN: 00226775), 62, is the Former MD and CEO, CARE Ratings Limited. His appointment as Independent Director for five years is in line with statutory requirements.
20-Sep-17	Welspun Corp Limited	AGM	Management	Approve remuneration of ₹ 650,000 for Kiran J Mehta & Co as cost auditors for FY18	For	For	The total remuneration proposed to be paid to the cost auditors in FY18 is reasonable compared to the size and scale of the company's operations.
20-Sep-17	Welspun Corp Limited	AGM	Management	Approve private placement of non- convertible debentures of up to ₹ 7 bn	For	For	The issuance will be within the overall borrowing limit of $\overline{\mathfrak{T}}$ 25 bn over and above the paid-up capital and free reserves.
20-Sep-17	Welspun Corp Limited	AGM	Management	Approve commission of 1% of net profit to Balkrishan Goenka as Non-Executive Chairperson for five years with effect from 1 April 2017	For	For	The Commission of 1% to Mr. BK Goenka is in line with the requirment of the act.
20-Sep-17	Bharat Electronics Limited	AGM	Management	Adoption of standalone and consolidated financial statements for the year ended 31 March 2017	For	For	Approved as part of routine business activities.
20-Sep-17	Bharat Electronics Limited	AGM	Management	Confirm interim dividend of ₹ 3 per share of face value ₹ 10 and ₹ 0.9 per share of face value ₹ 1 and declare final dividend of ₹ 1.05 per equity share of ₹ 1 each	For	For	The total dividend outflow including dividend tax for FY17 is ₹ 6.0 bn. The dividend payout ratio is 39.1%.
20-Sep-17	Bharat Electronics Limited	AGM	Management	Reappoint Nataraj Krishnappa (DIN: 07506012) as an Executive Director	For	For	Nataraj Krishnappa is Director (Other units). He is liable to retire by rotation and his reappointment is in line with all statutory requirements.
20-Sep-17	Bharat Electronics Limited	AGM	Management	Appoint Ms. Anandi Ramalingam (DIN 07616518) as an Executive Director	For	For	Ms. Anandi Ramalingam is Director (Marketing). She was appointed as an Additional Director from 16 September 2016. She is liable to retire by rotation and her appointment is in line with all statutory requirements.
20-Sep-17	Bharat Electronics Limited	AGM	Management	Appoint M V Gowtama (DIN 07628039) as an Executive Director	For	For	M V Gowtama is Chairperson and Managing Director. He was appointed as an Additional Director from 8 November 2016. He is not liable to retire by rotation and his appointment is in line with all statutory requirements.
20-Sep-17	Bharat Electronics Limited	AGM	Management	Appoint R N Bagdalkar (DIN 07715648) as an Executive Director	For	For	R N Bagdalkar is Director (Human Resources). He was appointed as an Additional Director from 23 January 2017. He is liable to retire by rotation and his appointment is in line with all statutory requirements.
20-Sep-17	Bharat Electronics Limited	AGM	Management	Approve remuneration of ₹ 0.35 mn for GNV & Associates as cost auditors for the financial year ending 31 March 2018	For	For	The total remuneration proposed is reasonable compared to the size and scale of the company's operations.
20-Sep-17	Bharat Electronics Limited	AGM	Management	Approval for the issue of bonus shares in the ratio of 1:10	For	For	The Board has recommended issuing bonus shares in the ratio of 1:10 (one bonus share for every ten shares held) by capitalizing a sum upto ₹ 223.4 mn.

Meeting Date	Company Name	Type of meetings (AGM/EGM)	Proposal by Management or Shareholder	Proposal's description	Investee company's Management Recommendation	Vote (For/ Against/ Abstain)	Reason supporting the vote decision
20-Sep-17	NTPC Limited	AGM	Management	Adoption of standalone and consolidated financial statements for the year ended 31 March 2017	For	For	Approved as part of routine business activities.
20-Sep-17	NTPC Limited	AGM	Management	Confirm interim dividend of ₹ 2.61 per equity share and declare final dividend of ₹ 2.17 per equity share of ₹ 10 each	For	For	The total outflow on account of dividend is ₹ 47.4 bn. The dividend payout ratio is 50.5% v/s 32.4% in the previous year.
20-Sep-17	NTPC Limited	AGM	Management	Reappoint KK Sharma as Director, liable to retire by rotation	For	For	KK Sharma (DIN: 03014947) is the Wholetime Director (Operations). His reappointment is in line with all statutory requirements.
20-Sep-17	NTPC Limited	AGM	Management	Fix remuneration of statutory auditors to be appointed by the Comptroller and Auditor General of India for FY18	For	For	The Comptroller & Auditor General of India (C&AG) has appointed TR Chadha & Co, PSD & Associates, Sagar & Associates, Kalani & Co, PA & Associates, SK Kapoor & Co and BM Chatrath & Co as statutory auditors for FY18. As per Section 142 of the Companies Act, 2013, shareholder approval is required to authorize the board to fix the remuneration of statutory auditors at appropriate level. The total audit fees of ₹ 17.5 mn in FY17 (excluding tax and reimbursements) is commensurate with the size and complexity of the company: we expect audit fees in FY18 to be in same range.
20-Sep-17	NTPC Limited	AGM	Management	Appoint Saptarshi Roy as Wholetime Director (Human Resources) for five years beginning 1 November 2016 and fix his remuneration	For	For	Saptarshi Roy is associated with the company for over 35 years. He has held several leadership positions including being a regional Executive Director (North and Eastern Region) and Executive Director (Corporate Planning). He was appointed on the board on 1 November 2016 and was paid ₹ 1.4 mn for his five months of service in FY17. His proposed remuneration is not disclosed: remuneration in public sector enterprises is usually not high.
20-Sep-17	NTPC Limited	AGM	Management	Appoint Anand Kumar Gupta as Wholetime Director (Commercial) for five years beginning 3 February 2017 and fix his remuneration	For	For	Anand Kumar Gupta is associated with the company for 37 years. He has experience in engineering and design of power projects, plant operations, maintenance and marketing and business development. He was appointed on the board on 3 February 2017 and was paid ₹ 0.6 mn for his two months of service in FY17. His proposed remuneration is not disclosed: remuneration in public sector enterprises is usually not high.
20-Sep-17	NTPC Limited	AGM	Management	Approve payment of ₹ 3.1 mn as remuneration to cost auditors for FY18	For	For	The total remuneration proposed to be paid to the cost auditors is reasonable compared to the size and scale of operations.
20-Sep-17	NTPC Limited	AGM	Management	Private placement of non-convertible debentures/bonds aggregating to ₹ 150 bn	For	For	The proposed issuance will be carved out of the company's borrowing limit of ₹ 1,500 bn approved by shareholders in September 2014.
20-Sep-17	NTPC Limited	AGM	Management	Alteration to Article 7 of the Articles of Association to enable consolidation and re-issuance of debt securities	For	For	In order to reissue and consolidate its debt securities, the company is required to take an enabling provision as per the recent SEBI circular. NTPC has raised funds through issuance of debt securities including debentures to finance its ongoing capital expenditure. The proposal seeks approval to comply with SEBI's requirement.
20-Sep-17	Dalmia Bharat Limited	AGM	Management	Adoption of standalone and consolidated financial statements for the year ended 31 March 2017	For	For	Regular Business Activity.
20-Sep-17	Dalmia Bharat Limited	AGM	Management	Declare final dividend of ₹ 2.2 per equity share (face value of ₹ 2.0)	For	For	The total dividend for FY17 is ₹ 2.2/- per share and the total dividend outflow (including dividend tax for FY17) is ₹ 0.2 bn, while the dividend payout ratio is 37.2%.
20-Sep-17	Dalmia Bharat Limited	AGM	Management	Reappoint Jayesh Nagindas Doshi (DIN: 00017963) as a Director retiring by rotation	For	For	Jayesh Nagindas Doshi is Chief Financial Officer. His reappointment is in line with all statutory requirements.
20-Sep-17	Dalmia Bharat Limited	AGM	Management	Ratify the appointment of S. S. Kothari Mehta & Co. as statutory auditors for one year and fix their remuneration	For	For	S. S. Kothari Mehta & Co. Were appointed in 2011. Their reappointment is in line with our Voting Guidelines on Auditor (Re)Appointments and with the requirements of Section 139 of the Companies Act 2013.
20-Sep-17	Dalmia Bharat Limited	AGM	Management	Approve payment of additional performance bonus of ₹ 23.0 mn to Jayesh Nagindas Doshi for 2016-17 and include perquisites arising out of exercise of stock options in his remuneration structure until his term of appointment		For	On account of a strong performance in FY17, the company proposes to pay a one-time bonus aggregating ₹ 23 mn to its CFO, Jayesh Doshi. Including this bonus, and the ₹ 10 mn perquisite value of the stock options he has exercised during the year, his FY17 remuneration aggregates ₹ 59.4, which is comparable to peers.
20-Sep-17	Dalmia Bharat Limited	AGM	Management	Revise terms of remuneration for Jai Hari Dalmia (DIN: 00009717) as Managing Director with effect from 1 April 2017	For	For	Jai Dalmia is promoter director. His proposed remuneration is estimated at ₹ 53.3 mn, assuming he continues to not receive any variable pay or commission. While this is significantly higher than the ₹ 19.5mn paid to him in FY17 (14.3x the median employee remuneration), it remains comparable to peers (given the size of the company). The company must consider using variable pay to reward for company performance rather than focus solely on increasing fixed pay. In addition, he is the Vice Chairperson and Managing Director in Dalmia Bharat Sugar & Industries Limited (group company; listed). We do not encourage directors to hold an executive position in more than one company. Although holding two executive directorships is allowed under the Companies Act 2013, we expect him to step down as an Executive Director from one of the two companies. He received a remuneration of ₹ 85 mn from Dalmia Bharat Sugar in FY17.

Meeting Date	Company Name	Type of meetings (AGM/EGM)	Proposal by Management or Shareholder	Proposal's description	Investee company's Management Recommendation	Vote (For/ Against/ Abstain)	Reason supporting the vote decision
20-Sep-17	Dalmia Bharat Limited	AGM	Management	Revise terms of remuneration for Yadu Hari Dalmia (DIN: 00009800) as Managing Director with effect from 1 April 2017	For	For	Yadu Dalmia is promoter director. His proposed remuneration is estimated at ₹ 80.2 mn. While this is significantly higher than the ₹ 23.1 mn paid to him in FY17 (17x the median employee remuneration and 4% decrease over last year's remuneration), it remains comparable to peers (given the size of the company). While his previous terms included a commission of up to 3% on net profits, he was not paid any in FY17. Further, his proposed terms include a commission which will be decided by the board. We expect the company will remain prudent while finalizing his remuneration and that it will remain commensurate with size and performance in future.
21-Sep-17	Sharda Cropchem Limited	AGM	Management	Adoption of standalone financial statements for the year ended 31 March 2017	For	For	Approved as a part of routine business activity.
21-Sep-17	Sharda Cropchem Limited	AGM	Management	Adoption of consolidated financial statements for the year ended 31 March 2017	For	For	Approved as a part of routine business activity.
21-Sep-17	Sharda Cropchem Limited	AGM	Management	Confirm interim dividend of ₹ 4.0 per equity share (FV ₹ 10.0)	For	For	The total dividend payout (including dividend distribution tax) for FY17 aggregates to ₹ 0.4 bn. The dividend payout ratio for FY17 was 23%.
21-Sep-17	Sharda Cropchem Limited	AGM	Management	Reappoint (Ms.) Sharda R. Bubna as a Director retiring by rotation	For	For	Sharda R. Bubna (DIN: 00136760), 64, is promoter director. Her reappointment is in line with all statutory requirements.
21-Sep-17	Sharda Cropchem Limited	AGM	Management	Ratify appointment of S R B C & Co. as statutory auditors for FY18	For	For	S R B C & Co. Is a part of the Ernst & Young audit network. Auditors that are a part of the Ernst & Young audit network have been the company's statutory auditors for eight years. The ratification of their reappointment is in line with the statutory requirements.
21-Sep-17	Repco Home Finance Limited	AGM	Management	Adoption of standalone and consolidated financial statements for the year ended 31 March 2017	For	For	Approved as part of routine business activities.
21-Sep-17	Repco Home Finance Limited	AGM	Management	To declare dividend of ₹ 2.0 per equity share (face value ₹ 10)	For	For	Repco HFL proposes a final dividend of ₹ 2.0 per share of face value ₹ 10 for FY17. In FY16, the company paid a dividend of ₹ 1.8 per share (pay-out ratio of 9%). Total cash outflow on account of dividend and tax thereon for FY17 is ₹ 150.6 mn and pay-out ratio is 8.3%.
21-Sep-17	Repco Home Finance Limited	AGM	Management	To reappoint L. Munishwar Ganesan, (DIN 07082752) as director liable to retire by rotation	For	For	L. Munishwar Ganesan is a non-executive and non-independent director on the board of Report HFL. He is a business professional. He is also on the board of the parent company Repco Bank. His reappointment as director liable to retire by rotation is in line with all statutory requirements.
21-Sep-17	Repco Home Finance Limited	AGM	Management	To appoint S.R. Batliboi & Associates LLP as statutory auditors for five years	For	For	The company proposes to appoint S. R. Batliboi & Associates LLP as statutory auditors for five years with an annual ratification. R Subramanian and Co. Were Repco HFL's statutory auditors for the past 13 years at least. The appointment is in line with Section 139 of the Companies Act 2013, where an audit firm's tenure may extend to a maximum of two consecutive terms of five years each (maximum 10 years).
21-Sep-17	Repco Home Finance Limited	AGM	Shareholder	To appoint Dr. P. Umanath, I.A.S (DIN 00121646) as director liable to retire by rotation	For	For	Dr. P. Umanath, I. A. S is currently the Managing Director of Tamilnadu Medical Services Corporation Ltd and the Commissioner of Rehabilitation, Government of Tamilnadu. He is also on the board of the parent company Repco Bank. His appointment as director liable to retire by rotation is in line with all statutory requirements.
21-Sep-17	Repco Home Finance Limited	AGM	Shareholder	To appoint Ms. R.S. Isabella (DIN 06871120) as director liable to retire by rotation	For	For	(Ms.) R. S. Isabella is currently the Executive Director officiating as Managing Director in Charge of Repco Bank in addition to being the Managing Director - Repco Micro Finance Ltd. She is also on the board of the parent company Repco Bank. Her appointment as director liable to retire by rotation is in line with all statutory requirements.
21-Sep-17	Repco Home Finance Limited	AGM	Management	To issue Non-Convertible Debentures (NCD) aggregating to ₹ 30.0 bn and Commercial Paper to ₹ 8.0 bn on private placement basis	For	For	The issuance of debt securities on private placement basis will be within the overall borrowing limit of the company. Repco HFL's debt instruments are rated 'ICRA AA-/Stable/ICRA A1+', which denotes a high degree of safety regarding timely servicing of financial obligations. These instruments carry low credit risk. Moreover, the borrowing programs for NBFC's like Repco HFL, are monitored by National Housing Board's (NHB) requirement of maintaining minimum 12% capital adequacy levels.
21-Sep-17	HCL Technologies Limited	AGM	Management	Adoption of standalone and consolidated financial statements for the year ended 31 March 2017	For	For	Approved as part of routine business activities.
21-Sep-17	HCL Technologies Limited	AGM	Management	Reappoint Sudhindar Khanna (DIN 01529178) as Non-Executive Non- Independent Director	For	For	Sudhindar Khanna is Chairperson and Managing Director of IEP Mumbai, a Private Equity Fund. He is liable to retire by rotation and his reappointment is in line with all statutory requirements.
21-Sep-17	HCL Technologies Limited	AGM	Management	Ratify S. R. Batliboi & Co LLP's reappointment as statutory auditors and fix remuneration	For	For	The ratification is in line with Section 139 of the Companies Act, 2013.
21-Sep-17	HCL Technologies Limited	AGM	Management	Reappoint Shiv Nadar (DIN: 00015850) as Managing Director under the designation of Chairperson and Chief Strategy Officer for five years from 1 February 2017 and fix his remuneration at ₹ 50 mn annually	For	For	The reappointment of Shiv Nadar as Managing Director under the designation of Chairperson and Chief Strategy Officer is in line with the statutory requirements. The proposed remuneration is commensurate with the size and complexity of the business and in line with the peers.
21-Sep-17	HCL Technologies Limited	AGM	Shareholder	Appoint Deepak Kapoor (DIN 00162957) as an Independent Director for five years from 26 July 2017	For	For	Deepak Kapoor is the former Chairperson and CEO of PwC India. His appointment is in line with all statutory requirements.

Meeting Date	Company Name	Type of meetings (AGM/EGM)	Proposal by Management or Shareholder	Proposal's description	Investee company's Management Recommendation	Vote (For/ Against/ Abstain)	Reason supporting the vote decision
21-Sep-17	BEML Limited	AGM	Z Management	Adoption of standalone and consolidated financial statements for the year ended 31	For	S For	유 두 Approved as part of routine business activities.
21-Sep-17	BEML Limited	AGM	Management	March 2017 Approve final dividend of ₹ 8 per equity	For	For	Dividend proposed is double of last years as profits have increased.
21-Sep-17	BEML Limited	AGM	Management	share of ₹ 10 each Reappoint Aniruddh Kumar as Director,	For	For	This is in line with statutory requirements.
				liable to retire by rotation			
21-Sep-17	BEML Limited	AGM	Management	Reappoint Sanjay Prasad as Non-Executive Non-Independent Director	For	For	This is in line with statutory requirements.
21-Sep-17	BEML Limited	AGM	Management	Fix remuneration of statutory auditors to be appointed by the Comptroller and Auditor General of India for FY18	For	For	BEML is a PSU company. Normally there are no concerns in PSUs in respect of remuneration of Auditors.
21-Sep-17	BEML Limited	AGM	Management	Approve payment of ₹ 121,000 as remuneration to M Bansal and Co, cost auditors for FY18	For	For	BEML is a PSU company. Normally there are no concerns in PSUs in respect of remuneration of Auditors.
22-Sep-17	Vardhman Textiles Limited	AGM	Management	Adoption of financial statements for the year ended 31 March 2017	For	For	Approved as a part of routine business activity.
22-Sep-17	Vardhman Textiles Limited	AGM	Management	To declare final dividend of ₹ 15.0 per equity share (face value ₹ 10.0)	For	For	The total dividend for FY17 is ₹ 15/- per share. The total dividend outflow (including dividend tax for FY17) is ₹ 1.0 bn, while the dividend payout ratio is 10.1%.
22-Sep-17	Vardhman Textiles Limited	AGM	Management	Reappoint D. L. Sharma as a Non- Executive Non-Independent Director retiring by rotation	For	For	D. L. Sharma (DIN: 00727581), 69, has over 42 years of experience in textile and sewing thread business. His reappointment is in line with the statutory requirements.
22-Sep-17	Vardhman Textiles Limited	AGM	Management	Appoint Deloitte Haskins & Sells LLP as statutory auditors for five years and fix their remuneration	For	For	Deloitte Haskins & Sells LLP are replacing SC Vasudeva & Co. As the statutory auditors. Their appointment is in line with the Section 139 of the Companies Act 2013.
22-Sep-17	Vardhman Textiles Limited	AGM	Management	Ratify method of valuation of stock options granted under Vardhman Textiles Limited Employee Stock Option Plan 2016	For	For	The company proposes to follow the fair value method to value the options under this scheme. The ratification is necessary to comply with regulations. The company has granted 0.6 mn options during FY17.
22-Sep-17	Vardhman Textiles Limited	AGM	Management	Ratify the remuneration of ₹ 516,880 payable to Ramanath lyer & Co., cost auditors for FY18	For	For	The remuneration proposed to be paid to the cost auditors in FY18 is reasonable compared to the size and scale of operations.
22-Sep-17	Mold-Tek Packaging Limited	AGM	Management	Adoption of financial statements for the year ended 31 March 2017	For	For	Approved as a part of routine business activity.
22-Sep-17	Mold-Tek Packaging Limited	AGM	Management	Confirm interim dividend of ₹ 2.0 per equity share and declare final dividend of ₹ 1.6 per equity share (face value ₹ 5.0)	For	For	The total dividend for FY17 is ₹ 3.6/- per share. The total dividend outflow (including dividend tax for FY17) is ₹ 120 mn, while the dividend payout ratio is 44.5%.
22-Sep-17	Mold-Tek Packaging Limited	AGM	Management	Reappoint A. Subramanyam (DIN: 00654046) as Director liable to retire by rotation	For	For	A. Subramanyam, 63 is Deputy Managing Director and belongs to the promoter group. He retires by rotation, and his reappointment is in line with the statutory requirements.
22-Sep-17	Mold-Tek Packaging Limited	AGM	Management	Appoint M/s. M. Anandam & Co. as statutory auditors for a period of five years and fix their remuneration	For	For	Ws. M. Anandam & Co. 's appointment is in line with the Section 139 of the Companies Act 2013.
22-Sep-17	Triveni Engineering And Industries Limited	AGM	Management	Adoption of financial statements for the year ended 31 March 2017	For	For	Approved as a part of business activity.
22-Sep-17	Triveni Engineering And Industries Limited	AGM	Management	Reappoint Dhruv Sawhney as Director	For	For	Dhruv Sawhney, 73, is part of the promoter family and Chairperson and MD, Triveni Engineering and Industries Limited. He retires by rotation and his reappointment is in line with statutory requirements.
22-Sep-17	Triveni Engineering And Industries Limited	AGM	Management	Appoint S S Kothari Mehta & Co. as statutory auditors for five years and fix their remuneration	For	For	The company proposes to appoint S S Kothari Mehta & Co as statutory auditors for five years – they will replace J C Bhalla & Co as statutory auditors. Their appointment as statutory auditors is in line with the requirements of Section 139 of the Companies Act 2013.
22-Sep-17	Triveni Engineering And Industries Limited	AGM	Management	Approve aggregate remuneration of ₹ 375,000 payable to cost auditors RM Bansal & Co and TL Sangameswaran for the year ended 31 March 2017		For	The total remuneration proposed to be paid to the cost auditors in FY18 is reasonable compared to the size and scale of operations.
22-Sep-17	Sun Tv Network Limited	AGM	Management	Adoption of financial statements for the year ended 31 March 2017	For	For	Approved as part of routine business activities.
22-Sep-17	Sun Tv Network Limited	AGM	Management	Confirm two interim dividends of ₹ 5.0 per share each per equity share (FV ₹ 5) as final dividend		For	Sun TV paid two interim dividends of ₹ 5.0 per share each. This aggregates to a total dividend of ₹ 10.0 per share. Total dividend including the dividend distribution tax for the year is ₹ 4.7 bn. Payout ratio for FY17 is 48.4%.
22-Sep-17	Sun Tv Network Limited	AGM	Management	Reappoint S. Selvam as a Non-Executive, Non-Independent Director	For	For	S. Selvam's reappointment is in line with statutory requirements.
22-Sep-17	Sun Tv Network Limited	AGM	Management	Appoint Deloitte Haskins & Sells LLP as statutory auditors for five years and fix their remuneration		For	The company proposes to appoint Deloitte Haskins & Sells LLP. Their appointment is in line with Section 139 of the Companies Act 2013.
22-Sep-17	Sun Tv Network Limited	AGM	Management	Ratify remuneration of ₹ 220,000 (plus service tax and out of pocket expenses) for S. Sundar & Associates, as cost auditors for FY17 and FY18		For	The total remuneration payable/proposed to be paid to the cost auditors in FY17 and FY18 is reasonable compared to the size and scale of the company's operations.
22-Sep-17	Jindal Steel & Power Limited	AGM	Management	Adoption of standalone and consolidated financial statements for the year ended 31 March 2017	For	Abstain	Passive, non-directional holding as part of arbitrage exposure.

DSP BLACKROCK

Meeting Date	Company Name	Type of meetings (AGM/EGM)	Proposal by Management or Shareholder	Proposal's description	Investee company's Management Recommendation	Vote (For/ Against/ Abstain)	Reason supporting the vote decision
22-Sep-17	Jindal Steel & Power Limited	AGM	Management	Reappoint Naveen Jindal as Director, liable to retire by rotation	For	Abstain	Passive, non-directional holding as part of arbitrage exposure.
22-Sep-17	Jindal Steel & Power Limited	AGM	Management	Reappoint Rajeev Rupendra Bhadauria as Director, liable to retire by rotation	For	Abstain	Passive, non-directional holding as part of arbitrage exposure.
22-Sep-17	Jindal Steel & Power Limited	AGM	Management	Ratify Lodha & Co as statutory auditors and fix their remuneration for FY18	For	Abstain	Passive, non-directional holding as part of arbitrage exposure.
22-Sep-17	Jindal Steel & Power Limited	AGM	Management	Approve remuneration of ₹ 750,000 payable to Ramanath lyer & Co, cost auditors for FY18	For	Abstain	Passive, non-directional holding as part of arbitrage exposure.
22-Sep-17	Jindal Steel & Power Limited	AGM	Shareholder	Appoint Kuldip Chander Sood as Independent Director for three years beginning 25 April 2017	For	Abstain	Passive, non-directional holding as part of arbitrage exposure.
22-Sep-17	Jindal Steel & Power Limited	AGM	Shareholder	Appoint Dr. Amar Singh as Independent Director for three years beginning 25 April 2017	For	Abstain	Passive, non-directional holding as part of arbitrage exposure.
22-Sep-17	Jindal Steel & Power Limited	AGM	Shareholder	Appoint Anjan Barua as nominee director of State Bank of India	For	Abstain	Passive, non-directional holding as part of arbitrage exposure.
22-Sep-17	Jindal Steel & Power Limited	AGM	Management	Authorize the board to make donations to charitable and other funds upto 5% of net profit or ₹ 500 mn whichever higher	For	Abstain	Passive, non-directional holding as part of arbitrage exposure.
22-Sep-17	Jindal Steel & Power Limited	AGM	Management	Reappoint Naveen Jindal as Chairperson for three years beginning 1 October 2017 and fix his remuneration	For	Abstain	Passive, non-directional holding as part of arbitrage exposure.
22-Sep-17	Jindal Steel & Power Limited	AGM	Management	Reappoint Rajeev Rupendra Bhadauria as Wholetime Director for three years beginning 27 May 2018 and fix his remuneration	For	Abstain	Passive, non-directional holding as part of arbitrage exposure.
22-Sep-17	Jindal Steel & Power Limited	AGM	Management	Reappoint Dinesh Kumar Saraogi as Wholetime Director for three years beginning 9 November 2017 and fix his remuneration	For	Abstain	Passive, non-directional holding as part of arbitrage exposure.
22-Sep-17	Jindal Steel & Power Limited	AGM	Management	Approve conversion of loan into equity shares pursuant to Strategic Debt Restructuring Scheme	For	Abstain	Passive, non-directional holding as part of arbitrage exposure.
22-Sep-17	Jindal Steel & Power Limited	AGM	Management	Issuance of equity and quasi equity instruments upto ₹ 50 bn	For	Abstain	Passive, non-directional holding as part of arbitrage exposure.
22-Sep-17	Jindal Steel & Power Limited	AGM	Management	Issue Non-Convertible Debentures upto ₹ 5 bn on private placement basis	For	Abstain	Passive, non-directional holding as part of arbitrage exposure.
22-Sep-17	Jindal Steel & Power Limited	AGM	Management	Approve Jindal Steel & Power Limited Employee Stock Option Scheme – 2017 and grant of stock options to the employees of the company	For	Abstain	Passive, non-directional holding as part of arbitrage exposure.
22-Sep-17	Jindal Steel & Power Limited	AGM	Management	Extend the benefits of Jindal Steel & Power Limited Employee Stock Option Scheme – 2017 to the employees of subsidiary companies	For	Abstain	Passive, non-directional holding as part of arbitrage exposure.
22-Sep-17	Jindal Steel & Power Limited	AGM	Management	Increase authorized share capital to ₹ 3bn and consequent alteration to clause V of Memorandum of Association	For	Abstain	Passive, non-directional holding as part of arbitrage exposure.
22-Sep-17	NIIT Technologies Limited	AGM	Management	Adoption of standalone and consolidated financial statements for the year ended 31 March 2017	For	For	Approved as part of routine business activities.
22-Sep-17	NIIT Technologies Limited	AGM	Management	To declare final dividend of ₹ 12.5 per share of face value ₹ 10.0	For	For	The total dividend outflow including dividend tax for FY17 is ₹ 0.9 bn. The dividend payout ratio is 56.0%.
22-Sep-17	NIIT Technologies Limited	AGM	Management	Reappoint Arvind Thakur (DIN 00042534) as an Executive Director	For	For	Arvind Thakur is CEO and Joint Managing Director. He is liable to retire by rotation and his reappointment is in line with all statutory requirements.
22-Sep-17	NIIT Technologies Limited	AGM	Management	Appoint S R Batliboi & Associates LLP as statutory auditors for a period of five years and fix their remuneration	For	For	S R Batliboi & Associates LLP's appointment is in line with the requirements of Section 139 of the Companies Act 2013.
22-Sep-17	NIIT Technologies Limited	AGM	Management	Reappoint Ms. Holly Jane Morris (DIN 06968557) as an Independent Director for five years from 1 April 2017	For	For	Ms. Holly Jane Morris was the CIO at Thrivent Financial, a financial services organization. Her reappointment is in line with all statutory requirements.
23-Sep-17	Bharat Forge Limited	Postal Ballot	Management	Approve increase in authorized share capital to $\overline{\mathbf{x}}$ 2.4 bn and consequently alter the capital clause of the Memorandum of Association (MOA)	For	For	The company proposes to increase the authorized share capital to ₹ 2.4 bn (975 mn equity shares of ₹ 2 each, 43 mn cumulative preference shares of ₹ 10 each and 2 mn unclassified shares of ₹ 10 each) from ₹ 1.05 bn (300 mn equity shares of ₹ 2 each, 43 mn cumulative preference shares of ₹ 10 each and 2 mn unclassified shares of ₹ 10 each). This is to accommodate issue of bonus shares discussed in resolution 2.
23-Sep-17	Bharat Forge Limited	Postal Ballot	Management	Issue one equity share of ₹ 2 each as bonus for each equity share held in the company	For	For	The bonus issue will increase the liquidity of the equity shares with higher floating stock and make the equity shares more affordable.

-0

Meeting Date	Company Name	Type of meetings (AGM/EGM)	Proposal by Management or Shareholder	Proposal's description	Investee company's Management Recommendation	Vote (For/ Against/ Abstain)	Reason supporting the vote decision
23-Sep-17	Himatsingka Seide Limited	AGM	Management	Adoption of financial statements for the year ended 31 March 2017	For	For	Approved as a part of routine business activity.
23-Sep-17	Himatsingka Seide Limited	AGM	Management	Declare final dividend of ₹ 2.5 per equity share (face value of ₹ 5.0)	For	For	The total dividend for FY17 is ₹ 2.5/- per share and the total dividend outflow (including dividend tax for FY17) is ₹ 0.3 bn, while the dividend payout ratio is 16.8%.
23-Sep-17	Himatsingka Seide Limited	AGM	Management	Reappoint D.K. Himatsingka (DIN: 00139516) as Director	For	For	D. K. Himatsingka, 68, is Executive Chairperson. He retires by rotation and his reappointment is in line with all the statutory requirements.
23-Sep-17	Himatsingka Seide Limited	AGM	Management	Appoint B S R & Co. LLP as statutory auditors for five years and fix their remuneration	For	For	B S R & Co. LLP are replacing Deloitte Haskins & Sells LLP as the statutory auditors. Their appointment is in line with the Section 139 of the Companies Act 2013.
23-Sep-17	Himatsingka Seide Limited	AGM	Management	lssue securities up to ₹ 4.0 bn	For	For	At current market price of ₹ 351.5 per share, in order to raise ₹ 4.0 bn, 11.4 mn fresh shares need to be allotted. Assuming the entire amount is raised, this will result in equity dilution of 10.4% on the post-issuance share capital of the company. The capital infusion will help funding the company's growth, meeting working capital requirements, and reducing the debt of the company.
23-Sep-17	Himatsingka Seide Limited	AGM	Management	Reclassify Ajoy Kumar Himatsingka, and his family as non-promoters	For	For	Ajoy Kumar Himatsingka is brother of promoter director, Dinesh Kumar Himatsingka. Ajoy Kumar Himatsingka and his family hold 9.65% equity share capital of the company. Following a separation agreement between the two brothers, Ajoy Kumar Himatsingka, along with his family seek shareholders' approval for reclassification from promoters to public.
23-Sep-17	Himatsingka Seide Limited	AGM	Management	To charge fees from shareholders in advance for the dispatch of documents in the mode requested by them	For	For	This will help the company to use the technology and save certain unnecessary expenses. But the company should make sure that none of the minority shareholders should be at disadvantage in receiving information.
23-Sep-17	National Aluminium Company Limited	AGM	Management	Adoption of standalone and consolidated financial statements for the year ended 31 March 2017	For	For	Approved as regular business activity.
23-Sep-17	National Aluminium Company Limited	AGM	Management	Confirm interim dividend of ₹ 2.8 (face value of ₹ 5.0 per share)	For	For	We are fine with the dividend payout.
23-Sep-17	National Aluminium Company Limited	AGM	Management	Reappoint V Balasubramanyam (DIN:06965313) as an Executive Director	For	For	V Balasubramanyam is Director (Production). He retires by rotation and his reappointment is in line with statutory requirements.
23-Sep-17	National Aluminium Company Limited	AGM	Management	Appoint Subhash Chandra (DIN 07612049) as a Non-Executive, Non- Independent Director	For	For	Subhash Chandra was appointed as an Additional Director from 20 October 2016. He is the Joint Secretary, Ministry of Mines, Government of India. His appointment is in line with statutory requirements.
23-Sep-17	National Aluminium Company Limited	AGM	Management	Appoint Sanjib Kumar Roy (DIN 06756812) as Director (P&T)	For	For	Sanjib Kumar Roy was appointed as an Additional Director from 3 February 2017. He is the Former Executive Director (Production). We are fine with his appointment and remuneration.
23-Sep-17	National Aluminium Company Limited	AGM	Shareholder	Appoint Ms. Kiran Ghai Sinha (DIN 07726477) as an Independent Director for a period of three years from 3 February 2017	For	For	MS. Kiran Ghai Sinha was appointed as an Additional Director from 3 February 2017. She is a former Assistant Professor, Department of Hindi, Patna Women's college, Patna University. Her appointment is in line with statutory requirements.
23-Sep-17	National Aluminium Company Limited	AGM	Shareholder	Appoint Dr. N K Singh (DIN 03361541) as a Non-Executive, Non-Independent Director	For	For	Dr. N K Singh was appointed as an Additional Director from 15 March 2017. He is currently the Joint Secretary of Ministry of Mines. His appointment is in line with all statutory requirements.
23-Sep-17	National Aluminium Company Limited	AGM	Management	Ratify remuneration of ₹ 300,000 (plus service tax and out of pocket expenses) for Tanmaya S Pradhan & Co. as cost auditors for FY18	For	For	The total remuneration proposed to be paid to the cost auditors in FY18 is reasonable compared to the size and scale of the company's operations.
23-Sep-17	National Aluminium Company Limited	AGM	Shareholder	Appoint Nagendra Nath Sharma (DIN 02888318) as a Part time Non-Official Independent Director for a period of three years from 6 September 2017		For	We are fine with the same.
23-Sep-17	National Aluminium Company Limited	AGM	Shareholder	Appoint Ms. Achla Sinha (DIN 07932932) as a Part time Non-Official Independent Director for a period of three years from 8 September 2017	For	For	We are fine with the same.
25-Sep-17	Divi'S Laboratories Limited	AGM	AGM	Adoption of standalone and consolidated financial statements for the year ended 31 March 2017	For	For	Regular business activity.
25-Sep-17	Divi'S Laboratories Limited	AGM	AGM	Declare final dividend of ₹ 10.0 per equity share (face value of ₹ 2.0)		For	The total dividend for FY17 is ₹ 10.0/- per share and the total dividend outflow (including dividend tax for FY17) is ₹ 3.2 bn, while the dividend payout ratio is 30.3%. SEBI has made it mandatory for the top 500 listed companies to formulate and disclose a 'dividend distribution policy'. The policy requires companies to disclose the circumstances under which the shareholders may or may not expect a dividend and a policy outlining how the retained earnings will be utilized. Divi's Laboratories is a constituent of S&P BSE 100 and should have a dividend policy, accessible to shareholders.
25-Sep-17	Limited			Reappoint Kiran S. Divi (DIN: 00006503) as a Director liable to retire by rotation			Kiran S. Divi, 40, is promoter director. His reappointment is in line with all the statutory requirements.
25-Sep-17	Divi'S Laboratories Limited	AGM	AGM	Appoint Price Waterhouse Chartered Accountants LLP as statutory auditors for five years and fix their remuneration	For	For	Price Waterhouse Chartered Accountants LLP are replacing P. V. R. K. Nageswara Rao & Co. As the statutory auditors. The proposed appointment is in line with our Voting Guidelines on Auditor (Re)appointments and with the requirements of Section 139 of the Companies Act 2013.

DSP BLACKROCK

Meeting Date	Company Name	Type of meetings (AGM/EGM)	Proposal by Management or Shareholder	Proposal's description	Investee company's Management Recommendation	Vote (For/ Against/ Abstain)	Reason supporting the vote decision
25-Sep-17	Divi'S Laboratories Limited	AGM	AGM	Appoint Dr. Ramesh B. V. Nimmagadda (DIN: 07854042) as an Independent Director for a period of five years until 26 June 2022	For	For	Dr. Ramesh B. V. Nimmagadda is a medical oncologist. His appointment is in line with all the statutory requirements.
25-Sep-17	Divi'S Laboratories Limited	AGM	AGM	Appoint (Ms.) Nilima Motaparti (DIN: 06388001) as a Whole-time Director for a period of five years beginning 27 June 2017 and fix her remuneration	For	For	Nilima Motaparti, 35, is promoter director. Her appointment is in line with all statutory requirements. Her proposed fixed remuneration is estimated at ₹ 12.6 mn. She is entitled to commission; however, no disclosures have been provided. We expect the company to cap the commission in absolute terms, to be paid to its directors.
25-Sep-17	Divi'S Laboratories Limited	AGM	AGM	Appoint Dr. S. Ganapaty (DIN: 07872766) as an Independent Director for a period of five years until 21 July 2022	For	For	Dr. S. Ganapaty is Principal & Dean, Gitam Institute of Pharmacy. His appointment is in line with all the statutory requirements.
25-Sep-17	Kaveri Seed Company Limited	AGM	AGM	Adoption of financial statements for the year ended 31 March 2017	For	Abstain	Passive, non-directional holding as part of arbitrage exposure.
25-Sep-17	Kaveri Seed Company Limited	AGM	AGM	Reappoint C. Vamsheedhar (DIN :01458939) as a Director retiring by rotation	For	Abstain	Passive, non-directional holding as part of arbitrage exposure.
25-Sep-17	Kaveri Seed Company Limited	AGM	AGM	Appoint M. Bhaskar Rao & Co. as statutory auditors for five years and fix their remuneration	For	Abstain	Passive, non-directional holding as part of arbitrage exposure.
25-Sep-17	Dalmia Bharat Limited	Postal Ballot	Management	Issuance of equity shares or convertible securities up to ₹ 30.0 bn	For	For	At current market price of ₹ 2756.5 per share, the expected equity dilution is ~11% on the post–issuance share capital of the company, which is reasonable. All shareholders will be diluted equally.
25-Sep-17	Dalmia Bharat Limited	Postal Ballot	Management	Issuance of non–convertible debentures up to ₹ 10.0 bn on private placement basis	For	For	The company has stated that it will issue NCDs to meet its funds requirements for business and general corporate purposes. The proposed issuance will be up to the company's overall borrowing limit of ₹ 10.0 bn.
25-Sep-17	Indian Terrain Fashions Limited	AGM	Management	Adoption of financial statements for the year ended 31 March 2017	For	For	Approved as a part of routine business activity.
25-Sep-17	Indian Terrain Fashions Limited	AGM	Management	Reappoint Mrs. Rama Rajgopal (DIN: 00003565) as an Executive Director	For	For	Mrs. Rama Rajgopal, 62, represents the promoter family on the board. She attended 66% of board meetings in FY17 and 75% of board meetings over the three-year period. We expect directors to take their responsibilities seriously and attend all meetings.
25-Sep-17	Indian Terrain Fashions Limited	AGM	Management	Reappoint CNGSN & Associates and Anil Nair & Associates as joint statutory auditors for FY18 for two years and fix their remuneration	For	For	Given that the overall tenure does not exceed 10 years, the reappointment is in line with the requirements.
25-Sep-17	Indian Terrain Fashions Limited	AGM	Management	To revise remuneration of Venkatesh Rajagopal (DIN: 00003625), the Chairperson and Managing Director, w.e.f. 1 December 2016 and upto 30 September 2020	For	For	Venkatesh Rajagopal, 60, is the promoter of Indian Terrain and has been the Chairperson and Managing Director, since its inception. His proposed remuneration, along with variable pay at 2% of profits, is likely to range between ₹ 15mn and ₹ 17mn, which is comparable to peers and commensurate with the size and complexity of the business. The overall remuneration will not exceed 5% of profits.
26-Sep-17	Sadbhav Engineering Limited	AGM	Management	Adoption of standalone and consolidated financial statements for the year ended 31 March 2017	For	For	Approved as regular business activity.
26-Sep-17	Sadbhav Engineering Limited	AGM	Management	To declare final dividend of ₹ 0.75 per share of face value ₹ 1.0	For	For	We are fine with the dividend payout.
26-Sep-17	Sadbhav	AGM	Management	Reappoint Nitin R. Patel (DIN: 00466330)	For	For	Nitin R. Patel is Chief Financial Officer. He is liable to retire by rotation and his
26-Sep-17	Sadbhav Engineering Limited	AGM	Management	as an Executive Director Reappoint Vipul H. Patel (DIN: 06634262) as an Executive Director	For	For	reappointment is in line with statutory requirements. Vipul H. Patel is Executive Director. He is liable to retire by rotation and his reappointment is in line with statutory requirements.
26-Sep-17	Sadbhav Engineering Limited	AGM	Management	Appoint Dhirubhai Shah & Doshi as statutory auditors for a period of one year and fix their remuneration	For	For	We are fine with the appointment and remuneration.
26-Sep-17	Sadbhav Engineering Limited	AGM	Management	To approve related party transactions aggregating upto ₹ 17.06 bn with step- down subsidiaries	For	For	The transactions proposed to be entered are in the ordinary course of business and at arm length basis.
26-Sep-17	Sadbhav Engineering Limited	AGM	Management	Reappoint Arun S. Patel (DIN: 00466330) as an Independent Director or five years from 26 September 2017	For	For	Arun S. Patel is a practicing Chartered Accountant having more than 22 years of experience in the field of audit, taxation, accounts and finance. His reappointment is in line with all statutory requirements.
26-Sep-17	Sadbhav Engineering Limited	AGM	Management	Reappoint Shashin V. Patel (DIN: 00048328) as CMD for three years from 1 July 2017 and fix his remuneration	For	For	We are fine with the appointment.
26-Sep-17	Sadbhav Engineering Limited	AGM	Management	Reappoint Nitin R. Patel (DIN: 00466330) as Executive Director for three years from 1 July 2017 and fix his remuneration	For	For	We are fine with the appointment.
26-Sep-17	Sadbhav Engineering Limited	AGM	Management	Reappoint Vasistha C. Patel (DIN: 00048324) as Executive Director for three years from 1 October 2017 and fix his remuneration		For	We are fine with the appointment.
26-Sep-17	Sadbhav Engineering Limited	AGM	Management	Reappoint Vikram R. Patel (DIN: 00048318) as Executive Director for three years from 1 October 2017 and fix his remuneration	For	For	We are fine with the appointment.

Meeting Date	Company Name	Type of meetings (AGM/EGM)	Proposal by Management or Shareholder	Proposal's description	Investee company's Management Recommendation	Vote (For/ Against/ Abstain)	Reason supporting the vote decision
26-Sep-17	Sadbhav Engineering Limited	AGM	Management	Keep the register of members and other documents at the office of the Registrar and Transfer Agent	For	For	We are fine with the same.
26-Sep-17	Sadbhav Engineering Limited	AGM	Management	Amendment in Clause No. 84 (ii) of the Articles of Association (AOA) towards terms of issue of Debentures	For	For	It is proposed to alter and substitute Clause 84(ii) of AOA of the company, enabling the company to consolidate and re-issue debt instruments.
26-Sep-17	Sadbhav Engineering Limited	AGM	Management	Approve remuneration of ₹ 0.15 mn for Rajendra Patel & Associates as cost auditors for the financial year ending 31 March 2018	For	For	The total remuneration proposed is reasonable compared to the size and scale of the company's operations.
26-Sep-17	Reliance Infrastructure Limited	AGM	Management	Adoption of financial statements for the year ended 31 March 2017	For	Abstain	Passive, non-directional holding as part of arbitrage exposure.
26-Sep-17	Reliance Infrastructure Limited	AGM	Management	Declare final dividend of ₹ 9.0 per equity share (face value ₹ 10.0)	For	Abstain	Passive, non-directional holding as part of arbitrage exposure.
26-Sep-17	Reliance Infrastructure Limited	AGM	Management	Reappoint Sateesh Seth as Non-Executive Non-Independent Director	For	Abstain	Passive, non-directional holding as part of arbitrage exposure.
26-Sep-17	Reliance Infrastructure Limited	AGM	Management	Ratify Pathak H D & Associates as joint statutory auditors for one year and fix their remuneration	For	Abstain	Passive, non-directional holding as part of arbitrage exposure.
26-Sep-17	Reliance Infrastructure Limited	AGM	Management	Appoint B S R & Co LLP as joint statutory auditors for five years and fix their remuneration	For	Abstain	Passive, non-directional holding as part of arbitrage exposure.
26-Sep-17	Reliance Infrastructure Limited	AGM	Management	Approve private placement of non- convertible debentures	For	Abstain	Passive, non-directional holding as part of arbitrage exposure.
26-Sep-17	Reliance Infrastructure Limited	AGM	Management	Approve remuneration of ₹ 350,000 payable to V J Talati & Co as cost auditors for FY18	For	Abstain	Passive, non-directional holding as part of arbitrage exposure.
26-Sep-17	Sun Pharmaceutical Industries Limited	AGM	Management	Adoption of standalone and consolidated financial statements for the year ended 31 March 2017	For	For	Regular business activity.
26-Sep-17	Sun Pharmaceutical Industries Limited	AGM	Management	Declare final dividend of ₹ 3.5 per equity share (face value of ₹ 1.0)	For	For	The total dividend for FY17 is ₹ 1.0/- per share and the total dividend outflow (including dividend tax for FY17) is ₹ 10.1 bn.
26-Sep-17	Sun Pharmaceutical Industries Limited	AGM	Management	Reappoint Sailesh T. Desai (DIN: 00005443) as a Director retiring by rotation	For	For	Sailesh T. Desai, 62, is an entrepreneur with over 30 years of experience. His reappointment is in line with all statutory requirements.
26-Sep-17	Sun Pharmaceutical Industries Limited	AGM	Management	Reappoint Israel Makov (DIN: 05299764) as a Director retiring by rotation	For	For	Israel Makov ,78, is Chairperson. His reappointment is in line with all statutory requirements.
26-Sep-17	Sun Pharmaceutical Industries Limited	AGM	Management	Appoint S R B C & Co. as statutory auditors for a term of five years and fix their remuneration	For	For	S R B C & Co. 's appointment is in line with our Voting Guidelines on Auditor (Re)appointments and with the requirements of Section 139 of the Companies Act 2013.
26-Sep-17	Sun Pharmaceutical Industries Limited	AGM	Management	Ratify remuneration of ₹ 1.9 mn payable to Kailash Sankhlecha & Associates, as cost auditors for FY18		For	The proposed remuneration to be paid to the cost auditor in FY18 is reasonable compared to the size and scale of operations.
26-Sep-17	Sun Pharmaceutical Industries Limited	AGM	Management	Appoint Kalyanasundaram Subramanian (DIN: 00179072) as a Director liable to retire by rotation	For	For	Kalyanasundaram Subramanian, 63, has been with the company since 2010. His appointment is in line with all statutory requirements.
26-Sep-17	Sun Pharmaceutical Industries Limited	AGM	Management	Appoint Kalyanasundaram Subramanian (DIN: 00179072) as Whole-time Director for a period of two years beginning 14 February 2017 without any remuneration		For	Appointment is in line with Statutory requirements.
26-Sep-17	Sun Pharmaceutical Industries Limited	AGM	Management	Reappoint Dilip S. Shanghvi (DIN: 00005588) as Managing Director for a period of five years beginning 1 April 2018 and fix his remuneration from 1 April 2018 until 31 March 2021		For	Dilip S. Shangvi, 61, is promoter director. He is also Chairperson and Managing Director of Sun Pharma Advanced Research Company Limited (group entity) and does not draw any remuneration from the entity. His reappointment is in line with all statutory requirements. The company proposes to revise his maximum remuneration to $₹$ 81.0 mn. Due to inadequacy of profits he was paid $₹$ 31.8 mn in FY17 as against his entitled remuneration to $₹$ 39.3 mn. The past remuneration and proposed maximum remuneration to $₹$ 30.0 ms, Due to be to be the proposed maximum remuneration to $₹$ 30.3 ms, the past remuneration is not proposed maximum remuneration to Dilip Shanghvi is commensurate with the company size and performance. Also, the proposed maximum remuneration is in line with that of industry peers. Notwithstanding, as a good governance practice, companies must cap the absolute amount of short term incentives payable to board members.
26-Sep-17	Sun Pharmaceutical Industries Limited	AGM	Management	Approve related party transactions with Aditya Medisales Limited (AML) for a period of five years		For	The transactions with AML aggregated ₹ 26 bn in FY17 and the company now seeks approval for similar transactions for five years. The transactions in FY18 will be capped at ₹ 50 bn, and will increase in value in the subsequent years. All transactions to be carried out will be on an arm's length basis and will be primarily of sales, purchases of goods or materials, availing or rendering of services, leasing of property. While the company has not ascribed a monetary value or cap to the transactions apart from those in FY18, it has provided a period of five years for the proposed transactions.

Meeting Date	Company Name	Type of meetings (AGM/EGM)	Proposal by Management or Shareholder	Proposal's description	Investee company's Management Recommendation	Vote (For/ Against/ Abstain)	Reason supporting the vote decision
26-Sep-17	Max India Limited	AGM	Management	 a) Adoption of standalone financial statements for the year ended 31 March 2017;b) Adoption of consolidated financial statements for the year ended 31 March 2017 	For	For	Regular business activity.
26-Sep-17	Max India Limited	AGM	Management	Reappoint Rahul Khosla (DIN: 03597562) as a Non-Executive Non-Independent Director	For	For	Rahul Khosla, 58, is the former MD of Max India Ltd. His reappointment meets all statutory requirements.
26-Sep-17	Max India Limited	AGM	Management	Reappoint Mrs. Tara Singh Vachani (DIN: 02610311) as a Non-Executive Non- Independent Director	For	For	Mrs. Tara Singh Vachani, 30, represents the promoter family on the board. She attended 50% of the board meetings in FY17. We recommend directors take their responsibilities seriously and attend all board meetings.
26-Sep-17	Max India Limited	AGM	Management	Ratify appointment of SR Batliboi & Co. as statutory auditors for FY18 and fix their remuneration	For	For	The ratification of SR Batliboi & Co. 's appointment is in line with our Voting Guidelines on Auditor (Re)appointment and with the requirements of Section 139 of the Companies Act 2013.
26-Sep-17	Max India Limited	AGM	Shareholder	Appoint Dinesh Kumar Mittal (DIN: 00040000) as an Independent Director for five years, w.e.f.9 November 2017	For	For	Dinesh Kumar, 64, is a former IAS officer from the batch of 1977 and has served the Government of India in various capacities, including Secretary, Department of Financial Services, Secretary, Ministry of Corporate Affairs and Additional Secretary, Department of Commerce. His appointment as an independent director meets all statutory requirements.
26-Sep-17	Max India Limited	AGM	Management	Revise remuneration terms of Mohit Talwar, Managing Director for three years, w.e.f. 1 April 2017 to 31 March 2020 to a maximum of ₹ 150 mn	For	Against	Mohit Talwar is also the Managing Director of Max Financial Services Ltd. (MFSL), from which he will be receiving a remuneration of upto ₹ 150 mn, in addition to his remuneration in Max India. His aggregate remuneration from both companies is high compared to the combined size of the businesses, and higher than peers. Further, the proposed remuneration in Max India at ₹ 150 mn is a significant increase from his ₹ 21.2 mn remuneration in FY17.
26-Sep-17	Max Financial Services Limited	AGM	Management	Adoption of standalone financial state- ments for the year ended 31 March 2017	For	For	Approved as part of rountine business activities.
26-Sep-17	Max Financial Services Limited	AGM	Management	Adoption of consolidated financial state- ments for the year ended 31 March 2017	For	For	Approved as part of rountine business activities.
26-Sep-17	Max Financial Services Limited	AGM	Management	Reappoint Ashwani Windlass (DIN:00042686) as director liable to retire by rotation	For	For	Ashwani Windlass is the Former Vice Chairperson of Max Ventures and a non- executive director on the board. He retires by rotation and his reappointment is in line with all statutory requirements.
26-Sep-17	Max Financial Services Limited	AGM	Management	Appoint Sanjay Nayar as a Non-Executive Non-Independent Director	For	For	Sanjay Nayar (DIN: 00002615), 55, is the CEO of KKR, India and its nominee on the board of the company. His appointment meets all statutory requirements.
26-Sep-17	Max Financial Services Limited	AGM	Management	Ratify appointment of Deloitte Haskins & Sells as statutory auditors for FY17	For	For	Defoitte Haskins & Sells were appointed as statutory auditors in the AGM of 2015 for a period of five years. The ratification of Deloitte Haskins & Sells' appointment as statutory auditors is in line with our Voting Policy on Auditor Appointment and with the requirements of Section 139 of the Companies Act 2013.
26-Sep-17	Max Financial Services Limited	AGM	Management	Revision in remuneration of Mohit Talwar as the Managing Director till from 1 April 2017 till 14 January 2019 at a maximum of ₹ 150 mn	For	For	Mohit Talwar's remuneration (including performance bonus and ESOPs) aggregated ₹ 77.4 mn in FY17. His proposed remuneration can go upto a maximum of ₹ 150.0 mn (including value of ESOPs). While his proposed remuneration is high compared to peers, we believe the board will remain judicious in deciding his annual remuneration as in the past.
26-Sep-17	Maharashtra Seamless Limited	AGM	Management	Adoption of standalone and consolidated financial statements for the year ended 31 March 2017	For	For	Approved as a part of routine business activity.
26-Sep-17	Maharashtra Seamless Limited	AGM	Management	Approve final dividend of ₹ 5 per equity share of face value ₹ 5 each	For	For	The total dividend payout (including dividend distribution tax) for FY17 aggregates to ₹ 0.4 bn. The dividend payout ratio for FY17 was 27.7%.
26-Sep-17	Maharashtra Seamless Limited	AGM	Management	Reappoint Dharam Pal Jindal as Director, liable to retire by rotation	For	For	Dharam Pal Jindal (DIN-00405579) is the Chairperson. His reappointment is in line with all statutory requirements.
26-Sep-17	Maharashtra Seamless Limited	AGM	Management	Appoint LB Jha & Co as statutory auditors for five years and fix their remuneration	For	For	LB Jha & Co will replace Kanodia Sanyal & Associates as statutory auditors. Their appointment is in line with all statutory requirements.
26-Sep-17	Maharashtra Seamless Limited	AGM	Shareholder	Appoint Shiv Kumar Singhal as Director, liable to retire by rotation	For	For	Shiv Kumar Singhal (DIN-00940261) is the Wholetime Director. His reappointment is in line with all statutory requirements.
26-Sep-17	Maharashtra Seamless Limited	AGM	Management	Appoint Shiv Kumar Singhal as Wholetime Director for five years beginning 1 January 2017	For	For	Shiv Kumar Singhal, 56, is a professional. His proposed remuneration is estimated at ₹4.2 mn, which is in line with peers and commensurate with the performance of the company.
26-Sep-17	Maharashtra Seamless Limited	AGM	Management	Ratify related party transactions with Star Drilling Pte. Ltd, Singapore providing pledge on investment aggregating upto USD17.3 mn		For	MSL provided credit support to Star Drilling in which it has investment.
26-Sep-17	Maharashtra Seamless Limited	AGM	Management	Ratify related party transactions for providing standby letter of credit aggregating to USD 30 mn for loan availed by Dev Drilling Pte. Ltd., Singapore from IndusInd Bank		For	MSL provided credit support to Dev Drilling in which it has investment.
26-Sep-17	Maharashtra Seamless Limited	AGM	Management	Ratify related party transactions including providing loan and sale/purchase of pipes with Jindal Pipes Limited upto ₹ 1.14 bn		For	The transaction is expected to be at arm's length and hence we approve the same.
26-Sep-17	Maharashtra Seamless Limited	AGM	Management	Approve remuneration of ₹ 130,000 payable to RJ Goel & Co, cost auditors for FY18		For	The total remuneration proposed to be paid to the cost auditors is reasonable compared to the size and scale of operations.

Meeting Date	Company Name	Type of meetings (AGM/EGM)	Proposal by Management or Shareholder	Proposal's description	Investee company's Management Recommendation	Vote (For/ Against/ Abstain)	Reason supporting the vote decision
26-Sep-17	Career Point Limited	AGM	Management	Adoption of standalone and consolidated financial statements for the year ended 31 March 2017	For	For	Approved as a part of routine business activity.
26-Sep-17	Career Point Limited	AGM	Management	Reappoint Om Prakash Maheshwari (DIN 00185677) as an Executive Director	For	For	Om Prakash Maheshwari, 49, is Promoter and Chief Financial Officer. He is liable to retire by rotation and his reappointment is in line with all statutory requirements.
26-Sep-17	Career Point Limited	AGM	Management	Reappoint Nawal Kishore Maheshwari (DIN 00185762) as an Executive Director	For	For	Nawal Kishore Maheshwari, 42, is a Promoter and Executive Director. He is liable to retire by rotation and his reappointment is in line with all statutory requirements.
26-Sep-17	Career Point Limited	AGM	Management	Appoint Lodha & Co as statutory auditors for a period of five years and fix their remuneration	For	For	Lodha & Co's appointment is in line with the requirements of Section 139 of the Companies Act 2013.
26-Sep-17	Career Point Limited	AGM	Shareholder	Appoint Jagdish Prasad Sarda (DIN: 07654623) as an Independent Director for five years from 12 November 2016	For	For	Jagdish Prasad Sarda, 58, is a qualified Cost and Management Accountant. His appointment is in line with all statutory requirements.
26-Sep-17	Career Point Limited		Management	Approve related party transactions in FY18 upto ₹ 1.7 bn	For	For	The company seeks approval for transactions to be undertaken with related parties in FY18 upto ₹ 1.7 bn (refer Exhibit 1). The company has stated that all the transactions will be at arms-length and in the ordinary course of business. The transaction limits are exercised for loans given to the related parties for educational activities.
26-Sep-17	Career Point Limited	AGM	Management	Revision in remuneration of Pramod Maheshwari (DIN:00185711), Promoter Chairperson, CEO and MD, for period of five years from 1 July 2017	For	For	The company had reappointed Pramod Maheshwari, 46, as Chairperson, CEO and MD for a period of five years from 1 July 2017 and fixed his remuneration in the FY16 AGM. The company has proposed to revise the remuneration to ₹ 4.0 m. The proposed remuneration is commensurate with the size and complexity of the business and in line with the peers.
26-Sep-17	UFO Moviez India Limited	AGM	Management	Adoption of standalone and consolidated financial statements for the year ended 31 March 2017	For	For	Approved as part of routine business activities.
26-Sep-17	UFO Moviez India Limited	AGM	Management	Declare final dividend of ₹ 10.0 (face value of ₹ 5.0 per share)	For	For	The company has proposed a final dividend of ₹ 10 per equity share; the total dividend (including dividend tax) amounts to ₹ 300 mn
26-Sep-17	UFO Moviez India Limited	AGM	Management	Reappoint Ameya Hete (DIN No.01645102 as a Non-Executive, Non-Independent Director	For	For	Ameya Hete is part of the promoter group. He retires by rotation and his reappointment is in line with statutory requirements.
26-Sep-17	UFO Moviez India Limited	AGM	Management	Ratify appointment of S.R. Batliboi & Associates as statutory auditors for FY18 and fix their remuneration	For	For	S. R. Batliboi & Associates' ratification as statutory auditors is in line with the requirements of Section 139 of the Companies Act 2013.
26-Sep-17	UFO Moviez India Limited	AGM	Management	Reappoint Sanjeev Aga (DIN: 00022065) as an Independent Director for five years from 20 November 2017	For	For	Sanjeev Aga is the Chairperson. He retires by rotation and his reappointment is in line with statutory requirements.
26-Sep-17	UFO Moviez India Limited	AGM	Management	Reappoint Ms. Lynn de Souza (DIN: 01419138) as an Independent Director for five years from 20 November 2017	For	For	Ms. Lynn de Souza is Former Chairperson and CEO of Lintas Media Group. She retires by rotation and her reappointment is in line with statutory requirements.
26-Sep-17	UFO Moviez India Limited	AGM	Management	Reappoint S. Madhavan (DIN: 06451889) as an Independent Director for five years from 20 November 2017	For	For	S. Madhavan is Co-Chairperson, GST Task Force. He retires by rotation and his reappointment is in line with statutory requirements.
26-Sep-17	UFO Moviez India Limited	AGM	Management	To charge fees from shareholders in advance for the dispatch of documents in the mode requested by them	For	For	The company seeks shareholder's approval to charge fee in advance (estimated actual expenses) for delivery of a document requested by them through a particular mode.
27-Sep-17	Oil And Natural Gas Corporation Limited	AGM	Management	Adoption of standalone and consolidated financial statements for the year ended 31 March 2017	For	For	Approved as part of routine business activities.
27-Sep-17	Oil And Natural Gas Corporation Limited	AGM	Management	Confirm interim dividend of ₹ 6.75 per equity share and declare final dividend of ₹ 0.80 per equity share of ₹ 5 each	For	For	ONGC paid a first interim dividend of ₹ 4.50 per share of ₹ 5 each pre-bonus. A second interim dividend of ₹ 2.25 per share was paid post-bonus. The company now proposes a final dividend of ₹ 0.80 per share. The total outflow on account of dividend is ₹ 93.4 bn (inclusive of dividend tax). The dividend payout ratio is 69.5% v/s 36.7% in the previous year.
27-Sep-17	Oil And Natural Gas Corporation Limited	AGM	Management	Reappoint DD Misra as Director, liable to retire by rotation	For	For	DD Misra (DIN: 06926783) is Wholetime Director (Human Resources). His reappointment is in line with all statutory requirements.
27-Sep-17	Oil And Natural Gas Corporation Limited	AGM	Management	Reappoint Shashi Shanker as Director, liable to retire by rotation	For	For	Shashi Shanker (DIN-06447938) is Wholetime Director (Technology & Field Services). His reappointment is in line with all statutory requirements.
27-Sep-17	Corporation Limited	AGM	Management	Fix remuneration of joint statutory auditors to be appointed by the Comptroller and Auditor General of India for FY18		For	The Comptroller & Auditor General of India (C&AG) has appointed Lodha & Co, PKF Sridhar & Santhanam, Khandelwal Jain & Co, Dass Gupta & Associates, KC Mehta & Co and MKPS & Associates statutory auditors. As per Section 142 of the Companies Act, 2013, shareholder approval is required to authorize the board to fix the remuneration of statutory auditors at appropriate level. The total audit fee of ₹ 30.5 mn in FY17 (excluding tax and reimbursements) is commensurate with the size and complexity of the company: we expect audit fees in FY18 to be in same range.
27-Sep-17	Oil And Natural Gas Corporation Limited	AGM	Shareholder	Appoint Deepak Sethi as Independent Director for three years beginning 31 January 2017	For	For	Deepak Sethi (DIN-07729009) is a Chartered Accountant. His appointment is in line with all statutory requirements.
27-Sep-17	Oil And Natural Gas Corporation Limited	AGM	Shareholder	Appoint Vivek Mallya as Independent Director for three years beginning 31 January 2017	For	For	Vivek Mallya (DIN: 05311763) is a Chartered Accountant. His appointment is in line with all statutory requirements.

DSP BLACKROCK

Meeting Date	Company Name	Type of meetings (AGM/EGM)	Proposal by Management or Shareholder	Proposal's description	Investee company's Management Recommendation	Vote (For/ Against/ Abstain)	Reason supporting the vote decision
ž	Ō	Typ.	Ma P S	_ 5	Inves M Reco	Vote	Reas
27-Sep-17	Oil And Natural Gas Corporation Limited	AGM	Shareholder	Appoint Sumit Bose as Independent Director for three years beginning 31 January 2017	For	For	Sumit Bose (DIN: 03340616) is Vice Chairman of National Institute of Public Finance and Policy. His appointment is in line with all statutory requirements.
27-Sep-17	Oil And Natural Gas Corporation Limited	AGM	Shareholder	Appoint Dr. Santrupt B Misra as Independent Director for three years beginning 31 January 2017	For	For	Dr. Santrupt B Misra (DIN: 00013625) is CEO of Carbon Black business and Director (Group Human Resources) of Aditya Birla group. His appointment is in line with all statutory requirements.
27-Sep-17	Oil And Natural Gas Corporation Limited	AGM	Shareholder	Appoint Rajiv Bansal as Non-Executive Non-Independent Director with effect from 10 August 2017	For	For	Rajiv Bansal (DIN: 00245460) is an IAS officer. His appointment is in line with all statutory requirements.
27-Sep-17	Oil And Natural Gas Corporation Limited	AGM	Management	Ratify payment of ₹ 2.4 mn as remuneration to cost auditors for FY18	For	For	The company has appointed Shome & Banerjee, Rohit & Associates, Dhananjay V Joshi & Associates, M Krishnaswamy & Associates, Musib & Co and Chandra Wadhwa & Co as cost auditors for FY18. The total remuneration proposed to be paid to the cost auditors is reasonable compared to the size and scale of operations.
27-Sep-17	Oil And Natural Gas Corporation Limited	AGM	Management	Private placement of non-convertible debentures and/or other debt securities upto ₹ 250 bn	For	For	The company is planning execution of projects including development of Cluster 2 of the NELP Block KG-DWN-98/2, CBM Development and other development/ redevelopment projects in Western Offshore. It also plans acquisition of 51.11% equity shares in Hindustan Petroleum Corporation Limited from Government of India. The proposed issuance will be carved out of the company's borrowing limit. There has been a steady increase in ONGC's investments in subsidiaries, associates, joint-ventures and other entities. The investments have increased from ₹ 352 bn in 2015 to ₹ 368 bn and further to ₹ 505bn in 2017. With the investment in HPCL, this will further increase.
27-Sep-17	Oil And Natural Gas Corporation Limited	AGM	Management	Create charge on assets upto ₹ 250 bn	For	For	Secured loans generally have easier repayment terms, less restrictive covenants, and lower interest rates.
27-Sep-17	Lupin Limited	Postal Ballot	Management	To reappoint Dr. Kamal K. Sharma (DIN: 00209430) as Vice Chairperson for a period of one year beginning 29 September 2017 and fix his remuneration	For	For	Dr. Kamal K. Sharma, 70, is Executive Vice-Chairperson. His reappointment is in line with all statutory requirements. He was paid ₹ 184.6 mn (including stock options value) in FY17, which was in line with peers and commensurate with the size and performance of the company. Dr. Kamal K. Sharma is a professional and his proposed remuneration is estimated at ₹ 213.7 mn. A large portion of his remuneration is variable, which aligns pay with performance. Nevertheless, as the company grows in size, it must consider setting a cap (in absolute amounts) to the overall remuneration payable.
27-Sep-17	Aarti Industries Limited	AGM	Management	Adoption of financial statements for the year ended 31 March 2017	For	For	Approved as a part of routine business activity.
27-Sep-17	Aarti Industries Limited	AGM	Management	Approve final dividend of ₹ 1 per equity share of face value ₹ 5 each	For	For	The total dividend payout (including dividend distribution tax) for FY17 aggregates to ₹ 98.8 bn. The dividend payout ratio for FY17 was low at 3.2%.
27-Sep-17	Aarti Industries Limited	AGM	Management	Reappoint Manoj M Chheda as Director, liable to retire by rotation	For	For	Manoj M Chheda (DIN: DIN: 00022699) is the Wholetime Director of the company. His reappointment is in line with all statutory requirements.
27-Sep-17	Aarti Industries Limited	AGM	Management	Reappoint Kirit R Mehta as Director, liable to retire by rotation	For	For	Kirit R Mehta (DIN: 00051703) is the Wholetime Director of the company. His reappointment is in line with all statutory requirements.
27-Sep-17	Aarti Industries Limited	AGM	Management	Appoint Kirtane & Pandit LLP as statutory auditors and fix their remuneration for FY18	For	For	Kirtane & Pandit LLP are replacing Gokhale & Sathe as the statutory auditors. The appointment is in line with the requirement of the act.
27-Sep-17	Aarti Industries Limited	AGM	Management	Increase the aggregate commission payable to Wholetime Directors from 2% to 3% of net profit beginning 1 April 2017	For	For	We observe that the overall remuneration of Wholetime Directors in the past five years is reasonable and in line with peers. High component of variable pay in the overall salary will link their performance and pay.
27-Sep-17	Aarti Industries Limited	AGM	Management	Reappoint Rashesh C Gogri as Managing Director for five years beginning 9 June 2017		For	Rashesh C Gogri, 42, is an Engineer and belongs to the promoter family. He is the Vice Chairperson and Managing Director of the company since 2012. His proposed remuneration is estimated at ₹ 29.6 mn, which is in line with peers and commensurate with the performance of the company. There are currently six promoter-family members on the board. This practice of appointing a large number of family members in executive positions on the board deters from attracting the right talent to the company.
27-Sep-17	Aarti Industries Limited	AGM	Management	Reappoint Renil R Gogri as Wholetime Director for five years beginning 16 August 2017		For	Renil R Gogri, 30, belongs to the promoter family. He holds mechanical engineer from IIT, Mumbai and is the Wholetime Director of the company since August 2012. His proposed remuneration is estimated at Rs21.4 mn, which is in line with peers and commensurate with the performance of the company. There are currently six promoter-family members on the board. This practice of appointing a large number of family members in executive positions on the board deters from attracting the right talent to the company.
27-Sep-17	Aarti Industries Limited	AGM	Management	Reappoint Rajendra V Gogri as Chairperson and Managing Director for five years beginning 1 July 2018	For	For	Rajendra V Gogri, 57, is among the founders of the company. He was first appointed as Managing Director in 1993 and elevated as Chairperson & Managing Director in 2012. His proposed remuneration is estimated at ₹ 29.6 mn, which is in line with peers and commensurate with the performance of the company. There are currently six promoter-family members on the board. This practice of appointing a large number of family members in executive positions on the board deters from attracting the right talent to the company.

-0

27.5p.17 Amilheoro ASM Management Besprint Apprint Besprint Apprint Besprint Besprint Besprint Besprint Apprint Besprint Apprint Besprint Besprint Apprint Besprint Besprint Besprint Besprint Be			s			s, r	Ę	5 -
Limited Description Description Description Status		Company Name	Type of meetings (AGM/EGM)	ž		Pri Re	Vote (For/ Against/ Abstain)	Reason supporting the vote decision
Imited Independent Director for free years 22-Sep-17 Auri Industrie AGM Management Charge fees from dwarholder for the grant washing on the board of the company found was are that more discussion with the more discussion with the company found was are than and was are than an are the company found was are than an are the company found was are than an are than and was are than an and was are than an are than and was are than an and was are than and was are		Limited			Independent Director for five years beginning 27 September 2017			since 1990. We believe the length of the tenure is inversely proportionate to the independence of a director. If the company believes it will benefit from Ramdas M Gandhi serving on its board, it should appoint them as non-independent director. We do not treat him as Independent due to long association with the company.
Limited oppose from the mode spectral control of spectral of the mode spectral control of the spectral con		Limited		Management	Independent Director for five years beginning 27 September 2017	For		since 1990. We believe the length of the tenure is inversely proportionate to the independence of a director. If the company believes it will benefit from Laxmichand K Jain serving on its board, it should appoint them as non-independent director. We do not treat him as Independent due to long association with the company.
Limited payable to Ketti D Vasrija, cost auditors (pr P11 compared to the size and scale of operations. 27-Sep-17 Aurti Industries AGM Management (size Non-Converbile Debetmutes upto 21 hand-2017) For For For For For The proceed will be used to finance the company's capital expenditure and general corporate purposes. The susance will be used to finance the company's capital expenditure and turned 27-Sep-17 ALS shall Finance Bank Limited AGM Management and scale 2017. Addition of standatione and consolidate and Limited For For For For For Approval a part of industries. Addition to the velocidate and Limited Addition of standatione and consolidate and Limited For For For For For For For For For Automation to the standate of operations and marketing of AU Small Finance Bank Limited Addition regularization 27-Sep-17 AUS small Finance Bank Limited AGM Management To confirm/ratify article no. 131b) For	27-Sep-17	Limited	AGM	Management	dispatch of documents in the mode requested by them		For	expenses. But the company should make sure that none of the minority shareholders should be at disadvantage in receiving information.
Limited R 3 bn on private placement basis general comparts purposes. The suame will be within the overall borows 27-Sep-17 AU Small Finance Bank Limited AGM Management financial statutents for the year document of 1000000000000000000000000000000000000	27-Sep-17		AGM	Management	payable to Ketki D Visariya, cost auditors		For	
27-Sep-17 AU Small Finance Bank Umited AGM Management financial statements for the year ended 31 Markh 2017 For financial statements for the year ended 010 Markh 2017 For statutory requirements. For finance For statutory addition of Associate LIP as statutory addition for four years For statutory addition and Sacosite LIP for statutory addition and Sacosite LIP for statutory addition for four years For statutory addition and Sacosite LIP for statutory addition for memory and statutory addition for memory addition for statutory addition for memory and statutory addition for memory addition for statutory addition for memory addition for memory addition for memory addition for statutory addition for memory addition for statutory addition for memory addition for statutory addition for memory addition for addition for matery addition for memory addition for addition for matery addition for memory addition for addition for matery addition for matery addition for	27-Sep-17		AGM	Management		For	For	The proceeds will be used to finance the company's capital expenditure and for general corporate purposes. The issuance will be within the overall borrowing limit of \mathfrak{T} 25 bn approved by the shareholders in September 2015.
27-Sep-17 AU Small Finance Bank Limited AGM Management Reappoint, Utam Titrewal (DN): rolatalon For collable to relie by rolatalon For collable to relie by rola	27-Sep-17		AGM	Management	financial statements for the year ended	For	For	
27-Sep-17 AU Small Finance Bank Limited AGM Management To reappoint S.R. Battibio & Associates LIP as statutory auditors for four years For For S.R. Battibio and Co. LIP have been the auditors of AU Small Finance Bank four years rom Pr13 till FI/15 K.S. Battibio & Associates LIP auditors for four years in the wave bank in Pr17.1. The bank now proposes to reappoint S.R. Battibio Associates LIP auditor for four years in the same statutory auditor for amagination. While provisions of the Banking Regulation Act allow Indian private sector bank have taken approval from the RB to continu- R. Battibio & Associates LIP auditor for more of the pairk scalar end to private sector bank. 27-Sep-17 AU Small Finance Bank Limited AGM Management To confirm/atify article no. 13(b) of Articles of Association For For For For For Article 13 to allows any shareholder holding 10% or more of the pairk scalar end to prove the same statutory auditor for amagine the same statutory and the same statutory and stateholdes. We believe the discount of fireet is high but have been assu that the new scheme wind not be at similar level. 27.Sep-17City Online Service Bank LimitedAGMManagemen	27-Sep-17		AGM	Management	Reappoint Uttam Tibrewal (DIN: 01024940) as director liable to retire by		For	Uttam Tibrewal is head of operations and marketing of AU Small Finance Bank. His reappointment as director liable to retire by rotation is in line with statutory requirements
27-Sep-17 AU Small Finance Bank Limited AGM Management To confirm/ratify article no. 13(b) of Articles of Association For For Article 13 (b) allows any shareholder holding 10% or more of the pair. Capital to nominate a director on the baard of the bank. Stall wide its let dated 22 March 2017, requires the bank to seek shareholder ratification special resolution to this article. Further, the bank must ensure that there i no special ring savable with the shareholder is high but have been assure that the new scheme will not be at a similar level. 27-Sep-17 AU Small Finance Bank Limited AGM Management To ratify employee stock option scheme 2015 to enable further granting of 1.5 mm stock potions at a deep discount to market price For For This was disclosed as part of the life discount offreed is high but have been assure that the new scheme will not be at a similar level. 27-Sep-17 City Online Service Limited AGM Management To receive, consider and adopt the Audited Profit and Loss Account for the year ended 31t March, 2017 and Balance Sheet as at that date together with birectors Report and Auditors Report and being eligible offers himself for re- appointment. For For S Raghava Rao's appointment is in line with all statutory requirements. 27-Sep-17 City Online Service Limited AGM Management To appoint a director in place of 5ri. S Raghava Rao who retires by rotation and being eligible offers himself for re- appointment. For For Rishan Mohan's appointment is in line with a	27-Sep-17		AGM	Management	To reappoint S.R. Batliboi & Associates LLP	For	For	S. R Batliboi and Co. LLP have been the auditors of AU Small Finance Bank for four years from FY13 till FY16. SR Batliboi & Associates LLP audited accounts of the bank in FY17. The bank now proposes to reappoint SR Batliboi & Associates LLP as auditors for four years with annual ratification. While the provisions of the Banking Regulation Act allow Indian private sector banks to have the same statutory auditor for a maximum period of four years, the bank has clarified that they have taken approval from the RBI to continue S. R. Batliboi & Associates LLP appointment as auditors, as it transitions from an
27-Sep-17 AU Small Finance Bank Limited AGM Management To ratify employee stock option scheme 2015 to enable further granting of 1.5 ms tock potions at a deep discount to market price For For This was disclosed as part of the IPO process and is now being ratified shareholders. We believe the discount offered is high but have been assu that the new scheme will not be at a similar level. 27-Sep-17 AU Small Finance Bank Limited AGM Management To ratify employee stock option scheme 2016 to enable further granting of 1.8 ms tock potions at a deep discount to market price For For This was disclosed as part of the IPO process and is now being ratified shareholders. We believe the discount offered is high but have been assu that the new scheme will not be at a similar level. 27-Sep-17 City Online Service Limited AGM Management To ratify employee stock option scheme and exerce consider and adopt the Audited Profit and Loss Account for the year ended 31st March, 2017 and Balance Sheet as at that date together with Directors Report and Auditors Report For For S Raghava Rao's appointment is in line with all statutory requirements. Krishna Mohan who retires by rotation and being eligible offers himself for re- appointment. For For For For R Krishna Mohan's appointment is in line with all statutory requirements. Krishna Mohan who retires by rotation and being eligible offers himself for re- appointment. For For For For For For Ne constructio	27-Sep-17		AGM	Management		For	For	Article 13 (b) allows any shareholder holding 10% or more of the paid-up capital to nominate a director on the board of the bank. SEBI vide its letter dated 22 March 2017, requires the bank to seek shareholder ratification via special resolution to this article. Further, the bank must ensure that there are no special rights available with the shareholders of the bank apart from above.
 27-Sep-17 AU Small Finance Bank Limited AGM Management To ratify employee stock option scheme 2016 to enable further granting of 1.8 monstock potions at a deep discount to market price 27-Sep-17 City Online Service Limited AGM Management To receive, consider and adopt the Yoft and Loss Account for the year ended 31st March, 2017 and Balance Sheet as at that date together with Directors Report and Auditors Report thereon. 27-Sep-17 City Online Service Limited AGM Management To appoint a director in place of Sri. S. Raghava Rao who retires by rotation and being eligible offers himself for reappointment. 27-Sep-17 City Online Service Limited AGM Management AGM Management To appoint a director in place of Sri. S. Raghava Rao who retires by rotation and being eligible offers himself for reappointment. 27-Sep-17 City Online Service Limited AGM Management AGM AGM Management AGM Management AGM Management AGM Management AGM AGM Management AGM Management AGM AGM AGM AGM AGM AGM AGM AGM AGM AGM	27-Sep-17		AGM	Management	2015 to enable further granting of 1.5 mn stock potions at a deep discount to		For	This was disclosed as part of the IPO process and is now being ratified by shareholders. We believe the discount offered is high but have been assured
LimitedAudited Profit and Loss Account for the year ended 31st March, 2017 and Balance Sheet as at that date together with Directors Report and Auditors ReportFor27-Sep-17City Online Service LimitedAGMManagementTo appoint a director in place of Sri. S. Raghava Rao who retires by rotation and being eligible offers himself for re- appointment.ForForS Raghava Rao's appointment is in line with all statutory requirements.27-Sep-17City Online Service LimitedAGMManagementTo appoint a director in place of Sri. R. Rishna Mohan who retires by rotation and being eligible offers himself for re- appointment.ForForForR Krishna Mohan's appointment is in line with all statutory requirements.27-Sep-17City Online Service LimitedAGMManagementTo appoint a director in place of Sri. R. Krishna Mohan who retires by rotation and being eligible offers himself for re- appointment.ForForForR Krishna Mohan's appointment is in line with all statutory requirements.27-Sep-17City Online Service LimitedAGMManagementRatification of appointment of AuditorsForForForFor28-Sep-17KNR Constructions LimitedAGMManagementAdoption of financial statements for the year ended 31 March 2017ForForForForApproved as regular business activity.28-Sep-17KNR ConstructionsAGMManagementApprove final dividend of ₹ 0.5 per share of face value ₹ 2.0 eachForForForForKare fine with the dividend payout.28-Se	27-Sep-17		AGM	Management	To ratify employee stock option scheme 2016 to enable further granting of 1.8 mn stock potions at a deep discount to		For	This was disclosed as part of the IPO process and is now being ratified by shareholders. We believe the discount offered is high but have been assured that the new scheme will not be at a similar level.
LimitedRaghava Rao who retires by rotation and being eligible offers himself for re- appointment.ForForFor27-Sep-17City Online Service LimitedAGMManagementTo appoint a director in place of Sri. R. Krishna Mohan who retires by rotation and being eligible offers himself for re- appointment.ForForFor27-Sep-17City Online Service LimitedAGMManagementRatification of appointment of AuditorsForForForThe appointment of M/s Seshachalam & Co as Statutory Auditors is in-li with the provisions of Section 139 of the Companies Act 2013.28-Sep-17KNR Constructions LimitedAGMManagementAdoption of financial statements for the year ended 31 March 2017ForForForFor28-Sep-17KNR Constructions LimitedAGMManagementApprove final dividend of ₹0.5 per share of face value ₹ 2.0 eachForForForForWe are fine with the dividend payout.28-Sep-17KNR Constructions KNR ConstructionsAGMManagementReappoint K Jalandhar Reddy as a DirectorForForForK alandhar Reddy is a promoter executive director and the CFO. We are fine	27-Sep-17		AGM	Management	Audited Profit and Loss Account for the year ended 31st March, 2017 and Balance Sheet as at that date together with Directors Report and Auditors Report		For	Approved as part of routine business activities.
Limited Limited Krishna Mohan who retires by rotation and being eligible offers himself for re- appointment. Imited AGM Management Ratification of appointment of Auditors For For The appointment of M/s Seshachalam & Co as Statutory Auditors is in- with the provisions of Section 139 of the Companies Act 2013. 28-Sep-17 KNR Constructions Limited AGM Management Adoption of financial statements for the year ended 31 March 2017 For For For Approved as regular business activity. 28-Sep-17 KNR Constructions Limited AGM Management Adoption of ₹0.5 per share of face value ₹ 2.0 each For For For We are fine with the dividend payout. 28-Sep-17 KNR Constructions AGM Management Reappoint K Jalandhar Reddy as a Director For For For Kor are fine with the dividend payout.	27-Sep-17		AGM	Management	Raghava Rao who retires by rotation and being eligible offers himself for re-		For	S Raghava Rao's appointment is in line with all statutory requirements.
27-Sep-17 City Online Service Limited AGM Management Ratification of appointment of Auditors For For The appointment of M/s Seshachalam & Co as Statutory Auditors is in-limited 28-Sep-17 KNR Constructions Limited AGM Management Adoption of financial statements for the year ended 31 March 2017 For For For Approved as regular business activity. 28-Sep-17 KNR Constructions Limited AGM Management Adoption of ₹0.5 per share of face value ₹ 2.0 each For For For We are fine with the dividend payout. 28-Sep-17 KNR Constructions AGM Management Reappoint K Jalandhar Reddy as a Director For For For Kor	27-Sep-17		AGM	Management	To appoint a director in place of Sri. R. Krishna Mohan who retires by rotation and being eligible offers himself for re-	For	For	R Krishna Mohan's appointment is in line with all statutory requirements.
28-Sep-17 KNR Constructions Limited AGM Management Adoption of financial statements for the year ended 31 March 2017 For For Approved as regular business activity. 28-Sep-17 KNR Constructions Limited AGM Management Approve final dividend of ₹0.5 per share of face value ₹ 2.0 each For For We are fine with the dividend payout. 28-Sep-17 KNR Constructions AGM Management Reappoint K Jalandhar Reddy as a Director For For K Jalandhar Reddy is a promoter executive director and the CFO. We are fine	27-Sep-17		AGM	Management		For	For	The appointment of M/s Seshachalam & Co as Statutory Auditors is in-line with the provisions of Section 139 of the Companies Act 2013.
28-Sep-17 KNR Constructions AGM Management Approve final dividend of ₹ 0.5 per share of face value ₹ 2.0 each For For We are fine with the dividend payout. 28-Sep-17 KNR Constructions AGM Management Reappoint K Jalandhar Reddy as a Director For For For K Jalandhar Reddy is a promoter executive director and the CFO. We are fine	28-Sep-17	KNR Constructions Limited	AGM	Management	year ended 31 March 2017		For	
28-Sep-17 KNR Constructions AGM Management Reappoint K Jalandhar Reddy as a Director For For K Jalandhar Reddy is a promoter executive director and the CFO. We are fi	28-Sep-17	KNR Constructions Limited	AGM	Management	Approve final dividend of ₹ 0.5 per share of face value ₹ 2.0 each	For	For	We are fine with the dividend payout.
	28-Sep-17	KNR Constructions Limited	AGM	Management	Reappoint K Jalandhar Reddy as a Director	For	For	K Jalandhar Reddy is a promoter executive director and the CFO. We are fine with his reappointment.

DSP BLACKROCK

Meeting Date	Company Name	Type of meetings (AGM/EGM)	Proposal by Management or Shareholder	Proposal's description	Investee company's Management Recommendation	Vote (For/ Against/ Abstain)	Reason supporting the vote decision
28-Sep-17	KNR Constructions Limited	AGM	Management	Appoint K.P. Rao & Co. as statutory auditors for a period of five years and fix their remuneration	For	For	K. P. Rao & Co. Are replacing Sukumar Babu & Co. As the statutory auditors. Their appointment is in line with the statutory requirements.
28-Sep-17	KNR Constructions Limited	AGM	Management	Approve remuneration for K.K Rao & Associates as cost auditors for FY18	For	For	We are fine with the same.
28-Sep-17	IRB InvIT Fund	EGM	Management	Approve acquisition of IRB Pathankot Amritsar Toll Road Limited ("IPATRL") from IRB Infrastructure Developers Limited (sponsor)	For	For	IPATRL is engaged in the development and maintenance of a 102.4 km section of NH15, one of the major highways of northwestern India. The project has a concession period of ~24 years w. E. F 31 December 2010. The acquisition, which will be primarily debt financed, will be the seventh infrastructure project purchased by the fund from the sponsor. The equity consideration of ₹ 1 bn represents a total enterprise valuation of ₹ 15.7 bn. The fund will also take over and pay the aggregate debt of ₹ 4.4 bn and ₹ 9.4 bn extended by the sponsor group and banks respectively to IPATRL. Based on independent valuers, the deal consideration is at a 12% discount to the fair enterprise value of ₹ 17.9 bn. The proposal will help add to the fund's project portfolio and will enhance the cash flows of the fund.
28-Sep-17	IRB InvIT Fund	EGM	Management	Approve borrowing limit of ₹ 17.5 bn and allow for creation of charges	For	For	As on 30 June 2017, the fund had a consolidated debt of ₹ 2 bn, as against a networth of ₹ 58.5 bn. It has a long-term senior debt rating of IND AAAV Stable, which denotes highest degree of safety regarding timely servicing of debt obligations. The enhanced limit will help accommodate the debt to be transferred to the fund as part of the IPATRL project. As per valuation reports, the project will generate free cash flows of ₹ 0.5 bn to ₹ 1.1 bn per annum – which should be sufficient to service the debt obligations.
28-Sep-17	IRB InvIT Fund	EGM	Management	Approved conversion of projects special purpose vehicles (SPVs) from private companies into public companies	For	For	The fund currently owns 100% stake in six SPVs. Given that the fund is now a widely-held listed public investment vehicle, it proposes to convert these SPVs from private companies to public companies. The ownership structure will remain unchanged. The conversion is not prejudicial to the interests of the unitholders.
28-Sep-17	Jagran Prakashan Limited	AGM	Management	Adoption of financial statements for the year ended 31 March 2017	For	For	Approved as part of routine business activities.
28-Sep-17	Jagran Prakashan Limited	AGM	Management	Declare final dividend of ₹ 3.0 per equity share (face value ₹ 2.0)	For	For	The total dividend outflow including dividend tax for FY17 is ₹ 1.1 bn. The dividend payout ratio is 35.6%.
28-Sep-17	Jagran Prakashan Limited	AGM	Management	Reappoint Devendra Mohan Gupta as Non-Executive Non-Independent Director	For	For	Devendra Mohan Gupta is part of the promoter family and MD, Jagmini Micro Knit Private Limited. He retires by rotation and his reappointment is in line with statutory requirements.
28-Sep-17	Jagran Prakashan Limited	AGM	Management	Reappoint Amit Dixit as Non-Executive Non-Independent Director	For	For	Amit Dixit, is Senior MD and Head, Indian Private Equity, Blackstone Group. He retires by rotation and his reappointment is in line with statutory requirements.
28-Sep-17	Jagran Prakashan Limited	AGM	Management	Appoint Deloitte Haskins & Sells as statutory auditors for five years and fix their remuneration	For	For	The company proposes to appoint Deloitte Haskins & Sells as statutory auditors for five years – they will replace Price Waterhouse Chartered Accountants LLP. Their appointment as statutory auditors is in line with the requirements of Section 139 of the Companies Act 2013.
28-Sep-17	Finolex Cables Limited	AGM	Management	Adoption of standalone and consolidated financial statements for the year ended 31 March 2017	For	For	Approved as a part of routine business activity.
28-Sep-17	Finolex Cables Limited	AGM	Management	To declare final dividend of ₹ 3.0 per share of face value ₹ 2.0	For	For	The total dividend outflow including dividend tax for FY17 is ₹ 0.6 bn. The dividend payout ratio at 17.5% is low.
28-Sep-17	Finolex Cables Limited	AGM	Management	Reappoint Mahesh Viswanathan (DIN: 02780987) as an Executive Director	For	For	Mahesh Viswanathan is Deputy Managing Director and Chief Financial Officer. He is liable to retire by rotation and his reappointment is in line with all statutory requirements.
28-Sep-17	Finolex Cables Limited	AGM	Management	Appoint Deloitte Haskins & Sells LLP as statutory auditors for a period of five years from 1 April 2017 and fix their remuneration	For	For	Deloitte Haskins & Sells LLP's appointment is in line with the requirements of Section 139 of the Companies Act 2013.
28-Sep-17	Finolex Cables Limited	AGM	Shareholder	Appoint Sumit Shah (DIN: 00036387) as a Director	For	For	Sumit Shah was appointed as an Additional Director from 14 February 2017. His appointment is in line with the statutory requirements.
28-Sep-17	Finolex Cables Limited	AGM	Shareholder	Appoint Shishir Lall (DIN: 00078316) as a Director	For	For	Shishir Lall was appointed as an Additional Director from 30 May 2017. His appointment is in line with the statutory requirements.
28-Sep-17	Finolex Cables Limited	AGM	Shareholder	Appoint Sumit Shah as an Independent Director for five years from 28 September 2017	For	For	Sumit Shah is the Managing Director of Renaissance Jewellry Limited. His appointment as an Independent Director is in line with the statutory requirements.
28-Sep-17	Finolex Cables Limited	AGM	Shareholder	Appoint Shishir Lall as an Independent Director for five years from 28 September 2017	For	For	Shishir Lall held the position of International Vice President – Franchise Operations – South Asia Business Unit at PepsiCo and was elevated as Executive Director from 1990 to 1999. His appointment as an Independent Director is in line with the statutory requirements.
28-Sep-17	Finolex Cables Limited	AGM	Management	Reappoint K. P. Chhabria as Advisor for five years from 1 October 2017 to a place of profit and fix his remuneration	For	For	K. P. Chhabria, 83, belongs to the promoter family. He was Executive Vice- Chairperson of Finolex Industries Limited till 2012. The company proposes to pay him ₹ 25. 2 mn as fees.
28-Sep-17	Finolex Cables Limited	AGM	Management	Approve remuneration of ₹ 0.5 mn for Joshi Apte & Associates as cost auditors for the financial year ending 31 March 2018	For	For	The total remuneration proposed is reasonable compared to the size and scale of the company's operations.

-•

Meeting Date	Company Name	Type of meetings (AGM/EGM)	Proposal by Management or Shareholder	Proposal's description	Investee company's Management Recommendation	Vote (For/ Against/ Abstain)	Reason supporting the vote decision
	_		2			-	
28-Sep-17	Finolex Cables Limited	AGM	Management	Fix commission for non-executive directors at an amount upto 1% of net profits or ₹ 10 mn, whichever is lower, for five years from 1 April 2016	For	For	The board is seeking approval of shareholders to fix payment of commission to non-executive directors at an amount upto 1% of net profits or ₹ 10 mn, whichever is lower.
28-Sep-17	Finolex Cables Limited	AGM	Management	Approve private placement of redeemable non-convertible debentures (NCDs) aggregating ₹ 1.5 bn	For	For	The proposed NCDs will be issued within the overall borrowing limit of ₹ 10 bn. The company's debt has an outstanding rating of CRISIL AA+/ Stable/ CRISIL A1+, which denotes high degree of safety regarding timely servicing of financial obligations.
28-Sep-17	Finolex Cables Limited	AGM	Management	Approve related party transactions with Corning Finolex Optical Fibre Private Limited upto ₹ 0.6 bn	For	For	Finolex Cables Limited (Finolex) proposes to purchase optical fibre upto ₹ 0.6 bn (or 1.5 mn KM fibre quantity whichever is higher) from Corning Finolex Optical Fibre Private Limited (CFOFPL). CFOFPL is 50:50 joint venture between Finolex and Corning Ventures France SAS. Shareholders should note that Finolex will get the optical fibre at lowest price as compared to CFOFPL's other customers. The proposed transaction to be carried out is in the ordinary course of business.
28-Sep-17	Gujarat State Petronet Limited	AGM	Management	Adoption of financial statements for the year ended 31 March 2017	For	For	Approved as part of routine business activities.
28-Sep-17	Gujarat State	AGM	Management	Approve final dividend of ₹ 1.5 per share	For	For	The total dividend payout (including dividend distribution tax) for FY17
28-Sep-17	Petronet Limited Gujarat State Petronet Limited	AGM	Management	of face value ₹ 10.0 each Reappoint M. M. Srivastava as a Director	For	For	aggregates to ₹ 1.0 bn. The dividend payout ratio for FY17 was 20.5%. M. M. Srivastava (DIN: 02190050) is the former Managing Director of Gujarat Agro Industries Corporation. He retires by rotation and his reappointment is in line with the statutory requirements.
28-Sep-17	Gujarat State Petronet Limited	AGM	Management	Authorise the board to fix the remuneration of statutory auditors for FY2017-18 appointed by the Comptroller and Auditor-General of India (CAG)	For	For	W. V Fate & Co are the current statutory auditors of the company. As per the provisions of the Companies Act, 2013, while the auditors of a government company are to be appointed/reappointed by the Comptroller and Auditor General (CAG) of India, the remuneration of the auditor has to be fixed by the company in the general meeting. The company is accordingly seeking approval from its shareholders to authorize the board to fix the remuneration of the auditors in FY18. We observe that the auditor was paid total audit fees of ₹ 0.3 mn in FY17 (excluding tax and reimbursements) which is reasonable considering the size of the company.
28-Sep-17	Gujarat State Petronet Limited	AGM	Shareholder	Appoint Anil Mukim as a Director	For	For	Anil Mukim (DIN: 02842064) is the Additional Chief Secretary, Finance Department, Government of Gujarat. His appointment is in line with the statutory requirements.
28-Sep-17	Gujarat State Petronet Limited	AGM	Shareholder	Appoint Bimal N Patel as an Independent Director for five years w.e.f 29 December 2016	For	For	Bimal N Patel (DIN: 03006605) is the Director of the Gujarat National Law University. His appointment is in line with the statutory requirements.
28-Sep-17	Gujarat State Petronet Limited	AGM	Management	Approve remuneration of ₹ 0.1 mn for N D Birla & Co. as cost auditors for FY18	For	For	The remuneration to be paid to the cost auditor is reasonable compared to the size and scale of the company's operations.
28-Sep-17	INOX Leisure Limited	AGM	Management	 a) Adoption of standalone financial statements for the year ended 31 March 2017, b) Adoption of consolidated financial statements for the year ended 31 March 2017 	For	For	Approved as part of routine business activities.
28-Sep-17	INOX Leisure Limited	AGM	Management	Reappoint Pavan Jain (DIN: 00030098 as a Non-Executive, Non-Independent Director	For	For	Pavan Jain is the Promoter Chairperson. He retires by rotation and his reappointment is in line with the statutory requirements.
28-Sep-17	INOX Leisure Limited	AGM	Management	Appoint Kulkarni and Company as statutory auditors for five years and fix their remuneration	For	For	The appointment of Kulkarni and Company as statutory auditors is in line with the requirements of Section 139 of the Companies Act 2013.
28-Sep-17	Pennar Engineered Building System Limited	AGM	Management	Adoption of financial statements for the year ended 31 March 2017	For	For	Approved as a part of routine business activity.
28-Sep-17	Pennar Engineered Building System Limited	AGM	Management	Reappoint Mukul Gulati as Non-Executive Non-Independent Director	For	For	Mukul Gulati, 44, is Co-founder and Managing Partner, Zephyr Peacock India, a private equity investor in Pennar Engineered Building Systems Limited. He retires by rotation and his reappointment is in line with statutory requirements.
28-Sep-17	Pennar Engineered Building System Limited	AGM	Management	Appoint B S R & Associates LLP as statutory auditors for one year in place of casual vacancy caused by resignation of Deloitte Haskins & Sells and fix their remuneration	For	For	B S R & Associates LLP's appointment as statutory auditors is in line with the requirements of Section 139 of the Companies Act 2013. The company has not provided a clear rationale for the auditor's resignation before the expiry of their term.
28-Sep-17	Pennar Engineered Building System Limited	AGM	Management	Approve remuneration of ₹ 70,000 for Kandikonda & Associates as cost auditors for FY18	For	For	The proposed remuneration of ₹ 70,000 to be paid to the cost auditors for FY18 is reasonable, compared to the size and scale of the company's operations.
28-Sep-17	Pennar Engineered Building System Limited	AGM	Management	Reappoint P V Rao as Managing Director for two years with effect from 10 February 2017 and fix his remuneration	For	For	P V Rao, 57, is part of the promoter family and Managing Director, Pennar Engineered Building Systems Limited. His term as MD expired on 9 February 2017; the company proposes to appoint him as MD for two years with effect from 10 February 2017 and fix his remuneration. His FY17 remuneration was ₹ 13.0 mn, including commission of ₹ 1.5 mn. His estimated FY18 remuneration of ₹ 15.6 mn is in line with peers and commensurate with the size and complexity of the business.
28-Sep-17	Pennar Engineered Building System Limited	AGM	Management	Charge expenses to shareholders in advance for the dispatch of documents in the mode requested by them	For	For	This will help the company to use the technology and save certain unnecessary expenses. But the company should make sure that none of the minority shareholders should be at disadvantage in receiving information.

Meeting Date	Company Name	Type of meetings (AGM/EGM)	Proposal by Management or Shareholder	Proposal's description	Investee company's Management Recommendation	Vote (For/ Against/ Abstain)	Reason supporting the vote decision
28-Sep-17	Pennar Engineered Building System Limited	AGM	Management	Approve related party transactions upto ₹ 1 bn in FY18 with holding company Pennar Industries Limited	For	For	The transactions include purchase and sale of goods, purchase of fixed assets, other services rendered or received, and receipt of rent and other expenses. In FY17, the value of similar related party transactions with the holding company was ₹ 0.27 bn. Pennar Industries Limited, the holding company, is engaged in production of steel and industrial components and has a projects business. The proposed transactions to be carried out are at arm's length and in the ordinary course of business, and the approval will be valid for one year.
28-Sep-17	Ahluwalia Contracts Limited	AGM	Management	Adoption of financial statements for the year ended 31 March 2017	For	For	Approved as regular business activity.
28-Sep-17	Ahluwalia Contracts Limited		Management	Reappoint Bikramjit Ahluwalia as a Director	For	For	Bikramjit Ahluwalia is the promoter CMD. He retires by rotation and his reappointment is in line with the statutory requirements.
28-Sep-17	Ahluwalia Contracts Limited	AGM	Management	Appoint Amod Agrawal & Associates as statutory auditors for a period of three years and fix their remuneration	For	For	We are fine with the same.
28-Sep-17	Ahluwalia Contracts Limited	AGM	Management	Approve increase in remuneration of Bikramjit Ahluwalia, CMD, w.e.f 1 October 2016 till the remainder of his term (31 March 2018)	For	For	His revised remuneration aggregating ₹ 12.6 mn is comparable to industry peers and is commensurate with the size and performance of the company.
28-Sep-17	Ahluwalia Contracts Limited	AGM	Management	Approve increase in remuneration of Vinay Pal, Whole Time Director, w.e.f 1 October 2016 till the remainder of his term (13 August 2018)	For	For	His revised remuneration aggregating ₹ 5.9 mn is comparable to industry peers and is commensurate with the size and performance of the company.
28-Sep-17	Ahluwalia Contracts Limited	AGM	Management	Approve remuneration for Jitender, Navneet & Co as cost auditors for FY18	For	For	We are fine with the same.
28-Sep-17	Indraprastha Gas Limited	AGM	Management	Adoption of standalone and consolidated financial statements for the year ended 31 March 2017	For	For	Approved as part of routine business activities.
28-Sep-17	Indraprastha Gas Limited	AGM	Management	Confirm interim dividend of ₹ 3.5 per share and declare final dividend of ₹ 5.0 per equity share of ₹ 10 each	For	For	The aggregate dividend per share is ₹ 8.5. The total dividend outflow including dividend tax for FY17 is ₹ 1.4 bn. The dividend payout ratio for FY17 is 25.1%.
28-Sep-17	Indraprastha Gas Limited	AGM	Management	Fix remuneration of Walker Chandiok & Co LLP as statutory auditors to be appointed by the Comptroller and Auditor General of India for FY18	For	For	The Comptroller & Auditor General of India (C&AG) appoints the statutory auditors. As per Section 142 of the Companies Act, 2013, shareholder approval is required to authorize the board to fix the remuneration of statutory auditors at appropriate level. Walker Chandiok & Co LLP were paid ₹ 5.7 mn in FY17, which is reasonable: we expect audit fees in FY18 to be in same range.
28-Sep-17	Indraprastha Gas Limited	AGM	Shareholder	Appoint Ramesh Srinivasan (DIN: 07164250) as Non-Executive Non- Independent Director	For	For	Ramesh Srinivasan is the Chairperson of Indraprastha Gas Limited (IGL). He is Director (Marketing) in BPCL and was nominated by BPCL as a Director of IGL. He was appointed as an Additional Director from 14 January 2017. He is liable to retire by rotation and his appointment is in line with all statutory requirements.
28-Sep-17	Indraprastha Gas Limited	AGM	Shareholder	Appoint Manoj Jain (DIN: 07556033) as Non-Executive Non-Independent Director	For	For	Manoj Jain is Executive Director (Marketing-Gas) in GAIL (India) Limited (GAIL) and was nominated by GAIL as a Director of IGL. He was appointed as an Additional Director from 18 January 2017. He is liable to retire by rotation and his appointment is in line with all statutory requirements.
28-Sep-17	Indraprastha Gas Limited	AGM	Shareholder	Appoint Ms. Varsha Joshi (DIN: 07056514) as Non-Executive Non-Independent Director	For	For	Ms. Varsha Joshi is Secretary Power and Secretary Transport with the Government of NCT Delhi and was nominated by Government of NCT of Delhi as a Director of IGL. He was appointed as an Additional Director from 1 June 2017. He is liable to retire by rotation and his appointment is in line with all statutory requirements.
28-Sep-17	Indraprastha Gas Limited	AGM	Management	Approve remuneration of ₹ 225,000 for Chandra Wadhwa & Co as cost auditors for the financial year ending 31 March 2018		For	The total remuneration proposed is reasonable compared to the size and scale of the company's operations.
28-Sep-17	Indraprastha Gas Limited	AGM	Management	Ratify related party transactions of ₹ 7.97 bn with GAIL (India) Limited in FY17	For	For	IGL purchased APM gas worth ₹ 7.97 bn for NCT of Delhi in FY17 from GAIL (under a contract), at a price determined by Government of India. The purchases under this contract exceeded 10% of the annual turnover of the Company as per the FY17 audited financial statements. The transactions were in the ordinary course of business.
28-Sep-17	Indraprastha Gas Limited	AGM	Management	Ratify related party transactions of ₹ 4.99 bn with GAIL (India) Limited in FY17		For	IGL purchased PMT gas worth ₹ 4.99 bn for NCT of Delhi in FY17 from GAIL (under a contract), at a price determined by Government of India. The purchases under this contract exceeded 10% of the annual turnover of the Company as per the FY17 audited financial statements. The transactions were in the ordinary course of business.
28-Sep-17	Indraprastha Gas Limited	AGM	Management	To approve sub-division of equity share of ₹ 10 each into 5 equity shares of ₹ 2 each	For	For	IGL seeks shareholders' approval to sub-divide equity share of ₹ 10 each into 5 equity shares of ₹ 2 each. The board has proposed the sub-division of 140 mn equity shares of ₹ 10 each into 700 mn equity shares of ₹ 2 each. The proposed subdivision is expected to improve the liquidity of the company's shares in the stock market.
28-Sep-17	Indraprastha Gas Limited	AGM	Management	Amendment in capital clause V of the Memorandum of Association to reflect the sub-division of equity share capital		For	The board has proposed to make appropriate alterations in the Memorandum of Association of the company to reflect the sub-division of equity share capital.
28-Sep-17	Indraprastha Gas Limited	AGM	Management	Amendment in Article 3 of the Articles of Association to reflect the sub-division of equity share capital	For	For	The board has proposed to make appropriate alterations in the Articles of Association of the company to reflect the sub-division of equity share capital.

Meeting Date	Company Name	Type of meetings (AGM/EGM)	Proposal by Management or Shareholder	Proposal's description	Investee company's Management Recommendation	Vote (For/ Against/ Abstain)	Reason supporting the vote decision
28-Sep-17	Technocraft Industries (India) Limited	AGM	Management	Adoption of financial statements (consolidated and standalone) for the year ended 31 March 2017	For	For	Approved as a part of routine business activity.
28-Sep-17	Technocraft Industries (India) Limited	AGM	Management	Reappoint Sharad Kumar Saraf (DIN 00035843) as Director liable to retire by rotation	For	For	Sharad Kumar Saraf is Chairman & Managing Director of Technocraft Industries (India) Ltd. (TIIL). His reappointment is in line with all statutory requirements.
28-Sep-17	Technocraft Industries (India) Limited	AGM	Management	Reappoint Sudarshan Kumar Saraf (DIN 00035799) as Director liable to retire by rotation	For	For	Sudarshan Kumar Saraf is Co-Chairman & Managing Director of the company. His reappointment is in line with all statutory requirements.
28-Sep-17	Technocraft Industries (India) Limited	AGM	Management	Appoint Khandelwal Prakash Murari Bhandari & Co., as statutory auditors for five years	For	For	The company proposes to appoint Khandelwal Prakash Murari Bhandari & Co. As statutory auditors for five years with an annual ratification. The appointment is in line with the provisions of Section 139 of the Companies Act 2013. As a best practice, the company must provide a brief profile of the audit firm, its partners and their relevant experience at the time of appointment.
28-Sep-17	Technocraft Industries (India) Limited	AGM	Management	Ratify remuneration to NKJ & Associates, Cost Accountants, for FY18	For	For	Payment to cost auditors for FY17 aggregates ₹ 75,000 mn (excluding service tax and reimbursement of out-of-pocket expenses) which is commensurate to the size of the company.
28-Sep-17	Technocraft Industries (India) Limited	AGM	Management	Approve related party transactions with AAIT/Technocraft Scaffold Distribution LLC FZE, a step-down subsidiary for an amount upto ₹ 1.5 bn	For	For	AAIT/Technocraft Scaffold Distribution LLC FZE (AAIT) is an 85% subsidiary of TIIL's wholly owned subsidiary Technocraft International, UK, based out of the USA. AAIT is a distribution company for sale of scaffoldings outside India. TIIL plans to sell scaffoldings to AAIT for onward sales outside India upto an amount of ₹ 1.5 bn for FY18. In FY16 sales to AAIT were ₹ 239.5 mn and in FY17 ₹ 92.8 mn. TIIL confirms that the transactions are in the ordinary course of business and at an arm's length basis.
28-Sep-17	Technocraft Industries (India) Limited	AGM	Management	Reappoint Sharad Kumar Saraf as Managing Director from 5 September 2017 for a period of five years	For	For	Sharad Kumar Saraf was paid a remuneration of ₹ 14.6 mn in FY17 unchanged from that paid in FY16. The ratio of his remuneration to median remuneration is 60.7x. His proposed remuneration (which includes commission at 1% of net profits and a bonus element – not disclosed) can go upto ₹ 25.0 mn (our estimates based on past remuneration). While the details of basic salary, other perquisites and HRA have been provided, those for bonus and retirals are not available. We expect companies to provide an absolute cap on remuneration received by executive directors and for TIIL to remain judicious in its remuneration payouts, as in the past.
28-Sep-17	Power Mech Projects Limited	AGM	Management	Adoption of financial statements for the year ended 31 March 2017	For	For	Approved as regular business activity.
28-Sep-17	Power Mech Projects Limited		Management	Declare final dividend of ₹ 1.0 per equity share (face value ₹ 10.0) for FY17	For	For	We are fine with the dividend payout.
28-Sep-17	Power Mech Projects Limited	AGM	Management	Reappoint Mrs. S Lakshmi (DIN: 00068991) as a Non-Executive Non- Independent Director	For	For	We are fine with her reappointment.
28-Sep-17	Power Mech Projects Limited	AGM	Management	Ratify appointment of Brahmayya & Co. as statutory auditors for FY18 and fix their remuneration	For	For	Brahmayya & Co. Have been auditors for the past eight years. The ratification of their appointment is in line with our Voting Guidelines on Auditor (Re) appointments and with the requirements of Section 139 of the Companies Act 2013.
28-Sep-17	Power Mech Projects Limited	AGM	Management	Appoint N Bhupesh Chowdary (DIN: 06750590) as a Director	For	For	His appointment meets all statutory requirements.
28-Sep-17	Power Mech Projects Limited	AGM	Management	Appoint N Bhupesh Chowdary (DIN: 06750590) as an Executive Director for five years, w.e.f. 13 August 2017	For	For	We are fine with his appointment and remuneration.
29-Sep-17	Indiabulls Real Estate Limited	AGM	Management	Adoption of standalone and consolidated financial statements for the year ended 31 March 2017	For	Abstain	Passive, non-directional holding as part of arbitrage exposure.
29-Sep-17	Indiabulls Real Estate Limited	AGM	Management	To reappoint Gurbans Singh (DIN 06667127) as Executive Director designated as Joint Managing Director	For	Abstain	Passive, non-directional holding as part of arbitrage exposure.
29-Sep-17	Indiabulls Real Estate Limited	AGM	Management	To reappoint Vishal Damani (DIN 0038082) as an Executive Director designated as Joint Managing Director	For	Abstain	Passive, non-directional holding as part of arbitrage exposure.
29-Sep-17	Indiabulls Real Estate Limited	AGM	Management	To ratify Walker Chandiok & Co. LLP as statutory auditors for FY17	For	Abstain	Passive, non-directional holding as part of arbitrage exposure.
29-Sep-17	Indiabulls Real Estate Limited		Management	To issue Non-Convertible Debentures (NCD) and other hybrid instruments aggregating on private placement basis upto ₹ 75 bn	For		Passive, non-directional holding as part of arbitrage exposure.
29-Sep-17	Indiabulls Real Estate Limited		Management	To consider and if thought fit to pass the following resolution as a Special Resolution, for amendment in the Articles of Association of the Company			Passive, non-directional holding as part of arbitrage exposure.
29-Sep-17	Gujarat Narmada Valley Fertilizers & Chemicals Limited	AGM	Management	Adoption of standalone and consolidated financial statements for the year ended 31 March 2017	For	For	Approved as a part of routine business activity.

Meeting Date	Company Name	Type of meetings (AGM/EGM)	Proposal by Management or Shareholder	Proposal's description	Investee company's Management Recommendation	Vote (For/ Against/ Abstain)	Reason supporting the vote decision
29-Sep-17	Gujarat Narmada Valley Fertilizers & Chemicals Limited	AGM	Management	Approve final dividend of ₹ 5 per equity share of ₹ 10 each	For	For	The total outflow on account of dividend is ₹ 940 mn. The dividend payout ratio is 18% v/s 6% in the previous year.
29-Sep-17	Gujarat Narmada Valley Fertilizers & Chemicals Limited	AGM	Management	Reappoint Ms. Mamta Verma as Non- Executive Non-Independent Director	For	For	Mamta Verma (DIN: 01854315) is Industries Commissioner, Government of Gujarat. She has attended three out of five board meetings held during the year and 43% of the board meetings held in FY16 after her appointment in October 2015. We expect directors to take their responsibilities seriously and attend at least 75% of the board meetings over three-year period.
29-Sep-17	Gujarat Narmada Valley Fertilizers & Chemicals Limited	AGM	Management	Ratify SRBC & Co. LLP as statutory auditors and fix their remuneration for FY18	For	For	SRBC & Co. LLP was appointed as the statutory auditors for five years at the 2016 AGM. The ratification is in line with all statutory requirements.
29-Sep-17	Gujarat Narmada Valley Fertilizers & Chemicals Limited	AGM	Shareholder	Appoint Anil Mukim as Non-Executive Non-Independent Director, liable to retire by rotation	For	For	Anil Mukim (DIN: 02842064) is the Additional ChieOf Secretary, Finance Department, Government of Gujarat. His appointment is in line with all statutory requirements.
29-Sep-17	Gujarat Narmada Valley Fertilizers & Chemicals Limited	AGM	Management	Reappoint CS Mani as Independent Director for three years beginning 30 September 2017	For	For	CS Mani (DIN: 00031968) is a retired Senior Technical Executive. His reappointment is in line with all statutory requirements.
29-Sep-17	Gujarat Narmada Valley Fertilizers & Chemicals Limited	AGM	Management	Reappoint Prof. Arvind Sahay as Independent Director for three years beginning 30 September 2017		Against	Prof. Arvind Sahay (DIN: 03218334) is professor of Marketing and International Business at Indian Institute of Management (IIM), Ahmedabad. He attended three out of five board meetings held during the year and 50% of the board meetings held in the past three years. We expect directors to take their responsibilities seriously and attend all board meetings.
29-Sep-17	Gujarat Narmada Valley Fertilizers & Chemicals Limited	AGM	Management	Approve remuneration of ₹ 380,000 payable to Dalwadi & Associates as cost auditor for FY18	For	For	The total remuneration proposed to be paid to the cost auditors is reasonable compared to the size and scale of operations.
29-Sep-17	PNC Infratech Limited	AGM	Management	Adoption of financial statements for the year ended 31 March 2017		For	Approved as regular business activity.
29-Sep-17	PNC Infratech Limited	AGM	Management	Approve final dividend of ₹ 0.5 per share of face value ₹ 2.0 each	For	For	We are fine with the dividend payout.
29-Sep-17	PNC Infratech Limited	AGM	Management	Reappoint Naveen Kumar Jain as a Director	For	For	Naveen Kumar Jain is a promoter executive director. He retires by rotation and his reappointment is in line with the statutory requirements.
29-Sep-17	PNC Infratech Limited	AGM	Management	Reappoint Anil Kumar Rao as a Director	For	For	Anil Kumar Rao is an executive director. He retires by rotation and his reappointment is in line with the statutory requirements.
29-Sep-17	PNC Infratech Limited	AGM	Management	Reappoint S.S. Kothari Mehta & Co as statutory auditors for four years and fix their remuneration	For	For	We are fine with the reappointment and remuneration.
29-Sep-17	PNC Infratech Limited	AGM	Management	Approve remuneration of ₹ 0.04 mn for R K G & Associates as cost auditors for FY18	For	For	The remuneration to be paid to the cost auditor is reasonable compared to the size and scale of the company's operations.
29-Sep-17	PNC Infratech Limited	AGM	Management	Reappoint Naveen Kumar Jain as Whole Time Director for a period of five years w.e.f 1 October 2017 and fix his remuneration		For	We are fine with the same.
29-Sep-17	PNC Infratech Limited	AGM	Management	Approve increase in remuneration of Anil Kumar Rao, Whole Time Director, w.e.f 1 January 2017 till the remainder of his term (30 September 2021)	For	For	We are fine with the same.
29-Sep-17	PNC Infratech Limited	AGM	Management	Ratify special incentive of ₹ 12.4 mn for Anil Kumar Rao, Whole Time Director for FY17	For	For	We are fine with the same.
29-Sep-17	PNC Infratech Limited	AGM	Management	Approve increase in borrowing limit to ₹ 50 bn from ₹ 40 bn	For	For	The limit enhancement relates largely to an increase in non-fund based limits as the company needs to provide bank guarantees to bid for projects, and for project execution.
29-Sep-17	PNC Infratech Limited	AGM	Management	Create charges/mortgages on the company's assets	For	For	Secured loans generally have easier repayment terms, less restrictive covenants, and lower interest rates.
29-Sep-17	Eris Lifesciences Limited	AGM	Management	Adoption of standalone financial statements for the year ended 31 March 2017	For	For	Regular business activity.
29-Sep-17	Eris Lifesciences Limited	AGM	Management	Reappoint Himanshu Jayantbhai Shah (DIN: 01301025) as Director retiring by rotation		For	His reappointment is in line with all the statutory requirements.
29-Sep-17	Eris Lifesciences Limited	AGM	Management	Ratify Deloitte Haskins & Sells LLP as statutory auditors for FY18 and fix their remuneration		For	Deloitte Haskins & Sells LLP have been auditing the company's financial statements since August 2016. The ratification is in line with our Voting Guidelines on Auditor (Re)Appointments and with the requirements of Section 139 of the Companies Act 2013.
29-Sep-17	Eris Lifesciences Limited	AGM	Management	Approve remuneration terms of Amit Indubhushan Bakshi (DIN: 01250925) as Chairperson and Managing Director beginning 1 April 2017	For	For	Amit Indubhushan Bakshi, 42, is promoter director and was reappointed as Chairperson and Managing Director in 2016, for a period of five years. His term expires on 31 March 2021. The company proposes to revise his remuneration with effect from 1 April 2017. He will be paid ₹ 20 mn in FY18 and his remuneration for subsequent years will be decided by the board. His remuneration in the past has been in line with peers and commensurate with the size and performance of the company. We expect the company to remain judicious in its remuneration payouts to directors and align the increase in remuneration with the median employee remuneration increase.

Meeting Date	Company Name	Type of meetings (AGM/EGM)	Proposal by Management or Shareholder	Proposal's description	Investee company's Management Recommendation	vote (For/ Against/ Abstain)	Reason supporting the vote decision
29-Sep-17	Eris Lifesciences Limited	AGM	Management	Approve remuneration terms of Himanshu Jayantbhai Shah (DIN:01301025) as Whole-time Director beginning 1 April 2017	For	For	Himanshu Jayantbhai Shah, 41, is promoter director and was reappointed in 2016, for a period of five years. His term expires on 31 March 2021. He will be paid ~₹ 10 mm in FY18 and his remuneration for subsequent years will be decided by the board. His remuneration in the past has been in line with peers and commensurate with the size and performance of the company. We expect the company to remain judicious in its remuneration payouts to directors and align the increase in remuneration with the median employee remuneration increase.
29-Sep-17	Eris Lifesciences Limited	AGM	Management	Approve remuneration terms of Inderjeet Singh Negi (DIN:01255388) as Whole- time Director beginning 1 April 2017	For	For	Inderjeet Singh Negi, 45, is promoter director and was reappointed for a period of five years. His term expires on 31 March 2021. He will be paid ~Rs. 10 mn in FY18 and his remuneration for subsequent years will be decided by the board. His remuneration in the past has been in line with peers and commensurate with the size and performance of the company. We expect the company to remain judicious in its remuneration payouts to directors and align the increase in remuneration with the median employee remuneration increase.
29-Sep-17	Eris Lifesciences Limited	AGM	Management	Ratify remuneration of ₹ 75,000 payable to Kiran J. Mehta & Co. as cost auditors for FY18	For	For	The proposed remuneration to be paid to the cost auditor in FY18 is reasonable compared to the size and scale of operations.
29-Sep-17	Eris Lifesciences Limited	AGM	Management	Appoint Saurabh Jayantbhai Shah to a place of profit and fix his remuneration at an annual remuneration of ₹ 3.2 mn	For	For	Saurabh Jayantbhai Shah, 39, is brother of promoter director, Himanshu Jayantbhai Shah. He has been with the company since 2011 and has experience in Information Technology. The company proposes to appoint him to a place of profit as Assistant Manager, information Technology and pay him a remuneration of ₹ 3.2 mn, and an annual increment capped at 20%. While the company has not disclosed the term of appointment, his proposed remuneration is reasonable.
29-Sep-17	Eris Lifesciences Limited	AGM	Management	Ratify Eris Lifesciences Employee Stock Option Plan 2017 (ESOP 2017)	For	For	The ESOP 2017 was approved prior to the company's Initial Public Offering (IPO) and, as per regulatory requirements, needs to be ratified. The company has granted 0.4 mn options at an exercise price of ₹ 451- a discount to the issue price of ₹ 152. Based on the issue price of ₹ 603 per share and exercise price as above, the cost of ESOP 2017 is ₹ 59.5 mn. Assuming a grant period of five years, the company will expense ₹ 11.9 mn per annum (0.5% of PAT), which is within an acceptable level.
29-Sep-17	Eris Lifesciences Limited	AGM	Management	To charge fees from shareholders in advance for the dispatch of documents in the mode requested by them	For	Against	The company seeks shareholder's approval to charge fee in advance (estimated actual expenses) for delivery of a document requested by them through a particular mode. However, given the nature of the charge, this might become a deterrent for shareholders to seek information.
29-Sep-17	APL Apollo Tubes Limited	AGM	Management	Adoption of financial statements for the year ended 31 March 2017	For	For	Approved as a part of business activity.
29-Sep-17	APL Apollo Tubes Limited	AGM	Management	Declare final dividend of ₹ 12.0 per equity share (face value ₹ 10.0)	For	For	The total dividend outflow including dividend tax for FY17 is ₹ 340.7 mn. The dividend payout ratio is ~87%.
29-Sep-17	APL Apollo Tubes Limited	AGM	Management	Reappoint Romi Sehgal as Director	For	For	Romi Sehgal (DIN: 03320454), 58, is Director – Technical, APL Apollo Tubes Limited. He retires by rotation and his reappointment is in line with statutory requirements.
29-Sep-17	APL Apollo Tubes Limited	AGM	Management	Ratify Deloitte Haskins & Sells LLP as statutory auditors for one year and fix their remuneration	For	For	The company proposes to ratify Deloitte Haskins & Sells LLP as statutory auditors for one year – they have been statutory auditors since FY16. Their ratification is in line with the requirements of Section 139 of the Companies Act 2013.
29-Sep-17	APL Apollo Tubes Limited	AGM	Shareholder	Appoint Sharad Mahendra as Director	For	For	Sharad Mahendra (DIN: 02100401), 51, is Director – Sales and Marketing, APL Apollo Tubes Limited. He is liable to retire by rotation and his appointment is in line with statutory requirements.
29-Sep-17	APL Apollo Tubes Limited	AGM	Shareholder	Appoint Virendra Singh Jain as Independent Director for five years with effect from 28 January 2017	For	For	Virendra Singh Jain (DIN: 00253196), 70, is Former Chairperson, Steel Authority of India Limited. His appointment is in line with statutory requirements.
29-Sep-17	APL Apollo Tubes Limited	AGM	Management	Approve remuneration of ₹ 121,000 payable to R J Goel & Co as cost auditors for FY18	For	For	The total remuneration proposed to be paid to the cost auditors in FY18 is reasonable compared to the size and scale of operations.
29-Sep-17	APL Apollo Tubes Limited	AGM	Management	Reappoint Sanjay Gupta as Executive Chairperson for five years with effect from 1 April 2017 and fix his remuneration	For	For	Sanjay Gupta, 46, is part of the promoter family and Chairperson of APL Apollo Tubes Limited. The proposed terms are unchanged from the previous terms approved by shareholders in the FY16 AGM. His FY18 remuneration of 3 0.0 mn is in line with peers and commensurate with the size and complexity of the business.
29-Sep-17	APL Apollo Tubes Limited	AGM	Management	Reappoint Ashok Kumar Gupta as Managing Director for three years with effect from 1 May 2017 and fix his remuneration	For	For	Ashok Kumar Gupta, 61, is part of the promoter family and Managing Director of APL Apollo Tubes Limited. His FY18 remuneration of upto ₹ 12.0 mn is in line with peers and commensurate with the size and complexity of the business.
30-Sep-17	Ashoka Buildcon Limited	AGM	Management	Adoption of standalone and consolidated financial statements for the year ended 31 March 2017	For	For	Approved as regular business activity.
30-Sep-17	Ashoka Buildcon Limited	AGM	Management	Declare final dividend of ₹ 0.80 per share and approve interim dividend of ₹ 0.80 per share (Face Value: ₹ 5)	For	For	We are fine with the dividend payout.
30-Sep-17	Ashoka Buildcon Limited	AGM	Management	Reappoint Milapraj Bhansali (DIN: 00181897) as an Executive Director	For	For	Milapraj Bhansali is a Whole-Time Director. He retires by rotation and his re- appointment is in line with statutory requirements.

Meeting Date	Company Name	Type of meetings (AGM/EGM)	Proposal by Management or Shareholder	Proposal's description	Investee company's Management Recommendation	Vote (For/ Against/ Abstain)	Reason supporting the vote decision
30-Sep-17	Ashoka Buildcon Limited	AGM	Management	Appoint SRBC & Co. LLP as statutory auditors for a period of five years and to fix their remuneration		For	SRBC & Co. LLP' appointment as statutory auditors is in line with the requirements of Section 139 of the Companies Act 2013.
30-Sep-17	Ashoka Buildcon Limited	AGM	Management	Ratify remuneration of ₹ 515,000 (plus service tax and out of pocket expenses) for CY & Associates, as cost auditors for FY18		For	The total remuneration proposed to be paid to the cost auditors in FY18 is reasonable compared to the size and scale of the company's operations.
30-Sep-17	Ashoka Buildcon Limited	AGM	Management	Revise remuneration of Ashok Katariya (DIN:00112240) as Chairperson for one year from 1 April 2017		For	We are fine with the same.
30-Sep-17	Ashoka Buildcon Limited	AGM	Management	Revise remuneration of Satish Parakh (DIN:00112324) as MD for one year from 1 April 2017		For	We are fine with the same.
30-Sep-17	Ashoka Buildcon Limited	AGM	Management	Revise remuneration of Sanjay Londhe (DIN:00112604) as Executive Director for one year from 1 April 2017		For	We are fine with the same.
30-Sep-17	Ashoka Buildcon Limited	AGM	Management	Reappoint Milapraj Bhansali (DIN: 00181897) as an Executive Director for a period of five years from 1 April 2017 and fix his remuneration		For	We are fine with the same.
30-Sep-17	Ashoka Buildcon Limited	AGM	Management	Reclassify Sanjay Londhe and his relatives holding 0.25% of the paid-up capital from 'Promoter' to 'Public'		For	We are fine with the proposal.
30-Sep-17	Ashoka Buildcon Limited	AGM	Management	Approve continuation of employment of Sanjay Londhe as a Whole-Time Director after reclassification of his shareholding to Public Category		For	We support his continuation on board as an executive director.
30-Sep-17	Ashoka Buildcon Limited	AGM	Management	Reclassify Narendra Shakadwipi and his relatives holding 0.89% of the paid-up capital from 'Promoter' to 'Public		For	We are fine with the proposal.
30-Sep-17	Ashoka Buildcon Limited	AGM	Management	Issue securities up to ₹ 5.0 bn	For	For	The capital infusion will help fund acquisitions, expand and modernise existing facilities, repay existing debt, working capital requirements and general corporate purpose.
30-Sep-17	Ashoka Buildcon Limited	AGM	Management	Alteration of clauses related to the common seal in the Articles of Association (AoA)	For	For	The company proposes to alter the clauses related to the common seal in the AoA to facilitate administrative convenience for execution of documents towards its business matters. The alterations are administrative in nature. The new clauses have been provided in the notice. The articles allow the board to have custody of the common seal and the power to destroy/substitute it. The Seal will be affixed to a deed in the presence of an authorised person and such person will sign the same.
30-Sep-17	Ashoka Buildcon Limited	AGM	Management	To charge fees from shareholders in advance for the dispatch of documents in the mode requested by them		For	We are fine with the same.
30-Sep-17	Ashoka Buildcon Limited	AGM	Management	Enter into EPC contract with Ashoka Ranastalam Anandapuram Road Ltd. (ARARL), a step-down subsidiary, for a consideration of ₹ 11.7 bn		For	The transactions are integral to the operations of the company and will be conducted on an arm's length basis.
30-Sep-17	Ashoka Buildcon Limited	AGM	Management	Approve conversion of outstanding debt into equity to implement Strategic Debt Restructuring (SDR)		For	We are fine with the same.
30-Sep-17	8K Miles Software Services Limited	AGM	Management	Adoption of standalone and consolidated financial statements for the year ended 31 March 2017		For	Approved as a part of routine business activity.
30-Sep-17	8K Miles Software Services Limited	AGM	Management	Reappoint Lakshmanan Kannappan (DIN: 07141427) as Non-Executive Non- Independent Director	For	For	Lakshmanan Kannappan, 50, is an ex-employee: he was the Chief Operating Officer and Head of Cloud IAM business. He is liable to retire by rotation and his reappointment is in line with statutory requirements. He attended 87% of the board meetings held in FY17.
30-Sep-17	8K Miles Software Services Limited	AGM	Management	To declare final dividend of ₹ 1.0 per share of face value ₹ 5.0	For	For	The total dividend outflow including dividend tax for FY17 is ₹ 36.7 mn. The dividend payout ratio is 162.9%.
30-Sep-17	8K Miles Software Services Limited	AGM	Management	Appoint Deloitte Haskins & Sells LLP as statutory auditors for a period of five years and fix their remuneration		For	8K Miles Software Services Limited (8K Miles) proposes to change its statutory auditors and appoint Deloitte Haskins & Sells LLP as statutory auditors. The appointment is in line with the requirements of Section 139 of the Companies Act 2013.
30-Sep-17	8K Miles Software Services Limited	AGM	Management	Reappoint Venkatachari Suresh (DIN: 00365522) as Managing Director for five years from 4 September 2017		For	Venkatachari Suresh, 50, is the Promoter and has been associated with the company since its inception. His reappointment is in line with statutory requirements. He attended 87% of the board meetings held in FY17: Venkatachari Suresh does not receive any remuneration from the company – however, in October 2016, the company has leased (for nine-years) office space aggregating 12,610 square feet from him, for which he was given a deposit of ₹ 14 mn and rent for the year aggregating ₹ 7.68 mn.
30-Sep-17	8K Miles Software Services Limited	AGM	Shareholder	Appoint Ms. Sujatha Chandrasekaran (DIN: 07711308) as Non-Executive Non- Independent Director	For	For	Ms. Sujatha Chandrasekaran, 50, is Chief Information Officer of Kimberly- Clark Corporation. Her appointment is in line with statutory requirements. She was appointed as an Additional Director on 8 February 2017. She has been a Member of Strategic Advisory Board at 8K Miles since May 2016.

g Date	y Name	reetings EGM)	sal by ment or iolder	sal's ption	ompany's ement endation	Against/ ain)	pporting decision
Meeting Date	Company Name	Type of meetings (AGM/EGM)	Proposal by Management or Shareholder	Proposal's description	Investee company's Management Recommendation	Vote (For/ Against/ Abstain)	Reason supporting the vote decision
30-Sep-17	8K Miles Software Services Limited	AGM	Management	Approve related party transactions with 8K Miles Media Private Limited aggregating up to ₹ 50 mn in FY18	For	For	8K Miles Media Private Limited is company with common control, and is engaged in media businesses providing application-based radio predominantly for USA. Since, the quantum of transaction is small, we approve the same.
30-Sep-17	8K Miles Software Services Limited	AGM	Management	Issue securities of upto ₹ 5 bn	For	For	At current market prices, raising equity of ₹ 5 bn will result in an equity dilution of 29%. The company proposes to raise capital to invest in its subsidiaries, acquire companies, conduct businesses through subsidiaries and expand business promotion and development related expenses. While the dilution is high, all shareholders, including the promoters, will be diluted equally.
30-Sep-17	8K Miles Software Services Limited	AGM	Management	Approve 8K Miles Employees Stock Option Plan (8K Miles ESOP Scheme 2017) under which 0.5 mn stock options will be issued	For		face value and at vesting period of four years from the date of grant, the cost of the scheme will aggregate over 4.8% of profits. We do not encourage stock options at a discount to market price.
30-Sep-17	8K Miles Software Services Limited	AGM	Management	Approve grant of stock options to the employees of subsidiaries under 8K Miles ESOP Scheme 2017	For	Against	Our decision emanates from our decision on Resolution #9.
30-Sep-17	8K Miles Software Services Limited	AGM	Management	Reappoint R S Ramani (DIN: 03206751) as Whole-time Director for three years from 13 August 2016 and fix his remuneration	For	For	R S Ramani, 52, is the Chief Financial Officer. His reappointment is in line with the statutory requirements. The proposed remuneration of ₹ 4.7 mn is commensurate with the size and complexity of the business and in line with the peers. In FY17, the ratio of remuneration (₹ 1.9 mn) to median remuneration was 3.5x. He was re-appointed in FY16 AGM for five years from 13 August 2016 and his remuneration was fixed. However, the remuneration proposed to be paid to him was as per Schedule V of Companies Act, 2013 due to insufficiency of profits on standalone basis during FY16. Hence, the appointment and terms of remuneration must not exceed three years as per Schedule V of Companies Act, 2013.
7-Oct-17	Infosys Limited	Postal Ballot	Management	Approve buyback of up to 113 mn equity shares at ₹ 1150.0 per share through a tender offer, for an aggregate consideration of up to ₹ 130.0 bn	For	For	The buyback is at a 25% premium to current market price. The buyback will help return surplus funds to shareholders and will improve the return on equity and earnings per share of the company.
7-Oct-17	Infosys Limited	Postal Ballot	Management	Appoint D Sundaram as an Independent Director for a period of five years w.e.f 14 July 2017	For	For	D Sundaram is the Vice Chairperson and MD of TVS Capital Funds Ltd. His appointment is in line with the statutory requirements.
7-Oct-17	Infosys Limited	Postal Ballot	Management	Appoint Nandan Nilekani as a Director and Chairperson of the board	For	For	Nandan Nilekani is one of the founder promoters of Infosys and its former CEO. Nandan Nilekani enjoys the trust of all stakeholders, including the founder/promoter group.
7-Oct-17	Infosys Limited	Postal Ballot	Management	Appoint U. B. Pravin Rao as Managing Director and interim CEO for a period not exceeding five years w.e.f 18 August 2017	For	For	U. B. Pravin Rao is the current COO of Infosys. Following the resignation of Vishal Sikka as MD and CEO, the board nominated U. B. Pravin Rao to take charge as the MD and interim-CEO. He will not receive any additional compensation in his new role and his remuneration will continue to be governed by the terms approved by shareholders in March 2017. The appointment will facilitate the transition to the new leadership.
12-Oct-17	KNR Constructions Limited	Postal Ballot	Management	Shift the registered office from the National Capital Territory (NCT) of Delhi to the State of Telangana	For	For	The corporate office of KNR Constructions is in Hyderabad. The company believes shifting the registered office to Hyderabad, Telangana will allow it to run and administer day to day operations more efficiently, and result in cost effectiveness.
28-Oct-17	NIIT Technologies Limited	Court convened	Management	Merger of PIPL Business Advisors and Investment Private Limited (PIPL) and GSPL Advisory Services and Investment Private Limited (GSPL) with NIIT Technologies Limited (NIIT Tech)	For	For	PIPL and GSPL belong to NIIT Technologies' promoter group. Post the merger, the shareholding of PIPL and GSPL in NIIT Tech will be cancelled and equal number of shares (2.2 mn) will be issued to the shareholders of PIPL and GSPL. PIPL and GSPL will be dissolved, without winding up. The merger will simplify the promoter's shareholding structure and there would be no change in promoters' aggregate shareholding. Hence, there would be no dilution for minority shareholders. Further, there is no material financial implication on NIIT Technologies on account of the merger.
7-Nov-17	Kennametal India Limited	AGM	Management	Adoption of financial statements for the year ended 30 June 2017		For	Approved as a part of routine business activity.
7-Nov-17	Kennametal India Limited	AGM	Management	Reappoint David Lee (DIN: 07175442) as a Non-Executive Non-Independent Director	For	For	David Lee 46, is currently the Managing Director, Asia Pacific Region at Kennametal Inc. He joined Kennametal Inc. In 2007 as Regional Sales and Marketing Director. He attended 50% of board meetings in FY17. We recommend directors take their responsibilities seriously and attend all board meetings.
7-Nov-17	Kennametal India Limited	AGM	Management	Confirm interim dividend of ₹ 2.0 per equity share (face value ₹ 10.0) for FY17	For	For	The dividend for FY17 of ₹ 2.0 is same as paid in the previous two years. The total dividend outflow (including dividend tax for FY17) is ₹ 52.9 bn, while the dividend payout ratio is 23.9%.
7-Nov-17	Kennametal India Limited	AGM	Management	Appoint Walker Chandiok & Co LLP as statutory auditors for a period of five years and fix their remuneration	For	For	Walker Chandiok & Co LLP's appointment is in line with the requirements of Section 139 of the Companies Act 2013.
7-Nov-17	Kennametal India Limited	AGM	Shareholder	Appoint Alexander Broetz (DIN: 07568713) as a Non-Executive Non- Independent Director	For	For	Alexander Broetz, 44, is currently the VP of Kennametal Inc. And President of WIDIA. He has over 18 years of experience in Sales & Marketing and General Management. His appointment meets all statutory requirements.
7-Nov-17	Kennametal India Limited	AGM	Shareholder	Appoint Ms. Colleen Wood Cordova (DIN: 07568701) as a Non-Executive Non- Independent Director	For	For	Ms. Colleen Wood Cordova, 59, is currently the VP Global Heavy Industries & Industrial in Kennametal Inc. She has over 27 years of experience in Sales & Marketing and General Management. Her appointment meets all statutory requirements.

Meeting Date	Company Name	Type of meetings (AGM/EGM)	Proposal by Management or Shareholder	Proposal's description	Investee company's Management Recommendation	Vote (For/ Against/ Abstain)	Reason supporting the vote decision
7-Nov-17	Kennametal India Limited	AGM	Management	Approve remuneration of ₹ 0.02 mn for KS Kamalakara & Co. as cost auditors for FY18	For	For	The total remuneration proposed is reasonable compared to the size and scale of the company's operations.
7-Nov-17	Kennametal India Limited	AGM	Management	Alter the Memorandum of Association (MoA) to conform with provision of Companies Act, 2013	For	For	Kennametal proposes to alter its MoA to comply with the Companies Act 2013. The changes in the MoA are not prejudicial to the interest of minority shareholders.
7-Nov-17	Kennametal India Limited	AGM	Management	Alter the Articles of Association (AOA) to conform with provision of Companies Act, 2013	For	For	Kennametal proposes to alter its AoA to comply with the Companies Act 2013. The changes in the AoA are not prejudicial to the interest of minority shareholders.
7-Nov-17	Kennametal India Limited	AGM	Management	Reappoint Bhagya Chandra Rao (DIN: 00211127) as the Managing Director for three years, w.e.f. 17 September 2017	For	For	Bhagya Chandra Rao, 61, has been associated with the company for the past 24 years. He was appointed as the Managing Director for five years in September 2012. His estimated remuneration at around ₹ 18.0 mn for FY18 is comparable to peers, and commensurate with the size and complexity of the business.
7-Nov-17	Kennametal India Limited	AGM	Management	To approve material related party transactions with Kennametal Inc., USA upto ₹ 1.04 bn for FY18 onwards till FY20, with a 20% increase in each subsequent year	For	For	Kennametal Inc, USA is the ultimate holding company of Kennametal India Ltd. In FY17, the value of related party transactions with Kennametal Inc. , USA was ₹ 779.4 mn (11.9% of FY17 revenues). The transactions are in the ordinary course of business and will be priced on an arms-length basis.
7-Nov-17	Kennametal India Limited	AGM	Management	To approve material related party transactions with Kennametal Europe GmbH upto ₹ 2.55 bn for FY18 onwards till FY20, with a 20% increase in each subsequent year	For	For	Kennametal Europe GmbH, Switzerland is an intermediate holding company of Kennametal India Ltd. In FY17, the value of related party transactions with Kennametal Europe GmbH was ₹ 2.1 bn (31.9% of FY17 revenues). The transactions are in the ordinary course of business and will be priced on an arms-length basis.
1-Nov-17	Edelweiss Financial Services Limited	Postal Ballot	Management	Issue of securities upto an amount of ₹ 20.0 bn	For	For	At current market price of ₹ 272.3, the company will issue of 73.5 mn equity shares to raise ₹ 20.0 bn. There will be a 7.9% dilution on the expanded capital base, which is relatively low. The proceeds will be used to further growth and for general corporate purposes.
1-Nov-17	Edelweiss Financial Services Limited	Postal Ballot	Management	Increase the Foreign Portfolio Investors (FPIs) and Foreign Institutional Investors (FIIs) equity holding limits to 49% from 40%	For	For	The FII & FPI holding limit as on 22 September 2017 is 26.2%. Increasing the FII / FPI limit will enable the issue as proposed in Resolution #1 above to or any investments in the company's equity by FII / FPIs in the future.
6-Nov-17	Jindal Steel & Power Limited	Postal Ballot	Management	Preferential issuance of warrants to Opelina Finance and Investment Limited (a promoter group entity) to raise ₹ 7.9bn	For	Abstain	Passive, non-directional holding as part of arbitrage exposure.
6-Nov-17	Jindal Steel & Power Limited	Postal Ballot	Management	Preferential allotment of 1.42mn equity shares to Nalwa Steel & Power Limited	For	Abstain	Passive, non-directional holding as part of arbitrage exposure.
11-Nov-17		AGM	Management	Adoption of financial statements for the year ended 31 March 2017	For	For	Approved as a part of routine business activity.
11-Nov-17		AGM	Management	Reappoint Dr. Supriya Rai as Non- Executive Non-Independent Director	For	For	Dr. Supriya Rai (DIN: 01756994), 55, is part of the promoter family and a dentist by profession. She is liable to retire by rotation and her appointment is in line with statutory requirements.
11-Nov-17	Suprajit Engineering Limited	AGM	Management	Ratify interim dividend of ₹ 0.5 per equity share and declare final dividend of ₹ 0.6 per equity share (face value ₹ 1.0)	For	For	The total dividend outflow including dividend tax for FY17 is ₹ 0.2 bn. The dividend payout ratio is ~21%.
11-Nov-17	Suprajit Engineering Limited	AGM	Management	Appoint S R Batliboi & Associates LLP as statutory auditors for five years and fix their remuneration	For	For	The company proposes to appoint S R Batliboi & Associates LLP as statutory auditors for five years – they will replace Varma & Varma as statutory auditors. Their appointment is in line with the requirements of Section 139 of the Companies Act 2013.
11-Nov-17	Suprajit Engineering Limited	AGM	Management	Appoint Mohan S Nagamangala as Whole-time Director for five years with effect from 13 February 2017 and fix his remuneration	For	For	Mohan S Nagamangala, 55, is a graduate in Mechanical Engineering, a member of the Institute of Cost and Works Accountants and holds a Diploma in Management. He was the CEO of Phoenix Lamps Limited, which was merged with the company in FY17. His estimated FY18 remuneration of ₹ 9.6 mn excluding performance commission is in line with peers and commensurate with the size and complexity of the business. The performance commission has not been specified and is left to the discretion of the nomination and remuneration committee. Notwithstanding, the company has been judicious in paying its Executive Directors in the past. We recommend that companies cap the absolute commission payable to directors.
11-Nov-17	Suprajit Engineering Limited	AGM	Management	Approve remuneration of ₹ 85,000 payable to G N V & Associates as cost auditors for FY18	For	For	The total remuneration proposed to be paid to the cost auditors in FY18 is reasonable compared to the size and scale of operations.
11-Nov-17	Suprajit Engineering Limited	AGM	Management	Approve Suprajit Engineering Limited Stock Appreciation Rights Plan 2017 (ESAR 2017)	For	For	The company seeks shareholder approval to introduce ESAR 2017. Under this scheme, the number of ESARs available for grant will be exercisable into maximum of ~1.4 mn equity shares. These ESARs will vest between one year and four years from the date of grant. The exercise period will be upto five years from the date of vesting. The ESAR price will be the prevailing market price of the shares as on the date of grant which will have a negligible cost impact. ESARs entitle employees to receive appreciation in the value of shares of the company (difference between the ESAR Price and the Market Price of the shares on the exercise date) where such appreciation is settled by way of shares of the company.

Meeting Date	Company Name	Type of meetings (AGM/EGM)	Proposal by Management or Shareholder	Proposal's description	Investee company's Management Recommendation	Vote (For/ Against/ Abstain)	Reason supporting the vote decision
11-Nov-17	Suprajit Engineering Limited	AGM	Management	Approve the grant of Stock Appreciate Rights to the employees of subsidiaries under ESAR 2017	For	For	Through a separate resolution, the company is seeking approval to grant SARs to the employees of its subsidiaries.
15-Nov-17	Manappuram Finance Limited	Postal Ballot	Management	Approval for amendment to Articles of Association	For	For	SEBI circular CIR/IMD/DF-1/67/2017 allows corporates a maximum of 17 ISINs maturing in any financial year. If fresh issuances maturing in a financial year need to be made in excess of the 17 ISINs permitted in that year then prior issue(s) under one or more of the existing ISINs need to be consolidated and reissued. However, to carry out such consolidation and re-issuance of debt securities, SEBI's (ICDR) Regulations requires an enabling provision in the AoA. The company also proposes to align its Articles of Association with the provisions of the Companies Act 2013. The draft AoA is available on the website of the Company.
15-Nov-17	Manappuram Finance Limited	Postal Ballot	Management	Approve annual increment upto 15% p.a. in remuneration payable to Dr. Sumitha Nandan, Senior Vice President, holding office or place of profit	For	For	Dr. Sumitha Nandan Jayasankar (38), daughter of MD & CEO V. P. Nandakumar, is currently the CEO of the Online Gold Loan initiative of Manappuram and Executive Assistant to the MD & CEO. She was appointed as Senior Vice President on 03 Feb 2015. She was paid a remuneration of ₹7.0 mn in FY17. Manappuram proposes an annual increment of 15%. The exact increase will be based on the recommendations of the Nomination, Compensation and Corporate Governance Committee to the Board. We expect the company to be judicious in its payouts as in the past and expect annual increments to be in line with increase in median employee remuneration.
15-Nov-17	Manappuram Finance Limited	Postal Ballot	Management	Increase salary upto a maximum of ₹ 4.9 mn of Sooraj Nandan, Senior Vice President, holding office or place of profit, with an annual increment upto 15% p.a. every year	For	For	Sooraj Nandan (36) is the son of V. P. Nandakumar. He holds an Honours Degree in Business Studies and is a post-graduate in Risk Management from University of East London and a Diploma in Business Computing from Robert Gorden University, Aberdeen, UK. He was appointed as Senior Vice President – Strategies on 07 Feb 2014. He was paid a remuneration of ₹ 4.1 mn in FY17. The company proposes an increment in his remuneration to a maximum of ₹ 4.9 mn with an annual increment of 15%. The exact increase will be based on the recommendations of the Nomination, Compensation and Corporate Governance Committee to the Board. We expect the company to be judicious in its payouts as in the past and expect annual increments to be in line with increase in median employee remuneration.
16-Nov-17	Procter & Gamble Hygiene And Health Care Limited	AGM	Management	Adoption of financial statements for the year ended 30 June 2017	For	For	Approved as part of routine business activities.
16-Nov-17	Procter & Gamble Hygiene And Health Care Limited	AGM	Management	Confirm interim dividend of ₹ 362.0 per equity share of face value ₹ 10.0 each and declare final dividend of ₹ 27.0 per equity share	For	For	The total dividend for FY17 is ₹ 389.0 per share (₹ 36.0 per share in FY16). The total dividend outflow (including dividend tax for FY17) is ₹ 15.2 bn, while the dividend payout ratio is 353.5%.
16-Nov-17	Procter & Gamble Hygiene And Health Care Limited	AGM	Management	Reappoint Karthik Natarajan as Non- Executive Non-Independent Director	For	For	Karthik Natarajan (DIN 06685891) is Director, Finance and Accounting – India, Middle East and Africa. He has been on the company's board since 2014. His reappointment is in line with all the statutory requirements.
16-Nov-17	Procter & Gamble Hygiene And Health Care Limited	AGM	Management	Reappoint Pramod Agarwal as Non- Executive Non-Independent Director	For	For	Pramod Agarwal (DIN 00066989) is Former CFO/ Vice President Finance and Account – Global Hair Care and Color. He has been on the company's board since 2012. His reappointment is in line with all the statutory requirements.
16-Nov-17	Procter & Gamble Hygiene And Health Care Limited	AGM	Management	Appoint Kalyaniwalla & Mistry LLP as statutory auditors for five years and fix their remuneration	For	For	Kalyaniwalla & Mistry LLP are replacing Deloitte Haskins & Sells as the statutory auditors. Their appointment complies with Section 139 of the Companies Act 2013.
16-Nov-17	Procter & Gamble Hygiene And Health Care Limited	AGM	Management	Ratify the remuneration of ₹ 700,000 payable to Ashwin Solanki & Associates, cost auditor for FY18	For	For	The remuneration of ₹ 700,000 proposed to be paid to the cost auditor in FY18 is reasonable compared to the size and scale of operations.
20-Nov-17	India Grid Trust	EGM	Management	Approve acquisition of RAPP Transmission Company Limited (RTCL), Purulia & Kharagpur Transmission Company Limited (PKTCL) and Maheshwaram Transmission Limited (MTL) from wholly owned subsidiaries of Sterlite Power Grid Ventures Limited for ₹ 14.9 bn		For	India Grid Trust has exercised its 'Right of First Offer' to acquire three Special Purpose Vehicles (SPVs) from the wholly owned subsidiaries of Sterlite Power Grid Ventures Limited on 5% discount to the enterprise value assigned by an Independent valuer. The three special purpose vehicles, generates revenues on a long-term transmission service agreement and operates under point of connection mechanism. This facilitates a stable and certain cash flow stream to India Grid. The acquisition will increase India Grid's annualised DPU (cash paid to the unitholders in the form of interest/ capital repayment /dividend) from ₹ 11 per unit to ₹ 11.44 per unit. The proposed acquisition is earnings accretive and will enhance the life of India Grid's asset portfolio.
20-Nov-17	India Grid Trust	EGM	Management	Approve borrowing limit upto 49% of assets and provide charge on assets		For	India Grid proposes a debt funded acquisition of the three SPVs resulting in an increase in its debt to asset ratio to ~49%. The credit quality of the assets proposed to be acquired is same as its existing portfolio. India Grid's debt programmes are rated IND AAA/Stable, which denotes highest degree of safety regarding timely servicing of financial obligations. These instruments carry low credit risk.
22-Nov-17	Geojit Financial Services Limited	Postal Ballot	Management	Alter objects clause of the Memorandum of Association to include broking services in the commodities segment	For	For	The change will expand the company's scope of activities.

Meeting Date	Company Name	Type of meetings (AGM/EGM)	Proposal by Management or Shareholder	Proposal's description	Investee company's Management Recommendation	vote (For/ Against/ Abstain)	Reason supporting the vote decision
22-Nov-17	Geojit Financial Services Limited	Postal Ballot	Management	Approve increase in authorised capital and consequent amendment to the capital clause of the Memorandum of Association	For	For	The present authorized share capital of the company is ₹ 250.0 mn divided into 250,000,000 equity shares of ₹ 1 each. The current paid-up share capital is ₹ 237,170,638. The balance unsubscribed authorised capital is not sufficient to introduce the ESOS 2017 proposed in Resolution #3. The company hence proposes to increase the authorized share capital to ₹ 300.0 mn divided into 300,000,000 equity shares of ₹ 1 each.
22-Nov-17	Geojit Financial Services Limited	Postal Ballot	Management	Approve Employee Stock Option Scheme - ESOS 2017 to issue upto 4.7 mn stock options to employees of the company	For	For	The proposed ESOP scheme, when fully utilized, will lead to a dilution of 1.95% for shareholders. Given that the exercise price is fixed at the market price as on date of grant, the scheme aligns the interest of the investors and the employees. Further cost implications from the scheme will be minimal.
22-Nov-17	Geojit Financial Services Limited	Postal Ballot	Management	Approve extension of ESOS 2017 to employees of subsidiary companies	For	For	Refer resolution no. 3. Granting ESOPs to employees of subsidiary /holding companies requires separate shareholder approval.
27-Nov-17	Dewan Housing	Postal Ballot	Management	Appoint Harshil Mehta (DIN: 03038428) as director liable to retire by rotation	For	Abstain	Passive, non-directional holding as part of arbitrage exposure.
27-Nov-17	Dewan Housing	Postal Ballot	Management	Appoint Harshil Mehta as Joint Managing Director and Chief Executive Officer and to fix his remuneration	For	Abstain	Passive, non-directional holding as part of arbitrage exposure.
27-Nov-17	Dewan Housing Finance Corporation Limited	Postal Ballot	Management	Approve revision in the terms of appointment and remuneration of Chairman and Managing Director, Kapil Wadhawan (DIN: 00028528)	For	Abstain	Passive, non-directional holding as part of arbitrage exposure.
27-Nov-17	Dewan Housing Finance Corporation Limited	Postal Ballot	Management	Approve alteration in the Articles of Association	For	Abstain	Passive, non-directional holding as part of arbitrage exposure.
27-Nov-17	Dewan Housing Finance Corporation Limited	Postal Ballot	Management	Approval to keep the register and index of members and debenture holders along with the copies of annual return at a place other than the registered office of the company	For	Abstain	Passive, non-directional holding as part of arbitrage exposure.
27-Nov-17	SpiceJet Limited	AGM	Management	Adoption of financial statements for the year ended 31 March 2017	For	For	Approved as part of routine business activities.
27-Nov-17	SpiceJet Limited	AGM	Management	Reappoint Ms. Shiwani Singh as Non- Executive Non-Independent Director	For	For	Ms. Shiwani Singh (DIN: 05229788), 46, is part of the promoter family. She retires by rotation and her reappointment is in line with statutory requirements.
27-Nov-17	SpiceJet Limited	AGM	Management	Ratify S R Batiliboi & Associates LLP as statutory auditors for one year and fix their remuneration	For	For	The company proposes to ratify S R Batliboi & Associates LP as statutory auditors for one year – they were appointed in the 2016 AGM. Their ratification is in line with the requirements of Section 139 of the Companies Act 2013.
27-Nov-17	SpiceJet Limited	AGM	Management	Approve SpiceJet Employees Stock Option Scheme 2017 (SpiceJet ESOS - 2017) under which 10 mn stock options will be issued at face value	For		We do not favour stock options issued at a deep discount to market price.
27-Nov-17	SpiceJet Limited	AGM	Management	Approve SpiceJet ESOS - 2017 scheme for employees of subsidiaries	For	Against	Through a separate resolution, the company proposes to extend the ESOP 2017 scheme to employees of the subsidiaries and holding company. Our view on this resolution is linked to our opinion on resolution #4.
29-Nov-17	Mahindra & Mahindra Financial Services Limited	EGM	Management	Issue of 24.0 mn equity shares through Qualified Institutions Placement	For	For	At current market prices, MMFSL will raise ~ ₹ 9.9 bn, which will dilute existing shareholders by 4.1%. The funds infused are needed by the company to further future growth plans while maintaining its capital adequacy levels as per RBI requirements.
29-Nov-17	Mahindra & Mahindra Financial Services Limited	EGM	Management	Related party transaction of issuance of equity on preferential basis to promoters Mahindra & Mahindra Ltd.	For	For	As a matter of abundant precaution, the company seeks shareholders' approval for related party transaction of issuance of equity on preferential basis to promoters, Mahindra & Mahindra Ltd. As proposed in Resolution # 3 below. Our opinion on this resolution is linked to our view on Resolution # 3.
29-Nov-17	Mahindra & Mahindra Financial Services Limited	EGM	Management	Preferential allotment of 25.0 mn equity shares to Mahindra & Mahindra Ltd., MMFSL's promoter	For	For	With the QIP issue in Resolution # 1 above the stake of M&M Ltd. (promoter in MMFSL) will fall below 50%. MMFSL wants to maintain promoter stake at minimum levels of 51% at all times to ensure its credit rating will be maintained. Also, MMFSL is dependent on its parent for a large part of its business (about 46% of the company's financing is for M&M's products: tractors, utility vehicles and small and light CVs) and prefers to remain a 51% subsidiary of M&M Ltd.
4-Dec-17	Punjab National Bank	EGM	Management	Issue of equity shares upto ₹ 30.0 bn by way of Qualified Institutional Placement (QIP) to Qualified Institutional Buyers (QIBs), follow on public offer, rights issue or ESOPs or any other mode / combination thereof	For	For	At its EGM held on 12 September 2017, Punjab National Bank received shareholder approval to raise upto ₹ 30.0 bn by issuance of equity shares. The bank now proposes to increase the amount to ₹ 50.0 bn (including the amount of the previous approval). Assuming current market price of ₹ 184.15 per share as the issuance price of securities, PNB will issue ~271.5 mn equity shares to raise ₹ 50.0 bn. The dilution from the entire allotment will be ~11.1% on the expanded capital base. The Gol's stake will reduce to 58.6% from the current 65.9%. PNB confirms that the Gol shall continue to hold at least 52% of the total paid up equity capital of the Bank, post the issuance. We believe the equity infusion will help support the bank's capital adequacy requirements and expansion plans.
5-Dec-17	Indraprastha Gas Limited	Postal Ballot	Management	Reappoint SS Rao as Independent Director for one year beginning 16 October 2017	For	For	His appointment is in line with all statutory requirements.

Meeting Date	Company Name	Type of meetings (AGM/EGM)	Proposal by Management or Shareholder	Proposal's description	Investee company's Management Recommendation	Vote (For/ Against/ Abstain)	Reason supporting the vote decision
Meeti	Compai	Type of (AGM	Propo Manage Share	Prop	Investee Manaç Recomm	Vote (For Abs	Reason s the vote
5-Dec-17	Indraprastha Gas Limited	Postal Ballot	Management	Reappoint Prof. V Ranganathan as Independent Director for one year beginning 16 October 2017	For	For	Prof. V Ranganathan (DIN:02860551) is the former Professor of IIM Bangalore. His appointment is in line with all statutory requirements.
5-Dec-17	Indraprastha Gas Limited	Postal Ballot	Management	Reappoint Santosh Kumar Bajpai as Independent Director for one year beginning 16 October 2017	For	For	Santosh Kumar Bajpai (DIN:00239324) has experience in fertilizer, telecom and oil and gas sector. His appointment is in line with all statutory requirements.
1-Dec-17	UFO Moviez India Limited	EGM	Management	Preferential issue of up to 0.75 mn equity shares and 1.53 mn warrants to promoter entities at a discount to market price	For	For	This equity infusion by promoters would ensure that their stake in the company does not get diluted post the proposed merger with Qube Cinemas.
8-Dec-17	Hindustan Unilever Limited	Postal Ballot	Management	Appoint Srinivas Phatak as Whole-time Director for five years with effect from 1 December 2017 for five years and fix his remuneration	For	For	Srinivas Phatak will be designated Executive Director, Finance & IT and Chief Financial Officer with effect from 1 December 2017. This remuneration level is comparable to peers and commensurate with the size and complexity of his responsibilities.
12-Dec-17	Essel Propack Limited	Postal Ballot	Management	Approve private placement of securities aggregating ₹ 2 bn by way of redeemable non-convertible debentures (NCDs) or debt securities	For	For	The proposed NCDs or debt securities will be issued within the overall borrowing limits.
12-Dec-17	Essel Propack Limited	Postal Ballot	Management	Adoption of new Articles of Association (AoA) that conform with the Companies Act, 2013	For	For	The company proposes to adopt a new set of Articles of Association (AoA) by deleting/ amending the references to various sections and schedules and substitute them with the provisions of the Companies Act, 2013. The company has uploaded the draft AoA on its website.
12-Dec-17	APL Apollo Tubes Limited	Postal Ballot	Management	Approve private placement of securities aggregating ₹ 2 bn by way of redeemable non-convertible debentures (NCDs)		For	The proposed NCDs will be issued within the overall borrowing limits of ₹ 10 bn. APL Apollo Tubes Limited's NCDs are rated ICRA A+/ Stable, which denotes adequate degree of safety regarding timely servicing of financial obligations.
12-Dec-17	APL Apollo Tubes Limited	Postal Ballot	Management	Appoint Sharad Mahendra (DIN: 02100401) as Whole-time Director for three years from 9 September 2017 and fix his remuneration	For	For	Sharad Mahendra has more than 27 years of experience in automobiles, steel and chemical industry. The appointment of Sharad Mahendra as Whole-time Director is in line with the statutory requirements. Although the company has not given the split between fixed and variable pay, the proposed remuneration of ₹ 32.2 mn is commensurate with the size and complexity of the business and in line with the peers.
9-Dec-17	V Guard Industries Limited	Postal Ballot	Management	Add 1.0 mn stock options to Employee Stock Option Scheme, 2013 (ESOS 2013)	For	For	The cost impact of incremental options will be ₹ 125.2 mn. Assuming a vesting period of five years, the company will expense ₹ 25.1 mn per year incrementally, which is 1.65% of the FY17 net profit of the company. While we do not favour stock options issued at a discount to market price, the cost of the scheme is relatively low as compared to profits.
9-Dec-17	V Guard Industries Limited	Postal Ballot	Management	Approve payment of commission upto 1% of net profit to Kochouseph Chittilappilly as Non-Executive Chairperson for three years with effect from 1 August 2017		For	As founder promoter, we believe the company will benefit from his experience. The proposed commission seems to be commensurate with the rich experience brought on table by the chairperson.
15-Dec-17	Castrol India Limited	Postal Ballot	Management	Issue one equity share of ₹ 5 each as bonus for each equity share held	For	For	Post issuance, the paid-up equity share capital of the company will increase to $\overline{\triangleleft}$ 4.9 bn comprising 989.1 mn equity shares of $\overline{\triangleleft}$ 5 each. The issuance will result in capitalization of not more than $\overline{\triangleleft}$ 2.5 bn from the reserves of the company. The bonus issue is expected to increase the liquidity of the equity shares with higher floating stock and make the equity shares more affordable.
15-Dec-17	Castrol India Limited	Postal Ballot	Management	Approval to keep the register and index of members and debenture holders along with the copies of annual returns at a place other than the company's registered office		For	Castrol seeks shareholder approval to keep register and index of members, register and index of debenture holders and other security holders, and copies of all the annual returns, together with the certificates and documents as may be required at the office of the registrar and share transfer agents Link Intime India Private Limited at Vikhroli in Mumbai.
8-Dec-17	Axis Bank Limited###	EGM	Management	Preferential allotment of 87.5 mn equity shares at ₹ 525 per share and 40.0 mn convertible warrants at ₹ 565 per warrant to investors affiliated with Bain Capital		For	This will amount to a total of ₹ 68.5 bn assuming all warrants are converted. Aggregate funds raised (after issuances under all three resolutions) will be ₹ 116.2 bn and overall dilution post issue of equity shares will be 6.7% and post conversion of warrants will be 8.3%. The bank proposes to raise capital to support growth.
8-Dec-17	Axis Bank Limited###	EGM	Management	Preferential allotment of 54.97 mn equity shares at ₹ 525 per share and 5.4 mn convertible warrants at ₹ 565 per warrant to investors advised by Capital Research and Management Company		For	This will amount to a total of ₹ 31.9 bn assuming all warrants are converted. Aggregate funds raised (after issuances under all three resolutions) will be ₹ 116.2 bn and overall dilution post issue of equity shares will be 6.7% and post conversion of warrants will be 8.3%. The bank proposes to raise capital to support growth.
8-Dec-17	Axis Bank Limited###	EGM	Management	Preferential allotment of 30.2 mn equity shares to promoter, Life Insurance Corporation of India, at ₹ 525 per share	For	For	This will amount to a total of ₹ 15.8 bn. Aggregate funds raised (after issuances under all three resolutions) will be ₹ 116.2 bn and overall dilution post issue of equity shares will be 6.7% and post conversion of warrants will be 8.3%. The preferential allotment to LIC will enable the promoter to maintain its shareholding at 13.8%, after the proposed capital raise in resolutions #1 and #2 above.
15-Dec-17	CESC Limited	Court convened	Management	To approve restructuring of CESC Limited's main businesses (held directly and through subsidiaries) by housing them into four separate companies with mirror shareholding, which will be subsequently listed		For	CESC proposes to unlock value by creating four separate companies to house the power generation, power distribution, retail, and information technologies businesses. The shareholding of these companies will mirror that of CESC –10 shares held in CESC will receive 5 shares of the power generation business, 6 shares of the retail business, and 2 shares of the information technology business. Power distribution business will be housed under CESC. The businesses will be listed subsequently. The restructuring will facilitate enhanced focus on each business segment, and provide flexibility in accessing capital, which is in the long-term interest of the businesses.

Meeting Date	Company Name	Type of meetings (AGM/EGM)	Proposal by Management or Shareholder	Proposal's description	Investee company's Management Recommendation	Vote (For/ Against/ Abstain)	Reason supporting the vote decision
16-Dec-17	Mahindra and Mahindra ltd	Postal Ballot	Management	Issuance of one equity share of ₹ 5.0/- each as bonus for each equity share held in the company	For	For	Post the issuance of bonus equity share, the paid-up equity share capital of the company will increase to $\overline{\P}$ 6.2 bn comprising 1,243.2 mn equity shares of $\overline{\P}$ 5.0/- each. $\overline{\P}$ 3.1 bn will be capitalized from the reserves of the company. Bonus issuance will increase the liquidity of the equity shares with higher floating stock.
15-Dec-17	BALKRISHNA INDUSTRIES LTD	Postal Ballot	Management	Issue one equity share of ₹ 2 each as bonus for each equity share held	For	For	Post issuance, the paid-up equity share capital of the company will increase to ₹ 386.6 mn comprising 193.3 mn equity shares of ₹ 2 each. The issuance will result in capitalization of ₹ 193.3 mn from the reserves of the company. The bonus issue will result in the equity shares being more affordable and help increase the liquidity of these shares.
15-Dec-17	Tata Metaliks Ltd	Postal Ballot	Management	Approve related party transactions upto ₹ 3 bn with Tata Steel Limited (holding company) in FY18	For	For	Tata Metaliks Limited proposes to procure ~40% of its coke requirement from Tata Steel Limited (holding company) in FY18. The total value of the proposed transaction will be upto $\overline{<}$ 3 bn. The quantity to be purchased from Tata Steel Limited will be based on actual price of coal and conversion charge thereby reducing the exposure to the volatility of coke price. The proposed transaction to be carried out is in the ordinary course of business and at arms-length.
23-Dec-17	Ifgl Refractories Ltd.	AGM	Management	Adoption of financial statements for the year ended 31 March 2017	For	For	Approved as a part of routine business activity.
23-Dec-17	Ifgl Refractories Ltd.	AGM	Management	Declare final dividend of ₹ 2.0 per equity share (face value ₹ 10.0)	For	For	The total dividend outflow including dividend tax for FY17 is ₹ 86.8 mn. The dividend payout ratio is 50%.
23-Dec-17	Ifgl Refractories Ltd.	AGM	Management	Ratify Deloitte Haskins & Sells as statutory auditors for two years and fix their remuneration	For	Against	The company proposes to ratify Deloitte Haskins & Sells as statutory auditors for two years – from the end of the 10th AGM (current AGM) till the conclusion of the 12th AGM to be held in 2019. Under Section 139 of the Companies Act, 2013, auditors must be ratified annually by shareholders at every AGM for a period of one year. It is unclear why the company is seeking auditor ratification for a period of two years. Their ratification is in not in line with our Voting Guidelines on Auditor (Re)appointments nor with the requirements of Section 139 of the Companies Act 2013.
23-Dec-17	lfgl Refractories Ltd.	AGM	Management	Appoint Shishir Bajoria as Executive Chairperson from 5 August 2017 to 31 March 2020 and fix his remuneration	For	For	Shishir Bajoria's term as Chairperson of the erstwhile IFGL Refractories Limited expires on 31 March 2020. The company seeks to appoint him on the resulting company IFGL Refractories Limited (post amalgamation) from 5 August 2017 to 31 March 2020, the remainder of his term, and fix his remuneration. While Shishir Bajoria's estimated FY18 remuneration of ₹ 24.3 mn is higher than peers, it is commensurate with the size and complexity of the business. We expect companies to cap the absolute commission payable to directors.
23-Dec-17	lfgl Refractories Ltd.	AGM	Management	Appoint Pradeep Bajoria as Managing Director from 5 August 2017 to 31 March 2020 and fix his remuneration	For	For	Pradeep Bajoria's term as Managing Director of the erstwhile IFGL Refractories Limited expires on 31 March 2020. The company seeks to appoint him on the resulting company IFGL Refractories Limited (post amalgamation) from 5 August 2017 to 31 March 2020, the remainder of his term, and fix his remuneration. While Pradeep Bajoria's estimated FY18 remuneration of ₹ 31.1 mn is higher than peers, it is commensurate with the size and complexity of the business. We expect companies to cap the absolute commission payable to directors.
23-Dec-17	lfgl Refractories Ltd.	AGM	Management	Appoint Kamal Sarda as Whole-time Director and Chief Executive Officer for three years from 1 October 2017 to 30 September 2020 and fix his remuneration	For	For	Kamal Sarda's FY18 remuneration of ₹ 9.5 mn is in line with peers and commensurate with the size and complexity of the business. We expect companies to include a component of variable pay in director remuneration to establish a link between pay and performance.
23-Dec-17	lfgl Refractories Ltd.	AGM	Shareholder	Appoint D G Rajan as Independent Director for five years	For	Against	D G Rajan, 77, is Former Senior Partner, Lovelock & Lewes. He has been associated with IFGL Refractories Limited (pre-amalgamation with IFGL Exports Limited) for over 17 years. We believe that the length of tenure is inversely proportionate to the independence of a director. Due to his tenure of over 10 years, we consider D G Rajan as non-independent.
23-Dec-17	Ifgl Refractories Ltd.	AGM	Shareholder	Appoint Debal Banerji as Independent Director for five years	For	For	Debal Banerji, 62, is a Senior Advocate, Supreme Court of India. While he is being appointed as an Independent Director for five years, he has been associated with IFGL Refractories Limited (pre-amalgamation with IFGL Exports Limited) for six years. His appointment as independent director for five years is in line with statutory requirements. We will not classify him as an independent director, once his overall tenure on the board exceeds ten years.
23-Dec-17	lfgl Refractories Ltd.		Shareholder	Appoint Ms. Bharati Ray as Independent Director for five years	For	For	Ms. Bharati Ray, 83, is Former Vice President, Indian Council for Cultural Relations, Government of India. While she is being appointed as an Independent Director for five years, she has been associated with IFGL Refractories Limited (pre-amalgamation with IFGL Exports Limited) for three years. Her appointment as independent director for five years is in line with statutory requirements.
23-Dec-17	lfgl Refractories Ltd.	AGM	Shareholder	Appoint Surendra Munshi as Independent Director for five years	For	For	Surendra Munshi, 73, is Retired Professor of Sociology, IIM Calcutta. While he is being appointed as an Independent Director for five years, he has been associated with IFGL Refractories Limited (pre-amalgamation with IFGL Exports Limited) for six years. His appointment as independent director for five years is in line with statutory requirements. We will not classify him as an independent director, once his overall tenure on the board exceeds ten years.

Meeting Date	Company Name	Type of meetings (AGM/EGM)	Proposal by Management or Shareholder	Proposal's description	Investee company's Management Recommendation	Vote (For/ Against/ Abstain)	Reason supporting the vote decision
23-Dec-17	lfgl Refractories Ltd.	AGM	Shareholder	Appoint Sudhamoy Khasnobis as Independent Director for five years	For	For	Sudhamoy Khasnobis, 63, is Former CMD, Asset Reconstruction Company of (India) Limited. He has been associated with IFGL Refractories Limited (pre- amalgamation with IFGL Exports Limited) for six years. His appointment as independent director for five years is in line with statutory requirements. We will not classify him as an independent director, once his overall tenure on the board exceeds ten years.
23-Dec-17	Ifgl Refractories Ltd.	AGM	Shareholder	Appoint K S B Sanyal as Independent Director for five years	For	Against	K S B Sanyal, 85, is Former CMD, Andrew Yule & Company Limited. While he is being appointed as an Independent Director for five years, he has been associated with IFGL Refractories Limited (pre-amalgamation with IFGL Exports Limited) for over 26 years. We believe that the length of tenure is inversely proportionate to the independence of a director. Due to his tenure of over 10 years, we consider K S B Sanyal as non-independent.
23-Dec-17	lfgl Refractories Ltd.	AGM	Shareholder	Appoint Yuzo Kawatsu as Non-Executive Non-Independent Director	For	For	Yuzo Kawatsu, 52, is Head – Flow Control Department, Krosaki Harima Corporation, Japan, a promoter of IFGL Refractories Limited holding 15.51% of the equity shareholding on 27 November 2017. He is liable to retire by rotation and his appointment is in line with statutory requirements.
23-Dec-17	Ifgl Refractories Ltd.	AGM	Management	Approve related party transactions	For	Against	The company has not specified the related parties with which it proposes to enter into transactions, nor has it ascribed a monetary value or cap to the transactions. Further, the period over which it seeks to take approval has also not been specified. We do not favour such blanket approvals, as it deprives the minority shareholders the opportunity to take an informed decision on related party transactions.
23-Dec-17	lfgl Refractories Ltd.	AGM	Management	Approve the appointment and remuneration of Akshay Bajoria as General Manager (Commercial)	For	For	Akshay Bajoria, is the son of Pradeep Bajoria, Managing Director of the company. He is a graduate in Finance and Business Administration from San Diego University, California, USA. His remuneration terms include a basic pay of $₹$ 1.4 mn per annum excluding perquisites and retirals. The company should have disclosed all the components of remuneration payable to Akshay Bajoria. Notwithstanding, the company has been judicious in paying remuneration in the past – his FY17 and FY16 remuneration was ~Rs. 2.3 mn, which is commensurate with his experience and expertise.
23-Dec-17	Ifgl Refractories Ltd.	AGM	Management	Approve remuneration of ₹ 300,000 payable to Mani and Co as cost auditors for FY18	For	For	The total remuneration proposed to be paid to the cost auditors in FY18 is reasonable compared to the size and scale of operations.
23-Dec-17	lfgl Refractories Ltd.	AGM	Management	Keep the register of members and other documents at the company's corporate office at Kolkata	For	For	On account of the merger of the erstwhile IFGL Refractories Limited with IFGL Exports Limited, the company's registered office has shifted from 3, Netaji Subhas Road, Kolkata 700 001 (West Bengal) to Sector 'B', Kalunga Industrial Estate, P. O. Kalunga - 770 031, District Sundergarh, Odisha. However, the Registrar and Share Transfer Agent as well as the Secretarial Department of the company is based at Kolkata in West Bengal. Therefore, the company proposes to maintain its register of members and other documents at the company's Head and Corporate Office at 3, Netaji Subhas Road, Kolkata - 700 001, West Bengal with effect from 1st January 2018.
23-Dec-17	Ifgl Refractories Ltd.	AGM	Management	Amend Articles of Association (AoA) to align with Companies Act 2013	For	Against	The existing AoA are based on the Companies Act, 1956. In order to ensure compliance with the provisions of the Companies Act, 2013, the company proposes to replace the existing AoA by a new set of Articles. The company has not uploaded the revised AoA on its website, depriving investors of the opportunity to take an informed decision. Shareholders will be required to visit the company's premises to understand the alterations and review the revised AoA.
23-Dec-17	Ifgl Refractories Ltd.	AGM	Management	Approve borrowing limit of ₹ 10 bn	For	For	The company's outstanding consolidated debt of ₹ 0.8 bn was 0.1 times the networth and 0.9 times the EBIDTA on 31 March 2017. The company has significant headroom to borrow. Its standalone borrowings on 31 March 2017 were ₹ 0.7 bn, while it is eligible to borrow upto ₹ 4.7 bn. We expect companies to disclose a clear rationale while seeking large increases in their borrowing limits. Notwithstanding, the company has been judicious in raising debt in the past.
22-Dec-17	Satin Creditcare Network Limited	EGM	Management	Alter the Memorandum of Association (MoA) to conform with provision of Companies Act, 2013	For	For	The changes proposed in the MoA are to align it with the provisions of Companies Act 2013 and are not prejudicial to the interest of minority shareholders.
22-Dec-17	Satin Creditcare Network Limited	EGM	Management	To approve issue of 1.8 mn preferential warrants to a promoter-owned company at a price of ₹ 335.0, to raise ₹ 600.0 mn	For	For	We support the company in raising funds to enhance its capital base by issuing warrants promoters. It shows the commitment of the promoters to the company in difficult times.
22-Dec-17	Satin Creditcare Network Limited	EGM	Management	To approve preferential allotment of 0.6 mn and 2.4 mn equity shares at ₹ 335.0 to Nordic Microfinance Initiative Fund III KS (NMI) and Kora Investments I LLC (Kora), respectively, to raise ₹ 1.0 bn		For	We believe that the company will need funds to finance its growth plans and this equity infusion will strengthen its capital base.
22-Dec-17	Satin Creditcare Network Limited	EGM	Management	To raise ₹ 450 mb by issuing 1.34 mn 0.01% Optionally Convertible Redeemable Preference Shares (OCRPS), on a preferential basis to IndusInd Bank Ltd.		For	This is a strategic investment by IndusInd Bank Ltd., which will result in it holding 2.6% stake, post conversion of OCRPS and warrants by promoters and after issuance of equity shares to NMI and Kora. As per the arrangement, Satin will act as the business correspondence for IndusInd Bank Ltd. The capital infusion is in the long-term interest of the company.

Meeting Date	Company Name	Type of meetings (AGM/EGM)	Proposal by Management or Shareholder	Proposal's description	Investee company's Management Recommendation	Vote (For/ Against/ Abstain)	Reason supporting the vote decision
27-Dec-17	Strides Shasun Limited	Court convened	Management	Demerger of the Commodity API business of Strides Shasun Ltd. into Solara Active Pharma Sciences Ltd. (subsidiary of Strides Shasun Ltd.)		For	Strides Shasun and (STR) group company SeQuent Scientific (SeQuent) propose to demerge their Commodity API business and Human API business respectively and plan to merge them into Solara Active Pharma Sciences Ltd. (SAPS) which is currently a 100% subsidiary of STR. Shareholders of STR will be issued 1 share of SAPS for every 6 shares held in STR and SeQuent shareholders will be issued 1 share of SAPS for every 25 shares held in SeQuent. Post demerger the entire shareholding of STR in SAPS shall stand cancelled and SAPS will be listed on the main exchanges. Based on the swap ratio, STR shareholders would own 60% and SeQuent shareholders would own 40% of SAPS. The valuation of the business is comparable to peers.
22-Dec-17	Bank Of Baroda	EGM	Management	To elect two shareholder directors from amongst the public shareholders of the bank	For	For	Approved as part of requirements for shareholder directors.
27-Dec-17	Dlf Ltd-Demat Equity	EGM	Management	Increase the authorized share capital to ₹ 10 bn from ₹ 5 bn	For	For	A modification in share capital is required to accommodate the proposed issuances under resolution 2 and resolution 3.
27-Dec-17	Dlf Ltd-Demat Equity		Management	Preferential allotment of 397.7 mn compulsory convertible debentures at ₹ 217.25 each and 138.1 mn warrants at ₹ 217.25 each to promoters	For	For	The issuance in the form of warrants is part of an overall transaction that supports a cleaner holding structure.
27-Dec-17	Dlf Ltd-Demat Equity	EGM	Management	Issuance of 173 mn equity shares on private placement/qualified institutional placement basis	For	For	The dilution from the issuance will be 9% on the extended capital base of the company. All shareholders will be diluted equally.
27-Dec-17	Dlf Ltd-Demat Equity		Management	Appoint Ashok Kumar Tyagi as Wholetime Director for five years beginning 1 December 2017	For	For	Ashok Kumar Tyagi (DIN 00254161) is a professional with over three decades of experience in finance, taxation, information technology, corporate affairs, legal functions and planning. His proposed remuneration is estimated at ₹ 59.3 mn, and is commensurate with the size and complexity of the business and in line with the peers. The company has not stated the basis on which commission will be calculated, neither it is capped in absolute terms. Further it should be noted that the board size will increase to 16 directors after the appointment of Ashok Kumar Tyagi and Devinder Singh. We believe that consensus on critical issues may be difficult to achieve if board size exceeds 15 members.
27-Dec-17	DIf Ltd-Demat Equity	EGM	Management	Appoint Devinder Singh as Wholetime Director for five years beginning 1 December 2017	For	For	Devinder Singh (DIN 02569464) is a professional with three decades of experience in land planning and approvals, construction of building complexes, development of colonies, legal and regulatory matters and town and estate management. His proposed remuneration is estimated at ₹ 59.3 m, and is commensurate with the size and complexity of the business and in line with the peers. The company has not stated the basis on which commission will be calculated, neither it is capped in absolute terms. Further it should be noted that the board size will increase to 16 directors after the appointment of Ashok Kumar Tyagi and Devinder Singh. We believe that consensus on critical issues may be difficult to achieve if board size exceeds 15 members.
29-Dec-17	Ashapura Intimates Fashion Ltd	AGM	Management	Adopt the standalone and consolidated financial statements for the year ended 31 March 2017	For	For	Approve as a part of routine business activity.
29-Dec-17	Ashapura Intimates Fashion Ltd	AGM	Management	Reappoint Dinesh C. Sodha (DIN: 02836240), as director liable to retire by rotation	For	For	Dinesh Sodha is the Director of marketing of the company. His reappointment is in line with all statutory requirements.
29-Dec-17	Ashapura Intimates Fashion Ltd	AGM	Management	Reappoint Hitesh S. Punjani (DIN: 03268480), as director liable to retire by rotation	For	For	Hitesh Punjani is the Director of production of the company. His reappointment is in line with all statutory requirements.
29-Dec-17	Ashapura Intimates Fashion Ltd	AGM	Management	Appoint Bagaria & Co LLP as statutory auditors for five years and to fix their remuneration	For	For	Bagaria & Co. LLP are replacing JDNG & Associates. As the statutory auditors. It is a Mumbai-based firm of chartered accountants with seven partners. Five of the partners have sufficient experience to undertake the audit of a listed company. As a best practice, the company must provide a brief profile of the statutory audit firm and its partners and their relevant experience at the time of appointment and reappointment. The proposed appointment for five years is in line with the requirements of Section 139 of the Companies Act 2013.
29-Dec-17	Ashapura Intimates Fashion Ltd	AGM	Management	Increase borrowing limits from ₹ 3,000 mn to ₹ 5,000 mn	For	For	AIFL's borrowing limits stand at ₹ 3,000 mn (not including short term debt) while the overall borrowings as on 31 March 2017 were at ₹ 1,114.9 mn. This seems to be just an enabling resolution and hence we approve the same.
29-Dec-17	Ashapura Intimates Fashion Ltd	AGM	Management	Approve creation of charge on borrowings	For	For	The terms of borrowing, interest rates etc. For secured loans tend to be better than those for unsecured loans.
29-Dec-17	Ashapura Intimates Fashion Ltd	AGM	Management	Reiterate resolution no. 1 passed by shareholders through postal ballot on 27 August 2017 pertaining to issue of convertible warrants on preferential basis	For	For	AIFL had taken shareholder approval to issue warrants to HT Media Ltd. (non- promoter) upto ₹ 108.0 mn on preferential basis by way of Postal Ballot dated 27 August 2017. The relevant date in the notice was 26 July 2017. However, the National Stock Exchange (NSE) vide its letter dated 12 September 2017 has advised the Company to rectify the relevant date as 28 July 2017 in the ensuing Annual General Meeting as per Regulation 71 of the SEBI (Issue of Capital and Disclosure Requirements) Regulations, 2009. The company proposes to pass this resolution to rectify the error in date in the notice of Postal Ballot dated 27 August 2017.

Meeting Date	Company Name	Type of meetings (AGM/EGM)	Proposal by Management or Shareholder	Proposal's description	Investee company's Management Recommendation	Vote (For/ Against/ Abstain)	Reason supporting the vote decision
29-Dec-17	Ashapura Intimates Fashion Ltd	AGM	Management	Approve raising of funds through issue of American Depository Receipts / Global Depository Receipt/Foreign Currency Convertible Bonds upto ₹ 2,500 mn	For	For	Should the instruments be converted into equity at current market prices (Rs 520.5), AIFL will issue ~ 4.8 mn shares which will lead to a dilution of 19.5% on the expanded capital base. Should the instruments be converted into debt, the total debt outstanding (including short term temporary loans not included in limits under section 180 (1) (c)) will be ~ ₹ 3600 mn and debt – equity ratio would be ~ 2.4 times. While both the dilution and debt-equity ratios are slightly high, this is an enabling resolution for fund raising as it has been in the past.
29-Dec-17	Ashapura Intimates Fashion Ltd	AGM	Management	Approve issue of commercial papers on private placement basis upto ₹ 500 mn within the overall borrowing limits	For	For	Commercial Papers (CPs), issued on private placement basis, are a significant source of borrowings for AIFL and these have always been within the overall borrowing limits of the company.
2-Jan-18	Sanghvi Movers	Postal Ballot	Management	Approve minimum remuneration of upto ₹ 26.0 mn for CP Sanghvi, the Chairperson and Managing Director w.e.f. 1 April 2017 till 30 September 2021	For	For	Following the loss in the first half of 2017-18, the company proposes to pay CP Sanghvi minimum remuneration as set under the Companies Act. The special resolution will enable the company to pay upto ₹ 26 mn as his remuneration. The proposed remuneration is commensurate with the size of the business.
2-Jan-18	Swaraj Engines Ltd	Postal Ballot	Management	To buyback upto ₹ 0.7 bn, at a price of ₹ 2,400 per equity share through a tender offer	For	For	At the buyback price of ₹ 2,400 per share, the company will buyback 0.3 mn equity shares resulting in a 2.4% reduction in the equity share capital. The promoters will participate in the buyback upto the extent of their shareholding. The buyback will enable the company to distribute its surplus cash to its shareholders, and may improve return ratios.
5-Jan-18	Navkar Corporation Ltd	Court convened	Management	Approve merger of Navkar Terminals Limited (NTL) with Navkar Corporation Limited (Navkar)	For	For	The entire equity share capital of NTL is held by Navkar and the entire preference share capital of NTL is held by the promoters of Navkar. Upon the scheme becoming effective, the entire equity share capital held by Navkar in NTL will be cancelled. There will be no issue of equity shares or consideration and NTL will be dissolved without winding up. The preference shareholders of NTL will be allotted an equivalent number of preference shares in Navkar under the same terms and conditions. The merger will enable the company to simplify its holding structure. It will not result in any dilution for existing equity shareholders.
6-Jan-18	Alkem Laboratories Ltd	Postal Ballot	Management	Re-designate Sandeep Singh (DIN 01277984) as Managing Director for a period of five years beginning 17 October 2017 and fix his remuneration	For	For	Sandeep Singh, 35, is company's promoter with over 10 years of experience in the pharmaceuticals industry. His reappointment is in line with all statutory requirements. He was paid ₹ 33.2 mn in FY17 as Joint Managing Director. His estimated FY18 remuneration of ₹ 51.2 mn is in line with peers and commensurate with the size and complexity of the business. There are currently six promoter-family members on the board, with four others holding office of profit positions. This practice of appointing a large number of family members in executive positions on the board deters from attracting the right talent to the company.
6-Jan-18	Alkem Laboratories Ltd	Postal Ballot	Management	Reappoint Dhananjay Kumar Singh (DIN 00739153) as Joint Managing Director for a period of five years beginning 1 January 2018 and approve revision in remuneration	For	For	Dhananjay Kumar Singh, 55, is company's promoter with over 30 years of experience in the pharmaceuticals industry. His reappointment is in line with all statutory requirements. He was paid $₹$ 34.9 mn in FY17. His estimated FY18 remuneration of $₹$ 53.9 mn is in line with peers and commensurate with the size and complexity of the business. There are currently six promoter-family members on the board, with four others holding office of profit positions. This practice of appointing a large number of anily members in executive positions on the board deters from attracting the right talent to the company.
6-Jan-18	Alkem Laboratories Ltd	Postal Ballot	Management	Reappoint Balmiki Prasad Singh (DIN 00739856) as Director for a period of five years beginning 1 January 2018 and approve revision in remuneration	For	For	Balmiki Prasad Singh, 63, is company's promoter with over 30 years of experience in the pharmaceuticals industry. His reappointment is in line with all statutory requirements. He was paid $₹$ 27.2 mn in FY17. His estimated FY18 remuneration of $₹$ 41.2 mn is in line with peers and commensurate with the size and complexity of the business. There are currently six promoter-family members on the board, with four others holding office of profit positions. This practice of appointing a large number of anily members in executive positions on the board deters from attracting the right talent to the company.
6-Jan-18	Alkem Laboratories Ltd	Postal Ballot	Management	Reappoint Mritunjay Kumar Singh (DIN 00881412) as Director for a period of five years beginning 1 January 2018 and approve revision in remuneration	For	For	Mritunjay Kumar Singh, 54, is company's promoter with over 24 years of experience in the pharmaceuticals industry. His reappointment is in line with all statutory requirements. He was paid ₹ 33.2 mn in FY17. His estimated FY18 remuneration of ₹ 49.6 mn is in line with peers and commensurate with the size and complexity of the business. There are currently six promoter-family members on the board, with four others holding office of profit positions. This practice of appointing a large number of family members in executive positions on the board deters from attracting the right talent to the company.
6-Jan-18	Alkem Laboratories Ltd	Postal Ballot	Management	Revise remuneration of Satish Kumar Singh as Head - Operations, in a place of profit, with effect from 1 January 2018	For	For	Satish Kumar Singh, 61, is part of the promoter family and father of the MD, Sandeep Singh. He has over 33 years of experience in the pharmaceuticals industry. He was appointed as Head – Operations in an office of profit position with effect from 1 April 2015, at a remuneration of ₹ 25.2 mn per annum. The company now proposes to increase his remuneration to ₹ 37.2 mn excluding allowances, and an annual increment capped at 20% from the previous year's pay. The proposed pay is commensurate with his experience and performance of the company.
6-Jan-18	Alkem Laboratories Ltd	Postal Ballot	Management	Revise remuneration of Sarvesh Singh as Vice President – Marketing and Sales, in a place of profit, with effect from 1 January 2018	For	For	Regular business activity.

DSP BLACKROCK

Meeting Date	Company Name	Type of meetings (AGM/EGM)	Proposal by Management or Shareholder	Proposal's description	Investee company's Management Recommendation	Vote (For/ Against/ Abstain)	Reason supporting the vote decision
6-Jan-18	Alkem Laboratories Ltd	Postal Ballot	Management	Revise remuneration of Sarandhar Singh as Vice President – Marketing and Sales, in a place of profit, with effect from 1 January 2018	For	For	Regular business activity.
6-Jan-18	Alkem Laboratories Ltd	Postal Ballot	Management	Revise remuneration of Srinivas Singh as Vice President – Marketing and Sales, in a place of profit, with effect from 1 January 2018		For	Regular business activity.
10-Jan-18	Tata Chemicals Ltd	Postal Ballot	Management	Slump sale of the phosphatic fertiliser business and trading business at Haldia to IRC Agrochemicals Private Limited for ₹ 3.75 bn		Abstain	Passive, non-directional holding as part of arbitrage exposure.
8-Jan-18	Ncc Ltd	EGM	Management	Issuance of securities upto ₹ 5.5 bn	For	For	Issuance will enable the company to partly execute the outstanding order book and provide growth capital.
19-Jan-18	Hdfc Bank Ltd.	EGM	Management	Issue of equity shares and/or equity shares through depository receipts and/ or convertible securities upto ₹ 240.0 bn		For	At the assumed floor price of ₹ 1841.58 (as disclosed by the Bank), HDFC Bank will issue 130.3 mn shares and raise ₹ 240.0 bn. This will dilute existing shareholders by 4.8%. The funds infused are needed by the bank to further future growth plans while maintaining its capital adequacy levels in line with RBI requirements.
19-Jan-18	Hdfc Bank Ltd.	EGM	Management	Related party transaction of issuance of equity on preferential basis to promoters HDFC Ltd. upto ₹ 85.0 bn (within above limit of ₹ 240.0 bn)		For	As a matter of abundant precaution, the company seeks shareholders' approval for related party transaction of issuance of equity on preferential basis to promoters, HDFC Ltd. As proposed in Resolution # 3.
19-Jan-18	Hdfc Bank Ltd.	EGM	Management	Preferential allotment of equity shares to HDFC Ltd., HDFC Bank's promoter; upto ₹ 85.0 bn (within above limit of ₹ 240.0 bn)		For	The issue of shares and future ESOPs (of the Bank) will dilute the promoter HDFC Ltd. 's stake. To maintain promoter stake the Bank proposes to make a preferential allotment to the promoters of upto $\vec{\mathbf{x}}$ 85.0 bn, within the overall limit of $\vec{\mathbf{x}}$ 240.0 bn. HDFC Ltd. 's holding will go up marginally and also factors in ESOPs in future.
19-Jan-18	Dr.Reddys Laboratories Ltd.	Postal Ballot	Management	Approve amendments to Employee Stock Option (ESOP) schemes	For	Against	The company is proposing to increase the number of stock options to be granted under the ESOP schemes by 1.1 mn, at an exercise price of ₹ 5 (face value). Further the exercise price for some of the un-granted options under the current schemes is also being changed to ₹ 5 (from market price earlier). We do not favor stock option schemes where the exercise price is at a significant discount to the market price. ESOPs are 'pay at risk' options that employees accept at the time of grant. The inherent assumption of an ESOP scheme is that there could be possible downside risks – and that employees may not be rewarded in case of adverse stock price movements. Through this amendment, the downside risk is protected and is left largely to the discretion of the board (as the vesting criteria is to be decided by the board).
19-Jan-18	Dr.Reddys Laboratories Ltd.	Postal Ballot	Management	Approve grant of additional stock options to employees of subsidiaries	For	Against	Through a separate resolution, the company proposes to grant stock options to employees of subsidiaries from the additional pool of 1.1 mn stock options. Our view on this resolution is linked to our opinion on resolution #1.
19-Jan-18	Dr.Reddys Laboratories Ltd.	Postal Ballot	Management	Approve appointment of Akhil Ravi to office of profit (Director-Business Development and Portfolio)		For	Akhil Ravi, aged around 32 years, is the son-in-law of G. V Prasad, promoter MD and CEO of the company. He is a graduate in Chemical Engineering from IT, Bombay, and has completed his MBA from ISB, Hyderabad. He is presently working as an Engagement Manager with McKinsey & Company, where he has led sales and channel transformations across cement, insurance and telecom sectors. His proposed remuneration of \neg 7 6.6 mn is commensurate with the nature of his responsibilities and, as clarified by the company, is in line with his experience and the remuneration drawn from his previous employer.
18-Jan-18	Ultratech Cement	Postal Ballot	Management	Increase Foreign Portfolio Investor (FPI) investment limit from 30% to 40% of the paid-up equity share capital		For	This resolution will enable FPIs to further invest in the company.
11-Jan-18	Majesco Ltd	EGM	Management	To approve increase in the authorized share capital from ₹ 150 mn to ₹ 250 mn and to alter capital clause V (A) of the Memorandum of Association		For	The present authorized share capital is ₹ 150 mn divided into 30 mn equity shares of ₹ 5 each. To meet its growth objectives, the company may be required to raise long term resources by issuing securities. The existing authorized share capital of the company may not be sufficient for further issues. The company proposes to increase the authorized share capital to ₹ 250 mn divided into 50 mn equity shares. The increase in authorized capital would also require consequential amendments to the existing Clause V (A) of the Memorandum of Association of the company.
11-Jan-18	Majesco Ltd	EGM	Management	Amendment in Article 4 (a) of the Articles of Association to reflect increase in the authorized share capital		For	The board has proposed to make appropriate alterations in the Articles of Association of the company to reflect increase in the authorized share capital.
11-Jan-18	Majesco Ltd	EGM	Management	Issue securities up to ₹ 2.5 bn	For	For	If Majesco Limited were to raise the entire ₹ 2.5 bn at the current market price of ₹ 519, it would have to issue ~4.8 mn shares: this would result in an equity dilution of ~17% on the post issuance share capital. The company wishes to have the requisite enabling approvals in place for meeting the fund requirements of its organic and inorganic growth, working capital, refinancing the existing borrowings and other corporate purposes.

-0

Meeting Date	Company Name	Type of meetings (AGM/EGM)	Proposal by Management or Shareholder	Proposal's description	Investee company's Management Recommendation	Vote (For/ Against/ Abstain)	Reason supporting the vote decision
ž	Ğ	Type	Mai Sl	- 0	Inves M Reco	Vote	Reas
24-Jan-18	SBI Life Insurance Company	EGM	Management	Modify Articles of Association (AoA) to give special rights to BNP Paribas Cardiff SA	For	For	SBI Life Insurance Company Limited (SBI Life) seeks to modify its Articles of Association and give special rights to BNP Paribas Cardiff SA (BNP Paribas) to nominate one director on the board of the company if shareholding is 10% or more of the paid-up equity share capital, and a right to nominate up to two directors if shareholding is 18.8% or more of the paid-up equity share capital. BNP Paribas will also have the right to nominate a Deputy Chief Executive Officer for consideration of the Nomination and Remuneration Committee provided they hold at least 18.8% stake. The clauses, which are in line with current practices, will not significantly alter the current board composition.
24-Jan-18	Dalmia Bharat Ltd	Court convened	Management	Approve merger of Dalmia Bharat Limited with OCL India Limited	For	For	In order to streamline its structure and consolidate operations, Dalmia Bharat Limited (DBL) proposes to merge into OCL India Limited, a 74.7% listed (step-down) subsidiary. Post-merger, the combined entity will be renamed to Dalmia Bharat Limited. Dalmia Cement (Bharat) Limited, a 100% subsidiary, will be the holding company for the cement operations of the group. DBL is restructuring and consolidating its operations. The merger will help simplify the operating structure and create one listed entity. Further, all the cement operations will be consolidated into one single operating cement company, leading to better synergies. The consideration paid by OCL India Limited is in line with the market value of Dalmia Bharat Limited.
24-Jan-18	Dalmia Cement Bharat Ltd	NCM	Management	Approve merger of Dalmia Bharat Limited with OCL India Limited	For	For	The merger leads to simplification of overall operating structure, as well as, the consolidation of all operations assets and cash will be transferred to Dalmia Cement Bharat Ltd., where we have lent. This is a credit positive in terms of direct access to cash
10-Feb-18	Dr Lal Pathlabs Ltd	Court convened	Management	To approve amalgamation of Delta Ria and Pathology Private Limited (DRPPL), a wholly owned subsidiary, with Dr. Lal PathLabs Limited (LPL)	For	For	The capital structure and shareholding pattern of LPL post the merger will remain the same and the entire share capital held by it in DRPPL will be cancelled. There will be no payment of consideration/ issue of shares by LPL and hence no dilution for public shareholders. The merger will enable the company to simplify its holding structure and improve its operational efficiency, administrative convenience and economic management.
9-Feb-18	lgarashi Motors India Ltd	Postal Ballot	Management	Approve related party transactions aggregating to ₹ 26.0 bn	For	For	The cumulative value of the transactions of upto ₹ 26.0 bn over the next four years is large as compared to Igarashi's FY17 total income of ₹ 5.2 bn. Notwithstanding, the company has outlined the nature of these transactions which will be in the ordinary course of business and at arm's length. They are operational in nature and critical to the business. The transactions are primarily with overseas group companies; Igarashi is an export-oriented company with ~90% of its FY17 revenues generated from exports.
14-Feb-18	Housing Dev.Fin. Corp.	Postal Ballot	Management	To approve increase in the authorised share capital to ₹ 3.7bn and consequent amendment to the Memorandum of Association	For	For	HDFC Ld. Proposes to increase its authorized capital to $\overline{\mathbf{T}}$ 3.7 bn (1.85 bn shares of face value Rs 2 each) from $\overline{\mathbf{T}}$ 3.5 bn (1.75 bn shares of face value $\overline{\mathbf{T}}$ 2 each) and amend its MoA, to enable the preferential issue and QIP to QIBs proposed in resolution #2 and #3 below.
14-Feb-18	Housing Dev.Fin. Corp.	Postal Ballot	Management	To approve issue of 64.3 mn equity shares on a preferential basis at ₹ 1726.05 per share to raise ₹ 111.0 bn	For	For	The proceeds of the issue will be used to fund HDFC's ₹ 85.0 bn investment in HDFC Bank (to maintain its holding in the bank) and for new business ventures. The proposed preferential issue will lead to a dilution of 3.9% on the expanded capital base, which is marginal.
14-Feb-18	Housing Dev.Fin. Corp.	Postal Ballot	Management	To approve issue of equity shares by way of a Qualified Institutions Placement to Qualified Institutional Buyers to raise upto ₹ 18.96 bn	For	For	Assuming the QIP is at the same price as that of the preferential issue in Resolution #2 above, HDFC will issue 11.0 mn shares at ₹ 1726.05 to raise ₹ 18.96 bn. The overall dilution on account of both issues will be 4.5% of the expanded capital base, which is marginal.
14-Feb-18	Housing Dev.Fin. Corp.	Postal Ballot	Management	To approve related party transaction with HDFC Bank Ltd. regarding subscription to equity shares of HDFC Bank Ltd. on a preferential basis upto an amount of ₹ 85.0 bn	For	For	At its EGM on 19 January 2018, HDFC Bank had proposed an issue of securities upto ₹ 240 bn (including an issue of upto ₹ 85 bn to its promoter HDFC Ltd.). This issue of shares and future ESOPs (of the Bank) would dilute the promoter HDFC Ltd. 's stake. HDFC Ltd. Seeks shareholder approval for subscription to equity shares of HDFC Bank Ltd. On a preferential basis upto an amount of ₹ 85.0 bn to ensure its holding in the bank is not diluted any further.
20-Feb-18	Infosys Limited	Postal Ballot	Management	Appointment of Salil S Parekh (DIN: 01876159) as CEO and MD for five years till 1 January 2023 and to fix his remuneration		For	Salil Parekh's maximum proposed remuneration is estimated at ₹ 246.5 mn in FY19 and FY20 and ₹ 303.3 mn in FY21, of which about 70% is variable and linked to accomplishment of business targets. Further the variable pay has an equal component of cash pay and equity-linked pay (restricted stock units), which align his remuneration with the interest of shareholders. The proposed remuneration is in line with that paid to Indian and global peers in the IT industry.
20-Feb-18	Infosys Limited	Postal Ballot	Management	Redesignation of U B Pravin Rao (DIN: 06782450) as COO and wholetime director	For	For	Following the resignation of Vishal Sikka as MD and CEO, the board had nominated U. B. Pravin Rao to take charge as the MD and interim-CEO. With the appointment of Salil Parekh as the new MD & CEO of Infosys – U. B. Pravin Rao will step down from this role and will be re-designated as the COO of Infosys. There will be no change in his remuneration or his employment terms.

Meeting Date	Company Name	Type of meetings (AGM/EGM)	Proposal by Management or Shareholder	Proposal's description	Investee company's Management Recommendation	Vote (For/ Against/ Abstain)	Reason supporting the vote decision
19-Feb-18	Tata Power Co Ltd	Court convened	Management	to approve modification(s), the proposed Scheme of Arrangement amongst The Tata Power Company Limited ('Transferor Company' or 'Applicant Company' or 'Company'), Tata Power Renewable Energy Limited ('Transferee Company 1'), Supa Windfarm Limited ('Transferee Company 2'), Nivade Windfarm Limited ('Transferee Company 3') and Tata Power Green Energy Limited ('Transferee Company 4') and their respective shareholders and creditors ('Scheme').		For	The proposed arrangement would entail a restructuring of the existing complex structure into a simplified structure.
17-Feb-18	Magma Fincorp Ltd	NCM	Management	To approve the scheme of merger of wholly owned subsidiary, Magma ITL Finance Ltd. with the company	For	For	Since Magma ITL Finance Ltd. (MITL) is a wholly owned subsidiary of Magma Fincorp, there will be no payment of consideration. The entire shareholding that Magma Fincorp holds in MITL will be cancelled upon the merger. There will be no change in the pre-and post-scheme of arrangement shareholding pattern Magma Fincorp.
28-Feb-18	Reliance Infra.Ltd	Postal Ballot	Management	To approve sale of 'Mumbai Power Business' by sale of entire shareholding in Reliance Electric Generation and Supply Limited	For	Abstain	Passive, non-directional holding as part of arbitrage exposure.
7-Feb-18	Bharti Infratel Ltd	Postal Ballot	Management	To approve shifting of the registered office from Delhi to Haryana and consequently amend the clause II of the Memorandum of Association (MoA)	For	For	The registered office of Bharti Infratel is currently situated at Bharti Crescent, 1, Nelson Mandela Road, Vasant Kunj, Phase II, New Delhi – 110070, while the Head Office overseeing the day to day operations, is situated at Gurugram in the State of Haryana. The company proposes to shift its registered office from Delhi to Haryana to exercise better administrative and economic control and to rationalize and streamline its operations.
7-Feb-18	Bharti Infratel Ltd	Postal Ballot	Management	To approve alteration of the Object clause of the MoA	For	For	The main business of Bharti Infratel is to acquire, build, own and operate telecom infrastructure. The rapid growth and consolidation in India's telecom sector has prompted the company to start working towards new revenue streams relating to digital transformation like smart city, Internet of Things which are not specifically covered under the main objects of the Company. The proposed modifications/alterations in the MoA are proposed to broaden the existing objects of the company, which will enable it to undertake new business activities and also comply with the provisions of the Companies Act, 2013.
7-Feb-18	Bharti Infratel Ltd	Postal Ballot	Management	To approve alteration of the Liability clause of the MoA	For	For	The alteration to Liability clause is proposed to comply with the provisions of the Companies Act, 2013.
23-Feb-18	Coromandel Int Ltd	Postal Ballot	Management	To acquire Bio Pesticides business of E.I.D. - Parry (India) Limited by way of a slump sale for a consideration of ₹ 3.03 bn	For	For	To improve strategic focus over the Bio Pesticides business, the Murugappa group has decided to transfer it to Coromandel International Limited (Coromandel) from E. I. D Parry (India) Limited (E. I. D. Parry). The acquisition is in line with the strategic decision of Coromandel to expand its crop protection business, provide access to the developed markets, provide integrated pest management solutions and deliver new products. Valuation is comparable to other peers.
23-Feb-18	Coromandel Int Ltd	Postal Ballot	Management	To acquire E.I.D. Parry's shareholding in its wholly-owned subsidiary, Parry America Inc for a consideration of ₹ 354 mn	For	For	Parry America Inc, USA, a wholly owned subsidiary of E. I. D. Parry, markets E. I. D. Parry's bio pesticide products to USA and Brazil. Following the decision to acquire Bio Pesticides business of E. I. D. Parry (see Resolution #1), Coromandel will acquire E. I. D. Parry's equity in Parry America Inc for an aggregate consideration of ₹ 354 mn.
23-Feb-18	Coromandel Int Ltd	Postal Ballot	Management	Reappoint A Vellayan as Advisor to the company for five years from 31 January 2018 and fix his fee at ₹ 18.0 mn	For	For	Following his retirement, Coromandel proposes to reappoint A Vellayan (promoter) as an Advisor to the company for five years and fix his fee at $₹$ 18.0 mn. The proposed remuneration is commensurate with his role given the size and complexity of the business.
27-Feb-18	HDFC Std Life Insurance Co	Postal Ballot	Management	Delete the words "Part A" and adopt of Article 76.3 of the Articles of Association	For	For	Following regulatory changes, Part B of the Articles of Association (AoA) has been automatically terminated, leaving the AoA with just one remaining Part A: therefore, the company has decided to delete the words "Part A" from the AoA. The company also seeks approval for adoption of Article 76.3 pertaining to the right of shareholders to nominate directors on the board subject to maintaining specific shareholding which must be approved by shareholders after the IPO. The right to nominate directors will ensure HDFC group's representation on the board.
27-Feb-18	HDFC Std Life Insurance Co	Postal Ballot	Management	To approve the HDFC Standard Life Insurance company Ltd Employees Stock Option Scheme 2017		For	HDFC Standard Life (HDFC Life) seeks ratification of ESOS 2017 Scheme approved prior to its listing date. The company plans to issue 4.5 mn options at market price. Overall dilution of the entire scheme is expected to be 0.2% on the expanded capital base. The scheme aligns employee incentives to shareholder returns.
27-Feb-18	HDFC Std Life Insurance Co	Postal Ballot	Management	To approve the HDFC Standard Life Insurance company Ltd Employees Stock Option Scheme 2017 to the employees of subsidiary company(ies)	For	For	Through a separate resolution, the company seeks approval to grant options to the employees of its subsidiary companies (existing and future) within the overall ceiling of 4.5 mn options under ESOS 2017 scheme. We support the resolution since the subsidiaries are currently unlisted.

Meeting Date	Company Name	Type of meetings (AGM/EGM)	Proposal by Management or Shareholder	Proposal's description	Investee company's Management Recommendation	Vote (For/ Against/ Abstain)	Reason supporting the vote decision
27-Feb-18	HDFC Std Life Insurance Co	Postal Ballot	Management	To approve the HDFC Standard Life Insurance company Ltd Employees Stock Option (trust) Scheme 2017	For	For	The company's ESOS prior to the IPO were implemented through the HDFC Standard Life Employees' Stock Option Trust ("trust"). The trust holds 112, I8O shares representing options which have been granted but not exercised from the earlier schemes of 2010 - II, 2011 and 2012. Further, the trust also holds 536,394 shares for options which have lapsed due to non-vesting or non- exercise. Since the trust is already holding a total of 648,574 shares, the company proposes to implement the ESOS (Trust) Scheme - 2017 through the same trust, and not propose to set up a new trust, as it will be expedient, efficient and cost effective. The lapsed 536,394 options will be granted at market price.
27-Feb-18	HDFC Std Life Insurance Co	Postal Ballot	Management	To approve the HDFC Standard Life Insurance company Ltd Employees Stock Option (trust) Scheme 2017 to the employees of subsidiary company(ies)	For	For	Through a separate resolution, the company seeks approval to grant options to the employees of its subsidiary companies (existing and future) within the overall ceiling of 0.5 mn options under ESOS (Trust) 2017 scheme.
3-Mar-18	Dewan Housing Fin Corporation Ltd	Postal Ballot	Management	Approve increase in number of stock appreciation rights (ESARs) under Dewan Housing Finance Corporation Ltd. Employee Stock Appreciation Rights Plan 2015 from 10.3 mn to 26.8 mn	For	Abstain	Passive, non-directional holding as part of arbitrage exposure
9-Mar-18	LIC Housing Finance Ltd.	Postal Ballot	Management	Amendment of Articles of Association by insertion of new Article 9A to carry out consolidation and re-issuance of non- convertible debt securities	For	For	SEBI circular CIR/IMD/DF-1/67/2017 allows corporates a maximum of 17 ISINs maturing in any financial year. If fresh issuances maturing in a financial year need to be made in excess of the 17 ISINs permitted in that year, then prior issue(s) under one or more of the existing ISINs need to be consolidated and reissued. However, to carry out such consolidation and re-issuance of debt securities, SEBI's (ICDR) Regulations requires an enabling provision in the AoA.
7-Mar-18	Indian Oil Corporation Ltd	Postal Ballot	Management	Increase in the authorized share capital and consequent alteration to Articles and Memorandum of Association	For	For	The present authorized share capital of the company is \mathfrak{T} 60 bn divided into 6 bn equity shares of \mathfrak{T} 10 each. The company proposes to increase this to \mathfrak{T} 150 hn divided into 15 bn equity shares of \mathfrak{T} 10 each. This increase is essential for the issue of bonus shares. The increase in authorized capital will require amendment to the existing Clause 5 (A) of the Memorandum of Association and Article 6 of the Articles of Association.
7-Mar-18	Indian Oil Corporation Ltd	Postal Ballot	Management	Issue one equity share as bonus for one equity share of ₹ 10 each held in the company	For	For	Post the bonus issue the equity share capital of the company will increase to ₹ 97.1 bn comprising 9.7 bn equity shares of ₹ 10 each. The issue will result in ₹ 48.6 bn capitalized from the reserves of the company.
9-Mar-18	Bajaj Finance Ltd	Postal Ballot	Management	To increase the borrowing limit from ₹ 750 bn to ₹ 1,000 bn	For	For	As on 30 September 2017, BFL had a debt of ₹ 528.9 bn as against a networth of ₹ 150.2 bn. BFL is well capitalized - its overall capital adequacy ratio of 24.8% is much higher than RBI's minimum requirement of 15%. Further, BFL's debt is rated CRISIL AAA/Stable/CRISIL A1+, which indicates the highest degree of safety regarding timely servicing of financial obligations.
9-Mar-18	Bajaj Finance Ltd	Postal Ballot	Management	Creation of charges/mortgages on company's assets of ₹ 1,000 bn	For	For	The terms of borrowing, interest rates etc. For secured loans tend to be better than those for unsecured loans.
7-Mar-18		Postal Ballot	Management	To issue equity for an amount up to ₹ 10 bn by way of Qualified Institutional Placement (QIP)	For	For	Approved for the growth of the business.
7-Mar-18	L N T Fin Holdings Ltd	Postal Ballot	Management	Preferential allotment of equity shares to Larsen & Toubro Limited (L&T), company's promoter, up to ₹ 20.0 bn	For	For	Approved for the growth of the business.
10-Mar-18		Postal Ballot	Management	To approve increase in the authorized share capital from ₹ 650 mn to ₹ 760 mn and to alter capital clause V of the Memorandum of Association		For	The increase in the authorized share capital is to facilitate preferential issue of warrants to the promoter group company, Star Line Leasing Limited. We are fine with the same
10-Mar-18	Sintex Plastics Tech Ltd	Postal Ballot	Management	To approve issue of 66.7 mn warrants on a preferential basis to Star Line Leasing Limited, promoter group company, at ₹ 90 per warrant		For	Star Line Leasing Limited is controlled by Amit Patel, Managing Director of SPTL. We support this resolution because the proposed warrants are at a premium to current market price, and the management has committed that these will be fully subscribed by June 2018 – well before the completion of the 18-month period.
3-Mar-18	Sanghi Industries Ltd	EGM	Management	Approve private placement of redeemable non-convertible debentures (NCDs) aggregating ₹ 10.0 bn		For	Regular business Activity.
3-Mar-18	Sanghi Industries Ltd	EGM	Management	Approve modification of terms and conditions of existing non-convertible debentures (NCDs)		For	Regular business Activity.
3-Mar-18	Sanghi Industries Ltd		Management	Reappoint Nirubha Balubha Gohil (DIN 05149953) as Whole-Time Director for a period of three years from 22 December 2017 and fix his remuneration		For	Regular business Activity.
13-Mar-18	Bank Of Baroda	EGM	Management	To issue up to 341.4 mn equity shares at an issue price of ₹ 157.46 per share, aggregating up to ₹ 53.75 bn to the Government of India (Gol) on preferential basis	For	For	The issue price of ₹ 157.46 per share is at a 11.9% premium to the current market price (₹ 145.6 closing price on 21 February 2018). Existing shareholders will get diluted by 12.9%. We believe Gol's equity infusion is necessary to support growth and the bank's capital adequacy levels. Bank of Baroda's CRAR as on 31 December 2017 was 11.55%.

DSP BLACKROCK

Meeting Date	Company Name	Type of meetings (AGM/EGM)	Proposal by Management or Shareholder	Proposal's description	Investee company's Management Recommendation	Vote (For/ Against/ Abstain)	Reason supporting the vote decision
15-Mar-18	Wockhardt Ltd	Postal Ballot	Management	Approve inter-corporate transactions up to ₹ 60 bn	For	For	Wockhardt Limited as a global parent to subsidiaries in USA, UK, Switzerland, Ireland, Mexico, Russia, and other countries is required to invest, advance loans, and provide guarantees on their behalf to third parties. These investments, guarantees and securities are required to achieve greater financial flexibility. The inter-corporate transactions for FY17 aggregated ₹ 22.5 bn.
15-Mar-18	State Bank of India	EGM	Management	To issue up to 292.5 mn equity shares at an issue price of ₹ 300.82 per share, aggregating up to ₹ 88.0 bn to the Government of India (Gol) on preferential basis	For	For	The issue price of ₹ 300.82 per share is at a 10.2% premium to the current market price (₹ 273.1 closing price on 21 February 2018). Existing shareholders will get diluted by 3.3%. We believe Gol's equity infusion is necessary to support growth and the bank's capital adequacy levels. State Bank of India's (CRAR as on 31 December 2017 was 12.68%.
17-Mar-18	Techno Electric And Eng Co Ltd	Court convened	Management	Approve reverse merger of Techno Electric and Engineering Company Limited into Simran Wind Project Limited, a 100% subsidiary	For	For	Simran Wind Project Limited (SWPL) was acquired by Techno Electric and Engineering Company Limited (Techno) from Suzlon Energy Limited's promoters in 2009. SWPL was held as a separate entity to facilitate investments by external investors seeking exposure to renewable energy investments. The external investors' have since been bought over by Techno. The merger will simplify the holding structure and improve operational efficiency. Since the reverse merger is with a wholly-owned subsidiary, there will be no impact on consolidated financials.
16-Mar-18	Punjab National Bank	EGM	Management	To issue up to 334.99 mn equity shares at an issue price of ₹ 163.38 per share, aggregating up to ₹ 54.73 bn to the Government of India (Gol) on preferential basis	For	For	The issue price of ₹ 163.38 per share is at a 46.0% premium to the current market price (₹ 111.9 closing price on 26 February 2018). Although existing shareholders will get diluted by 12.1%, we believe Gol's equity infusion is necessary to support growth and the bank's capital adequacy levels. Punjab National Bank's CRAR as on 31 December 2017 was 11.58%.
20-Mar-18	GAIL (INDIA) Ltd	Postal Ballot	Management	Issue one equity share as bonus for three equity shares of ₹ 10 each held in the company	For	For	The reserves and surplus of the company are ~21 times of its paid-up share capital. In line with the DIPAM guidelines, the company is encouraged to issue bonus shares The bonus issue will be by capitalization of ₹ 5.6 bn from the reserves of the company. Post issuance, the equity share capital of the company will increase to ₹ 2.6 bn comprising 2.26 bn equity shares of ₹ 10 each. Bonus shares shall increase the liquidity of the equity shares through higher floating stock.
21-Mar-18	V Guard Industries Limited	Postal Ballot	Management	Issue of Non-Convertible Debentures upto ₹ 5 bn on private placement basis	For	For	The proposed NCDs will be issued within the overall borrowing limit of ₹ 7.5 bn. The company's borrowings are rated ICRA AA- (Double A minus).
21-Mar-18	Limited	Postal Ballot	Management	Approve qualified institutional placement of equity shares to raise upto ₹ 5 bn	For	For	Were the company to raise the entire ₹ 5.0 bn at the current market price of ₹ 234.9 per share, it will need to issue 21.3 mn new shares: this will result in an equity dilution of ~4.8% on the post issuance share capital. The company wishes to have enabling approvals in place for meeting its funding requirements. The company has disclosed plans for inorganic expansion and has also stated that it plans to introduce internet-of-things enabled products; for which it may need to raise capital.
27-Mar-18	ONGC Ltd	Postal Ballot	Management	Acquisition of 51.1% stake of Hindustan Petroleum Corporation Limited from Government of India at ₹ 369.2 bn	For	For	With the acquisition of this stake the company's total investments in subsidiaries, associates, joint-ventures and other entities is likely to have increased to ₹ 888.7 bn. Shareholders should engage with the company, to understand the strategic nature of these investment and whether the company can either merge some of these with itself, or divest them with the intention to streamline the company's capital structure and operations. Government of India's (GoI) holding in Hindustan Petroleum Corporation Limited (HPCL) is being sold to ONGC, but there is no effective change in ownership. HPCL will continue to be controlled by the GoI through ONGC under the administrative control of Ministry of Petroleum and Natural Gas. Further, HPCL will operate as a ONGC's subsidiary with its own management, therefore the actual benefits of the acquisitions are unclear.
28-Mar-18	Minda Industries Limited	Postal Ballot	Management	Approve transfer of two-wheeler lighting business at Rasoi, Sonepat to Rinder India Private Limited, wholly-owned subsidiary, at not less than the book value of assets	For	For	There is inadequate clarity on the size of the two-wheeler lighting business or how RIPL will fund the purchase of assets. Notwithstanding, as the transfer is to a wholly-owned subsidiary, there will be no impact on consolidated financials, nor on the economic interest of shareholders.
28-Mar-18	Minda Industries Limited	Postal Ballot	Management	Reappoint Nirmal Minda as Chairperson and Managing Director for five years from 1 April 2018 to 31 March 2023 and fix his remuneration	For	For	Nirmal Minda's estimated FY19 remuneration of ₹ 93.1 mn is in line with peers. A large proportion (over 50%) of his estimated remuneration is variable – thus linking pay to company performance. The commission structure of upto 3% of net profits is open-ended – as the company grows in size, it must consider setting a cap in absolute amounts on the variable components of the remuneration structure.
26-Mar-18	SRF Ltd	Postal Ballot	Management	Approve SRF Long Term Share based Incentives Plan (SRF LTIP) through primary issue of shares	For	For	SRF proposes to issue stock options and share purchase rights under in SRF LTIP scheme – the size of which will not exceed 300,000 shares, which is 0.52% of the total paid-up capital. The company may issue these options or share purchase rights at price decided at a later date. The amount seems reasonable if compared to total employee cost of the company and is being given in lieu of the fundamental change the company has seen over the last few years and is currently undergoing.
26-Mar-18	SRF Ltd	Postal Ballot	Management	Approve SRF Long Term Share based Incentives Plan (SRF LTIP) and its implementation through trust route	For	For	SRF proposes to issue stock options and share purchase rights under in SRF LTIP scheme – the size of which will not exceed 300,000 shares, which is 0.52% of the total paid-up capital. The company may issue these options or share purchase rights at price decided at a later date. The amount seems reasonable if compared to total employee cost of the company and is being given in lieu of the fundamental change the company has seen over the last few years and is currently undergoing.

-•

Meeting Date	Company Name	Type of meetings (AGM/EGM)	Proposal by Management or Shareholder	Proposal's description	Investee company's Management Recommendation	Vote (For/ Against/ Abstain)	Reason supporting the vote decision
26-Mar-18	SRF Ltd	Postal Ballot	Management	Approve extension of SRF LTIP to employees of subsidiaries	For	For	SRF proposes to issue stock options and share purchase rights under in SRF LTIP scheme – the size of which will not exceed 300,000 shares, which is 0.52% of the total paid-up capital. The company may issue these options or share purchase rights at price decided at a later date. The amount seems reasonable if compared to total employee cost of the company and is being given in lieu of the fundamental change the company has seen over the last few years and is currently undergoing.
26-Mar-18	SRF Ltd	Postal Ballot	Management	Approve extension of SRF LTIP to employees of the holding company	For	Against	We feel that the LTIP should not be issued to the employees of the holding company as they do not have any role in the operations of the company.
26-Mar-18	SRF Ltd	Postal Ballot	Management	Approve and implement SRF LTIP through secondary acquisition of equity shares	For	For	In the event that SRF Limited chooses to implement SRF LTIP through the trust route, it seeks to approve secondary acquisition of equity shares by the trust. We approve the same.
26-Mar-18	SRF Ltd	Postal Ballot	Management	Authorize trust to implement SRF LTIP through secondary acquisition of equity shares	For	For	In the event that SRF Limited chooses to implement SRF LTIP through the trust route, it seeks to approve secondary acquisition of equity shares by the trust. We approve the same.
26-Mar-18	SRF Ltd	Postal Ballot	Management	Approve provisioning of funds to trust for secondary acquisition of equity shares	For	For	The company seeks approval to give loan to the trust of upto 5% of the paid up capital and free reserves of the previous financial years to enable acquisition of shares from the secondary market. We approve the same.

Notes:-

I) *Court convened event of Oriental Sales Agencies (India) Private Limited which was to be held on April 11, 2017 had been withdrawn by the company through its prayer to NCLT.

II) **Details of Aditya Birla Nuvo Limited- Secured Creditors/Unsecured Creditors meeting Meeting Date

- #Details of Sun Pharmaceutical Industries Limited- Secured Creditors/Unsecured Creditors meeting Meeting Date 20-Jun-17
- II) ##Details of Adani Ports And Special Economic Zone Limited- Secured Creditors/Unsecured Creditors meeting Meeting Date 27-Jun-17
- III) Please note that Fixed Income Team has received notice from IL&FS Enery Development Company Limited on June 13, 2017 seeking consent for the amalgamation of IL&FS Renewable Enery Limited (IREL) and IL&FS Energy Development Limites (IEDCL) and the same has been aproved by Fixed Inocme Team on June 27, 2017 for the following ISIINs- INE938L08023, INE938L08023, INE938L08049, INE938L08056 and INE938L08056.

IV) For Ashiana Housing Limited ***:-

Please note that for AGM event of Ashiana Housing Limited which was to be held on August 28, 2017, we had voted on 10 resolutions, however due to some technical error on NSDL E-voting portal only resolution no.1 was considered successful out of 10 resolutions.

V) For Axis Bank Limited###:-

Please note that for EGM event of Axis Bank Limited which was to be held on December 8, 2017, we could not vote on the resolutions, due to some technical error on KARVY E-voting portal.

⁴⁻Apr-17

INDEPENDENT AUDITOR'S REPORT

To the Trustees of DSP BlackRock Mutual Fund

Report on the Financial Statements

We have audited the accompanying financial statements of the Schemes of DSP BlackRock Mutual Fund mentioned below (collectively the 'Schemes'), which comprise the BalanceSheet as at 31 March 2018/maturity date, and the Revenue Account and the Cash Flow Statement for the period 01 April 2017 or date of launch of the respective Schemes to 31 March 2018or maturity date ('the year/the period'), and a summary of significant accounting policies and other explanatory information. Presentation of these separate Balance Sheets, Revenue Accounts and CashFlow Statements in a columnar form is not intended to indicate that they bear any relation to each other, or are interdependent or comparable in any way:

- DSP BlackRock FTP Series 36 15M (Maturity Date 27-Apr-2017);
- DSP BlackRock FTP Series 37 14M (Maturity Date 27-Apr-2017);
- DSP BlackRock FMP Series 146 12M (Maturity Date 06-Jun-2017);
- DSP BlackRock FMP Series 148 12M (Maturity Date 06-Jun-2017);
- DSP BlackRock FTP Series 38 25M;
- DSP BlackRock FMP Series 149 12M (Maturity Date 19-Jun-2017);
- DSP BlackRock FMP Series 150 13M (Maturity Date 11-Apr-2017);
- DSP BlackRock FMP Series 151 12M (Maturity Date 19-Jun-2017);
- DSP BlackRock FMP Series 152 12.5M (Maturity Date 11-Apr-2017);
- DSP BlackRock FMP Series 153 12M (Maturity Date 27-Jun-2017);
- DSP BlackRock FMP Series 154 12.5M (Maturity Date 11-Apr-2017);
- DSP BlackRock FMP Series 155 12M (Maturity Date 03-Apr-2017);
- DSP BlackRock FMP Series 161 12M (Maturity date 27 April 2017);
- DSP BlackRock FMP Series 162 12M (Maturity date 27 April 2017);
- DSP BlackRock FMP Series 163 12M (Maturity date 27 April 2017);
- DSP BlackRock FMP Series 164 12M (Maturity Date 16-May-2017);
- DSP BlackRock FTP Series 44 36M;
- DSP BlackRock FMP Series 192 36M;
- DSP BlackRock FMP Series 195 36M;
- DSP BlackRock FMP Series 196 37M;
- DSP BlackRock FMP Series 204 37M;
- DSP BlackRock FMP Series 205 37M;
- DSP BlackRock FMP Series 209 37M;
- DSP BlackRock FMP Series 210 36M;
- DSP BlackRock FMP Series 211 38M;
- DSP BlackRock FMP Series 217 40M;
- DSP BlackRock FMP Series 218 40M;
- DSP BlackRock FMP Series 219 40M;
- DSP BlackRock FMP Series 220 40M;
- DSP BlackRock FMP Series 221 40M;
- DSP BlackRock FMP Series 222 3M;
- DSP BlackRock FMP Series 222 39M;
- DSP BlackRock FMP Series 223 39M;
 DSP BlackRock FMP Series 224 39M;
- DSF BlackRock FMP Series 224 39M;
 DSP BlackRock FMP Series 226 39M; and
- DSP BlackRock FMP Series 227 39M

Management's Responsibility for the Financial Statements

Management of DSP BlackRock Investment Managers Private Limited (the 'Management'), the scheme's asset manager, is responsible for the preparation of the financial statements that give a true and fair view of the financial position, financial performance and cashflows, where applicable, of the Schemes in accordance with accounting principles generally accepted in India, including the accounting policies and standards specified in the Ninth Schedule to the Securities and Exchange Board of India (Mutual Funds) Regulations, 1996 and amendments thereto (the 'Regulations'). This responsibility also includes maintenance of adequate accounting records and the design, implementation and maintenance of internal control relevant to the preparation and presentation of the financial statements that give a true and

fair view and are free from material misstatement, whether due to fraud or error.

Auditors' Responsibility

Our responsibility is to express an opinion on the financial statements based on our audit. We conducted our audit in accordance with the Standards on Auditing issued by the Institute of Chartered Accountants of India. Those Standards require that we comply with ethical requirements and plan and perform the audit to obtain reasonable assurance about whether the financial statements are free from material misstatement.

An audit involves performing procedures to obtain audit evidence about the amounts and disclosures in the financial statements. The procedures selected depend on the auditor's judgment, including the assessment of the risks of material misstatement of the financial statements, whether due to fraud or error. In making those risk assessments, the auditor considers internal control relevant to the Scheme's preparation and fair presentation of the financial statements in order to design audit procedures that are appropriate in the circumstances but not for the purpose of expressing an opinion on the effectiveness of the entity's internal control. An audit also includes evaluating the appropriateness of accounting policies used and the reasonableness of the accounting estimates made by management, as well as evaluating the overall presentation of the financial statements. We believe that the audit evidence we have obtained is sufficient and appropriate to provide a basis for our audit opinion.

Opinion

In our opinion and to the best of our information and according to the explanations given to us, the financial statements give the information required by the Regulations in the manner so required and give a true and fair view in conformity with the accounting principles generally accepted in India:

- (a) in the case of the Balance Sheet, of the state of affairs of the Schemes as at 31 March 2018/maturity date;
- (b) in the case of the Revenue Account, of the surplus for the period 01 April2017/ date of launch till 31 March 2018/maturity date; and
- (c) in the case of the Cash Flow Statement, where applicable, of the cash flows for the period 01 April 2017/date of launch till31 March2018/maturity date.

Report on Other Legal and Regulatory Requirements

As required by Regulation 55(4) and Clause 5(ii)(2) of the Eleventh Schedule of the Regulations, we report that:

- We have obtained all the information and explanations, which to the best of our knowledge and belief were necessary for the purposes of our audit.
- b) In our opinion, the balance sheet, revenue account and cash flow statement, where applicable, dealt with by this report have been prepared in conformity with the accounting policies and standards specified in the Ninth Schedule to the Regulations.
- c) The balance sheet, revenue account and cash flow statement dealt with by this report are in agreement with the books of account of the Schemes.
 - In our opinion, and on the basis of information and explanations given to
 us, the methods used to value non-traded securities as at 31 March 2018
 are in accordance with the Regulations and other guidelines issued by the
 Securities and Exchange Board of India, as applicable, and approved by the
 Board of Trustees, and are fair and reasonable.

For S.R. BATLIBOI & CO. LLP

Chartered Accountants

ICAI Firm Registration Number: 301003E / E300005

Sd/-

per Viren H. Mehta Partner Membership Number: 048749 Mumbai Date: 26 June, 2018

Pankaj Sharma

Fund Manager

Kalpen Parekh

Mumbai, 25 June, 2018

President

DSP BLACKROCK MUTUAL FUND BALANCE SHEET AS AT MARCH 31,2018 / MATURITY DATE

	Schedule	DSP BlackRock 36 - 15M (Matu Apr-2 (DSPBRFTP -	urity Date 27- 017)	DSP BlackRoc 37 - 14M (Mat Apr-2 (DSPBRFTP -	urity Date 27- 017)	DSP BlackRock 146 - 12M (Mat Jun-2 (DSPBRFMP - Se	turity Date 06- 017)	DSP BlackRock 148 - 12M (Mat Jun-2 (DSPBRFMP - Se	urity Date 06- 017)
		As at As at		As at	As at	As at	As at	As at	As at
		27.04.17	31.03.17 *	27.04.17	31.03.17	06.06.17 *	31.03.17	06.06.17 *	31.03.17
		۲	۲	۲.	۲	۲	۲	۲	۲
LIABILITIES									
Unit Capital	1	432,025,042	432,025,042	342,891,898	342,891,898	1,735,664,007	1,735,664,007	40,244,398	40,244,398
Reserves & Surplus	2	130,622,785	128,046,543	102,585,962	100,552,332	550,117,298	523,168,855	12,318,971	11,702,426
Current Liabilities &	3	165,949	321,915	143,417	273,342	95,738	650,969	10,416	43,848
Provisions									
	[562,813,776	560,393,500	445,621,277	443,717,572	2,285,877,043	2,259,483,831	52,573,785	51,990,672
ASSETS									
Investments	4	-	520,071,006	-	413,070,286	-	2,258,178,139	-	51,229,858
Other Current Assets	5	562,813,776	40,322,494	445,621,277	30,647,286	2,285,877,043	1,305,692	52,573,785	760,814
		562,813,776	560,393,500	445,621,277	443,717,572	2,285,877,043	2,259,483,831	52,573,785	51,990,672
Notes to Accounts	7								

	Schedule	DSP BlackRock 149 - 12M (Mat Jun-2 (DSPBRFMP - Se	turity Date 19- 2017) 150 - 13M (Maturity Date 11- Apr-2017)		DSP BlackRock FTP - Series 38 - 25M (DSPBRFTP - S38 - 25M)		DSP BlackRock FMP - Series 151 - 12M (Maturity Date 19- Jun-2017) (DSPBRFMP - Series 151 - 12M)		
		As at 19.06.17	As at 31.03.17	As at 11.04.17	As at 31.03.17	As at 17.04.17	As at 31.03.17	As at 19.06.17	As at 31.03.17
		₹	₹	₹	₹	₹	₹	₹	₹
LIABILITIES									
Unit Capital	1	1,772,744,055	1,772,744,055	690,348,376	690,348,376	802,628,687	802,628,687	3,710,580,039	3,710,580,039
Reserves & Surplus	2	565,550,350	532,750,698	199,298,949	197,850,778	237,614,142	234,789,668	1,151,781,857	1,083,404,732
Current Liabilities &	3	204,968	350,277	408,869	473,495	1,310,651	1,126,985	269,888	1,812,876
Provisions									
		2,338,499,373	2,305,845,030	890,056,194	888,672,649	1,041,553,480	1,038,545,340	4,862,631,784	4,795,797,647
ASSETS									
Investments	4	-	2,304,854,622	-	841,086,917	-	1,037,535,206	-	4,793,097,212
Other Current Assets	5	2,338,499,373	990,408	890,056,194	47,585,732	1,041,553,480	1,010,134	4,862,631,784	2,700,435
		2,338,499,373	2,305,845,030	890,056,194	888,672,649	1,041,553,480	1,038,545,340	4,862,631,784	4,795,797,647
Notes to Accounts	7								

	Schedule	edule DSP BlackRock FMP - Series 152 - 12.5M (Maturity Date 11-Apr-2017) (DSPBRFMP - Series 152 - 12.5M) DSP BlackRock FMP - Series 153 - 12M (Maturity Date 27- Jun-2017) (DSPBRFMP - Series 153 - 12.5M)		urity Date 27- 017)	DSP BlackRock FMP - Series 154 - 12.5M (Maturity Date 11-Apr-2017) (DSPBRFMP - Series 154 - 12.5M)		DSP BlackRock FMP - Series 155 - 12M (Maturity Date 03- Apr-2017) (DSPBRFMP - Series 155 - 12M)		
		As at	As at	As at	As at	As at	As at	As at	As at
		11.04.17	31.03.17	27.06.17	31.03.17	11.04.17	31.03.17	03.04.17	31.03.17
		₹	₹	₹	₹	₹	₹	₹	₹
LIABILITIES									
Unit Capital	1	1,050,955,686	1,050,955,686	121,130,295	121,130,295	430,682,008	430,682,008	613,857,077	613,857,077
Reserves & Surplus	2	303,545,097	301,148,621	36,624,127	34,196,350	121,156,650	120,197,842	171,509,071	170,981,777
Current Liabilities &	3	398,115	670,386	19,569	64,866	198,768	382,710	124,907	657,588
Provisions									
		1,354,898,898	1,352,774,693	157,773,991	155,391,511	552,037,426	551,262,560	785,491,055	785,496,442
ASSETS									
Investments	4	-	1,250,184,055	-	150,096,857	-	509,449,096	-	763,640,135
Other Current Assets	5	1,354,898,898	102,590,638	157,773,991	5,294,654	552,037,426	41,813,464	785,491,055	21,856,307
		1,354,898,898	1,352,774,693	157,773,991	155,391,511	552,037,426	551,262,560	785,491,055	785,496,442
Notes to Accounts	7								

The schedules referred to the above and the notes to accounts form an integral part of the accounts.

As per our attached report of even date

For S. R. Batliboi & Co. LLP Chartered Accountants ICAI Firm Registration No.: 301003E/E300005	For and on behalf of Company Private Lim		For and on behalf o Managers Private L	f Board of DSP BlackRo imited	ock Investment
Sd/- per Viren H. Mehta Partner Membership No.: 048749	Sd/- Shitin D. Desai Chairman	Sd/- S. S. N. Moorthy Director	Sd/- Hemendra Kothari Chairman	Sd/- Dhananjay Mungale Director	Sd/- Laukik Bagwe Fund Manager
			Sd/-	Sd/-	

Mumbai, 26 June, 2018

Mumbai, 26 June, 2018

DSP BLACKROCK MUTUAL FUND BALANCE SHEET AS AT MARCH 31,2018 / MATURITY DATE

	Schedule	DSP BlackRock 161 - 12M (Ma April 2 (DSPBRFMP - Se	turity Date 27 2017)	DSP BlackRock 162 - 12M (Ma April 2 (DSPBRFMP - Se	turity Date 27 2017)	DSP BlackRoc 163 - 12M (Ma April (DSPBRFMP - Se	turity Date 27 2017)	DSP BlackRock 164 - 12M (Mar May-2 (DSPBRFMP - Se	turity Date 16- 2017)
		As at 27.04.17	As at 31.03.17	As at 27.04.17	As at 31.03.17	As at 27.04.17	As at 31.03.17	As at 16.05.17	As at 31.03.17
		₹	₹	₹	₹	₹	₹	₹	₹
LIABILITIES									
Unit Capital	1	776,460,856	776,460,856	229,641,841	229,641,841	125,701,871	125,701,871	345,332,008	345,332,008
Reserves & Surplus	2	217,098,288	212,566,626	64,017,963	62,665,092	34,936,531	34,201,457	95,560,306	92,213,139
Current Liabilities &	3	316,993	516,284	116,217	164,539	80,810	82,994	257,434	181,266
Provisions									
		993,876,137	989,543,766	293,776,021	292,471,472	160,719,212	159,986,322	441,149,748	437,726,413
ASSETS									
Investments	4	-	931,592,596	-	274,529,933	-	150,829,307	-	414,354,094
Other Current Assets	5	993,876,137	57,951,170	293,776,021	17,941,539	160,719,212	9,157,015	441,149,748	23,372,319
		993,876,137	989,543,766	293,776,021	292,471,472	160,719,212	159,986,322	441,149,748	437,726,413
Notes to Accounts	7								

	Schedule -	DSP BlackRock 44 - 3 (DSPBRFTP -	6M	DSP BlackRock 192 - (DSPBRFMP - Se	36M	DSP BlackRock FMP - Series 195 - 36M (DSPBRFMP - Series 195 - 36M)		DSP BlackRock FMP - Series 196 - 37M (DSPBRFMP - Series 196 - 37M)	
	Schedule	As at 28.09.17	As at 31.03.17	As at 31.03.18	As at 31.03.17	As at 31.03.18	As at 31.03.17	As at 31.03.18	As at 31.03.17
		₹	₹	₹	₹	₹	₹	₹	₹
LIABILITIES Unit Capital	1	488,630,395	488,630,395	796,811,340	796,811,340	459,042,873	459,042,873	2,396,384,730	2,396,384,730
Reserves & Surplus Current Liabilities & Provisions	2 3	144,452,796 57,699	124,460,791 64,809	175,111,690 311,015	100,921,543 141,622	91,082,495 66,741	52,348,261 60,648	410,832,815 8,565,210	200,163,099 4,836,060
		633,140,890	613,155,995	972,234,045	897,874,505	550,192,109	511,451,782	2,815,782,755	2,601,383,889
ASSETS									
Investments	4	-	584,797,048	925,759,605	866,953,558	527,650,089	491,667,848	2,680,578,380	2,471,599,418
Other Current Assets	5	633,140,890 633,140,890	28,358,947 613,155,995	46,474,440 972,234,045	30,920,947 897,874,505	22,542,020 550,192,109	19,783,934 511,451,782	135,204,375 2,815,782,755	129,784,471 2,601,383,889
Notes to Accounts	7	000,140,000	0.0,100,000	5, 2,254,045	007,074,000	550,152,105	511,451,702	2,010,702,705	2,001,000,000

	Schedule	DSP BlackRock FMP - Series 204 - 37M (DSPBRFMP - Series 204 - 37M)		205 - (DSPBRFMP -	205 - 37M (DSPBRFMP - Series 205 - 37M)		: FMP - Series 37M Series 209 - A)	Series 210 - 36M	DSP BlackRock FMP Series 211 - 38M (DSPBRFMP - Series 211 - 38M)
		As at	As at	As at	As at	As at	As at	As at	As at
		31.03.18	31.03.17	31.03.18	31.03.17	31.03.18	31.03.17	31.03.18	31.03.18
		₹	₹	₹	₹	₹	₹	₹	₹
LIABILITIES									
Unit Capital	1	1,485,891,866	1,485,891,866	1,017,113,700	1,017,113,700	715,429,539	715,429,539	546,346,344	253,735,829
Reserves & Surplus	2	108,939,730	10,154,877	73,816,016	5,843,958	48,224,824	831,366	35,219,531	15,922,057
Current Liabilities &	3	825,811	216,556	465,996	46,928	408,253	6,190	197,131	114,201
Provisions									
		1,595,657,407	1,496,263,299	1,091,395,712	1,023,004,586	764,062,616	716,267,095	581,763,006	269,772,086
ASSETS									
Investments	4	1,563,052,030	1,479,572,205	1,065,989,570	1,011,747,080	748,981,696	684,843,610	568,373,496	262,301,356
Other Current Assets	5	32,605,377	16,691,094	25,406,142	11,257,506	15,080,920	31,423,485	13,389,510	7,470,730
		1,595,657,407	1,496,263,299	1,091,395,712	1,023,004,586	764,062,616	716,267,095	581,763,006	269,772,086
Notes to Accounts	7								

The schedules referred to the above and the notes to accounts form an integral part of the accounts. As per our attached report of even date.

Sd/-

Shitin D. Desai

Chairman

For S. R. Batliboi & Co. LLP

Chartered Accountants ICAI Firm Registration No.: 301003E/E300005

Sd/per **Viren H. Mehta** Partner Membership No.: 048749 Sd/-

For and on behalf of Board of DSP BlackRock Trustee

Sa/-S. S. N. Moorthy Director

loorthy

For and on behalf of Board of DSP BlackRock Investment Managers Private Limited

Sd/- Hemendra Kothari Chairman	Sd/- Dhananjay Mungale Director	Sd/- Laukik Bagwe Fund Manager
Sd/- Kalpen Parekh President	Sd/- Pankaj Sharma Fund Manager	
Mumbai, 25 June, 20	18	

Company Private Limited

• Annual Report 2017-2018 | 135

DSP BLACKROCK MUTUAL FUND BALANCE SHEET AS AT MARCH 31,2018 / MATURITY DATE

	Sched- ule	DSP BlackRock FMP Series 217 - 40M (DSPBRFMP - Series 217 - 40M)	DSP BlackRock FMP Series 218 - 40M (DSPBRFMP - Series 218 - 40M)	DSP BlackRock FMP Series 219 - 40M (DSPBRFMP - Series 219 - 40M)	DSP BlackRock FMP Series 220 - 40M (DSPBRFMP - Series 220 - 40M)	DSP BlackRock FMP Series 221 - 40M (DSPBRFMP - Series 221 - 40M)
	ule	As at 31.03.18				
		₹	₹	₹	₹	₹
LIABILITIES						
Unit Capital	1	1,241,537,618	272,866,210	2,270,294,839	2,312,696,136	2,338,042,300
Reserves & Surplus	2	22,413,055	4,604,118	35,128,860	28,420,265	32,247,534
Current Liabilities &	3	137,773	30,536	300,957	747,783	792,052
Provisions						
		1,264,088,446	277,500,864	2,305,724,656	2,341,864,184	2,371,081,886
ASSETS						
Investments	4	1,223,100,264	266,740,072	2,236,304,435	2,288,819,724	2,329,093,490
Other Current Assets	5	40,988,182	10,760,792	69,420,221	53,044,460	41,988,396
		1,264,088,446	277,500,864	2,305,724,656	2,341,864,184	2,371,081,886
Notes to Accounts	7					

	Sched-	DSP BlackRock FMP Series 222 - 3M (DSPBRFMP - Series 222 - 3M)	DSP BlackRock FMP Series 223 - 39M (DSPBRFMP - Series 223 - 39M)	DSP BlackRock FMP Series 224 - 39M (DSPBRFMP - Series 224 - 39M)	DSP BlackRock FMP Series 226 - 39M (DSPBRFMP - Series 226 - 39M)	DSP BlackRock FMP Series 227 - 39M (DSPBRFMP - Series 227 - 39M)
	ule	As at 31.03.18	As at 31.03.18	As at 31.03.18	As at 31.03.18	As at 31.03.18
		₹	₹	₹	₹	₹
LIABILITIES Unit Capital	1	2,235,776,021	2,872,819,016	2,516,345,029	4,263,355,358	1,432,569,181
Reserves & Surplus Current Liabilities & Provisions	2 3	18,446,479 191,388		16,655,698 109,396		3,062,896 26,013
		2,254,413,888	2,900,626,474	2,533,110,123	4,281,785,787	1,435,658,090
ASSETS						
Investments	4	2,251,541,260	2,840,569,861	2,484,338,185	4,217,984,635	1,333,355,935
Other Current Assets	5	2,872,628	60,056,613	48,771,938	63,801,152	102,302,155
		2,254,413,888	2,900,626,474	2,533,110,123	4,281,785,787	1,435,658,090
Notes to Accounts	7					

The schedules referred to the above and the notes to accounts form an integral part of the accounts. As per our attached report of even date.

For S. R. Batliboi & Co. LLP

Chartered Accountants ICAI Firm Registration No.: 301003E/E300005

Sd/- Sd/- Sd/- Shit Partner Chai

Sd/- Sd/-Shitin D. Desai S. S. I Chairman Direct

Company Private Limited

Sd/-S. S. N. Moorthy Director

For and on behalf of Board of DSP BlackRock Trustee

For and on behalf of Board of DSP BlackRock Investment Managers Private Limited

Sd/-	Sd/-	Sd/-
Hemendra Kothari	Dhananjay Mungale	Laukik Bagwe
Chairman	Director	Fund Manager

Sd/- Sd/Kalpen Parekh
President Fund Manager
Mumbai, 25 June, 2018

Mumbai, 26 June, 2018

Membership No.: 048749

Mumbai, 26 June, 2018

	Schedule	FTP - Serie (Maturity D 2017) (DSP - 1	ate 27-Apr- BRFTP - S36	FTP - Serie (Maturity D 2017) (DSP - 14	ackRock s 37 - 14M oate 27-Apr- BRFTP - S37 4M)	FMP - Serie (Maturity Jun-2017) (- Series 1	ackRock s 146 - 12M v Date 06- DSPBRFMP 46 - 12M)	FMP - Serie (Maturity Jun-2017) (- Series 1	ackRock s 148 - 12M v Date 06- DSPBRFMP 48 - 12M)
		Period ended 27.04.17	Year ended 31.03.17	Period ended 27.04.17	Year ended 31.03.17	Period ended 06.06.17	Year ended 31.03.17	Period ended 06.06.17	Year ended 31.03.17
		₹	₹	₹	₹	₹	₹	₹	₹
INCOME & GAINS Interest Profit on sale/redemption of investments (net) Profit on inter-scheme sale of Investments (net)	6	964,437 2,902,602 -	43,588,092 - -	851,490 2,003,173 -	34,681,491 - -	402,617 36,962,218 -	245,483,484 1,642,449 -	15,225 837,492 -	5,986,346 - -
Miscellaneous Income Write back of provision for unrealised loss in the value of investments		-	- 294,467	-	- 265,041	-	- 4,957,158	-	۔ 252,958
Change in net unrealised gain in the value of investments		(1,153,309) 2,713,730	1,048,047 44,930,606	(711,869) 2,142,794	,	(10,178,139)	3,228,777 255,311,868	(229,858) 622,859	20,277 6,259,581
EXPENSES & LOSSES		2,713,730	44,930,000	2,142,794	33,339,209	27,180,090	233,311,000	022,039	0,239,381
Management fees Service tax / GST on management fees Transfer agents fees and expenses Custodian fees and Transaction charges Trusteeship fees Commission to agents		88,128 13,219 4,193 470 1,150 9,951	1,814,936 270,722 57,239 28,282 13,800 152,279	66,955 10,043 3,320 434 1,150 10,047	45,326 22,573	57,952 8,693 32,366 - 8,050 -	160,647	567 85 70 - -	12,801 1,877 8,595 4,829 - 28,739
Payment to Auditor's Audit fees (including Service Tax /GST) Other operating expenses Investor Education and Awareness expenses Loss on sale/redemption of investments (net) Loss on inter-scheme sale of Investments (net) Change in net unrealised loss in the value of		5,175 6,895 8,307 - -	57,195 6,292 108,192 2,047,856 -	5,175 5,463 6,577 - -		10,350 37,406 83,436 - -	38,857	3,632 41 1,919 - -	62,370 1,292 16,235 130,255
investments		137,488	4,556,793	109,164	3,705,619	238,253	4,813,244	6,314	266,993
Net income as per Revenue Account Retained surplus brought forward (refer to schedule 2)		2,576,242 126,893,234			31,853,650		250,498,624	616,545 11,472,568	
Less :Transfer to unrealised appreciation reserve - Balance unrealised appreciation reserve, end of year/period		-	1,153,309	-	711,869	-	10,178,139	-	229,858
 Balance unrealised appreciation reserve, beginning of year/period 		1,153,309	105,262	711,869	99,132	10,178,139	6,949,362	229,858	209,581
Net change in unrealised appreciation in value of investments transferred (to)/from unrealised appreciation reserve		1,153,309	(1,048,047)	711,869	(612,737)	10,178,139	(3,228,777)	229,858	(20,277)
Income available for Appropriation		130,622,785	126,893,234	102,585,962	99,840,463	550,117,298	796,323,230	12,318,971	19,076,873
Appropriation									
Income Distributed during the year / period (refer note 3 of schedule 7) Tax on income distributed during the year / period		-	-	-	-	-	-	-	-
Retained Surplus carried forward to Balance Sheet Notes to Accounts	7	130,622,785	126,893,234	102,585,962	99,840,463	550,117,298	796,323,230	12,318,971	19,076,873

As per our attached report of even date.

For S. R. Batliboi & Co. LLP

Chartered Accountants ICAI Firm Registration No.: 301003E/E300005

Sd/-
per Viren H. Mehta
Partner
Membership No.: 048749

For and on behalf of Board of DSP BlackRock Trustee **Company Private Limited**

For and on behalf of Board of DSP BlackRock Investment **Managers Private Limited**

Sd/-
Shitin D. Desai
Chairman

Sd/-S. S. N. Moorthy Director

Sd/-	Sd/-	Sd/-
	Dhananjay Mungale	Laukik Bagwe
Chairman	Director	Fund Manager

Sd/-Sd/-Kalpen Parekh President Mumbai, 25 June, 2018

Pankaj Sharma Fund Manager

Mumbai, 26 June, 2018

Mumbai, 26 June, 2018

Annual Report 2017-2018 | 137

	Schedule	FMP - Serie (Maturity D 20 (DSPBRFMP	ackRock s 149 - 12M Date 19-Jun- 17) - Series 149 2M)	FMP - Serie (Maturity D 20 (DSPBRFMP	ackRock s 150 - 13M Date 11-Apr- 17) - Series 150 3M)	Series 3	Rock FTP - 8 - 25M - S38 - 25M)	DSP BlackRock FMP - Series 151 - 12M (Maturity Date 19-Jun-2017) (DSPBRFMP - Series 151 - 12M)		
		Period ended 19.06.17	Year ended 31.03.17	Period ended 11.04.17	Year ended 31.03.17	Period ended 17.04.17	Year ended 31.03.17	Period ended 19.06.17	Year ended 31.03.17	
		₹	₹	₹	₹	₹	₹	₹	₹	
INCOME & GAINS Interest Profit on sale/redemption of investments (net) Profit on inter-scheme sale of Investments (net) Miscellaneous Income	6	401,486 37,606,276 - -	212,635,158 - - -	1,209,849 1,918,199 - -		791,093 9,487,457 - -	63,869,539 5,026,832 - -	832,624 78,206,436 - -	366,526,712 5,347,699 93,308 -	
Write back of provision for unrealised loss in the value of investments		-	9,810,782	-	1,988,354	-	148,680	-	3,406,705	
Change in net unrealised gain in the value of investments		(4,854,623)	1 1 1 1 1 1 1 1 1 1 1 1 1 1 1 1 1 1 1	(1,311,139)		(7,124,168)	6,622,032		(1,714,722)	
		33,153,139	220,862,969	1,816,909	70,946,274	3,154,382	75,667,083	68,941,847	373,659,702	
EXPENSES & LOSSES Management fees Service tax / GST on management fees Transfer agents fees and expenses Custodian fees and Transaction charges		127,954 19,193 50,687 -	1,303,262 195,482 288,996 137,427	216,410 32,461 2,609 438	444,793 90,698	250,666 37,600 4,815 453	3,467,112 520,062 97,533 46,910	134,496 20,174 105,550 -	17,402,844 2,610,419 503,109 241,999	
Trusteeship fees Commission to agents Payment to Auditor's Audit fees (including Service Tax /GST)		11,500 - 10,350	36,089	1,150 - 5,175	359,467	2,300 - 5,175	29,323 27,781 62,370	24,150 - 15,525	128,800 681,039 62,370	
Other operating expenses Investor Education and Awareness expenses Loss on sale/redemption of investments (net) Loss on inter-scheme sale of Investments (net) Change in net unrealised loss in the value of investments		32,005 101,798 - -	33,580 571,651 2,970,565 - -	1,135 5,360 - - -	9,807 171,436 1,563,208 - -	11,518 9,682 - -	14,234 202,511 - -	53,147 211,680 - - -	57,429 950,943 - -	
		353,487	5,677,622	264,738		322,209	4,467,836		22,638,952	
Net income as per Revenue Account Retained surplus brought forward (refer to schedule 2)			215,185,347 465,067,668	1,552,171 196,539,639		2,832,173 227,665,500		68,377,125 1,073,307,519	351,020,750 749,974,204	
Less :Transfer to unrealised appreciation reserve - Balance unrealised appreciation reserve, end		_	4,854,623	-	1.311.139	-	7,124,168	-	10,097,213	
 of year/period Balance unrealised appreciation reserve, beginning of year/period 		4,854,623		1,311,139	, , , , , ,	7,124,168	502,136	10,097,213	11,811,935	
Net change in unrealised appreciation in value of investments transferred (to)/from unrealised appreciation reserve		4,854,623	1,582,971	1,311,139	(174,211)	7,124,168	(6,622,032)	10,097,213	1,714,722	
Income available for Appropriation		565,550,350	681,835,986	199,402,949	196,539,639	237,621,841	265,660,635	1,151,781,857	1,102,709,676	
Appropriation Income Distributed during the year / period (refer note 3 of schedule 7)		-	-	75,116	-	5,561	16,202	-	79	
Tax on income distributed during the year / period		-	-	28,884	-	2,138	6,597	-	31	
Retained Surplus carried forward to Balance Sheet		565,550,350	681,835,986	199,298,949	196,539,639	237,614,142	265,637,836	1,151,781,857	1,102,709,566	
Notes to Accounts	7									

The schedules referred to the above and the notes to accounts form an integral part of the accounts. As per our attached report of even date.

For S. R. Batliboi & Co. LLP

Chartered Accountants ICAI Firm Registration No.: 301003E/E300005

Sd/-
per Viren H. Mehta
Partner
Membership No.: 048749

Sd/-**Shitin D. Desai** Chairman

Company Private Limited

Sd/-**S. S. N. Moorthy**

For and on behalf of Board of DSP BlackRock Trustee

Director

For and on behalf of Board of DSP BlackRock Investment Managers Private Limited

Sd/-	Sd/-	Sd/-
Hemendra Kothari	Dhananjay Mungale	Laukik Bagwe
Chairman	Director	Fund Manager

Sd/- So Kalpen Parekh President Fu Mumbai, 25 June, 2018

Sd/-**Pankaj Sharma** Fund Manager

Mumbai, 26 June, 2018

Mumbai, 26 June, 2018

	Schedule	FMP - Series (Maturity D 20 (DSPBRFMP	ackRock 152 - 12.5M bate 11-Apr- 17) - Series 152 5M)	FMP - Serie (Maturity D 20 (DSPBRFN	ackRock s 153 - 12M Date 27-Jun- 17) MP - Series 12M)	FMP - Series (Maturity D 20 (DSPBRFMP	ackRock 154 - 12.5M Date 11-Apr- 17) - Series 154 .5M)	FMP - Serie (Maturity D 20 (DSPBRFMP	ackRock s 155 - 12M Date 03-Apr- 17) - Series 155 2M)
		Period ended 11.04.17	Year ended 31.03.17	Period ended 27.06.17	Year ended 31.03.17	Period ended 11.04.17	Year ended 31.03.17	Period ended 03.04.17	Year ended 31.03.17
		₹	₹	₹	₹	₹	₹	₹	₹
INCOME & GAINS Interest Profit on sale/redemption of investments (net) Profit on inter-scheme sale of Investments (net) Miscellaneous Income	6	1,889,096 1,794,379 - -	106,778,987 - - -	37,660 2,516,793 -		736,029 1,302,469 - -	42,391,750 - - -	306,812 3,909,260 - -	59,185,592 - 2,619 -
Write back of provision for unrealised loss in the value of investments		-	3,135,030	-	444,788	-	645,250	-	667,935
Change in net unrealised gain in the value of investments		(930,895)	539,903	(96,856)	. , ,	(920,047)	474,916	.,,,,	2,526,357
		2,752,580	110,453,920	2,457,597	16,983,825	1,118,451	43,511,916	542,415	62,382,503
EXPENSES & LOSSES Management fees Service tax / GST on management fees Transfer agents fees and expenses Custodian fees and Transaction charges Trusteeship fees Commission to agents		290,521 43,578 3,971 675 2,300	3,181,607 475,473 138,037 67,732 34,500 70,697	1,082 162 2,707 - -	621,370 92,869 21,514 10,706 3,410 5,919	19,228 1,618 261 1,150	208,209 56,264 27,795	1,657 667 37	2,742,980 409,280 80,257 38,333 19,550 347
Payment to Auditor's Audit fees (including Service Tax /GST) Other operating expenses Investor Education and Awareness expenses Loss on sale/redemption of investments (net) Loss on inter-scheme sale of Investments (net) Change in net unrealised loss in the value of investments		5,175 1,725 8,159 - -	62,370 14,840 260,916 4,792,490 -	15,525 2,545 7,549 - -	2,781	5,175 698 3,324 - -		222 1,291	62,370 8,638 151,700 2,933,905 - -
		356,104	9,098,662	29,570			2,702,344		6,447,360
Net income as per Revenue Account Retained surplus brought forward (refer to schedule 2) Less :Transfer to unrealised appreciation reserve			101,355,258 199,402,371		16,118,567 33,983,649	958,808 119,277,795		527,444 167,308,120	
 Balance unrealised appreciation reserve, end of year/period 		-	930,895	-	96,856	-	920,047	-	3,673,657
 Balance unrealised appreciation reserve, beginning of year/period 		930,895	390,992	96,856	545,145	920,047	445,131	3,673,657	1,147,300
Net change in unrealised appreciation in value of investments transferred (to)/from unrealised appreciation reserve		930,895	(539,903)	96,856	448,289	920,047	(474,916)	3,673,657	(2,526,357)
Income available for Appropriation		303,545,097	300,217,726	36,624,377	50,550,505	121,156,650	119,277,795	171,509,221	167,308,120
Appropriation									
Income Distributed during the year / period (refer note 3 of schedule 7) Tax on income distributed during the year /		-	-	181	397 152	-	-	108	-
period Retained Surplus carried forward to Balance Sheet		303,545,097	300,217,726			121,156,650	119,277,795	171,509,071	167,308,120
Notes to Accounts	7								

The schedules referred to the above and the notes to accounts form an integral part of the accounts. As per our attached report of even date.

For S. R. Batliboi & Co. LLP Chartered Accountants

ICAI Firm Registration No.: 301003E/E300005

Sd/per **Viren H. Mehta** Partner Membership No.: 048749 Sd/-**Shitin D. Desai** Chairman Sd/-**S. S. N. Moorthy** Director

For and on behalf of Board of DSP BlackRock Trustee

Sd/-

For and on behalf of Board of DSP BlackRock Investment Managers Private Limited

Sd/-	Sd/-	Sd/-
Hemendra Kothari Chairman	Dhananjay Mungale Director	Laukik Bagwe Fund Manager
		i ana manager
Sd/-	Sd/-	
Kalpen Parekh	Pankaj Sharma	
President	Fund Manager	

Mumbai, 26 June, 2018

Mumbai, 26 June, 2018

Company Private Limited

President Fund Manag Mumbai, 25 June, 2018

		FMP - Serie (Maturity D 20	ackRock s 161 - 12M ate 27 April 17)	FMP - Serie (Maturity D 20	ackRock es 162 - 12M Date 27 April 17)	20	s 163 - 12M ate 27 April 17)	DSP Bla FMP - Serie (Maturity D 20	s 164 - 12M ate 16-May- 17)
	Schedule	(DSPBRFMP - 12			- Series 162 2M)	(DSPBRFMP - 12		(DSPBRFMP - 12	
		Period ended 27.04.17	Year ended 31.03.17	Period ended 27.04.17	Year ended 31.03.17	Period ended 27.04.17	Year ended 31.03.17	Period ended 16.05.17	Year ended 31.03.17
		₹	₹	₹	₹	₹	₹	₹	₹
INCOME & GAINS Interest Profit on sale/redemption of investments (net) Profit on inter-scheme sale of Investments (net)	6	1,303,541 5,217,117 -	77,185,679 - -	397,582 2,075,844 -	22,187,590 - -	154,417 1,262,783 -	11,793,740 342,544 -	1,002,143 4,247,988 -	33,492,915 - -
Miscellaneous Income Write back of provision for unrealised loss in the value of investments		-	- 2,031,515	-	- 542,128	-	-	-	- 678,676
Change in net unrealised gain in the value of investments		(1,701,482)	1,387,895	(1,038,576)	691,670	(637,188)	232,913	(1,634,629)	1,244,960
		4,819,176	80,605,089	1,434,850	23,421,388	780,012	12,369,197	3,615,502	35,416,551
EXPENSES & LOSSES Management fees		188,116 28.217	1,981,534 295,940	50,366 7.555	511,133 76.309	24,680 3.702	419,060 62,448	183,021 27,453	489,746 72,904
Service tax / GST on management fees Transfer agents fees and expenses Custodian fees and Transaction charges		7,405	295,940 100,990 49,352		29,844 14,822	3,702 1,197 56	62,448 16,329 8,351	27,453 5,543 275	44,659 22,048
Trusteeship fees Commission to agents		1,150 21,970	26,450 309,016	-	8,050 115,950	- 2,187	52,603	2,300 21,974	13,800 184,634
Payment to Auditor's Audit fees (including Service Tax /GST)		5,175	62,370		62,370	5,175	62,370	10,350	62,370
Other operating expenses Investor Education and Awareness expenses Loss on sale/redemption of investments (net) Loss on inter-scheme sale of Investments (net)		11,648 14,669 - -	10,900 190,891 3,865,224 -	3,414 4,336 - -	3,302 56,411 778,785 -	1,870 2,372 -	1,900 30,864 - -	6,234 11,075 - -	4,823 84,414 1,748,833 -
Change in net unrealised loss in the value of investments		-	-	-	-	-	-	-	-
Net income as per Revenue Account		278,913 4,540,263	6,892,667 73,712,422	81,229 1,353,621	1,656,976 21,764,412	41,239 738,773	653,925 11,715,272	268,225 3,347,277	2,728,231 32,688,320
Retained surplus brought forward (refer to schedule 2)		210,865,144				33,564,269	22,081,910	90,578,510	59,135,150
Less :Transfer to unrealised appreciation reserve - Balance unrealised appreciation reserve, end		-	1.701.482	-	1.038.576	-	637,188	-	1,634,629
of year/period - Balance unrealised appreciation reserve, beginning of year/period		1,701,482	313,587	1,038,576	346,906	637,188	404,275	1,634,629	389,669
Net change in unrealised appreciation in value of investments transferred (to)/from unrealised appreciation reserve		1,701,482	(1,387,895)	1,038,576	(691,670)	637,188	(232,913)	1,634,629	(1,244,960)
Income available for Appropriation		217,106,889	210,865,144	64,018,713	61,626,516	34,940,230	33,564,269	95,560,416	90,578,510
Appropriation Income Distributed during the year / period (refer note 3 of schedule 7)		6,212	-	542	-	2,672	-	79	-
Tax on income distributed during the year / period		2,389	-	208	-	1,027	-	31	-
Retained Surplus carried forward to Balance Sheet	_	217,098,288	210,865,144	64,017,963	61,626,516	34,936,531	33,564,269	95,560,306	90,578,510
Notes to Accounts	7								

The schedules referred to the above and the notes to accounts form an integral part of the accounts. As per our attached report of even date.

For S. R. Batliboi & Co. LLP Chartered Accountants ICAI Firm Registration No.: 301003E/E300005

Sd/per **Viren H. Mehta** Partner Membership No.: 048749 Sd/-**Shitin D. Desai** Chairman

Company Private Limited

Sd/-**S. S. N. Moorthy** Director

For and on behalf of Board of DSP BlackRock Trustee

For and on behalf of Board of DSP BlackRock Investment Managers Private Limited

Sd/-	Sd/-	Sd/-
Hemendra Kothari	Dhananjay Mungale	Laukik Bagwe
Chairman	Director	Fund Manager

Sd/- So Kalpen Parekh Pa President Fu Mumbai, 25 June, 2018

Sd/-**Pankaj Sharma** Fund Manager

Mumbai, 26 June, 2018

Mumbai, 26 June, 2018

140 I Annual Report 2017-2018

ii, 20 June, 2010

	Schedule			DSP BlackRock FMP - Series 192 - 36M (DSPBRFMP - Series 192 - 36M)		DSP BlackRock FMP - Series 195 - 36M (DSPBRFMP - Series 195 - 36M)		DSP BlackRock FMP - Series 196 - 37M (DSPBRFMP - Series 196 - 37M)	
		Period ended 28.09.17	Year ended 31.03.17	31.03.18	31.03.17	Year ended 31.03.18	Year ended 31.03.17	31.03.18	Period ended 31.03.17
		₹	₹	₹	₹	₹	₹	₹	₹
INCOME & GAINS									
Interest	6	20,183,518	50,921,229	83,905,789	83,424,146	40,382,081	43,389,039	238,546,434	178,597,373
Profit on sale/redemption of investments (net) Profit on inter-scheme sale of Investments (net) Miscellaneous Income Write back of provision for unrealised loss in the value of investments		6,271,019 - -	29,199 - -	7,625,403 - -	84,383 - - -	5,856,504 - -	- 711,616 - -	19,558,011 - -	1,747,914 - -
Change in net unrealised gain in the value of		(5,892,949)	137,500		10 965 921	(6,644,742)	3,988,745		40,317,747
investments		(1) 11 11	,	(12,544,889)				(34,355,189)	
EXPENSES & LOSSES		20,561,588	51,087,928	78,986,303	94,374,350	39,593,843	48,089,400	223,749,256	220,663,034
Management fees Service tax / GST on management fees Transfer agents fees and expenses Custodian fees and Transaction charges Trusteeship fees Commission to agents		108,221 16,312 31,139 9,271 6,990 283,654	464,161 68,878 31,418 16,174 6,900 1,059,571	115,985 20,449 93,117 44,807 14,070 1,999,162	90,950 45,074	299,563 45,413 52,894 25,476 14,070 246,119	13,800	1,762,255 264,441 125,096 48,020	17,156,047 2,573,410 198,234 96,780 40,250 5,701
Payment to Auditor's Audit fees (including Service Tax /GST)		31,455	31,320	63,720	62,145	63,720	62,123	63,720	46,575
Other operating expenses Investor Education and Awareness expenses Loss on sale/redemption of investments (net)		18,774 61,807	6,980 57,872	11,288 186,970	10,086	6,149 106,205		38,547	46,373 6,189 376,749 -
Loss on inter-scheme sale of Investments (net)		-	-	-	6,370	-	-	-	-
Change in net unrealised loss in the value of investments		-	-	2,246,588	-	-	-	-	-
linvestments		567,623	1,743,274	4,796,156	12,901,116	859,609	2,349,254	13,079,540	20,499,935
Net income as per Revenue Account		19,993,965	49,344,654			38,734,234		210,669,716	
Retained surplus brought forward (refer to schedule 2) Less :Transfer to unrealised appreciation		118,567,842	69,360,688	87,697,392	17,089,979		3,422,407	159,845,352	-
 reserve Balance unrealised appreciation reserve, end of year/period 		-	5,892,949	679,262	13,224,151	529,711	7,174,453	5,962,558	40,317,747
 Balance unrealised appreciation reserve, beginning of year/period 		5,892,949	5,755,449	13,224,151	2,358,330	7,174,453	3,185,708	40,317,747	-
Net change in unrealised appreciation in value of investments transferred (to)/from unrealised appreciation reserve		5,892,949	(137,500)	12,544,889	(10,865,821)	6,644,742	(3,988,745)	34,355,189	(40,317,747)
Income available for Appropriation		144,454,756	118,567,842	174,432,428	87,697,392	90,552,784	45,173,808	404,870,257	159,845,352
Appropriation Income Distributed during the year / period (refer note 3 of schedule 7) Tax on income distributed during the year /		1,416	-	-	-	-	-	-	-
period		544	-	-	-	-	-	-	-
Retained Surplus carried forward to Balance sheet	_	144,452,796	118,567,842	174,432,428	87,697,392	90,552,784	45,173,808	404,870,257	159,845,352
Notes to Accounts	7								

The schedules referred to the above and the notes to accounts form an integral part of the accounts.

As per our attached report of even date.

For S. R. Batliboi & Co. LLP

Chartered Accountants Company Private Limited ICAI Firm Registration No.: 301003E/E300005

Sd/per **Viren H. Mehta** Partner Membership No.: 048749

Sd/-**Shitin D. Desai** Chairman Sd/-**S. S. N. Moorthy** Director

For and on behalf of Board of DSP BlackRock Trustee

For and on behalf of Board of DSP BlackRock Investment Managers Private Limited

Sd/-	Sd/-	Sd/-
Hemendra Kothari	Dhananjay Mungale	Laukik Bagwe
Chairman	Director	Fund Manager

Sd/-

Sd/-**Kalpen Parekh** President

Pankaj Sharma Fund Manager

Mumbai, 26 June, 2018

Mumbai, 25 June, 2018

			k FMP - Series 37M	DSP BlackRoc 205 -	k FMP - Series 37M	DSP BlackRock FMP - Series 209 - 37M		
	Schedule	(DSPBRFMP - Series 204 - 37M)			(DSPBRFMP - Series 205 - 37M)			
		Year ended	Period ended	Year ended	Period ended	Year ended	Period ended	
		31.03.18	31.03.17	31.03.18	31.03.17	31.03.18	31.03.17	
		₹	₹	₹	₹	₹	₹	
INCOME & GAINS								
Interest	6	104,566,396	6,564,518	71,406,466	1,970,773	50,207,708	238,487	
Profit on sale/redemption of investments (net)		183,886	360,784	88,170	135,554	19,083		
Profit on inter-scheme sale of Investments (net)		-	-	-	-	-		
Miscellaneous Income		-	-	-	-	-		
Write back of provision for unrealised loss in the value of investments		-	-	-	-	-	-	
Change in net unrealised gain in the value of investments		(2,355,585)	3,437,155	(1,434,565)	3,781,920	112,965	610,420	
		102,394,697	10,362,457	70,060,071	5,888,247	50,339,756	848,907	
EXPENSES & LOSSES								
Management fees		2,372,288		1,086,154	24,891	658,631	1,993	
Service tax / GST on management fees		411,179	22,742	188,809	3,734	116,640	299	
Transfer agents fees and expenses		154,352	9,284	105,641	2,316	74,005	206	
Custodian fees and Transaction charges		79,553	4,763	54,827	1,423	34,702	159	
Trusteeship fees		28,140	-	15,220	-	14,070		
Commission to agents		173,552	1,062	349,834	7,402	717,562	1,968	
Payment to Auditor's								
Audit fees (including Service Tax /GST)		63,720	-	63,720	-	63,720	-	
Other operating expenses		17,285	165	11,962	45	8,791	968	
Investor Education and Awareness expenses		309,775	17,952	211,846	4,478	148,345	398	
Loss on sale/redemption of investments (net)		-	-	-	-	-	-	
Loss on inter-scheme sale of Investments (net)		-	-	-	-	-	-	
Change in net unrealised loss in the value of investments		-	-	-	-	1,109,832	11,550	
		3,609,844	207,580	2,088,013	44,289	2,946,298	17,541	
Net income as per Revenue Account		98,784,853	10,154,877	67,972,058	5,843,958	47,393,458	831,366	
Retained surplus brought forward (refer to schedule 2)		6,717,722	-	2,062,038	-	220,946	-	
Less :Transfer to unrealised appreciation reserve								
 Balance unrealised appreciation reserve, end of year/period 		1,081,570	3,437,155	2,347,355	3,781,920	723,385	610,420	
 Balance unrealised appreciation reserve, beginning of year/period 		3,437,155	-	3,781,920	-	610,420	-	
Net change in unrealised appreciation in value of investments transferred (to)/from unrealised appreciation reserve		2,355,585	(3,437,155)	1,434,565	(3,781,920)	(112,965)	(610,420)	
Income available for Appropriation		107,858,160	6,717,722	71,468,661	2,062,038	47,501,439	220,946	
Appropriation							.,	
Income Distributed during the year / period (refer note 3 of schedule 7)		-	-	-	-	-	-	
Tax on income distributed during the year / period		-	-	-	-	-	-	
Retained Surplus carried forward to Balance sheet		107,858,160	6,717,722	71,468,661	2,062,038	47,501,439	220,946	
Notes to Accounts	7							

The schedules referred to the above and the notes to accounts form an integral part of the accounts. As per our attached report of even date.

Sd/-

Shitin D. Desai

Chairman

For S. R. Batliboi & Co. LLP

Chartered Accountants ICAI Firm Registration No.: 301003E/E300005

For and on behalf of Board of DSP BlackRock Trustee Company Private Limited

S. S. N. Moorthy

Sd/-

Director

For and on behalf of Board of DSP BlackRock Investment Managers Private Limited

Sd/-	Sd/-	Sd/-
Hemendra Kothari	Dhananjay Mungale	Laukik Bagwe
Chairman	Director	Fund Manager
Sd/- Kalpen Parekh President	Sd/- Pankaj Sharma Fund Manager	

Mumbai, 25 June, 2018

Mumbai, 26 June, 2018

Mumbai, 26 June, 2018

DSP BLACKROCK MUTUAL FUND REVENUE ACCOUNT FOR THE YEAR/PERIOD APRIL 01, 2017/LAUNCH DATE OF THE SCHEME TO MARCH 31, 2018/MATURITY DATE

	Schedule	DSP BlackRock FMP Series 210 - 36M (DSPBRFMP - Series 210 - 36M) Period ended 31.03.18	DSP BlackRock FMP Series 211 - 38M (DSPBRFMP - Series 211 - 38M) Period ended 31.03.18	DSP BlackRock FMP Series 217 - 40M (DSPBRFMP - Series 217 - 40M) Period ended 31.03.18	DSP BlackRock FMP Series 218 - 40M (DSPBRFMP - Series 218 - 40M) Period ended 31.03.18	DSP BlackRock FMP Series 219 - 40M (DSPBRFMP - Series 219 - 40M) Period ended 31.03.18	DSP BlackRock FMP Series 220 - 40M (DSPBRFMP - Series 220 - 40M) Period ended 31.03.18
		₹	₹	₹	₹	₹	₹
INCOME & GAINS Interest Profit on sale/redemption of investments (net) Profit on inter-scheme sale of Investments (net) Miscellaneous Income Write back of provision for unrealised loss in the	6	36,819,679 65,464 - -	15,971,566 217,405 - -	22,185,795 661,464 - -	4,282,865 147,885 - -	29,805,836 1,611,846 - -	21,125,453 677,207 - -
value of investments							
Change in net unrealised gain in the value of investments		346,905	626,616	793,709	274,248	4,206,884	6,987,132
		37,232,048	16,815,587	23,640,968	4,704,998	35,624,566	28,789,792
EXPENSES & LOSSES Management fees Service tax / GST on management fees Transfer agents fees and expenses Custodian fees and Transaction charges Trusteeship fees Commission to agents Payment to Auditor's Audit fees (including Service Tax /GST) Other operating expenses Loss on sale/redemption of investments (net) Loss on inter-scheme sale of Investments (net) Change in net unrealised loss in the value of investments Net income as per Revenue Account		329,156 57,571 53,320 24,121 12,920 210,242 58,410 894 106,921 - - 1,158,962 2,012,517 35,219,531	147,723 25,882 23,826 11,059 - 193,692 58,410 818 47,785 - - 384,335 893,530 15,922,057	47,586 8,565 29,427 15,034 2,360 164,932 15,930 132 56,787 - - - 887,160 - - - - - - - - - - - - - - - - - - -	6,507 1,171 5,666 3,156 - 62,535 10,620 99 11,126 - - - - - - - - - - - - - - - - - - -	21,398 3,540 171,892 10,620 548 76,261 - - - - 4 95,706	152,837 27,511 26,004 13,691 1,180 92,684 5,310 692 49,618 - - - - - - - - - - - - - - - - - - -
Retained surplus brought forward (refer to schedule 2)		-	-	-	-	-	-
Less :Transfer to unrealised appreciation reserve - Balance unrealised appreciation reserve, end of year/period - Balance unrealised appreciation reserve, beginning of year/period		346,905	626,616	793,709 -	274,248	4,206,884 -	6,987,132 -
Net change in unrealised appreciation in value of investments transferred (to)/from unrealised appreciation reserve		(346,905)	(626,616)	(793,709)	(274,248)	(4,206,884)	(6,987,132)
Income available for Appropriation		34,872,626	15,295,441	21,619,346	4,329,870	30,921,976	21,433,133
Appropriation Income Distributed during the year / period (refer note 3 of schedule 7) Tax on income distributed during the year / period		-	-	-	-	-	-
Retained Surplus carried forward to Balance sheet		34,872,626	15,295,441	21,619,346	4,329,870	30,921,976	21,433,133
Notes to Accounts	7						

The schedules referred to the above and the notes to accounts form an integral part of the accounts. As per our attached report of even date.

Sd/-

Shitin D. Desai

Chairman

For S. R. Batliboi & Co. LLP

Chartered Accountants ICAI Firm Registration No.: 301003E/E300005

For and on behalf of Board of DSP BlackRock Trustee Company Private Limited

S. S. N. Moorthy

Sd/-

Director

For and on behalf of Board of DSP BlackRock Investment Managers Private Limited

Sd/-	Sd/-	Sd/-
Hemendra Kothari	Dhananjay Mungale	Laukik Bagwe
Chairman	Director	Fund Manager
Sd/- Kalpen Parekh	Sd/- Pankaj Sharma	

Fund Manager

President

Mumbai, 25 June, 2018

Mumbai, 26 June, 2018

Mumbai, 26 June, 2018

DSP BLACKROCK MUTUAL FUND REVENUE ACCOUNT FOR THE YEAR/PERIOD APRIL 01, 2017/LAUNCH DATE OF THE SCHEME TO MARCH 31, 2018/MATURITY DATE

	Schedule	DSP BlackRock FMP Series 221 - 40M (DSPBRFMP - Series 221- 40M) Period ended 31.03.18	DSP BlackRock FMP Series 222 - 3M (DSPBRFMP - Series 222 - 3M) Period ended 31.03.18	DSP BlackRock FMP Series 223 - 39M (DSPBRFMP - Series 223 - 39M) Period ended 31.03.18	DSP BlackRock FMP Series 224 - 39M (DSPBRFMP - Series 224 - 39M) Period ended 31.03.18	DSP BlackRock FMP Series 226 - 39M (DSPBRFMP - Series 226 - 39M) Period ended 31.03.18	DSP BlackRock FMP Series 227 - 39M (DSPBRFMP - Series 227 - 39M) Period ended 31.03.18
INCOME & GAINS Interest Profit on sale/redemption of investments (net) Profit on inter-scheme sale of Investments (net) Miscellaneous Income Write back of provision for unrealised loss in the	6	18,090,839 378,581 - -	15,293,662 - 50,537 -	13,949,075 278,839 - -	8,997,097 769,968 14,750 -	7,902,477 973,673	1,378,847 56,533 - -
value of investments Change in net unrealised gain in the value of investments		14,259,199	3,277,804	13,564,988	6,956,699		1,651,947
		32,728,619	18,622,003	27,792,902	16,738,514	18,298,087	3,087,327
EXPENSES & LOSSES Management fees Service tax / GST on management fees Transfer agents fees and expenses Custodian fees and Transaction charges		289,417 52,095 21,860 11,928	83,862 15,095 17,147 9,387	59,155 10,647 15,130 8,012	15,251 2,745 11,017 5,112	20,200 3,636 6,222 4,667	11,931 2,148 1,252 781
Trusteeship fees Commission to agents Payment to Auditor's		- 57,688	- 7,642	- 29,238	- 26,867	- 21,339	- 5,777
Audit fees (including Service Tax /GST) Other operating expenses Investor Education and Awareness expenses Loss on sale/redemption of investments (net) Loss on inter-scheme sale of Investments (net) Change in net unrealised loss in the value of		5,310 1,515 41,272 - -	10,030 47 32,314 - -	- 637 28,512 - -	- 1,062 20,762 - -	- 991 11,726 - -	- 182 2,360 - -
investments						-	-
		481,085	175,524	151,331	82,816		24,431
Net income as per Revenue Account Retained surplus brought forward (refer to schedule 2)		32,247,534	18,446,479	27,641,571	16,655,698	18,229,306	3,062,896
 Less :Transfer to unrealised appreciation reserve Balance unrealised appreciation reserve, end of year/period Balance unrealised appreciation reserve, beginning of year/period 		14,259,199	3,277,804	13,564,988 -	6,956,699 -	9,421,937	1,651,947
Net change in unrealised appreciation in value of investments transferred (to)/from unrealised appreciation reserve		(14,259,199)	(3,277,804)	(13,564,988)	(6,956,699)	(9,421,937)	(1,651,947)
Income available for Appropriation Appropriation Income Distributed during the year / period		17,988,335	15,168,675	14,076,583	9,698,999	8,807,369	1,410,949
(refer note 3 of schedule 7) Tax on income distributed during the year /		-	-	-	-	-	-
period Retained Surplus carried forward to Balance sheet		17,988,335	15,168,675	14,076,583	9,698,999	8,807,369	1,410,949
Notes to Accounts	7						

The schedules referred to the above and the notes to accounts form an integral part of the accounts. As per our attached report of even date.

Sd/-

Shitin D. Desai

Chairman

For S. R. Batliboi & Co. LLP

Chartered Accountants ICAI Firm Registration No.: 301003E/E300005

Sd/-
per Viren H. Mehta
Partner
Membership No.: 048749

Company Private Limited

Sd/-

Director

For and on behalf of Board of DSP BlackRock Trustee

S. S. N. Moorthy

For and on behalf of Board of DSP BlackRock Investment Managers Private Limited

Sd/-	Sd/-	Sd/-
Hemendra Kothari	Dhananjay Mungale	Laukik Bagwe
Chairman	Director	Fund Manager
Sd/- Kalpen Parekh	Sd/- Pankaj Sharma	

Fund Manager

President

Mumbai, 25 June, 2018

Mumbai, 26 June, 2018

Mumbai, 26 June, 2018

Schedules		DSP BlackR	ock FTP - Series 36 - 1 (DSPBRFTP -		-Apr-2017)	
hed		As at 2	7.04.17	As at 3	1.03.17	
		Units	₹	Units	₹	
1	UNIT CAPITAL Initial Capital Issued and subscribed:					
	Units of ₹ 10 each fully paid up	146,244,605.404	1,462,446,054	146,244,605.404	1,462,446,054	
	Outstanding:	110/2 11/0001101	1,102,110,001	110,211,0001101	1,102,110,001	
	Opening Balance	43,202,504.225	432,025,042	43,202,504.225	432,025,042	
	New Fund / Plan Offer	- 43,202,504.225	- 432,025,042	- 43,202,504.225	- 432,025,042	
	Redemptions during the period	43,202,304.223	432,023,042	45,202,504.225	432,023,042	
	Unit Capital at the end of the period	43,202,504.225	432,025,042	43,202,504.225	432,025,042	
	Regular: Growth Plan	21,678,450.998	216,784,510	21,678,450.998	216,784,510	
	Regular: Dividend Plan Regular: Quarterly Dividend Plan	-	-	-	-	
	Direct: Growth Plan	21,524,053.227	- 215,240,532	21,524,053.227	215,240,532	
	Direct: Dividend Plan	-	-	-	-	
	Direct: Quarterly Dividend Plan	-	-	-	-	
	Institutional: Dividend Plan	42 202 504 225	422.025.042	42 202 504 225	422.025.042	
	Unit Capital at the end of the period	43,202,504.225 As at 2	432,025,042 7.04.17	43,202,504.225 As at 3	432,025,042 1.03.17	
			t		F	
2	RESERVES & SURPLUS					
	Retained Surplus Opening balance		126,893,234		07 567 460	
	Less: Surplus transferred to Revenue Account		(126,893,234)		87,567,468 (87,567,468)	
	Add: Surplus transferred from Revenue Account		130,622,785		126,893,234	
	Less: Premium on redemption (Refer Note 14 to Schedule 7)		-			
	Closing balance		130,622,785	126,89		
	Unrealised Appreciation on Investments Opening balance		1,153,309		105,262	
	Net change in unrealised appreciation in value of investments		(1,153,309)		1,048,047	
	transferred (to)/from unrealised appreciation reserve		(1,155,505)			
	Closing balance		130,622,785		1,153,309 128,046,543	
		As at 2		As at 3		
			₹	Ţ	F	
3	CURRENT LIABILITIES & PROVISIONS Sundry creditors		156,223		298,038	
	Distributed income payable				290,030	
	Other liabilities		9,726		23,877	
			165,949		321,915	
		As at 2	7.04.17 7	As at 3	1.03.17 ≠	
		Cost	Market/Fair value	Cost	Market/Fair value	
4	INVESTMENTS					
	(Refer Note 12 to Schedule 7)					
	Government Securities Bonds & Debentures	-	-	-	-	
	Listed or awaiting listing	-	-	382,373,395	382,965,605	
	Private placement / unlisted	-	-	-	-	
	Commercial Papers (CP)	-	-	-	-	
	Certificate of Deposits (CD) Treasury Bills (T bills)	-	-	-	-	
	Units of Mutual Fund	-	-	136,544,302	137,105,401	
		-	-	518,917,697	520,071,006	
		As at 2	7.04.17 *	As at 3	1.03.17	
5	OTHER CURRENT ASSETS		<u> </u>			
-	Balances with banks in current account		213,776		337,273	
	Receivable for units switch in		-		-	
	Contracts for sale of investments Collateralised lending (reverse repurchase transactions) (Reverse Repo) /		-		-	
	Collateralised lending (reverse repurchase transactions) (Reverse Repo) / Collateralised Borrowing and Lending Obligations (CBLO)		562,505,992		299,852	
	Outstanding and accrued income		94,008		39,685,369	
	Other receivable		-		-	
			562,813,776		40,322,494	

Schedules		DSP BlackRock FTP - Series 37 - 14M (Maturity Date 27-Apr-2017) (DSPBRFTP - S37 - 14M)				
hec		As at 2		As at 31.03.17		
		Units	₹	Units	₹	
1	UNIT CAPITAL					
	Initial Capital Issued and subscribed: Units of ₹ 10 each fully paid up	88,200,566.733	882,005,667	88,200,566.733	882,005,667	
	Outstanding:	00,200,500.755	002,003,007	00,200,500.755	002,003,007	
	Opening Balance	34,289,189.812	342,891,898	34,289,189.812	342,891,898	
	New Fund / Plan Offer	-	-	-	-	
	Dedementions during the period	34,289,189.812	342,891,898	34,289,189.812	342,891,898	
	Redemptions during the period Unit Capital at the end of the period	34,289,189.812	342,891,898	34,289,189.812	342,891,898	
	Regular: Growth Plan	21,892,114.927	218,921,149	21,892,114.927	218,921,149	
	Regular: Dividend Plan	-	-	-	-	
	Regular: Quarterly Dividend Plan	-	-	-	-	
	Direct: Growth Plan Direct: Dividend Plan	12,397,074.885	123,970,749	12,397,074.885	123,970,749	
	Direct: Quarterly Dividend Plan	-	-	-	-	
	Institutional: Dividend Plan	-	-	-	-	
	Unit Capital at the end of the period	34,289,189.812	342,891,898	34,289,189.812	342,891,898	
		As at 2		As at 3		
2	RESERVES & SURPLUS	3	Ŧ	₹		
2	Retained Surplus					
	Opening balance		99,840,463		68,599,550	
	Less: Surplus transferred to Revenue Account		(99,840,463)		(68,599,550)	
	Add: Surplus transferred from Revenue Account		102,585,962		99,840,463	
	Less: Premium on redemption (Refer Note 14 to Schedule 7)		-		-	
	Closing balance Unrealised Appreciation on Investments		102,585,962		99,840,463	
	Opening balance		711,869		99,132	
	Net change in unrealised appreciation in value of investments					
	transferred (to)/from unrealised appreciation reserve		(711,869)		612,737	
	Closing balance		-		711,869	
		As at 2	102,585,962	As at 3'	100,552,332	
				<u></u>		
3	CURRENT LIABILITIES & PROVISIONS					
	Sundry creditors		135,883		253,747	
	Distributed income payable Other liabilities		- 7,534		- 19,595	
			143,417		273,342	
		As at 2		As at 3		
		₹	F	₹		
		Cost	Market/Fair value	Cost	Market/Fair value	
4	INVESTMENTS (Refer Note 12 to Schedule 7)					
	Government Securities	-	-	-	-	
	Bonds & Debentures					
	Listed or awaiting listing	-	-	299,858,415	300,214,165	
	Private placement / unlisted	-	-	-	-	
	Commercial Papers (CP) Certificate of Deposits (CD)	-	-	-	-	
	Treasury Bills (T bills)	-	_	-	-	
	Units of Mutual Fund	-	-	112,500,002	112,856,121	
		-	-	412,358,417	413,070,286	
	-	As at 2	7.04.17	As at 3	.03.17	
5	OTHER CURRENT ASSETS	र	·	र		
	Balances with banks in current account		221,277		270,390	
	Receivable for units switch in		-		-	
	Contracts for sale of investments		-		-	
			445 335 536		299,852	
	Collateralised lending (reverse repurchase transactions) (Reverse Repo) /		445,325,576		299,032	
	Collateralised Borrowing and Lending Obligations (CBLO)					
			445,325,576 74,424 -		30,077,044	

Schedules	DSP BlackRo	ock FMP - Series 146 - (DSPBRFMP - Se		6-Jun-2017)
hed	As at 0	6.06.17	As at 3	1.03.17
	Units	₹	Units	₹
1 UNIT CAPITAL				
Initial Capital Issued and subscribed: Units of ₹ 10 each fully paid up	793,031,989.951	7,930,319,900	793,031,989.951	7,930,319,900
Outstanding:	755,051,965.551	7,550,515,500	100,001,000.001	1,550,515,500
Opening Balance	173,566,400.736	1,735,664,007	269,258,918.549	2,692,589,186
New Fund / Plan Offer	-	-	-	-
Redemptions during the period	173,566,400.736	1,735,664,007	269,258,918.549 95,692,517.813	2,692,589,186 956,925,179
Unit Capital at the end of the period	173,566,400.736	1,735,664,007	173,566,400.736	1,735,664,007
Regular: Growth Plan	60,083,495.593	600,834,956	60,083,495.593	600,834,956
Regular: Dividend Plan	-	-	-	-
Regular: Quarterly Dividend Plan Direct: Growth Plan	- 113,482,905.143	- 1,134,829,051	113,482,905.143	- 1,134,829,051
Direct: Dividend Plan		-		-
Direct: Quarterly Dividend Plan	-	-	-	-
Institutional: Dividend Plan	-	-	-	-
Unit Capital at the end of the period	173,566,400.736 As at 0		173,566,400.736 As at 3	1,735,664,007
	Ajuto	₹		
2 RESERVES & SURPLUS				
Retained Surplus Opening balance		F12 000 71C		F 40 0F2 202
Upening balance Less: Surplus transferred to Revenue Account		512,990,716 (512,990,716)		549,053,383 (549,053,383)
Add: Surplus transferred from Revenue Account		550,117,298		796,323,230
Less: Premium on redemption (Refer Note 14 to Schedule 7)		-		(283,332,514)
Closing balance		550,117,298		512,990,716
Unrealised Appreciation on Investments Opening balance		10,178,139		6,949,362
Net change in unrealised appreciation in value of investments				
transferred (to)/from unrealised appreciation reserve		(10,178,139)	3,228	
Closing balance		-		10,178,139
	As at 0	550,117,298 6.06.17	As at 3'	523,168,855
		t	710 41 5	
3 CURRENT LIABILITIES & PROVISIONS				
Sundry creditors Distributed income payable		89,633		424,661
Other liabilities		6,105		226,308
		95,738		650,969
	As at 0	6.06.17	As at 3	.03.17
	Cost	Market/Fair value	Cost	Market/Fair value
4 INVESTMENTS				markeer an value
(Refer Note 12 to Schedule 7)				
Government Securities	-	-	-	-
Bonds & Debentures Listed or awaiting listing	_	-	-	-
Private placement / unlisted	-	-	-	-
Commercial Papers (CP)	-	-	-	-
Certificate of Deposits (CD)	-	-	-	-
Treasury Bills (T bills) Units of Mutual Fund	-	-	2,248,000,000	- 2,258,178,139
	-	-	2,248,000,000	2,258,178,139
	As at 0		As at 3	
5 OTHER CURRENT ASSETS	₹	Ŧ	2	
Balances with banks in current account		668,151		306,021
Receivable for units switch in		,		
Contracts for sale of investments		-		-
Collateralised lending (reverse repurchase transactions) (Reverse Repo) / Collateralised Borrowing and Lending Obligations (CBLO)		2,284,802,507		999,507
Outstanding and accrued income		397,493		164
Other receivable		8,892		-
		2,285,877,043		1,305,692

	DSP BlackRo	ck FMP - Series 148 - 1 (DSPBRFMP - Ser		6-Jun-2017)
	As at 06	5.06.17	As at 31	1.03.17
	Units	₹	Units	₹
1 UNIT CAPITAL Initial Capital Issued and subscribed:				
Units of ₹ 10 each fully paid up	20,724,510.102	207,245,102	20,724,510.102	207,245,102
Outstanding: Opening Balance New Fund / Plan Offer	4,024,439.783	40,244,398	6,689,939.783	66,899,398 -
	4,024,439.783	40,244,398	6,689,939.783	66,899,398
Redemptions during the period Unit Capital at the end of the period	4,024,439.783	40,244,398	2,665,500.000 4,024,439.783	26,655,000 40,244,398
Regular: Growth Plan	3,586,319.783	35,863,198	3,586,319.783	35,863,198
Regular: Dividend Plan	-	-	-	-
Regular: Quarterly Dividend Plan Direct: Growth Plan	- 438,120.000	- 4,381,200	- 438,120.000	- 4,381,200
Direct: Dividend Plan	456,120.000	4,561,200	438,120.000	4,561,200
Direct: Quarterly Dividend Plan	-	-	-	-
Institutional: Dividend Plan Unit Capital at the end of the period	4,024,439.783	40,244,398	4,024,439.783	40,244,398
	As at 06		As at 31	
	₹	-	₹	F
2 RESERVES & SURPLUS Retained Surplus				
Opening balance		11,472,568		13,104,562
Less: Surplus transferred to Revenue Account		(11,472,568)		(13,104,562)
Add: Surplus transferred from Revenue Account Less: Premium on redemption (Refer Note 14 to Schedule 7)		12,318,971		19,076,873 (7,604,305)
Closing balance		12,318,971		11,472,568
Unrealised Appreciation on Investments Opening balance		229,858		209,581
Net change in unrealised appreciation in value of investments transferred (to)/from unrealised appreciation reserve Closing balance		(229,858)		20,277 229,858
		12,318,971		11,702,426
	As at 00	5.06.17	As at 31	
3 CURRENT LIABILITIES & PROVISIONS	₹		₹	
Sundry creditors Distributed income payable		10,352 -		42,985 -
Other liabilities		64		863
	As at 0	10,416	As at 31	43,848 1.03.17
	₹		₹	
4 INVESTMENTS	Cost	Market/Fair value	Cost	Market/Fair value
(Refer Note 12 to Schedule 7)				
Government Securities	-	-	-	-
Bonds & Debentures Listed or awaiting listing	_	_	_	-
Private placement / unlisted	-	-	-	-
Commercial Papers (CP)	-	-	-	-
Certificate of Deposits (CD) Treasury Bills (T bills)	-	-	-	-
Units of Mutual Fund	-	-	51,000,000	51,229,858
	- As at 00	-	51,000,000	51,229,858
	As at ut		As at 31 ₹	
5 OTHER CURRENT ASSETS Balances with banks in current account		265,275		260,978
Receivable for units switch in Contracts for sale of investments		-		-
Collateralised lending (reverse repurchase transactions) (Reverse Repo) /		52 200 002		- 400 75 4
Collateralised Borrowing and Lending Obligations (CBLO)		52,290,903		499,754
Outstanding and accrued income Other receivable		9,097 8,510		82
		52,573,785		760,814

nles	DSP BlackRo	ock FMP - Series 149 - 1 (DSPBRFMP - Sei		9-Jun-2017)
Schedules	As at 19	9.06.17	As at 31	.03.17
	Units	₹	Units	₹
1 UNIT CAPITAL Initial Capital Issued and subscribed:				
Units of ₹ 10 each fully paid up	409,622,110.239	4,096,221,102	409,622,110.239	4,096,221,102
Outstanding: Opening Balance New Fund / Plan Offer	177,274,405.482	1,772,744,055	229,263,610.341	2,292,636,103
	177,274,405.482	1,772,744,055	229,263,610.341	2,292,636,103
Redemptions during the period Unit Capital at the end of the period	-	-	51,989,204.859 177,274,405.482	519,892,048
Regular: Growth Plan Regular: Dividend Plan	177,274,405.482 17,613,990.000 -	1,772,744,055 176,139,900 -	17,613,990.000	1,772,744,055 176,139,900 -
Regular: Quarterly Dividend Plan Direct: Growth Plan Direct: Dividend Plan	- 159,660,415.482 -	۔ 1,596,604,155 -	- 159,660,415.482 -	۔ 1,596,604,155 -
Direct: Quarterly Dividend Plan	-	-	-	-
Institutional: Dividend Plan Unit Capital at the end of the period	177,274,405.482	1,772,744,055	177,274,405.482	1,772,744,055
	As at 19		As at 31	
2 RESERVES & SURPLUS	2	F	₹	:
Retained Surplus Opening balance Less: Surplus transferred to Revenue Account Add: Surplus transferred from Revenue Account		527,896,075 (527,896,075) 565,550,350		465,067,668 (465,067,668) 681,835,986
Less: Premium on redemption (Refer Note 14 to Schedule 7) Closing balance		- 565,550,350		(153,939,911) 527,896,075
Unrealised Appreciation on Investments Opening balance		4,854,623		6,437,594
Net change in unrealised appreciation in value of investments transferred (to)/from unrealised appreciation reserve		(4,854,623)		(1,582,971)
Closing balance		-		4,854,623
	As at 19	565,550,350	As at 31	532,750,698
	र		₹	
3 CURRENT LIABILITIES & PROVISIONS Sundry creditors Distributed income payable		190,825		330,575
Other liabilities		14,143		19,702
	As at 19	204,968	As at 31	350,277
	₹	:	₹	
4 INVESTMENTS	Cost	Market/Fair value	Cost	Market/Fair value
(Refer Note 12 to Schedule 7) Government Securities	-	-	-	-
Bonds & Debentures Listed or awaiting listing Private placement / unlisted	-	-	-	-
Commercial Papers (CP)	-	-	-	-
Certificate of Deposits (CD) Treasury Bills (T bills)	-	-	-	-
Units of Mutual Fund	-	-	2,299,999,999	2,304,854,622
	-	-	2,299,999,999	2,304,854,622
	As at 19		As at 31 ₹	
5 OTHER CURRENT ASSETS Balances with banks in current account Receivable for units switch in		599,373 -		390,605
Contracts for sale of investments Collateralised lending (reverse repurchase transactions) (Reverse Repo) /		-		-
Collateralised Borrowing and Lending Obligations (CBLO)		2,337,503,585		599,704
Outstanding and accrued income Other receivable		396,415		99
		2,338,499,373		990,408

	DSP BlackRo	ck FMP - Series 150 - 1 (DSPBRFMP - Ser		I-Apr-2017)
Schedules	As at 1	1.04.17	As at 31	.03.17
	Units	₹	Units	₹
1 UNIT CAPITAL Initial Capital Issued and subscribed:				
Units of ₹ 10 each fully paid up	170,676,762.093	1,706,767,621	170,676,762.093	1,706,767,621
Outstanding:	60.034.937.600	COO 248 27C	CO 024 827 COO	600 248 276
Opening Balance New Fund / Plan Offer	69,034,837.600	690,348,376	69,034,837.600	690,348,376 -
	69,034,837.600	690,348,376	69,034,837.600	690,348,376
Redemptions during the period Unit Capital at the end of the period	69,034,837.600	- 690,348,376	- 69,034,837.600	690,348,376
Regular: Growth Plan	48,336,285.136	483,362,851	48,336,285.136	483,362,851
Regular: Dividend Plan Regular: Quarterly Dividend Plan	1,040,000.000	10,400,000	1,040,000.000	10,400,000
Direct: Growth Plan	19,658,552.464	196,585,525	19,658,552.464	- 196,585,525
Direct: Dividend Plan	-	-	-	-
Direct: Quarterly Dividend Plan Institutional: Dividend Plan	-	-	-	-
Unit Capital at the end of the period	69,034,837.600	690,348,376	69,034,837.600	690,348,376
	As at 1		As at 31 ₹	
2 RESERVES & SURPLUS		<u> </u>	· · · · · · · · · · · · · · · · · · ·	
Retained Surplus		105 530 630		404 547 566
Opening balance Less: Surplus transferred to Revenue Account		196,539,639 (196,539,639)		131,517,566 (131,517,566)
Add: Surplus transferred from Revenue Account		199,298,949		196,539,639
Less: Premium on redemption (Refer Note 14 to Schedule 7) Closing balance		- 199,298,949		- 196,539,639
Unrealised Appreciation on Investments		155,250,545		190,559,059
Opening balance		1,311,139		1,136,928
Net change in unrealised appreciation in value of investments transferred (to)/from unrealised appreciation reserve		(1,311,139)		174,211
Closing balance		-		1,311,139
	As at 1	199,298,949 1.04.17	As at 31	<u>197,850,778</u> .03.17
	₹	-	₹	
3 CURRENT LIABILITIES & PROVISIONS Sundry creditors		282,444		437,885
Distributed income payable		75,116		
Other liabilities		51,309 408,869		35,610 473,495
	As at 1		As at 31	
	5		₹	
4 INVESTMENTS	Cost	Market/Fair value	Cost	Market/Fair value
(Refer Note 12 to Schedule 7)				
Government Securities Bonds & Debentures	-	-	-	-
Listed or awaiting listing	-	-	501,209,327	501,308,728
Private placement / unlisted	-	-	-	-
Commercial Papers (CP) Certificate of Deposits (CD)	-	-	-	-
Treasury Bills (T bills)	-	-	-	-
Units of Mutual Fund	-	-	338,566,451 839,775,778	339,778,189 841,086,917
	As at 1	1.04.17	As at 31	
5 OTHER CURRENT ASSETS	₹		₹	
Balances with banks in current account		456,194		268,872
Receivable for units switch in		-		-
Contracts for sale of investments Collateralised lending (reverse repurchase transactions) (Reverse Repo) /		-		-
Collateralised Borrowing and Lending Obligations (CBLO)		889,456,469		699,655
Outstanding and accrued income Other receivable		143,531		46,617,205
		890,056,194		47,585,732

	DSP BlackRock FTP - Series 38 - 25M (DSPBRFTP - S38 - 25M)				
	As at 1	7.04.17	As at 31	1.03.17	
	Units	₹	Units	₹	
1 UNIT CAPITAL Initial Capital Issued and subscribed: Units of ₹ 10 each fully paid up	98,460,298.850	984,602,989	98,460,298.850	984,602,989	
Outstanding: Opening Balance New Fund / Plan Offer	80,262,868.696	802,628,687	98,460,298.850	984,602,989 -	
Redemptions during the period	80,262,868.696	802,628,687	98,460,298.850 18,197,430.154	984,602,989 181,974,302	
Unit Capital at the end of the period Regular: Growth Plan Regular: Dividend Plan	80,262,868.696 39,357,032.472 70,000.000	802,628,687 393,570,325 700,000	80,262,868.696 39,357,032.472 70,000.000	802,628,687 393,570,325 700,000	
Regular: Quarterly Dividend Plan Direct: Growth Plan Direct: Dividend Plan Direct: Quarterly Dividend Plan	۔ 40,828,843.029 6,993.195 -	۔ 408,288,430 69,932	- 40,828,843.029 6,993.195 -	- 408,288,430 69,932 -	
Institutional: Dividend Plan Unit Capital at the end of the period	- 80,262,868.696	802,628,687	80,262,868.696	- 802,628,687	
	As at 1		As at 31		
2 RESERVES & SURPLUS Retained Surplus Opening balance Less: Surplus transferred to Revenue Account Add: Surplus transferred from Revenue Account Less: Premium on redemption (Refer Note 14 to Schedule 7)	SurplusIance227,665,500Is transferred to Revenue Account(227,665,500)Is transferred from Revenue Account237,614,142		201,083,420 (201,083,420) 265,637,836 (37,972,336)		
Closing balance Unrealised Appreciation on Investments		237,614,142		227,665,500	
Opening balance Net change in unrealised appreciation in value of investments		7,124,168		502,136	
transferred (to)/from unrealised appreciation reserve Closing balance		(7,124,168)		6,622,032 7,124,168	
		237,614,142		234,789,668	
	As at 1		As at 31		
3 CURRENT LIABILITIES & PROVISIONS Sundry creditors Distributed income payable	्	1,276,812 5,561	₹	1,034,676	
Other liabilities		28,278 1,310,651		92,309 1,126,985	
	As at 1		As at 31		
	₹ Cost	Market/Fair value	₹ Cost	Market/Fair value	
4 INVESTMENTS (Refer Note 12 to Schedule 7) Government Securities Bonds & Debentures	-	-	-	-	
Listed or awaiting listing Private placement / unlisted Commercial Papers (CP)	- - -	- -	- - -		
Certificate of Deposits (CD) Treasury Bills (T bills) Units of Mutual Fund	-	-	199,381,739 - 831,029,299	199,444,100 - 838,091,106	
	- As at 1	-	1,030,411,038 As at 31	1,037,535,206	
	AS at 1		AS AL S		
5 OTHER CURRENT ASSETS Balances with banks in current account Receivable for units switch in Contracts for sale of investments		353,480		310,364 -	
Collateralised lending (reverse repurchase transactions) (Reverse Repo) / Collateralised Borrowing and Lending Obligations (CBLO)		1,041,028,872		699,655	
Outstanding and accrued income Other receivable		171,128		- 115	
		1,041,553,480		1,010,134	

	DSP BlackRo	ck FMP - Series 151 - 1 (DSPBRFMP - Se		9-Jun-2017)	
Schedules	As at 19	9.06.17	As at 31	.03.17	
	Units	₹	Units	₹	
1 UNIT CAPITAL Initial Capital Issued and subscribed:					
Units of ₹ 10 each fully paid up	1,001,518,870.708	10,015,188,707	1,001,518,870.708	10,015,188,707	
Outstanding: Opening Balance New Fund / Plan Offer	371,058,003.961	3,710,580,039	381,280,448.144	3,812,804,481 -	
	371,058,003.961	3,710,580,039	381,280,448.144	3,812,804,481	
Redemptions during the period Unit Capital at the end of the period	371,058,003.961	3,710,580,039	10,222,444.183 371,058,003.961	102,224,442 3,710,580,039	
Regular: Growth Plan Regular: Dividend Plan	79,766,566.748	797,665,667	79,766,566.748	797,665,667	
Regular: Quarterly Dividend Plan Direct: Growth Plan Direct: Dividend Plan	- 291,291,437.213	۔ 2,912,914,372	۔ 291,291,437.213	۔ 2,912,914,372	
Direct: Quarterly Dividend Plan	-	-	-	-	
Institutional: Dividend Plan Unit Capital at the end of the period	371,058,003.961	3,710,580,039	- 371,058,003.961	3,710,580,039	
	As at 19		As at 31		
	5	F	₹		
2 RESERVES & SURPLUS Retained Surplus Opening balance Less: Surplus transferred to Revenue Account Add: Surplus transferred from Revenue Account		1,073,307,519 (1,073,307,519) 1,151,781,857		749,974,204 (749,974,204) 1,102,709,566	
Less: Premium on redemption (Refer Note 14 to Schedule 7) Closing balance		۔ 1,151,781,857	(29,402,04 1,073,307,5		
Unrealised Appreciation on Investments Opening balance		10,097,213	11,811,93		
Net change in unrealised appreciation in value of investments transferred (to)/from unrealised appreciation reserve		(10,097,213)	(1,714,722		
Closing balance		- 1,151,781,857		<u>10,097,213</u> 1,083,404,732	
	As at 19		As at 31		
3 CURRENT LIABILITIES & PROVISIONS	₹	:	₹	:	
Sundry creditors Distributed income payable		253,116 -		1,672,415	
Other liabilities		16,772		140,461	
	As at 19	269,888 9.06.17	As at 31	1,812,876 .03.17	
	₹	-	₹		
4 INVESTMENTS	Cost	Market/Fair value	Cost	Market/Fair value	
(Refer Note 12 to Schedule 7) Government Securities	-	-	-	-	
Bonds & Debentures Listed or awaiting listing Private placement / unlisted	-	-	-	-	
Commercial Papers (CP)	-	-	_	-	
Certificate of Deposits (CD)	-	-	-	-	
Treasury Bills (T bills) Units of Mutual Fund	-	-	- 4,782,999,999	- 4,793,097,212	
	-	-	4,782,999,999	4,793,097,212	
	As at 19		As at 31		
5 OTHER CURRENT ASSETS Balances with banks in current account	₹	1,031,784	₹	401,191	
Receivable for units switch in Contracts for sale of investments		-		-	
Collateralised lending (reverse repurchase transactions) (Reverse Repo) / Collateralised Borrowing and Lending Obligations (CBLO)		4,860,775,666		2,298,866	
Outstanding and accrued income Other receivable		824,334 -		378 -	
		4,862,631,784		2,700,435	

nles	DSP BlackRoo	k FMP - Series 152 - 1 (DSPBRFMP - Ser		11-Apr-2017)	
Schedules	As at 1	1.04.17	As at 3 [°]	1.03.17	
	Units	₹	Units	₹	
1 UNIT CAPITAL Initial Capital Issued and subscribed: Units of ₹ 10 each fully paid up	321,088,967.780	3,210,889,678	321,088,967.780	3,210,889,678	
Outstanding: Opening Balance New Fund / Plan Offer	105,095,568.643	1,050,955,686	105,095,568.643	1,050,955,686	
Redemptions during the period	105,095,568.643	1,050,955,686	105,095,568.643	1,050,955,686	
Unit Capital at the end of the period Regular: Growth Plan Regular: Dividend Plan	105,095,568.643 9,658,643.036	1,050,955,686 96,586,430	105,095,568.643 9,658,643.036	1,050,955,686 96,586,430 -	
Regular: Quarterly Dividend Plan Direct: Growth Plan Direct: Dividend Plan Direct: Quarterly Dividend Plan	- 95,436,925.607 - -	- 954,369,256 - -	- 95,436,925.607 - -	- 954,369,256 - -	
Institutional: Dividend Plan Unit Capital at the end of the period	105,095,568.643	- 1,050,955,686	105,095,568.643	1,050,955,686	
Unit Capital at the end of the period	As at 1		As at 3		
2 RESERVES & SURPLUS Retained Surplus Opening balance Less: Surplus transferred to Revenue Account Add: Surplus transferred from Revenue Account Less: Premium on redemption (Refer Note 14 to Schedule 7)	₹ 300,217,726 (300,217,726) 303,545,097		₹	199,402,371 (199,402,371) 300,217,726	
Closing balance		303,545,097	300,217,720		
Unrealised Appreciation on Investments Opening balance Net change in unrealised appreciation in value of investments		930,895	5 390,992		
transferred (to)/from unrealised appreciation reserve		(930,895)		539,903	
Closing balance	As at 1	- 303,545,097 1.04.17	As at 3	930,895 301,148,621 1.03.17	
3 CURRENT LIABILITIES & PROVISIONS Sundry creditors Distributed income payable	्	368,056	र	619,071	
Other liabilities		- 30,059		- 51,315	
	As at 1	398,115 1 04 17	As at 3	670,386	
	Cost	Market/Fair value	₹ Cost		
4 INVESTMENTS (Refer Note 12 to Schedule 7)	Cost		Cost		
Government Securities Bonds & Debentures	-	-	-	-	
Listed or awaiting listing Private placement / unlisted	-	-	945,753,160 -	946,028,720 -	
Commercial Papers (CP) Certificate of Deposits (CD) Treasury Bills (T bills)	-	-	-	-	
Units of Mutual Fund	-	-	303,500,001	304,155,335	
	- As at 1	- 1.04.17	1,249,253,161 As at 3	1,250,184,055 1.03.17	
5 OTHER CURRENT ASSETS Balances with banks in current account Receivable for units switch in	्	<u>*</u> 398,898 -	र	292,463 -	
Contracts for sale of investments Collateralised lending (reverse repurchase transactions) (Reverse Repo) / Collateralised Borrowing and Lending Obligations (CBLO)		- 1,354,282,033		- 299,852	
Outstanding and accrued income Other receivable		217,967 -		101,998,323 -	
		1,354,898,898		102,590,638	

Schedules		DSP BlackRo	ock FMP - Series 153 - 1 (DSPBRFMP - Se		7-Jun-2017)
led		As at 2	7.06.17	As at 3	1.03.17
S I		Units	₹	Units	₹
1	UNIT CAPITAL				
	Initial Capital Issued and subscribed:				
	Units of ₹ 10 each fully paid up	149,003,687.106	1,490,036,871	149,003,687.106	1,490,036,871
	Outstanding: Opening Balance	12 112 020 470	121 120 205	17 039 669 703	170 206 607
	New Fund / Plan Offer	12,113,029.479	121,130,295	17,938,668.702	179,386,687
		12,113,029.479	121,130,295	17,938,668.702	179,386,687
	Redemptions during the period	-	-	5,825,639.223	58,256,392
	Unit Capital at the end of the period	12,113,029.479	121,130,295	12,113,029.479	121,130,295
	Regular: Growth Plan	7,776,229.479	77,762,295	7,776,229.479	77,762,295
	Regular: Dividend Plan	2,500.000	25,000	2,500.000	25,000
	Regular: Quarterly Dividend Plan Direct: Growth Plan	- 4,334,300.000	43,343,000	4,334,300.000	43,343,000
	Direct: Dividend Plan	-,554,500.000		-,554,500.000	
	Direct: Quarterly Dividend Plan	-	-	-	-
	Institutional: Dividend Plan	-	-	-	-
	Unit Capital at the end of the period	12,113,029.479	121,130,295	12,113,029.479	121,130,295
		As at 2		As at 3	
2	RESERVES & SURPLUS		ŧ	Ę	
12	Retained Surplus				
	Opening balance		34,099,494		33,983,649
	Less: Surplus transferred to Revenue Account		(34,099,494)		(33,983,649)
	Add: Surplus transferred from Revenue Account		36,624,127		50,549,956
	Less: Premium on redemption (Refer Note 14 to Schedule 7)		-		(16,450,462)
	Closing balance Unrealised Appreciation on Investments		36,624,127		34,099,494
	Opening balance		96,856		545,145
	Net change in unrealised appreciation in value of investments				
	transferred (to)/from unrealised appreciation reserve		(96,856)		(448,289)
	Closing balance		-		96,856
		A+ 2	36,624,127	A+ 2	34,196,350
		As at 2		As at 3	
3	CURRENT LIABILITIES & PROVISIONS				
	Sundry creditors		18,675		62,516
	Distributed income payable		181		-
	Other liabilities		713		2,350
		As at 2	19,569	As at 2	64,866
		As at 2	7.00.17 F	As at 3′ ₹	1.03.17
		Cost	Market/Fair value	Cost	Market/Fair value
4	INVESTMENTS				
	(Refer Note 12 to Schedule 7)				
	Government Securities	-	-	-	-
	Bonds & Debentures Listed or awaiting listing				
	Private placement / unlisted	-	_	-	-
	Commercial Papers (CP)	-	-	-	-
	Certificate of Deposits (CD)	-	-	-	-
	Treasury Bills (T bills)	-	-	-	-
	Units of Mutual Fund	-	-	150,000,001	150,096,857
		-	-	150,000,001	150,096,857
		As at 2	7.06.17	As at 3	1.03.17
		Ę	F	Ę	F
5	OTHER CURRENT ASSETS				
	Balances with banks in current account		272,932		296,297
	Receivable for units switch in Contracts for sale of investments		-		-
	Collateralised lending (reverse repurchase transactions) (Reverse Repo) /		-		-
	Collateralised Borrowing and Lending Obligations (CBLO)		157,473,122		4,997,535
	Outstanding and accrued income		26,878		822
	Other receivable		1,059		-
			157,773,991		5,294,654

ules		DSP BlackRoc	k FMP - Series 154 - 12 (DSPBRFMP - Seri		1-Apr-2017)	
Schedules		As at 1	1.04.17	As at 31	.03.17	
		Units	₹	Units	₹	
1	UNIT CAPITAL Initial Capital Issued and subscribed:					
	Units of ₹ 10 each fully paid up	95,659,488.425	956,594,885	95,659,488.425	956,594,885	
	Outstanding: Opening Balance New Fund / Plan Offer	43,068,200.721	430,682,008	43,068,200.721	430,682,008	
		43,068,200.721	430,682,008	43,068,200.721	430,682,008	
	Redemptions during the period Unit Capital at the end of the period	43,068,200.721	430,682,008	43,068,200.721	430,682,008	
	Regular: Growth Plan Regular: Dividend Plan	18,280,513.950	182,805,140	18,280,513.950	182,805,140	
	Regular: Quarterly Dividend Plan Direct: Growth Plan Direct: Dividend Plan	- 24,787,686.771 -	- 247,876,868 -	- 24,787,686.771 -	۔ 247,876,868 -	
	Direct: Quarterly Dividend Plan	-	-	-	-	
	Institutional: Dividend Plan Unit Capital at the end of the period	43,068,200.721	430,682,008	43,068,200.721	430,682,008	
		As at 1		As at 31	.03.17	
2	RESERVES & SURPLUS	₹	F	₹		
1	Retained Surplus					
	Opening balance		119,277,795		78,943,139	
	Less: Surplus transferred to Revenue Account Add: Surplus transferred from Revenue Account Less: Premium on redemption (Refer Note 14 to Schedule 7)		(119,277,795) 121,156,650 -	(78,943,1 119,277,7		
	Closing balance		121,156,650		119,277,795	
	Unrealised Appreciation on Investments Opening balance Net change in unrealised appreciation in value of investments		920,047		445,131	
	transferred (to)/from unrealised appreciation reserve		(920,047)		474,916	
	Closing balance		- 121,156,650		920,047 120,197,842	
		As at 1	1.04.17	As at 31	.03.17	
3	CURRENT LIABILITIES & PROVISIONS	₹	-	₹		
	Sundry creditors Distributed income payable		185,254 -		353,928 -	
	Other liabilities		13,514 198,768		28,782 382,710	
		As at 1		As at 31		
		₹ Cost	Market/Fair value	₹ Cost	Market/Fair value	
4	INVESTMENTS	cost	Markeeran value	COST	Market/Tail Value	
	(Refer Note 12 to Schedule 7) Government Securities Bonds & Debentures	-	-	-	-	
	Listed or awaiting listing Private placement / unlisted	-	-	374,515,702 -	374,831,950 -	
	Commercial Papers (CP) Certificate of Deposits (CD)	-	-	-	-	
	Treasury Bills (T bills)	-	-	-	-	
	Units of Mutual Fund	-	-	134,013,348	134,617,146	
		As at 1	1.04.17	508,529,050 As at 31	509,449,096 .03.17	
-		₹	-	₹	:	
5	OTHER CURRENT ASSETS Balances with banks in current account Receivable for units switch in		237,426		279,810	
	Contracts for sale of investments Collateralised lending (reverse repurchase transactions) (Reverse Repo) /		-		-	
	Collateralised Borrowing and Lending Obligations (CBLO)		551,711,575		599,704	
1					40.000.050	
	Outstanding and accrued income Other receivable		88,425		40,933,950	

ules	DSP BlackRo	ck FMP - Series 155 - 1 (DSPBRFMP - Ser		3-Apr-2017)
Schedules	As at 0	3.04.17	As at 31	.03.17
	Units	₹	Units	₹
1 UNIT CAPITAL Initial Capital Issued and subscribed:				
Units of ₹ 10 each fully paid up	208,915,937.426	2,089,159,375	208,915,937.426	2,089,159,375
Outstanding: Opening Balance New Fund / Plan Offer	61,385,707.693	613,857,077	61,385,707.693	613,857,077
Redemptions during the period	61,385,707.693	613,857,077	61,385,707.693	613,857,077
Unit Capital at the end of the period Regular: Growth Plan	61,385,707.693 27,133,767.400	613,857,077 271,337,674	61,385,707.693 27,133,767.400	613,857,077 271,337,674
Regular: Dividend Plan Regular: Quarterly Dividend Plan	1,500.000	15,000	1,500.000	15,000
Direct: Dividend Plan	- 34,250,440.293 -	- 342,504,403 -	34,250,440.293	- 342,504,403 -
Direct: Quarterly Dividend Plan Institutional: Dividend Plan	-	-	-	-
Unit Capital at the end of the period	61,385,707.693 As at 0	613,857,077 3.04.17	61,385,707.693 As at 31	613,857,077 .03.17
2 RESERVES & SURPLUS	₹	F	₹	:
Retained Surplus Opening balance Less: Surplus transferred to Revenue Account Add: Surplus transferred from Revenue Account		167,308,120 (167,308,120) 171,509,071		113,899,334 (113,899,334) 167,308,120
Less: Premium on redemption (Refer Note 14 to Schedule 7) Closing balance		- 171,509,071		- 167,308,120
Unrealised Appreciation on Investments Opening balance		3,673,657		1,147,300
Net change in unrealised appreciation in value of investments transferred (to)/from unrealised appreciation reserve		(3,673,657)		2,526,357
Closing balance		- 171,509,071	3,673 170,981	
	As at 03		As at 31 ₹	
3 CURRENT LIABILITIES & PROVISIONS Sundry creditors Distributed income payable		72,100		605,506
Other liabilities		108 52,699		52,082
	As at 0	124,907 3.04.17	As at 31	657,588 .03.17
	₹	NA-sheet/E-insue has	₹	Maulast/Faircealus
4 INVESTMENTS	Cost	Market/Fair value	Cost	Market/Fair value
(Refer Note 12 to Schedule 7) Government Securities	-	-	-	-
Bonds & Debentures Listed or awaiting listing Private placement / unlisted	-	-	129,466,480	130,007,930
Commercial Papers (CP) Certificate of Deposits (CD)	-	-	-	-
Treasury Bills (T bills)	-	-	-	-
Units of Mutual Fund	-	-	630,499,999 759,966,479	633,632,205 763,640,135
	As at 0		As at 31	.03.17
5 OTHER CURRENT ASSETS	₹		₹	
Balances with banks in current account Receivable for units switch in Contracts for sale of investments		591,055 - -		332,275 - -
Collateralised lending (reverse repurchase transactions) (Reverse Repo) / Collateralised Borrowing and Lending Obligations (CBLO)		784,654,930		599,704
Outstanding and accrued income Other receivable		245,070		20,924,328
		785,491,055		21,856,307

	DSP BlackRoo	ck FMP - Series 161 - 12 (DSPBRFMP - Ser		April 2017)
	As at 27	7.04.17	As at 31	.03.17
	Units	₹	Units	₹
1 UNIT CAPITAL Initial Capital Issued and subscribed:				
Units of ₹ 10 each fully paid up	156,115,587.379	1,561,155,874	156,115,587.379	1,561,155,874
Outstanding:	77 646 005 600	776 460 056	77 646 005 600	776 460 056
Opening Balance New Fund / Plan Offer	77,646,085.609	776,460,856	77,646,085.609	776,460,856
	77,646,085.609	776,460,856	77,646,085.609	776,460,856
Redemptions during the period	-	-	-	-
Unit Capital at the end of the period Regular: Growth Plan	77,646,085.609 42,019,853.326	776,460,856 420,198,533	77,646,085.609 42,019,853.326	776,460,856 420,198,533
Regular: Dividend Plan	80,000.000	800,000	80,000.000	800,000
Regular: Quarterly Dividend Plan	-	-	-	-
Direct: Growth Plan Direct: Dividend Plan	35,540,232.283	355,402,323	35,540,232.283	355,402,323
Direct: Quarterly Dividend Plan	6,000.000	- 60,000	6,000.000	- 60,000
Institutional: Dividend Plan	-	-	-	-
Unit Capital at the end of the period	77,646,085.609	776,460,856	77,646,085.609	776,460,856
	As at 27	/.04.1/	As at 31 ₹	
2 RESERVES & SURPLUS		·		
Retained Surplus				
Opening balance Less: Surplus transferred to Revenue Account		210,865,144 (210,865,144)		138,540,617 (138,540,617)
Add: Surplus transferred from Revenue Account		217,098,288		(138,540,617) 210,865,144
Less: Premium on redemption (Refer Note 14 to Schedule 7)				-
Closing balance		217,098,288		210,865,144
Unrealised Appreciation on Investments Opening balance		1,701,482		313,587
Net change in unrealised appreciation in value of investments				
transferred (to)/from unrealised appreciation reserve	(1,701,482)			1,387,895
Closing balance		- 217,098,288		<u>1,701,482</u> 212,566,626
	As at 27		As at 31	
	₹	:	₹	:
3 CURRENT LIABILITIES & PROVISIONS Sundry creditors		288,389		477,234
Distributed income payable		6,212		477,254
Other liabilities		22,392		39,050
	A+ 2	316,993	A+ 74	516,284
	As at 27	/.04.1/	As at 31 ₹	.03.17
	Cost	Market/Fair value	Cost	Market/Fair value
4 INVESTMENTS				
(Refer Note 12 to Schedule 7) Government Securities				_
Bonds & Debentures		_	_	-
Listed or awaiting listing	-	-	598,891,113	599,063,496
Private placement / unlisted	-	-	-	-
Commercial Papers (CP) Certificate of Deposits (CD)	-	-	-	-
Treasury Bills (T bills)	-	-	-	-
Units of Mutual Fund	-	-	331,000,001	332,529,100
	 As at 27	- 7 04 17	929,891,114 As at 31	931,592,596
			₹	
5 OTHER CURRENT ASSETS				
Balances with banks in current account Receivable for units switch in		276,137		328,492
Contracts for sale of investments		-		-
Collateralised lending (reverse repurchase transactions) (Reverse Repo) /		993,434,424		899,556
				000,000
Collateralised Borrowing and Lending Obligations (CBLO)				FC 700 400
Ollateralised Borrowing and Lending Obligations (CBLO) Outstanding and accrued income Other receivable		165,576		56,723,122

	DSP BlackRoo	k FMP - Series 162 - 12 (DSPBRFMP - Ser		' April 2017)	
	As at 27	7.04.17	As at 31	1.03.17	
	Units	₹	Units	₹	
1 UNIT CAPITAL Initial Capital Issued and subscribed:					
Units of ₹ 10 each fully paid up	46,722,042.884	467,220,428	46,722,042.884	467,220,428	
Outstanding: Opening Balance New Fund / Plan Offer	22,964,184.082	229,641,841	22,964,184.082	229,641,841	
Redemptions during the period	22,964,184.082	229,641,841	22,964,184.082	229,641,841	
Unit Capital at the end of the period Regular: Growth Plan	22,964,184.082 15,814,578.582	229,641,841 158,145,786	22,964,184.082 15,814,578.582	- 229,641,841 158,145,786	
Regular: Dividend Plan Regular: Quarterly Dividend Plan Direct: Growth Plan	7,500.000 - 7,142,105.500	75,000 - 71,421,055	7,500.000 - 7,142,105.500	75,000 - 71,421,055	
Direct: Dividend Plan Direct: Quarterly Dividend Plan	-	-	-	-	
Institutional: Dividend Plan Unit Capital at the end of the period	22,964,184.082	229,641,841	22,964,184.082	229,641,841	
	As at 27	7.04.17	As at 31	1.03.17	
2 RESERVES & SURPLUS	₹	F	₹	F	
Retained Surplus Opening balance Less: Surplus transferred to Revenue Account		61,626,516 (61,626,516)		40,553,774 (40,553,774)	
Add: Surplus transferred from Revenue Account Less: Premium on redemption (Refer Note 14 to Schedule 7)		64,017,963	61,626,5		
Closing balance		64,017,963	61,626,5 346,9 691,6		
Unrealised Appreciation on Investments Opening balance Net change in unrealised appreciation in value of investments		1,038,576			
transferred (to)/from unrealised appreciation reserve		(1,038,576)			
Closing balance		- 64,017,963		1,038,576 62,665,092	
	As at 27		As at 31		
3 CURRENT LIABILITIES & PROVISIONS	₹	:	₹	F	
Sundry creditors Distributed income payable		109,790 542		153,916	
Other liabilities		5,885		10,623	
-	As at 27	116,217	As at 31	164,539	
	73 0(2)	.04.17			
4 INVESTMENTS	Cost	Market/Fair value	Cost	Market/Fair value	
(Refer Note 12 to Schedule 7) Government Securities	-	-	-	-	
Bonds & Debentures Listed or awaiting listing Private placement / unlisted	-	-	179,491,357	179,813,717	
Commercial Papers (CP)	-	-	-	-	
Certificate of Deposits (CD)	-	-	-	-	
Treasury Bills (T bills) Units of Mutual Fund	-	-	94,000,000	- 94,716,216	
	-	-	273,491,357	274,529,933	
	As at 27		As at 31 ₹		
5 OTHER CURRENT ASSETS Balances with banks in current account Receivable for units switch in		276,021		350,892	
Contracts for sale of investments		-		-	
Collateralised lending (reverse repurchase transactions) (Reverse Repo) / Collateralised Borrowing and Lending Obligations (CBLO)		293,451,118		399,803	
Outstanding and accrued income Other receivable		48,882		17,190,844	
		293,776,021		17,941,539	

Les Les	DSP BlackRoo	ck FMP - Series 163 - 12 (DSPBRFMP - Ser		April 2017)
Schedul es	As at 27	7.04.17	As at 31	.03.17
	Units	₹	Units	₹
1 UNIT CAPITAL Initial Capital Issued and subscribed:				
Units of ₹ 10 each fully paid up	137,474,622.226	1,374,746,223	137,474,622.226	1,374,746,223
Outstanding:	42 570 407 400	425 704 074	42 570 407 400	425 704 074
Opening Balance New Fund / Plan Offer	12,570,187.109	125,701,871	12,570,187.109	125,701,871
	12,570,187.109	125,701,871	12,570,187.109	125,701,871
Redemptions during the period Unit Capital at the end of the period	12,570,187.109	125,701,871	- 12,570,187.109	- 125,701,871
Regular: Growth Plan	6,236,478.185	62,364,782	6,236,478.185	62,364,782
Regular: Dividend Plan	34,000.000	340,000	34,000.000	340,000
Regular: Quarterly Dividend Plan Direct: Growth Plan	-	-	-	-
Direct: Dividend Plan	6,296,708.924	62,967,089	6,296,708.924	62,967,089
Direct: Quarterly Dividend Plan	3,000.000	30,000	3,000.000	30,000
Institutional: Dividend Plan Unit Capital at the end of the period	12,570,187.109	125,701,871	- 12,570,187.109	- 125,701,871
onit capital at the end of the period	As at 27		As at 31	
	₹	F	₹	-
2 RESERVES & SURPLUS Retained Surplus				
Opening balance		33,564,269		22,081,910
Less: Surplus transferred to Revenue Account		(33,564,269)		(22,081,910)
Add: Surplus transferred from Revenue Account Less: Premium on redemption (Refer Note 14 to Schedule 7)		34,936,531		33,564,269
Closing balance		34,936,531		33,564,269
Unrealised Appreciation on Investments				
Opening balance Net change in unrealised appreciation in value of investments		637,188		404,275
transferred (to)/from unrealised appreciation in value of investments	(637,188)			232,913
Closing balance		-		637,188
	As at 2	34,936,531	As at 31	34,201,457
	₹		₹	
3 CURRENT LIABILITIES & PROVISIONS Sundry creditors		74,089		79,098
Distributed income payable		2,672		- 19,090
Other liabilities		4,049		3,896
	As at 2	80,810	As at 31	82,994
	765 47 21		₹	
	Cost	Market/Fair value	Cost	Market/Fair value
4 INVESTMENTS (Refer Note 12 to Schedule 7)				
Government Securities	-	-	-	-
Bonds & Debentures			80 102 120	80 204 262
Listed or awaiting listing Private placement / unlisted	-	-	80,192,120	80,394,362
Commercial Papers (CP)	-	-	-	-
Certificate of Deposits (CD) Treasury Bills (T bills)	-	-	-	-
Units of Mutual Fund	-	-	- 69,999,999	70,434,945
	-	-	150,192,119	150,829,307
	As at 27		As at 31 ₹	
5 OTHER CURRENT ASSETS				
Balances with banks in current account		219,212		336,623
Receivable for units switch in Contracts for sale of investments		-		-
Collateralised lending (reverse repurchase transactions) (Reverse Repo) /		160,473,269		199,901
Collateralised Borrowing and Lending Obligations (CBLO)				
Outstanding and accrued income Other receivable		26,731		8,620,491
		160,719,212		9,157,015

	DSP BlackRo	ck FMP - Series 164 - 1 (DSPBRFMP - Se		i-May-2017)
Schedules	As at 16	5.05.17	As at 31	1.03.17
	Units	₹	Units	₹
1 UNIT CAPITAL Initial Capital Issued and subscribed:				
Units of ₹ 10 each fully paid up	43,194,534.845	431,945,348	43,194,534.845	431,945,348
Outstanding: Opening Balance	34,533,200.821	345,332,008	34,533,200.821	345,332,008
New Fund / Plan Offer	- 34,533,200.821	- 345,332,008	- 34,533,200.821	- 345,332,008
Redemptions during the period Unit Capital at the end of the period	- 34,533,200.821	- 345,332,008	34,533,200.821	345,332,008
Regular: Growth Plan Regular: Dividend Plan	25,337,392.609	253,373,926	25,337,392.609	253,373,926
Regular: Quarterly Dividend Plan Direct: Growth Plan Direct: Dividend Plan	- 9,194,708.212 1,100.000	- 91,947,082 11,000	- 9,194,708.212 1,100.000	- 91,947,082 11,000
Direct: Quarterly Dividend Plan Institutional: Dividend Plan	-	-	-	-
Unit Capital at the end of the period	34,533,200.821	345,332,008	34,533,200.821	345,332,008
	As at 16		As at 31 ₹	
2 RESERVES & SURPLUS Retained Surplus Opening balance Less: Surplus transferred to Revenue Account Add: Surplus transferred from Revenue Account		90,578,510 (90,578,510) 95,560,306		59,135,150 (59,135,150) 90,578,510
Less: Premium on redemption (Refer Note 14 to Schedule 7)		-		-
Closing balance Unrealised Appreciation on Investments		95,560,306	90,578,5	
Opening balance Net change in unrealised appreciation in value of investments transferred (to)/from unrealised appreciation reserve		1,634,629 (1,634,629)		389,669 1,244,960
Closing balance		-		1,634,629
	As at 10	95,560,306 5.05.17		92,213,139 As at 31.03.17
	₹			₹
3 CURRENT LIABILITIES & PROVISIONS Sundry creditors Distributed income payable		238,047 79		169,544
Other liabilities		19,308		11,722
	As at 16	257,434	As at 31	181,266
	As at it		As at s	1.05.17
	Cost	Market/Fair value	Cost	Market/Fair value
4 INVESTMENTS (Refer Note 12 to Schedule 7) Government Securities Bonds & Debentures	-	-	-	-
Listed or awaiting listing Private placement / unlisted	-	-	203,719,465 -	204,053,296
Commercial Papers (CP) Certificate of Deposits (CD)	-	-	-	-
Treasury Bills (T bills)	-	-	-	-
Units of Mutual Fund	-	-	209,000,000	210,300,798
	As at 16	5.05.17	412,719,465 As at 31	414,354,094 1.03.17
	₹		₹	
5 OTHER CURRENT ASSETS Balances with banks in current account Receivable for units switch in Contracts for sale of investments		249,748 -		353,886 -
Collateralised lending (reverse repurchase transactions) (Reverse Repo) /		440.004.540		-
Collateralised Borrowing and Lending Obligations (CBLO) Outstanding and accrued income		440,824,516 75,484		499,754 22,518,679
Other receivable		- 441,149,748		23,372,319

nles		DSP BlackRock FTP (DSPBRFTP -		
Schedules	As at 2	8.09.17	As at 31	.03.17
	Units	₹	Units	₹
1 UNIT CAPITAL Initial Capital Issued and subscribed:				
Units of ₹ 10 each fully paid up	48,863,039.542	488,630,395	48,863,039.542	488,630,395
Outstanding: Opening Balance	10 962 020 E42	199 630 305	10 962 020 E42	100 620 206
New Fund / Plan Offer	48,863,039.542 -	488,630,395	48,863,039.542	488,630,395
	48,863,039.542	488,630,395	48,863,039.542	488,630,395
Redemptions during the period Unit Capital at the end of the period	48,863,039.542	488,630,395	48,863,039.542	488,630,395
Regular: Growth Plan	33,957,439.542	339,574,395	33,957,439.542	339,574,395
Regular: Dividend Plan Regular: Quarterly Dividend Plan	15,500.000	155,000	15,500.000	155,000
Direct: Growth Plan	14,886,000.000	148,860,000	14,886,000.000	148,860,000
Direct: Dividend Plan Direct: Quarterly Dividend Plan	4,100.000	41,000	4,100.000	41,000
Institutional: Dividend Plan	-	-	-	-
Unit Capital at the end of the period	48,863,039.542	488,630,395	48,863,039.542	488,630,395
	As at 2	8.09.17 F	As at 31 ₹	
2 RESERVES & SURPLUS				
Retained Surplus Opening balance		118,567,842		69,360,688
Less: Surplus transferred to Revenue Account		(118,567,842)		(69,360,688)
Add: Surplus transferred from Revenue Account Less: Premium on redemption (Refer Note 14 to Schedule 7)		144,452,796		118,567,842
Closing balance		144,452,796		118,567,842
Unrealised Appreciation on Investments		5 000 0 40		5 755 440
Opening balance Net change in unrealised appreciation in value of investments		5,892,949		5,755,449
transferred (to)/from unrealised appreciation reserve		(5,892,949)		137,500
Closing balance		- 144,452,796		5,892,949 124,460,791
	As at 2		As at 31	.03.17
3 CURRENT LIABILITIES & PROVISIONS	₹		₹	
Sundry creditors		54,515		63,803
Distributed income payable Other liabilities		1,416		-
Other liabilities		1,768 57,699		1,006 64,809
	As at 2	3.09.17	As at 31	.03.17
-	ج Cost	Market/Fair value	₹ Cost	Market/Fair value
4 INVESTMENTS				
(Refer Note 12 to Schedule 7) Government Securities				
Bonds & Debentures				
Listed or awaiting listing Private placement / unlisted	-	-	430,155,000 50,219,900	433,464,295 50,645,450
Commercial Papers (CP)	-	-		
Certificate of Deposits (CD)	-	-	-	-
Treasury Bills (T bills) Units of Mutual Fund	-	-	- 98,529,199	- 100,687,303
	-	-	578,904,099	584,797,048
	As at 2		As at 31 ₹	
5 OTHER CURRENT ASSETS			· · · · · · · · · · · · · · · · · · ·	
Balances with banks in current account Receivable for units switch in		440,890		317,205
Contracts for sale of investments		-		-
Collateralised lending (reverse repurchase transactions) (Reverse Repo) /		632,599,477		2,698,669
Collateralised Borrowing and Lending Obligations (CBLO) Outstanding and accrued income		100,523		23,781,538
Other receivable		-		1,561,535
		633,140,890		28,358,947

ules		DSP BlackRock FMP - Series 192 - 36M (DSPBRFMP - Series 192 - 36M)			
Schedules		As at 31	1.03.18	As at 31	.03.17
		Units	₹	Units	₹
1	UNIT CAPITAL Initial Capital Issued and subscribed:				
	Units of ₹ 10 each fully paid up	79,681,133.997	796,811,340	79,681,133.997	796,811,340
	Outstanding:	75,001,155.557	750,011,540	75,001,155.557	750,011,540
	Opening Balance	79,681,133.997	796,811,340	79,681,133.997	796,811,340
	New Fund / Plan Offer	-	-	-	-
	Redemptions during the period	79,681,133.997	796,811,340	79,681,133.997	796,811,340
	Unit Capital at the end of the period	79,681,133.997	796,811,340	79,681,133.997	796,811,340
	Regular: Growth Plan	67,891,415.016	678,914,150	67,891,415.016	678,914,150
	Regular: Dividend Plan	184,300.000	1,843,000	184,300.000	1,843,000
	Regular: Quarterly Dividend Plan	135,500.000	1,355,000	135,500.000	1,355,000
	Direct: Growth Plan	11,465,318.981	114,653,190	11,465,318.981	114,653,190
	Direct: Dividend Plan Direct: Quarterly Dividend Plan	3,600.000 1,000.000	36,000 10,000	3,600.000 1,000.000	36,000 10,000
	Institutional: Dividend Plan	1,000.000	-	1,000.000	10,000
	Unit Capital at the end of the period	79,681,133.997	796,811,340	79,681,133.997	796,811,340
		As at 31	1.03.18	As at 31	
		₹	-	₹	
2	RESERVES & SURPLUS Retained Surplus				
	Opening balance		87,697,392		17,089,979
	Less: Surplus transferred to Revenue Account		(87,697,392)		(17,089,979)
	Add: Surplus transferred from Revenue Account		174,432,428		87,697,392
	Less: Premium on redemption (Refer Note 14 to Schedule 7)		-		-
	Closing balance		174,432,428		87,697,392
	Unrealised Appreciation on Investments Opening balance		13,224,151		2,358,330
	Net change in unrealised appreciation in value of investments				
	transferred (to)/from unrealised appreciation reserve		(12,544,889)	10,865,82	
	Closing balance		679,262		13,224,151
	-	As at 21	175,111,690	A = = + 21	100,921,543
	-	As at 31 ₹		As at 31 ₹	
3	CURRENT LIABILITIES & PROVISIONS				
	Sundry creditors		308,201		136,414
	Distributed income payable		-		-
	Other liabilities		2,814 311,015		5,208 141,622
		As at 31		As at 31	
		₹		₹	
		Cost	Market/Fair value	Cost	Market/Fair value
4	INVESTMENTS (Refer Note 12 to Schedule 7)				
	Government Securities	-	-	-	-
	Bonds & Debentures				
	Listed or awaiting listing	802,265,123	800,018,535	575,585,356	585,595,426
	Private placement / unlisted	125,061,808	125,741,070	214,559,668	216,392,440
	Commercial Papers (CP) Certificate of Deposits (CD)	-	-	-	-
	Treasury Bills (T bills)	_	-	-	-
	Units of Mutual Fund	-	-	63,584,383	64,965,692
		927,326,931	925,759,605	853,729,407	866,953,558
	-	As at 31		As at 31	
5	OTHER CURRENT ASSETS	₹		₹	
1	Balances with banks in current account		366,128		335,209
	Receivable for units switch in				
	Contracts for sale of investments		-		-
	Collateralised lending (reverse repurchase transactions) (Reverse Repo) /		11,686,552		1,199,409
	Collateralised Borrowing and Lending Obligations (CBLO) Outstanding and accrued income		34,421,760		
			54,421,700		29,386,329
	Other receivable		-		-

nles	DSP BlackRock FMP - Series 195 - 36M (DSPBRFMP - Series 195 - 36M)			
Schedules	As at 31	1.03.18	As at 31	.03.17
	Units	₹	Units	₹
1 UNIT CAPITAL Initial Capital Issued and subscribed:				
Units of ₹ 10 each fully paid up	45,904,287.364	459,042,873	45,904,287.364	459,042,873
Outstanding:				
Opening Balance New Fund / Plan Offer	45,904,287.364	459,042,873	45,904,287.364	459,042,873
	45,904,287.364	459,042,873	45,904,287.364	459,042,873
Redemptions during the period Unit Capital at the end of the period	-	-	-	-
Regular: Growth Plan	45,904,287.364 39,603,703.027	459,042,873 396,037,030	45,904,287.364 39.603.703.027	459,042,873 396,037,030
Regular: Dividend Plan	15,500.000	155,000	15,500.000	155,000
Regular: Quarterly Dividend Plan	367,000.000	3,670,000	367,000.000	3,670,000
Direct: Growth Plan	5,914,784.337	59,147,843	5,914,784.337	59,147,843
Direct: Dividend Plan	2,300.000	23,000	2,300.000	23,000
Direct: Quarterly Dividend Plan	1,000.000	10,000	1,000.000	10,000
Institutional: Dividend Plan Unit Capital at the end of the period	45,904,287.364	459,042,873	45,904,287.364	459,042,873
	As at 31		As at 31	.03.17
2 RESERVES & SURPLUS	₹		₹	
Retained Surplus				
Opening balance		45,173,808		3,422,407
Less: Surplus transferred to Revenue Account		(45,173,808)		(3,422,407)
Add: Surplus transferred from Revenue Account		90,552,784		45,173,808
Less: Premium on redemption (Refer Note 14 to Schedule 7)		-		-
Closing balance		90,552,784		45,173,808
Unrealised Appreciation on Investments Opening balance		7,174,453		3,185,708
Net change in unrealised appreciation in value of investments				
transferred (to)/from unrealised appreciation reserve		(6,644,742)		3,988,745
Closing balance		529,711 91,082,495		7,174,453 52,348,261
	As at 31		As at 31	
3 CURRENT LIABILITIES & PROVISIONS	₹	:	₹	
Sundry creditors		65,743		59,719
Distributed income payable		-		-
Other liabilities		998 66,741		929 60,648
	As at 31		As at 31.03.17	
-	₹ Cost	Market/Fair value	₹ Cost	Market/Fair value
4 INVESTMENTS	Cost			
(Refer Note 12 to Schedule 7)				
Government Securities	-	-	-	-
Bonds & Debentures Listed or awaiting listing	412,021,805	412,121,339	377,579,000	383,282,375
Private placement / unlisted	90,697,969	91,114,920	85,914,395	87,146,280
Commercial Papers (CP)	-	-	-	
Certificate of Deposits (CD)	24,400,604	24,413,830	-	-
Treasury Bills (T bills)	-	-	-	-
Units of Mutual Fund	-	-	21,000,000	21,239,193
	527,120,378	527,650,089	484,493,395	491,667,848
-	As at 31 ₹	1.03.18	As at 31	
5 OTHER CURRENT ASSETS				
Balances with banks in current account		318,655		245,304
Receivable for units switch in		-		-
Contracts for sale of investments Collateralised lending (reverse repurchase transactions) (Reverse Repo) /		-		-
Collateralised lending (reverse repurchase transactions) (Reverse Repo) / Collateralised Borrowing and Lending Obligations (CBLO)		11,889,907		6,696,698
Outstanding and accrued income		10,333,458		11,047,731
Other receivable		- 22,542,020		1,794,201 19,783,934

les			DSP BlackRock FMP - Series 196 - 37M (DSPBRFMP - Series 196 - 37M)			
Schedules		As at 3	1.03.18	As at 31	.03.17	
		Units	₹	Units	₹	
1	UNIT CAPITAL					
	Initial Capital Issued and subscribed: Units of ₹ 10 each fully paid up	239,638,472.985	2,396,384,730	239,638,472.985	2,396,384,730	
	Outstanding:	239,030,472.903	2,390,304,730	239,030,472.903	2,390,384,730	
	Opening Balance	239,638,472.985	2,396,384,730	-	-	
	New Fund / Plan Offer	-	-	239,638,472.985	2,396,384,730	
	Redemptions during the period	239,638,472.985	2,396,384,730	239,638,472.985	2,396,384,730	
	Unit Capital at the end of the period	239,638,472.985	2,396,384,730	239,638,472.985	2,396,384,730	
	Regular: Growth Plan	188,714,705.559	1,887,147,056	188,714,705.559	1,887,147,056	
	Regular: Dividend Plan	1,700.000	17,000	1,700.000	17,000	
	Regular: Quarterly Dividend Plan	2,500.000	25,000	2,500.000	25,000	
	Direct: Growth Plan Direct: Dividend Plan	50,919,567.426	509,195,674	50,919,567.426	509,195,674	
	Direct: Quarterly Dividend Plan	-	-	-	_	
	Institutional: Dividend Plan	-	-	-	-	
	Unit Capital at the end of the period	239,638,472.985	2,396,384,730	239,638,472.985	2,396,384,730	
		As at 3		As at 31		
2	RESERVES & SURPLUS	र	F	₹		
1	Retained Surplus					
	Opening balance		159,845,352		-	
	Less: Surplus transferred to Revenue Account		(159,845,352)		-	
	Add: Surplus transferred from Revenue Account Less: Premium on redemption (Refer Note 14 to Schedule 7)		404,870,257		159,845,352	
	Closing balance		404,870,257		159,845,352	
	Unrealised Appreciation on Investments		404,070,237		155,045,552	
	Opening balance		40,317,747		-	
	Net change in unrealised appreciation in value of investments		(34,355,189)		40,317,747	
	transferred (to)/from unrealised appreciation reserve Closing balance		5,962,558		40,317,747	
			410,832,815		200,163,099	
		As at 3		As at 31		
		₹		₹		
3	CURRENT LIABILITIES & PROVISIONS Sundry creditors		8,558,488		4,426,524	
	Distributed income payable				-,420,524	
	Other liabilities		6,722		409,536	
			8,565,210		4,836,060	
		As at 3′ ₹	1.03.18	As at 31.03.17 ₹		
		Cost	Market/Fair value	Cost	Market/Fair value	
4	INVESTMENTS					
	(Refer Note 12 to Schedule 7) Government Securities					
	Bonds & Debentures	-	-	-	-	
	Listed or awaiting listing	1,842,267,880	1,848,196,130	1,576,644,560	1,608,919,520	
	Private placement / unlisted	822,939,516	822,939,950	793,602,576	799,831,820	
	Commercial Papers (CP)	-	-	-	-	
	Certificate of Deposits (CD) Treasury Bills (T bills)	9,408,427	9,442,300	-	-	
	Units of Mutual Fund	-	_	61,034,535	62,848,078	
		2,674,615,823	2,680,578,380	2,431,281,671	2,471,599,418	
		As at 3		As at 31		
5	OTHER CURRENT ASSETS	₹		र		
	Balances with banks in current account		366,593		405,121	
	Receivable for units switch in		-		-	
	Contracts for sale of investments		-		-	
	Collateralised lending (reverse repurchase transactions) (Reverse Repo) / Collateralised Borrowing and Lending Obligations (CBLO)		9,888,621		8,995,564	
	Outstanding and accrued income		124,949,161		120,383,786	
	Other receivable		-			
			135,204,375		129,784,471	

E es				
Schedules	As at 3 ⁴	1.03.18	As at 31	.03.17
	Units	₹	Units	₹
1 UNIT CAPITAL				
Initial Capital Issued and subscribed: Units of ₹ 10 each fully paid up	148,589,186.611	1,485,891,866	148,589,186.611	1,485,891,866
Outstanding:	110,505,10010111	17 100700 17000	110,505,1001011	1,100,000 1,000
Opening Balance	148,589,186.611	1,485,891,866	-	-
New Fund / Plan Offer	- 148,589,186.611	- 1,485,891,866	148,589,186.611 148,589,186.611	1,485,891,866 1,485,891,866
Redemptions during the period	-	-	-	- 1,405,051,000
Unit Capital at the end of the period	148,589,186.611	1,485,891,866	148,589,186.611	1,485,891,866
Regular: Growth Plan	16,644,298.700	166,442,987	16,644,298.700	166,442,987
Regular: Dividend Plan Regular: Quarterly Dividend Plan	6,000.000 7,500.000	60,000 75,000	6,000.000 7,500.000	60,000 75,000
Direct: Growth Plan	131,920,395.911	1,319,203,959	131,920,395.911	1,319,203,959
Direct: Dividend Plan	10,992.000	109,920	10,992.000	109,920
Direct: Quarterly Dividend Plan	-	-	-	-
Institutional: Dividend Plan Unit Capital at the end of the period	- 148,589,186.611	- 1,485,891,866	-	1 495 901 966
Unit Capital at the end of the period	As at 3		148,589,186.611 As at 31	1,485,891,866 03 17
		F	₹	
2 RESERVES & SURPLUS				
Retained Surplus		6 747 700		
Opening balance Less: Surplus transferred to Revenue Account		6,717,722 (6,717,722)		-
Add: Surplus transferred from Revenue Account		107,858,160		6,717,722
Less: Premium on redemption (Refer Note 14 to Schedule 7)		-		
Closing balance		107,858,160		6,717,722
Unrealised Appreciation on Investments		2 427 455		
Opening balance Net change in unrealised appreciation in value of investments		3,437,155		-
transferred (to)/from unrealised appreciation reserve		(2,355,585)		3,437,155
Closing balance		1,081,570		3,437,155
	108,939,730 As at 31.03.18		10,154 As at 31.03.17	
	As at s		As at 51	
3 CURRENT LIABILITIES & PROVISIONS				
Sundry creditors		802,724		200,605
Distributed income payable Other liabilities		- 23,087		- 15,951
		825,811		216,556
	As at 3	As at 31.03.18		.03.17
	₹ Cost	Market/Fair value	₹ Cost	Market/Fair value
4 INVESTMENTS	Cost	Warket/Fail Value	COST	
(Refer Note 12 to Schedule 7)				
Government Securities	-	-	-	-
Bonds & Debentures Listed or awaiting listing	1,561,970,460	1,563,052,030	1,476,135,050	1,479,572,205
Private placement / unlisted	1,301,970,400	1,303,032,030	1,470,155,050	1,479,572,205
Commercial Papers (CP)	-	-	-	-
Certificate of Deposits (CD)	-	-	-	-
Treasury Bills (T bills)	-	-	-	-
Units of Mutual Fund		-	-	1,479,572,205
	1 561 970 460	1 563 052 030	1 4 / 6 1 3 5 0 50	1,475,576,605
	1,561,970,460 As at 3'	1,563,052,030 1.03.18	1,476,135,050 As at 31	.03.17
5 OTHER CURRENT ASSETS		1.03.18	As at 31	
Balances with banks in current account			As at 31	
		1.03.18	As at 31	
Balances with banks in current account Receivable for units switch in Contracts for sale of investments Collateralised lending (reverse repurchase transactions) (Reverse Repo) /		331,678 - -	As at 31	385,684 - -
Balances with banks in current account Receivable for units switch in Contracts for sale of investments Collateralised lending (reverse repurchase transactions) (Reverse Repo) / Collateralised Borrowing and Lending Obligations (CBLO)		1.03.18 331,678 - 4,496,172	As at 31	385,684 - - 1,799,113
Balances with banks in current account Receivable for units switch in Contracts for sale of investments Collateralised lending (reverse repurchase transactions) (Reverse Repo) /		331,678 - -	As at 31	385,684 - -

les				ck FMP - Series 205 - 37M MP - Series 205 - 37M)			
Schedules		As at 3	1.03.18	As at 31	1.03.17		
		Units	₹	Units	₹		
1	UNIT CAPITAL Initial Capital Issued and subscribed:						
	Units of ₹ 10 each fully paid up	101,711,370.000	1,017,113,700	101,711,370.000	1,017,113,700		
	Outstanding:	101 711 270 000	1 017 112 700				
	Opening Balance New Fund / Plan Offer	101,711,370.000	1,017,113,700	101,711,370.000	1,017,113,700		
		101,711,370.000	1,017,113,700	101,711,370.000	1,017,113,700		
	Redemptions during the period Unit Capital at the end of the period	- 101,711,370.000	- 1,017,113,700	- 101,711,370.000	- 1,017,113,700		
	Regular: Growth Plan	13,451,770.000	134,517,700	13,451,770.000	134,517,700		
	Regular: Dividend Plan Regular: Quarterly Dividend Plan	- 500.000	- 5,000	- 500.000	- 5,000		
	Direct: Growth Plan	88,254,100.000	882,541,000	88,254,100.000	882,541,000		
	Direct: Dividend Plan	5,000.000	50,000	5,000.000	50,000		
	Direct: Quarterly Dividend Plan Institutional: Dividend Plan	-	-	-	-		
	Unit Capital at the end of the period	101,711,370.000	1,017,113,700	101,711,370.000	1,017,113,700		
		As at 3	1.03.18 ₹	As at 31 ₹			
2	RESERVES & SURPLUS						
	Retained Surplus						
	Opening balance Less: Surplus transferred to Revenue Account		2,062,038 (2,062,038)		-		
	Add: Surplus transferred from Revenue Account		71,468,661		2,062,038		
	Less: Premium on redemption (Refer Note 14 to Schedule 7) Closing balance		- 71,468,661		2,062,038		
	Unrealised Appreciation on Investments		71,400,001		2,002,038		
	Opening balance		3,781,920		-		
	Net change in unrealised appreciation in value of investments transferred (to)/from unrealised appreciation reserve		(1,434,565)		3,781,920		
	Closing balance		2,347,355		3,781,920		
		As at 3	73,816,016		5,843,958 As at 31.03.17		
			₹		₹		
3	CURRENT LIABILITIES & PROVISIONS Sundry creditors		454,508		43,842		
	Distributed income payable		- 454,508		45,642		
	Other liabilities		11,488		3,086		
		As at 3	465,996 1.03.18	As at 31	46,928		
		5		₹			
4	INVESTMENTS	Cost	Market/Fair value	Cost	Market/Fair value		
	(Refer Note 12 to Schedule 7)						
	Government Securities Bonds & Debentures	-	-	-	-		
	Listed or awaiting listing	1,063,642,215	1,065,989,570	1,007,965,160	1,011,747,080		
	Private placement / unlisted	-	-	-	-		
	Commercial Papers (CP) Certificate of Deposits (CD)	-	-	-	-		
	Treasury Bills (T bills)	-	-	-	-		
	Units of Mutual Fund	1,063,642,215	1,065,989,570	1,007,965,160	- 1,011,747,080		
		As at 3		As at 31			
5	OTHER CURRENT ASSETS	₹	F	₹	-		
	Balances with banks in current account		324,368		264,293		
	Receivable for units switch in		-		-		
	Contracts for sale of investments Collateralised lending (reverse repurchase transactions) (Reverse Repo) /		-		-		
	Collateralised Borrowing and Lending Obligations (CBLO)		5,594,524		199,901		
	Outstanding and accrued income Other receivable		19,487,250		10,793,312		
			25,406,142		11,257,506		

	DSP BlackRock FMP - Series 209 - 37M (DSPBRFMP - Series 209 - 37M)			
Schedules	As at 31	.03.18	As at 31	1.03.17
	Units	₹	Units	₹
1 UNIT CAPITAL Initial Capital Issued and subscribed:				
Units of ₹ 10 each fully paid up	71,542,953.890	715,429,539	71,542,953.890	715,429,539
Outstanding:				
Opening Balance	71,542,953.890	715,429,539	-	-
New Fund / Plan Offer	- 71,542,953.890	715,429,539	71,542,953.890	715,429,539 715,429,539
Redemptions during the period		-		
Unit Capital at the end of the period	71,542,953.890	715,429,539	71,542,953.890	715,429,539
Regular: Growth Plan	27,631,100.000	276,311,000	27,631,100.000	276,311,000
Regular: Dividend Plan	15,450.000	154,500	15,450.000	154,500
Regular: Quarterly Dividend Plan Direct: Growth Plan	55,000.000 43,830,497.990	550,000 438,304,980	55,000.000 43,830,497.990	550,000 438,304,980
Direct: Dividend Plan	9,906.000	99,060	9,906.000	99,060
Direct: Quarterly Dividend Plan	999.900	9,999	999.900	9,999
Institutional: Dividend Plan	-	-	-	-
Unit Capital at the end of the period	71,542,953.890 As at 31	715,429,539	71,542,953.890 As at 31	715,429,539
	As at s		As at 5	
2 RESERVES & SURPLUS				
Retained Surplus				
Opening balance		220,946		-
Less: Surplus transferred to Revenue Account		(220,946)		-
Add: Surplus transferred from Revenue Account Less: Premium on redemption (Refer Note 14 to Schedule 7)		47,501,439		220,946
Closing balance		47,501,439		220,946
Unrealised Appreciation on Investments				
Opening balance		610,420		-
Net change in unrealised appreciation in value of investments		112,965		610,420
transferred (to)/from unrealised appreciation reserve Closing balance		723,385		610,420
		48,224,824		831,366
	As at 31		As at 31	
3 CURRENT LIABILITIES & PROVISIONS	₹		₹	-
Sundry creditors		400,270		5,973
Distributed income payable		-		-
Other liabilities		7,983		217
	408,253 As at 31.03.18		6,19 As at 31.03.17	
	As at 3	.03.18	As at 5	.03.17
	Cost	Market/Fair value	Cost	Market/Fair value
4 INVESTMENTS				
(Refer Note 12 to Schedule 7) Government Securities	82,068,433	80,947,051	72,292,920	72,281,370
Bonds & Debentures	82,008,433	80,947,031	12,292,920	72,201,370
Listed or awaiting listing	667,311,260	668,034,645	611,951,820	612,562,240
Private placement / unlisted	-	-	-	-
Commercial Papers (CP)	-	-	-	-
Certificate of Deposits (CD) Treasury Bills (T bills)	-	-	-	-
Units of Mutual Fund	_	_	_	_
	749,379,693	748,981,696	684,244,740	684,843,610
	As at 31	.03.18	As at 31	
5 OTHER CURRENT ASSETS	र		₹	
Balances with banks in current account		552,621		23,882,510
Receivable for units switch in		-		45,000
Contracts for sale of investments		-		-
Collateralised lending (reverse repurchase transactions) (Reverse Repo) / Collateralised Borrowing and Lending Obligations (CBLO)		2,597,652		2,098,965
Collateralised Borrowing and Lending Obligations (CBLO) Outstanding and accrued income		11,930,647		5,397,010
Other receivable		-		
		15,080,920		31,423,485

Signed by blackhock PMP Series 210 - 36M) DSP blackhock PMP (DSPBRFMP - Series 210 - 36M) (DSPBRFMP - Series 210 - 36M) (DSPBRFMP - Series 210 - 36M) GSP blackhock PMP - Series 210 - 36M) (DSPBRFMP - Series 210 - 36M) Units ₹ Units ₹ Units ₹	1.03.18
Units 7 Units	
1 UNIT CAPITAL	₹
Initial Conital Issued and automiteda	
Initial Capital Issued and subscribed:	253,735,829
Outstanding:	255,755,829
Opening Balance	-
New Fund / Plan Offer 54,634,634.460 546,346,344 25,373,582.853	253,735,829
54,634,634.460 546,346,344 25,373,582.853	253,735,829
Redemptions during the period	-
Unit Capital at the end of the period 54,634,634.460 546,346,344 25,373,582.853	253,735,829
Regular: Growth Plan 8,874,575.644 88,745,756 8,167,376.148 Regular: Dividend Plan 30,700.000 307,000 1,000.000	81,673,761 10,000
Regular: Dividend Plan 30,700.000 507,000 1,000.000 Regular: Quarterly Dividend Plan 136,100.000 1,361,000 66,000.000	660,000
Direct: Growth Plan 45,571,758.816 455,717,588 17,100,206.705	171,002,068
Direct: Dividend Plan 11,000.000 110,000 19,000.000	190,000
Direct: Quarterly Dividend Plan 10,500.000 105,000 20,000.000	200,000
Institutional: Dividend Plan	-
Unit Capital at the end of the period 54,634,634.460 546,346,344 25,373,582.853	253,735,829
	1.03.18
	₹
2 RESERVES & SURPLUS	
Retained Surplus	
Opening balance - Less: Surplus transferred to Revenue Account -	-
Add: Surplus transferred from Revenue Account 34,872,626	- 15,295,441
Less: Premium on redemption (Refer Note 14 to Schedule 7)	15,295,441
Closing balance 34,872,626	15,295,441
Unrealised Appreciation on Investments	
Opening balance -	-
Net change in unrealised appreciation in value of investments 346,905	626,616
transferred (to)/from unrealised appreciation reserve	
Closing balance 346,905	626,616
35,219,531 As at 31.03.18 As at 3	15,922,057 1.03.18
	F
3 CURRENT LIABILITIES & PROVISIONS	<u>.</u>
Sundry creditors 192,810	112,030
Distributed income payable -	-
Other liabilities 4,321	2,171
197,131	114,201
As at 31.03.18 As at 3	1.03.18 ≠
Cost Market/Fair value Cost	Market/Fair value
4 INVESTMENTS	
(Refer Note 12 to Schedule 7)	
Government Securities 81,934,223 80,964,311 36,029,000	35,644,665
Bonds & Debentures	
Listed or awaiting listing 437,219,230 437,566,135 218,973,755	219,574,966
Private placement / unlisted 50,032,100 49,843,050 -	-
Commercial Papers (CP)	-
Certificate of Deposits (CD) - - 7,056,320 Treasury Bills (T bills) - - -	7,081,725
Units of Mutual Fund	-
569,185,553 568,373,496 262,059,075	262,301,356
	1.03.18
	ŧ
5 OTHER CURRENT ASSETS	
Balances with banks in current account 321,605	322,019
	-
Receivable for units switch in -	
Receivable for units switch in - Contracts for sale of investments -	-
Receivable for units switch in - Contracts for sale of investments - Collateralised lending (reverse repurchase transactions) (Reverse Repo) / 2 397 600	- 2,996,808
Receivable for units switch in - Contracts for sale of investments - Collateralised lending (reverse repurchase transactions) (Reverse Repo) / - Collateralised Borrowing and Lending Obligations (CBLO) 2,397,690	
Receivable for units switch in - Contracts for sale of investments - Collateralised lending (reverse repurchase transactions) (Reverse Repo) / 2 397 600	- 2,996,808 4,151,903 -

Schedules		DSP BlackRock FM (DSPBRFMP - Se		DSP BlackRock FMF (DSPBRFMP - Se	
ched		As at 3	1.03.18	As at 31	.03.18
		Units	₹	Units	₹
1					
	Initial Capital Issued and subscribed: Units of ₹ 10 each fully paid up	124,153,761.766	1 241 527 619	27 296 621 000	272 966 210
	Outstanding:	124,155,701.700	1,241,537,618	27,286,621.000	272,866,210
	Opening Balance	-	-	-	-
	New Fund / Plan Offer	124,153,761.766	1,241,537,618	27,286,621.000	272,866,210
		124,153,761.766	1,241,537,618	27,286,621.000	272,866,210
	Redemptions during the period	-	-	-	-
	Unit Capital at the end of the period Regular: Growth Plan	124,153,761.766	1,241,537,618	27,286,621.000	272,866,210
	Regular: Growth Plan Regular: Dividend Plan	28,771,174.391 31,400.000	287,711,744 314,000	12,113,880.000 20,000.000	121,138,800 200.000
	Regular: Quarterly Dividend Plan	51,100.000	511,000	49,500.000	495,000
	Direct: Growth Plan	95,221,887.375	952,218,874	15,091,741.000	150,917,410
	Direct: Dividend Plan	36,000.000	360,000	1,000.000	10,000
	Direct: Quarterly Dividend Plan	42,200.000	422,000	10,500.000	105,000
	Institutional: Dividend Plan	-	-	-	-
	Unit Capital at the end of the period	124,153,761.766	1,241,537,618	27,286,621.000	272,866,210
		As at 3		As at 31	
2	RESERVES & SURPLUS	₹		₹	
2	Retained Surplus				
	Opening balance		-		_
	Less: Surplus transferred to Revenue Account		-		-
	Add: Surplus transferred from Revenue Account		21,619,346		4,329,870
	Less: Premium on redemption (Refer Note 14 to Schedule 7)		-		-
	Closing balance		21,619,346		4,329,870
	Unrealised Appreciation on Investments				
	Opening balance		-		-
	Net change in unrealised appreciation in value of investments transferred (to)/from unrealised appreciation reserve		793,709		274,248
	Closing balance		793,709		274,248
			22,413,055		4,604,118
		As at 3		As at 31	
		₹		₹	
3	CURRENT LIABILITIES & PROVISIONS				
	Sundry creditors		133,641		29,614
	Distributed income payable Other liabilities		- 4 122		-
			4,132 137,773		922 30,536
		As at 3		As at 31	
		₹	-	₹	
		Cost	Market/Fair value	Cost	Market/Fair value
4	INVESTMENTS				
	(Refer Note 12 to Schedule 7)				
	Government Securities Bonds & Debentures	-	-	-	-
	Listed or awaiting listing	1,222,306,555	1,223,100,264	246,560,104	246,802,852
	Private placement / unlisted	-	-	19,905,720	19,937,220
	Commercial Papers (CP)	-	-		
	Certificate of Deposits (CD)	-	-	-	-
	Treasury Bills (T bills)	-	-	-	-
	Units of Mutual Fund	-	-	-	-
		1,222,306,555	1,223,100,264	266,465,824	266,740,072
		As at 3	1.03.18	As at 31 ₹	
5	OTHER CURRENT ASSETS		·	```	
	Balances with banks in current account		348,151		33,340
	Receivable for units switch in		-		-
	Contracts for sale of investments		-		-
	Collateralised lending (reverse repurchase transactions) (Reverse Repo) /		_		
	Collateralised Borrowing and Lending Obligations (CBLO)		10 640 004		10 707 450
	Outstanding and accrued income Other receivable		40,640,031		10,727,452
			40,988,182		10,760,792
			-+0,300,10Z		10,700,792

ules		DSP BlackRock FMI (DSPBRFMP - Se		DSP BlackRock FMF (DSPBRFMP - Se	
Schedules		As at 3 ⁴	1.03.18	As at 31	.03.18
		Units	₹	Units	₹
1	UNIT CAPITAL Initial Capital Issued and subscribed:				
	Units of ₹ 10 each fully paid up	227,029,483.941	2,270,294,839	231,269,613.606	2,312,696,136
	Outstanding:				
	Opening Balance New Fund / Plan Offer	- 227,029,483.941	- 2,270,294,839	- 231,269,613.606	- 2,312,696,136
		227,029,483.941	2,270,294,839	231,269,613.606	2,312,696,136
	Redemptions during the period	-	-	-	-
	Unit Capital at the end of the period Regular: Growth Plan	227,029,483.941 40,746,494.200	2,270,294,839 407,464,942	231,269,613.606 34,478,477.526	2,312,696,136 344,784,775
	Regular: Dividend Plan	178,400.000	1,784,000	12,500.000	125,000
	Regular: Quarterly Dividend Plan	19,988.200	199,882	73,000.000	730,000
	Direct: Growth Plan	186,065,501.541	1,860,655,015	196,705,636.080	1,967,056,361
	Direct: Dividend Plan Direct: Quarterly Dividend Plan	9,700.000 9,400.000	97,000 94,000	-	-
	Institutional: Dividend Plan	-	-	-	-
	Unit Capital at the end of the period	227,029,483.941	2,270,294,839	231,269,613.606	2,312,696,136
		As at 3		As at 31 ₹	
2	RESERVES & SURPLUS			, , , , , , , , , , , , , , , , , , ,	
	Retained Surplus				
	Opening balance Less: Surplus transferred to Revenue Account		-		-
	Add: Surplus transferred from Revenue Account		- 30,921,976		- 21,433,133
	Less: Premium on redemption (Refer Note 14 to Schedule 7)		-		-
	Closing balance		30,921,976		21,433,133
	Unrealised Appreciation on Investments Opening balance		_		-
	Net change in unrealised appreciation in value of investments		4,206,884		6,987,132
	transferred (to)/from unrealised appreciation reserve				
	Closing balance		4,206,884 35,128,860		6,987,132 28,420,265
		As at 3	1.03.18	As at 31	.03.18
3	CURRENT LIABILITIES & PROVISIONS	₹		₹	
5	Sundry creditors		288,801		338,141
	Distributed income payable		-		-
	Other liabilities		12,156 300,957		409,642 747,783
		As at 3		As at 31	
		₹		₹	
4	INVESTMENTS	Cost	Market/Fair value	Cost	Market/Fair value
	(Refer Note 12 to Schedule 7)				
	Government Securities Bonds & Debentures	-	-	-	-
	Listed or awaiting listing	2,232,097,551	2,236,304,435	2,281,832,592	2,288,819,724
	Private placement / unlisted	-	-	-	-
	Commercial Papers (CP)	-	-	-	-
	Certificate of Deposits (CD) Treasury Bills (T bills)	-	-	-	-
	Units of Mutual Fund	-	-	-	-
		2,232,097,551	2,236,304,435	2,281,832,592	2,288,819,724
		As at 3′ ₹	. İ	As at 31	
5	OTHER CURRENT ASSETS				
	Balances with banks in current account		340,269		362,178
	Receivable for units switch in Contracts for sale of investments		-		-
	Collateralised lending (reverse repurchase transactions) (Reverse Repo) /		1,298,506		499,425
	Collateralised Borrowing and Lending Obligations (CBLO)				
	Outstanding and accrued income Other receivable		67,781,446		51,790,312 392,545
			69,420,221		53,044,460

ules		DSP BlackRock FM (DSPBRFMP - Se		DSP BlackRock FM (DSPBRFMP - Se	
Schedules		As at 3	1.03.18	As at 31	.03.18
		Units	₹	Units	₹
1	UNIT CAPITAL Initial Capital Issued and subscribed:				
	Units of ₹ 10 each fully paid up	233,804,230.000	2,338,042,300	223,577,602.143	2,235,776,021
	Outstanding:	,,,			
	Opening Balance	-	-	-	-
	New Fund / Plan Offer	233,804,230.000	2,338,042,300	223,577,602.143	2,235,776,021
	Redemptions during the period	233,804,230.000	2,338,042,300	223,577,602.143	2,235,776,021
	Unit Capital at the end of the period	233,804,230.000	2,338,042,300	223,577,602.143	2,235,776,021
	Regular: Growth Plan	25,635,180.000	256,351,800	3,594,115.642	35,941,156
	Regular: Dividend Plan	5,500.000	55,000	3,522,302.950	35,223,030
	Regular: Quarterly Dividend Plan Direct: Growth Plan	505,500.000	5,055,000	500.000	5,000
	Direct: Growth Plan Direct: Dividend Plan	207,634,550.000 8,000.000	2,076,345,500 80,000	200,990,183.551 15,450,000.000	2,009,901,835 154,500,000
	Direct: Quarterly Dividend Plan	15,500.000	155,000	20,500.000	205,000
	Institutional: Dividend Plan	-	-		-
	Unit Capital at the end of the period	233,804,230.000	2,338,042,300	223,577,602.143	2,235,776,021
		As at 3		As at 31	
2	RESERVES & SURPLUS	₹		₹	
1	Retained Surplus				
	Opening balance		-		-
	Less: Surplus transferred to Revenue Account		-		-
	Add: Surplus transferred from Revenue Account		17,988,335		15,168,675
	Less: Premium on redemption (Refer Note 14 to Schedule 7) Closing balance		- 17,988,335		- 15,168,675
	Unrealised Appreciation on Investments		17,300,333		13,108,075
	Opening balance		-		-
	Net change in unrealised appreciation in value of investments		14,259,199		3,277,804
	transferred (to)/from unrealised appreciation reserve				
	Closing balance		14,259,199 32,247,534		3,277,804 18,446,479
		As at 3		As at 31	
		₹	-	₹	
3	CURRENT LIABILITIES & PROVISIONS		462.001		100.007
	Sundry creditors Distributed income payable		463,001		180,987
	Other liabilities		329,051		10,401
			792,052		191,388
		As at 3	1.03.18	As at 31	.03.18
		Cost	Market/Fair value	Cost	Market/Fair value
4	INVESTMENTS		Warket/Tail Value	COST	
	(Refer Note 12 to Schedule 7)				
	Government Securities	-	-	-	-
	Bonds & Debentures	2 214 024 201	2 220 002 400		
	Listed or awaiting listing Private placement / unlisted	2,314,834,291	2,329,093,490	_	-
	Commercial Papers (CP)	-	-	1,563,381,648	1,565,793,274
	Certificate of Deposits (CD)	-	-	684,881,808	685,747,986
	Treasury Bills (T bills)	-	-	-	-
	Units of Mutual Fund	2,314,834,291	2,329,093,490	2,248,263,456	2,251,541,260
		As at 3		As at 31	
		₹		₹	
5	OTHER CURRENT ASSETS				
	Balances with banks in current account		350,359		273,624
	Receivable for units switch in Contracts for sale of investments		-		-
	Collateralised lending (reverse repurchase transactions) (Reverse Repo) /				2 507 042
	Collateralised Borrowing and Lending Obligations (CBLO)		9,089,541		2,597,012
1	Outstanding and accrued income		32,249,639		1,992
	Other receivable		298,857 41,988,396		- 2,872,628

Schedules		DSP BlackRock FM (DSPBRFMP - Se		DSP BlackRock FMI (DSPBRFMP - Se	
hed		As at 3	1.03.18	As at 31	.03.18
		Units	₹	Units	₹
1	UNIT CAPITAL				
	Initial Capital Issued and subscribed: Units of ₹ 10 each fully paid up	287,281,901.617	2,872,819,016	251,634,502.871	2,516,345,029
	Outstanding:	207,201,3011017	2,072,013,010	201700170021071	2,510,510,625
	Opening Balance	-	-	-	-
	New Fund / Plan Offer	287,281,901.617	2,872,819,016	251,634,502.871	2,516,345,029
	Redemptions during the period	287,281,901.617	2,872,819,016	251,634,502.871	2,516,345,029
	Unit Capital at the end of the period	287,281,901.617	2,872,819,016	251,634,502.871	2,516,345,029
	Regular: Growth Plan	23,504,846.097	235,048,461	26,019,151.871	260,191,519
	Regular: Dividend Plan	18,000.000	180,000	19,901.000	199,010
	Regular: Quarterly Dividend Plan	45,900.000	459,000	12,550.000	125,500
	Direct: Growth Plan	263,708,155.520	2,637,081,555	225,582,400.000	2,255,824,000
	Direct: Dividend Plan Direct: Quarterly Dividend Plan	5,000.000	50,000	- 500.000	- 5,000
	Institutional: Dividend Plan	-	_		5,000
	Unit Capital at the end of the period	287,281,901.617	2,872,819,016	251,634,502.871	2,516,345,029
		As at 3	1.03.18	As at 31	.03.18
		~	F	र	-
2	RESERVES & SURPLUS Retained Surplus				
	Opening balance		-		-
	Less: Surplus transferred to Revenue Account		-		-
	Add: Surplus transferred from Revenue Account		14,076,583		9,698,999
	Less: Premium on redemption (Refer Note 14 to Schedule 7)		-		-
	Closing balance		14,076,583		9,698,999
	Unrealised Appreciation on Investments				
	Opening balance Net change in unrealised appreciation in value of investments		-		-
	transferred (to)/from unrealised appreciation in value of investments		13,564,988		6,956,699
	Closing balance		13,564,988		6,956,699
			27,641,571		16,655,698
		As at 3	1.03.18	As at 31 ₹	
3	CURRENT LIABILITIES & PROVISIONS				
	Sundry creditors		158,494		106,813
	Distributed income payable		-		-
	Other liabilities		7,393		2,583
		As at 3	165,887	As at 31	109,396
		₹		₹	
		Cost	Market/Fair value	Cost	Market/Fair value
4					
	(Refer Note 12 to Schedule 7) Government Securities				
	Bonds & Debentures	-	-	-	-
	Listed or awaiting listing	2,827,004,873	2,840,569,861	2,477,381,486	2,484,338,185
	Private placement / unlisted	-	-	-	-
	Commercial Papers (CP)	-	-	-	-
	Certificate of Deposits (CD)	-	-	-	-
	Treasury Bills (T bills) Units of Mutual Fund	-	-	-	-
		2,827,004,873	2,840,569,861	2,477,381,486	2,484,338,185
		As at 3		As at 3	
		₹		₹	
5	OTHER CURRENT ASSETS		262.266		220.250
	Balances with banks in current account Receivable for units switch in		362,266		320,259
	Contracts for sale of investments		_		-
	Collateralised lending (reverse repurchase transactions) (Reverse Repo) /		15 /00 105		2 206 002
	Collateralised Borrowing and Lending Obligations (CBLO)		15,482,185		3,396,092
	Outstanding and accrued income		44,212,162		45,055,587
	Other receivable		- 60,056,613		48,771,938
		L	00,050,015		40,771,938

ules		DSP BlackRock FMI (DSPBRFMP - Se		DSP BlackRock FMF (DSPBRFMP - Se	
Schedules		As at 3 [°]	1.03.18	As at 31	.03.18
		Units	₹	Units	₹
1	UNIT CAPITAL Initial Capital Issued and subscribed:				
	Units of ₹ 10 each fully paid up	426,335,535.802	4,263,355,358	143,256,918.158	1,432,569,181
	Outstanding:				
	Opening Balance New Fund / Plan Offer	- 426,335,535.802	- 4,263,355,358	- 143,256,918.158	- 1,432,569,181
		426,335,535.802	4,263,355,358	143,256,918.158	1,432,569,181
	Redemptions during the period	-	-	-	-
	Unit Capital at the end of the period	426,335,535.802	4,263,355,358	143,256,918.158	1,432,569,181
	Regular: Growth Plan Regular: Dividend Plan	62,026,014.898 7,000.000	620,260,149 70,000	27,924,028.438 1,200.000	279,240,284 12,000
	Regular: Quarterly Dividend Plan	34,500.000	345,000	129,500.000	1,295,000
	Direct: Growth Plan	364,267,020.904	3,642,670,209	115,192,689.720	1,151,926,897
	Direct: Dividend Plan	-	-	9,500.000	95,000
	Direct: Quarterly Dividend Plan Institutional: Dividend Plan	1,000.000	10,000	-	-
	Unit Capital at the end of the period	426,335,535.802	4,263,355,358	143,256,918.158	1,432,569,181
		As at 3		As at 31	
2	RESERVES & SURPLUS	2		₹	
2	Retained Surplus				
	Opening balance		-		-
	Less: Surplus transferred to Revenue Account		-		-
	Add: Surplus transferred from Revenue Account Less: Premium on redemption (Refer Note 14 to Schedule 7)		8,807,369		1,410,949
	Closing balance		8,807,369		1,410,949
	Unrealised Appreciation on Investments				
	Opening balance Net change in unrealised appreciation in value of investments		-		-
	transferred (to)/from unrealised appreciation in value of investments		9,421,937		1,651,947
	Closing balance		9,421,937		1,651,947
			18,229,306		3,062,896
		As at 3′ ₹		As at 31	
3	CURRENT LIABILITIES & PROVISIONS				
	Sundry creditors		88,139		24,322
	Distributed income payable Other liabilities		- 112,984		- 1,691
			201,123		26,013
		As at 3	1.03.18	As at 31	.03.18
		₹ Cost	Market/Fair value	₹ Cost	Market/Fair value
4	INVESTMENTS	cost	Market/Tail Value	2051	
	(Refer Note 12 to Schedule 7)				
	Government Securities Bonds & Debentures	-	-	-	-
	Listed or awaiting listing	4,208,562,698	4,217,984,635	1,331,703,989	1,333,355,935
	Private placement / unlisted	-	-	-	-
	Commercial Papers (CP)	-	-	-	-
	Certificate of Deposits (CD) Treasury Bills (T bills)	-	-	-	-
	Units of Mutual Fund	-	-	-	-
		4,208,562,698	4,217,984,635	1,331,703,989	1,333,355,935
		As at 3′ ₹		As at 31	
5	OTHER CURRENT ASSETS	<		X	
	Balances with banks in current account		-		11,365,442
	Receivable for units switch in		-		2,391,493
	Contracts for sale of investments Collateralised lending (reverse repurchase transactions) (Reverse Repo) /		-		-
	Collateralised Borrowing and Lending Obligations (CBLO)		4,195,069		64,548,488
	Outstanding and accrued income		59,606,083		23,996,732
	Other receivable		62 004 452		
			63,801,152		102,302,155

DSP BLACKROCK MUTUAL FUND SCHEDULES FORMING PART OF THE ACCOUNTS FOR THE YEAR/PERIOD APRIL 01, 2017/LAUNCH DATE OF THE SCHEME TO MARCH 31, 2018/MATURITY DATE

dules		DSP BlackRock FTP - Series 36 - 15M (Maturity Date 27-Apr-2017) (DSPBRFTP - S36 - 15M)		DSP BlackRock FTP - Series 37 - 14M (Maturity Date 27-Apr-2017) (DSPBRFTP - S37 - 14M)		DSP BlackRock FMP - Series 146 - 12M (Maturity Date 06-Jun-2017) (DSPBRFMP - Series 146 - 12M)	
Sched		Period ended 27.04.17	Year ended 31.03.17	Period ended 27.04.17	Year ended 31.03.17	Period ended 06.06.17	Year ended 31.03.17
		₹	₹	₹	₹	₹	₹
6	INTEREST						
	Reverse Repo / CBLO	112,745	105,992	89,284	205,336	402,617	800,324
	Securities and fixed deposits	851,692	43,482,100	762,206	34,476,155	-	244,683,160
	I F	964,437	43,588,092	851,490	34,681,491	402,617	245,483,484

Schedules		DSP BlackRock FMP - Series 148 - 12M (Maturity Date 06-Jun-2017) (DSPBRFMP - Series 148 - 12M)		DSP BlackRock FMP (Maturity Date (DSPBRFMP - Se	19-Jun-2017)	DSP BlackRock FMP - Series 150 - 13M (Maturity Date 11-Apr-2017) (DSPBRFMP - Series 150 - 13M)	
Sch	Period ended Year ended 06.06.17 31.03.17		Period ended Year ended 19.06.17 31.03.17		Period ended 11.04.17	Year ended 31.03.17	
		₹	₹	₹	₹	₹	₹
6	INTEREST						
	Reverse Repo / CBLO	15,225	169,932	401,486	774,719	243,874	95,846
	Securities and fixed deposits	-	5,816,414	-	211,860,439	965,975	68,687,863
		15,225	5,986,346	401,486	212,635,158	1,209,849	68,783,709

edules		DSP BlackRock FTP - Series 38 - 25M (DSPBRFTP - S38 - 25M)		DSP BlackRock FMP (Maturity Date (DSPBRFMP - Se	e 19-Jun-2017)	DSP BlackRock FMP - Series 152 - 12.5M (Maturity Date 11-Apr-2017) (DSPBRFMP - Series 152 - 12.5M)	
Schedu		Period ended 17.04.17	Year ended 31.03.17	Period ended 19.06.17	Year ended 31.03.17	Period ended 11.04.17	Year ended 31.03.17
		₹	₹	₹	₹	₹	₹
6	INTEREST						
	Reverse Repo / CBLO	172,832	209,820	832,624	895,528	369,013	112,333
	Securities and fixed deposits	618,261	63,659,719	-	365,631,184	1,520,083	106,666,654
		791,093	63,869,539	832,624	366,526,712	1,889,096	106,778,987

chedules		DSP BlackRock FMP - Series 153 - 12M (Maturity Date 27-Jun-2017) (DSPBRFMP - Series 153 - 12M)		DSP BlackRock FMP (Maturity Date (DSPBRFMP - Ser	e 11-Apr-2017)	DSP BlackRock FMP - Series 155 - 12M (Maturity Date 03-Apr-2017) (DSPBRFMP - Series 155 - 12M)	
Sche	Period ended Year ender 27.06.17 31.03.17		Year ended 31.03.17	Period ended Year ended 11.04.17 31.03.17		Period ended 03.04.17	Year ended 31.03.17
		₹	₹	₹	₹	₹	₹
6	INTEREST						
	Reverse Repo / CBLO	37,660	149,001	146,229	99,882	245,267	55,779
	Securities and fixed deposits	-	16,156,961	589,800	42,291,868	61,545	59,129,813
		37,660	16,305,962	736,029	42,391,750	306,812	59,185,592

Schedules	DSP BlackRock FMP - Series 161 - 12M C (Maturity Date 27-April-2017) (DSPBRFMP - Series 161 - 12M) Period ended Year ended 27.04.17 31.03.17		DSP BlackRock FMP (Maturity Date (DSPBRFMP - Se	27-April-2017)	DSP BlackRock FMP - Series 163 - 12M (Maturity Date 27-April-2017) (DSPBRFMP - Series 163 - 12M)		
Sch			Period ended 27.04.17	Year ended 31.03.17	Period ended 27.04.17	Year ended 31.03.17	
		₹	₹	₹	₹	₹	₹
6	INTEREST						
	Reverse Repo / CBLO	198,473	93,100	60,195	60,963	33,485	70,634
	Securities and fixed deposits	1,105,068	77,092,579	337,387	22,126,627	120,932	11,723,106
		1,303,541	77,185,679	397,582	22,187,590	154,417	11,793,740

DSP BLACKROCK MUTUAL FUND SCHEDULE FORMING PART OF THE ACCOUNTS FOR THE YEAR/PERIOD APRIL 01, 2017/LAUNCH DATE OF THE SCHEME TO MARCH 31, 2018/MATURITY DATE

Schedules		DSP BlackRock FMP - Series 164 - 12M (Maturity Date 16-May-2017) (DSPBRFMP - Series 164 - 12M)		DSP BlackRock FTF (DSPBRFTP -		DSP BlackRock FMP - Series 192 - 36M (DSPBRFMP - Series 192 - 36M)	
Sche		Period ended 16.05.17	Year ended 31.03.17	Period ended 28.09.17	Year ended 31.03.17	Year ended 31.03.18	Year ended 31.03.17
		₹	₹	₹	₹	₹	₹
6	INTEREST						
	Reverse Repo / CBLO	448,519	41,634	3,454,437	313,685	540,149	228,563
	Securities and fixed deposits	553,624	33,451,281	16,729,081	50,607,544	83,365,640	83,195,583
		1,002,143	33,492,915	20,183,518	50,921,229	83,905,789	83,424,146

Schedules	DSP BlackRock FMP - Series 195 - 36M (DSPBRFMP - Series 195 - 36M) Year ended 31.03.18 31.03.17		DSP BlackRock FMP (DSPBRFMP - Se		DSP BlackRock FMP - Series 204 - 37M (DSPBRFMP - Series 204 - 37M)		
Sche			Year ended Period ended 31.03.18 31.03.17		Year ended 31.03.18	Period ended 31.03.17	
		₹	₹	₹	₹	₹	₹
6	INTEREST						
	Reverse Repo / CBLO	232,480	253,562	3,293,577	2,805,904	321,854	126,444
	Securities and fixed deposits	40,149,601	43,135,477	235,252,857	175,791,469	104,244,542	6,438,074
		40,382,081	43,389,039	238,546,434	178,597,373	104,566,396	6,564,518

Schedules		DSP BlackRock FMP - Series 205 - 37M (DSPBRFMP - Series 205 - 37M)		- 37M		DSP BlackRock FMP Series 210 - 36M (DSPBRFMP - Series 210 - 36M)	DSP BlackRock FMP Series 211 - 38M (DSPBRFMP - Series 211 - 38M)
Sch		Year ended 31.03.18	Period ended 31.03.17	Year ended 31.03.18	Period ended 31.03.17	Period ended 31.03.18	Period ended 31.03.18
		₹	₹	₹	₹	₹	₹
6	INTEREST						
	Reverse Repo / CBLO	269,303	52,466	254,327	12,244	284,894	191,948
	Securities and fixed deposits	71,137,163	1,918,307	49,953,381	226,243	36,534,785	15,779,618
		71,406,466	1,970,773	50,207,708	238,487	36,819,679	15,971,566

Schedules		DSP BlackRock FMP Series 217 - 40M (DSPBRFMP - Series 217 - 40M)	DSP BlackRock FMP Series 218 - 40M (DSPBRFMP - Series 218 - 40M)	DSP BlackRock FMP Series 219 - 40M (DSPBRFMP - Series 219 - 40M)	DSP BlackRock FMP Series 220 - 40M (DSPBRFMP - Series 220 - 40M)	DSP BlackRock FMP Series 221 - 40M (DSPBRFMP - Series 221 - 40M)
Sci		Period ended 31.03.18				
		₹	₹	₹	₹	₹
6	INTEREST					
	Reverse Repo / CBLO	121,602	99,874	248,622	232,029	653,718
	Securities and fixed deposits	22,064,193	4,182,991	29,557,214	20,893,424	17,437,121
		22,185,795	4,282,865	29,805,836	21,125,453	18,090,839

hedules		DSP BlackRock FMP Series 222 - 3M (DSPBRFMP - Series 222 - 3M)	DSP BlackRock FMP Series 223 - 39M (DSPBRFMP - Series 223 - 39M)	DSP BlackRock FMP Series 224 - 39M (DSPBRFMP - Series 224 - 39M)	DSP BlackRock FMP Series 226 - 39M (DSPBRFMP - Series 226 - 39M)	DSP BlackRock FMP Series 227 - 39M (DSPBRFMP - Series 227 - 39M)
Sch		Period ended 31.03.18	Period ended 31.03.18	Period ended 31.03.18	Period ended 31.03.18	Period ended 31.03.18
		₹	₹	₹	₹	₹
6	INTEREST					
	Reverse Repo / CBLO	13,635	449,796	141,601	229,811	43,309
	Securities and fixed deposits	15,280,027	13,499,279	8,855,496	7,672,666	1,335,538
		15,293,662	13,949,075	8,997,097	7,902,477	1,378,847

DSP BLACKROCK MUTUAL FUND SCHEDULES FORMING PART OF THE BALANCE SHEET AS AT MARCH 31, 2018/MATURITY DATE AND THE REVENUE ACCOUNT FOR THE YEAR/PERIOD FROM APRIL 01, 2017 / LAUNCH DATE OF THE SCHEME TO MARCH 31, 2018/MATURITY DATE

SCHEDULE 7: NOTES TO ACCOUNTS

1. Organisation:

DSP BlackRock Mutual Fund ('Fund') has been constituted as a trust on December 16, 1996 in accordance with the provisions of the Indian Trusts Act, 1882. DSP ADIKO Holdings Private Limited & DSP HMK Holdings Private Limited (collectively referred as 'DSP entities') and BlackRock Inc. (BlackRock) are the Sponsors, and DSP BlackRock Trustee Company Private Limited ('Trustee') is the Trustee to the Fund. The Trust Deed has been registered under the Indian Registration Act, 1908. The Fund was registered with SEBI on January 30, 1997 under the Registration Code MF/036/97/7.

DSP BlackRock Investment Managers Private Limited ('AMC') has been appointed as the asset management company to the Fund by the Trustee, vide Investment Management Agreement (IMA) dated December 16, 1996, as amended from time to time executed between the Trustee and the AMC.

Pursuant to a Share Purchase Agreement executed on May 7, 2018, the DSP Group (comprising of DSP Entities, Ms. Aditi Kothari Desai, and Ms. Shuchi Kothari) has agreed to purchase the entire 40% held by BlackRock Advisors Singapore Pte. Ltd in the AMC and the DSP Entities has agreed to purchase the entire 49% stake held by BlackRock Advisors Singapore Pte. Ltd. in the Trustee Co. Consequently, BlackRock will cease to be the sponsor of the Fund. DSP BlackRock Mutual Fund will be renamed as DSP Mutual Fund while the Investment Manager will be renamed as DSP Investment Managers Private Limited and the Trustee Co will be renamed as DSP Trustee Pvt. Ltd. The completion of the proposed change in shareholding is subject to all necessary approvals from the Securities and Exchange Board of India (SEBI) and other governmental authorities.

Scheme Name	Date of Launch	Date of Allotment	Maturity Date	Investment Objective
DSPBRFTP - S36 - 15M	January 08, 2014	January 27, 2014	April 27, 2017	The primary investment objective of the FTPs is to seek to generate returns and capital appreciation by investing in a portfolio of debt and money market securities. The Scheme will invest only in such securities which mature on or before the date of maturity of the Schemes.
DSPBRFTP - S37 - 14M	February 07, 2014	February 17, 2014	April 27, 2017	The primary investment objective of the FTPs is to seek to generate returns and capital appreciation by investing in a portfolio of debt and money market securities. The Scheme will invest only in such securities which mature on or before the date of maturity of the Schemes.
DSPBRFMP - Series 146 - 12M	February 12, 2014	February 25, 2014	June 06, 2017	The primary investment objective of the FMPs is to seek to generate returns and capital appreciation by investing in a portfolio of debt and money market securities. The Scheme will invest only in such securities which mature on or before the date of maturity of the Scheme.
DSPBRFMP - Series 148 - 12M	February 21, 2014	March 01, 2014	June 06, 2017	The primary investment objective of the FMPs is to seek to generate returns and capital appreciation by investing in a portfolio of debt and money market securities. The Scheme will invest only in such securities which mature on or before the date of maturity of the Scheme.
DSPBRFMP - Series 149 - 12M	February 26, 2014	March 06, 2014	June 19, 2017	The primary investment objective of the FMPs is to seek to generate returns and capital appreciation by investing in a portfolio of debt and money market securities. The Scheme will invest only in such securities which mature on or before the date of maturity of the Scheme.
DSPBRFTP - S38 - 25M	February 21, 2014	March 11, 2014	April 17, 2017	The primary investment objective of the FTPs is to seek to generate returns and capital appreciation by investing in a portfolio of debt and money market securities. The Scheme will invest only in such securities which mature on or before the date of maturity of the Schemes.
DSPBRFMP - Series 150 - 13M	March 03, 2014	March 10, 2014	April 11, 2017	The primary investment objective of the FMPs is to seek to generate returns and capital appreciation by investing in a portfolio of debt and money market securities. The Scheme will invest only in such securities which mature on or before the date of maturity of the Scheme.
DSPBRFMP - Series 151 - 12M	March 05, 2014	March 13, 2014	June 19, 2017	The primary investment objective of the FMPs is to seek to generate returns and capital appreciation by investing in a portfolio of debt and money market securities. The Scheme will invest only in such securities which mature on or before the date of maturity of the Scheme.
DSPBRFMP - Series 152 - 12.5M	March 07, 2014	March 18, 2014	April 11, 2017	The primary investment objective of the FMPs is to seek to generate returns and capital appreciation by investing in a portfolio of debt and money market securities. The Scheme will invest only in such securities which mature on or before the date of maturity of the Scheme.
DSPBRFMP - Series 153 - 12M	March 11, 2014	March 21, 2014	June 27, 2017	The primary investment objective of the FMPs is to seek to generate returns and capital appreciation by investing in a portfolio of debt and money market securities. The Scheme will invest only in such securities which mature on or before the date of maturity of the Scheme.
DSPBRFMP - Series 154 - 12.5M	March 14, 2014	March 25, 2014	April 11, 2017	The primary investment objective of the FMPs is to seek to generate returns and capital appreciation by investing in a portfolio of debt and money market securities. The Scheme will invest only in such securities which mature on or before the date of maturity of the Scheme.
DSPBRFMP - Series 155 - 12M	March 17, 2014	March 27, 2014	April 03, 2017	The primary investment objective of the FMPs is to seek to generate returns and capital appreciation by investing in a portfolio of debt and money market securities. The Scheme will invest only in such securities which mature on or before the date of maturity of the Scheme.
DSPBRFMP - Series 161 - 12M	April 03, 2014	April 15, 2014	April 27, 2017	The primary investment objective of the FMPs is to seek to generate returns and capital appreciation by investing in a portfolio of debt and money market securities. The Scheme will invest only in such securities which mature on or before the date of maturity of the Scheme.

List of Schemes of DSP BlackRock Mutual Fund:

DSP BLACKROCK MUTUAL FUND SCHEDULES FORMING PART OF THE BALANCE SHEET AS AT MARCH 31, 2018/MATURITY DATE AND THE REVENUE ACCOUNT FOR THE YEAR/PERIOD FROM APRIL 01, 2017 / LAUNCH DATE OF THE SCHEME TO MARCH 31, 2018/MATURITY DATE

Scheme Name	Date of Launch	Date of Allotment	Maturity Date	Investment Objective
DSPBRFMP - Series 162 - 12M	April 04, 2014	April 16, 2014	April 27, 2017	The primary investment objective of the FMPs is to seek to generate returns and capital appreciation by investing in a portfolio of debt and money market securities. The Scheme will invest only in such securities which mature on or before the date of maturity of the Scheme.
DSPBRFMP - Series 163 - 12M	April 08, 2014	April 21, 2014	April 27, 2017	The primary investment objective of the FMPs is to seek to generate returns and capital appreciation by investing in a portfolio of debt and money market securities. The Scheme will invest only in such securities which mature on or before the date of maturity of the Scheme.
DSPBRFMP - Series 164 - 12M	May 06, 2014	May 12, 2014	May 16, 2017	The primary investment objective of the FMPs is to seek to generate returns and capital appreciation by investing in a portfolio of debt and money market securities. The Scheme will invest only in such securities which mature on or before the date of maturity of the Scheme.
DSPBRFTP - S44 - 36M	September 12, 2014	September 26, 2014	September 28, 2017	The primary investment objective of the FTPs is to seek to generate returns and capital appreciation by investing in a portfolio of debt and money market securities. The Scheme will invest only in such securities which mature on or before the date of maturity of the Schemes.
DSPBRFMP - Series 192 - 36M	December 24, 2015	January 12, 2016	January 21, 2019	The primary investment objective of the Scheme is to seek to generate returns and capital appreciation by investing in a portfolio of Debt and Money Market Securities. The Scheme will invest only in such securities which mature on or before the date of maturity of the Scheme.
DSPBRFMP - Series 195 - 36M	February 11, 2016	February 26, 2016	April 15, 2019	The primary investment objective of the Scheme is to seek to generate returns and capital appreciation by investing in a portfolio of Debt and Money Market Securities. The Scheme will invest only in such securities which mature on or before the date of maturity of the Scheme.
DSPBRFMP - Series 196 - 37M	June 27, 2016	June 30, 2016	August 01, 2019	The primary investment objective of the Scheme is to seek to generate returns and capital appreciation by investing in a portfolio of Debt and Money Market Securities. The Scheme will invest only in such securities which mature on or before the date of maturity of the Scheme.
DSPBRFMP - Series 204 - 37M	March 02, 2017	March 09, 2017	April 29, 2020	The primary investment objective of the Scheme is to seek to generate returns and capital appreciation by investing in a portfolio of Debt and Money Market Securities. The Scheme will invest only in such securities which mature on or before the date of maturity of the Scheme.
DSPBRFMP - Series 205 - 37M	March 20, 2017	March 23, 2017	April 29, 2020	The primary investment objective of the Scheme is to seek to generate returns and capital appreciation by investing in a portfolio of Debt and Money Market Securities. The Scheme will invest only in such securities which mature on or before the date of maturity of the Scheme.
DSPBRFMP - Series 209 - 37M	March 27, 2017	March 30, 2017	April 29, 2020	The primary investment objective of the Scheme is to seek to generate returns and capital appreciation by investing in a portfolio of Debt and Money Market Securities. The Scheme will invest only in such securities which mature on or before the date of maturity of the Scheme.
DSPBRFMP - Series 210 - 36M	April 11, 2017	April 20, 2017	April 29, 2020	The primary investment objective of the Scheme is to seek to generate returns and capital appreciation by investing in a portfolio of Debt and Money Market Securities. The Scheme will invest only in such securities which mature on or before the date of maturity of the Scheme.
DSPBRFMP - Series 211 - 38M	April 25, 2017	May 03, 2017	June 30, 2020	The primary investment objective of the Scheme is to seek to generate returns and capital appreciation by investing in a portfolio of Debt and Money Market Securities. The Scheme will invest only in such securities which mature on or before the date of maturity of the Scheme.
DSPBRFMP - Series 217 - 40M	December 28, 2017	January 05, 2018	April 28, 2021	The primary investment objective of the Scheme is to seek to generate returns and capital appreciation by investing in a portfolio of Debt and Money Market Securities. The Scheme will invest only in such securities which mature on or before the date of maturity of the Scheme.
DSPBRFMP - Series 218 - 40M	January 09, 2018	January 16, 2018	April 28, 2021	The primary investment objective of the Scheme is to seek to generate returns and capital appreciation by investing in a portfolio of Debt and Money Market Securities. The Scheme will invest only in such securities which mature on or before the date of maturity of the Scheme.
DSPBRFMP - Series 219 - 40M	January 17, 2018	January 29, 2018	April 28, 2021	The primary investment objective of the Scheme is to seek to generate returns and capital appreciation by investing in a portfolio of Debt and Money Market Securities. The Scheme will invest only in such securities which mature on or before the date of maturity of the Scheme.
DSPBRFMP - Series 220 - 40M	February 12, 2018	February 20, 2018	May 27, 2021	The primary investment objective of the Scheme is to seek to generate returns and capital appreciation by investing in a portfolio of Debt and Money Market Securities. The Scheme will invest only in such securities which mature on or before the date of maturity of the Scheme.
DSPBRFMP - Series 221 - 40M	February 20, 2018	February 27, 2018	May 27, 2021	The primary investment objective of the Scheme is to seek to generate returns and capital appreciation by investing in a portfolio of Debt and Money Market Securities. The Scheme will invest only in such securities which mature on or before the date of maturity of the Scheme.

DSP BLACKROCK MUTUAL FUND SCHEDULES FORMING PART OF THE BALANCE SHEET AS AT MARCH 31, 2018/MATURITY DATE AND THE REVENUE ACCOUNT FOR THE YEAR/PERIOD FROM APRIL 01, 2017 / LAUNCH DATE OF THE SCHEME TO MARCH 31, 2018/MATURITY DATE

Scheme Name	Date of Launch	Date of Allotment	Maturity Date	Investment Objective
DSPBRFMP - Series 222 - 3M	February 26, 2018	March 05, 2018	May 31, 2018	The primary investment objective of the Scheme is to seek to generate returns and capital appreciation by investing in a portfolio of Debt and Money Market Securities. The Scheme will invest only in such securities which mature on or before the date of maturity of the Scheme.
DSPBRFMP - Series 223 - 39M	March 08, 2018	March 13, 2018	May 27, 2021	The primary investment objective of the Scheme is to seek to generate returns and capital appreciation by investing in a portfolio of Debt and Money Market Securities. The Scheme will invest only in such securities which mature on or before the date of maturity of the Scheme.
DSPBRFMP - Series 224 - 39M	March 12, 2018	March 16, 2018	May 27, 2021	The primary investment objective of the Scheme is to seek to generate returns and capital appreciation by investing in a portfolio of Debt and Money Market Securities. The Scheme will invest only in such securities which mature on or before the date of maturity of the Scheme.
DSPBRFMP - Series 226 - 39M	March 12, 2018	March 26, 2018	May 27, 2021	The primary investment objective of the Scheme is to seek to generate returns and capital appreciation by investing in a portfolio of Debt and Money Market Securities. The Scheme will invest only in such securities which mature on or before the date of maturity of the Scheme.
DSPBRFMP - Series 227 - 39M	March 12, 2018	March 28, 2018	May 27, 2021	The primary investment objective of the Scheme is to seek to generate returns and capital appreciation by investing in a portfolio of Debt and Money Market Securities. The Scheme will invest only in such securities which mature on or before the date of maturity of the Scheme.

For list of Schemes of DSP BlackRock Mutual Fund and short names:

List of Schemes of DSP BlackRock Mutual Fund:

Short Name	Full Name
DSPBRBF	DSP BlackRock Bond Fund
DSPBREF	DSP BlackRock Equity Fund
DSPBRLF	DSP BlackRock Liquidity Fund
DSPBREBF (Erstwhile known as DSPBRBalF)	DSP BlackRock Equity & Bond Fund
	(Erstwhile known as DSP BlackRock
	Balanced Fund)
DSPBRGF	DSP BlackRock Government Securities
	Fund
DSPBRSF (Erstwhile known as DSPBRTBF)	DSP BlackRock Savings Fund (Erstwhile
	known as DSP BlackRock Treasury Bill
	Fund)
DSPBRTF	DSP BlackRock Technology.com Fund
DSPBREOF (Erstwhile known as DSPBROF)	DSP BlackRock Equity Opportunities
	Fund (Erstwhile known as DSP
	BlackRock Opportunities Fund)
DSPBRSTF	DSP BlackRock Short Term Fund
DSPBRTEF	DSP BlackRock Top 100 Equity Fund
DSPBRCRF (Erstwhile known as DSPBRIOF)	DSP BlackRock Credit Risk Fund
	(Erstwhile known as DSP BlackRock
	Income Opportunities Fund)
DSPBRRSF (Erstwhile known as DSPBRMIPF)	DSP BlackRock Regular Savings Fund
	(Erstwhile known as DSP BlackRock
	MIP Fund (Monthly income is not
	assured and is subject to availability of
	distributable surplus))
DSPBRITF	DSP BlackRock India T.I.G.E.R. Fund
	(The Infrastructure Growth and
	Economic Reforms Fund)
DSPBRMMF	DSP BlackRock Money Manager Fund
DSPBRSCF (Erstwhile known as DSPBRMCF)	DSP BlackRock Small Cap Fund
	(Erstwhile known as DSP BlackRock
	Micro Cap Fund)
DSPBRTSF	DSP BlackRock Tax Saver Fund
DSPBRSBF	DSP BlackRock Strategic Bond Fund
DSPBRWGF	DSP BlackRock World Gold Fund
DSPBRMCF (Erstwhile known as DSPBRSMF)	DSP BlackRock Midcap Fund (Erstwhile
	known as DSP BlackRock Small and Mid
	Cap Fund)
DSPBRNRNEF	DSP BlackRock Natural Resources and
	New Energy Fund
DSPBRWEF	DSP BlackRock World Energy Fund

DSPBRWMF	DSP BlackRock World Mining Fund
DSPBRFF (Erstwhile known as DSPBRF25F)	DSP BlackRock Focus Fund (Erstwhile
	known as DSP BlackRock Focus 25
	Fund)
DSPBRWAF	DSP BlackRock World Agriculture Fund
DSPBRUSFEF	DSP BlackRock US Flexible* Equity
	Fund (*The term "Flexible" in the
	name of the Scheme signifies that the
	Investment Manager of the Underlying
	Fund can invest either in growth or
	value investment characteristic securities
	placing an emphasis as the market
	outlook warrants).
DSPBRBPDF	DSP BlackRock Banking & PSU Debt
	Fund
	DSP BlackRock Dynamic Asset
DSPBRDAAF	Allocation Fund
DSPBRGAF	DSP BlackRock Global Allocation Fund
	DSP BlackRock 10Y G-Sec Fund
DSPBR10YGF (Erstwhile known as	(Erstwhile known as DSP BlackRock
DSPBRCM10YGF)	Constant Maturity 10Y G-Sec Fund)
DSPBR3YCEEF	DSP BlackRock 3 Year Close Ended
	Equity Fund (Maturity Date 4-Jan-2021)
DSPBRLDF (Erstwhile known as	DSP BlackRock Low Duration Fund
	(Erstwhile known as DSP BlackRock
DSPBRUSTF)	Ultra Short Term Fund)
	DSP BlackRock Dual Advantage Fund
DSPBRDAF - S11 - 36M	- Series 11 - 36M (Maturity Date 4-Apr-
	2016)
DSPBRDAF - S13 - 35M	DSP BlackRock Dual Advantage Fund
	- Series 13 - 35M (Maturity Date 4-Apr-
	2016)
DSPBRDAF - S14 - 33M	DSP BlackRock Dual Advantage Fund
	- Series 14 - 33M (Maturity Date 3-May-
	2016)
DSPBRDAF - S15 - 36M	DSP BlackRock Dual Advantage Fund -
	Series 15 - 36M
DSPBRDAF - S16 - 36M	DSP BlackRock Dual Advantage Fund -
	Series 16 - 36M
	DSP BlackRock FMP - Series 104 -12M
DSPBRFMP - Series 104 - 12M	
DSPBRFMP - Series 104 - 12M DSPBRFMP - Series 105 - 12M	(July 2016 Maturity) DSP BlackRock FMP - Series 105 -12M

DSPBRFMP - Series 107 - 12M	DSP BlackRock FMP - Series 107 -12M
Der Dir Mill Sches To, 12M	(Maturity Date 11-Aug-2016)
DSPBRFMP - Series 108 - 12M	DSP BlackRock FMP - Series 108 -12M
	(Maturity Date 18-Aug-2016)
DSPBRFMP - Series 109 - 12M	DSP BlackRock FMP - Series 109 -12M
	(Maturity Date 18-Aug-2016)
DSPBRFTP - S31 - 36M	DSP BlackRock FTP - Series 31 - 36M
DSPBRDAF - S17 - 35M	DSP BlackRock Dual Advantage Fund -
	Series 17 - 35M
DSPBRFMP - Series 110 - 12M	DSP BlackRock FMP - Series 110 -12M
	(Maturity Date 29-Aug-2016)
DSPBRFMP - Series 111 - 12M	DSP BlackRock FMP - Series 111 -12M
	(Maturity Date 29-Sep-2016)
DSPBRFMP - Series 113 - 12M	DSP BlackRock FMP - Series 113 -12M
	(Maturity Date 29-Sep-2016) DSP BlackRock FMP - Series 115 -12M
DSPBRFMP - Series 115 - 12M	
	(Maturity Date 29-Sep-2016) DSP BlackRock FTP - Series 32 - 24M
DSPBRFTP - S32 - 24M	(Maturity Date 21-Sep-2016)
	DSP BlackRock FMP - Series 117 -12M
DSPBRFMP - Series 117 - 12M	(Maturity Date 29-Sep-2016)
	DSP BlackRock FMP - Series 118 -12M
DSPBRFMP - Series 118 - 12M	(Maturity Date 29-Sep-2016)
	DSP BlackRock FMP - Series 119 -12M
DSPBRFMP - Series 119 - 12M	(Maturity Date 29-Sep-2016)
	DSP BlackRock Dual Advantage Fund -
DSPBRDAF - S18 - 34M	Series 18 - 34M
	DSP BlackRock Dual Advantage Fund -
DSPBRDAF - S19 - 36M	Series 19 - 36M
	DSP BlackRock FMP - Series 126 - 12M
DSPBRFMP - Series 126 - 12M	(Maturity date 28-Nov-2016)
	DSP BlackRock FTP Series 33 - 24M
DSPBRFTP - S33 - 24M	(Maturity Date 1-Dec-2016)
	DSP BlackRock FMP - Series 129 - 12M
DSPBRFMP - Series 129 - 12M	(Maturity date 29-Dec-2016)
DSPBRFTP - S36 - 15M	DSP BlackRock FTP - Series 36 - 15M
DSERVELE - 230 - 12101	(Maturity Date 27-Apr-2017)
DSPBRFMP - Series 144 - 12M	DSP BlackRock FMP - Series 144 - 12M
DSFBILINF - Selles 144 - 1210	(Maturity date 20-Feb-2017)
DSPBRFTP - S37 - 14M	DSP BlackRock FTP - Series 37 - 14M
D3FBI(11F - 337 - 14W	(Maturity Date 27-Apr-2017)
DSPBRFMP - Series 146 - 12M	DSP BlackRock FMP - Series 146 - 12M
	(Maturity Date 06-Jun-2017)
DSPBRFMP - Series 148 - 12M	DSP BlackRock FMP - Series 148 - 12M
	(Maturity Date 06-Jun-2017)
DSPBRFTP - S38 - 25M	DSP BlackRock FTP - Series 38 - 25M
DSPBRFMP - Series 149 - 12M	DSP BlackRock FMP - Series 149 - 12M
	(Maturity Date 19-Jun-2017)
DSPBRFMP - Series 150 - 13M	DSP BlackRock FMP - Series 150 - 13M
	(Maturity Date 11-Apr-2017)
DSPBRFMP - Series 151 - 12M	DSP BlackRock FMP - Series 151 - 12M
	(Maturity Date 19-Jun-2017)
DSPBRFMP - Series 152 - 12.5M	DSP BlackRock FMP - Series 152 -
	12.5M (Maturity Date 11-Apr-2017)
DSPBRFMP - Series 153 - 12M	DSP BlackRock FMP - Series 153 - 12M
56165 155 1211	(Maturity Date 27-Jun-2017)

DSPBRFMP - Series 154 - 12.5M	DSP BlackRock FMP - Series 154 - 12.5M (Maturity Date 11-Apr-2017)
	DSP BlackRock FMP - Series 155 - 12N
DSPBRFMP - Series 155 - 12M	
	(Maturity Date 03-Apr-2017) DSP BlackRock FMP - Series 161 - 12N
DSPBRFMP - Series 161 - 12M	
	(Maturity date 27 April 2017)
DSPBRFMP - Series 162 - 12M	DSP BlackRock FMP - Series 162 - 12N
	(Maturity date 27 April 2017)
DSPBRFMP - Series 163 - 12M	DSP BlackRock FMP - Series 163 - 12N
DSF DIG TOT SCHOOL TO TEN	(Maturity date 27 April 2017)
DSPBRFMP - Series 164 - 12M	DSP BlackRock FMP - Series 164 - 12N
DSFBRINF - Series 104 - 1210	(Maturity Date 16-May-2017)
	DSP BlackRock Dual Advantage Fund -
DSPBRDAF - S29 - 40M	Series 29 - 40M
DSPBRFTP - S44 - 36M	DSP BlackRock FTP - Series 44 - 36M
	DSP BlackRock Dual Advantage Fund -
DSPBRDAF - S34 - 36M	Series 34 - 36M
	DSP BlackRock Dual Advantage Fund -
DSPBRDAF - S35 - 36M	Series 35 - 36M
	DSP BlackRock Dual Advantage Fund -
DSPBRDAF - S36 - 36M	Series 36 - 36M
DSPBRESF	DSP BlackRock Equity Savings Fund
DSPBRESF	
DSPBRDAF - S39 - 36M	DSP BlackRock Dual Advantage Fund -
	Series 39 - 36M
DSPBRFMP - Series 192 - 36M	DSP BlackRock FMP - Series 192 - 36N
DSPBRFMP - Series 195 - 36M	DSP BlackRock FMP - Series 195 - 36N
DSPBRDAF - S44 - 39M	DSP BlackRock Dual Advantage Fund -
	Series 44 - 39M
DSPBRDAF - S45 - 38M	DSP BlackRock Dual Advantage Fund -
D3FBRDAF - 345 - 36101	Series 45 - 38M
	DSP BlackRock Dual Advantage Fund -
DSPBRDAF - S46 - 36M	Series 46 - 36M
DSPBRFMP - Series 196 - 37M	DSP BlackRock FMP - Series 196 - 37N
	DSP BlackRock Dual Advantage Fund -
dspbrdaf - S49 - 42M	Series 49 - 42M
DSPBRFMP - Series 204 - 37M	DSP BlackRock FMP - Series 204 - 37N
DSPBRFMP - Series 205 - 37M	DSP BlackRock FMP - Series 205 - 37N
DSPBRFMP - Series 209 - 37M	DSP BlackRock FMP - Series 209 - 37N
DSPBRFMP - Series 210 - 36M	DSP BlackRock FMP - Series 210 - 36M
	DSF BlackRock FIVIF - Series 210 - Solv
DSPBRFMP - Series 211 - 38M	DSP BlackRock FMP - Series 211 - 38M
DSPBRENF	DSP BlackRock Equal Nifty 50 Fund
DSPBRACEF - Series 1	DSP BlackRock A.C.E. Fund (Analyst's
	Conviction Equalized) - Series 1
DSPBRFMP - Series 217 - 40M	DSP BlackRock FMP - Series 217 - 40N
DSPBRFMP - Series 218 - 40M	DSP BlackRock FMP - Series 218 - 40N
DSPBRAF	DSP BlackRock Arbitrage Fund
DSPBRFMP - Series 219 - 40M	DSP BlackRock FMP - Series 219 - 40N DSP BlackRock FMP - Series 220 - 40N
DSPBRFMP - Series 220 - 40M	
DSPBRLETF	DSP BlackRock Liquid ETF
DSPBRFMP - Series 221 - 40M	DSP BlackRock FMP - Series 221 - 40N
	DSP BlackRock A.C.E. Fund (Analyst's
DSPBRACEF - Series 2	Conviction Equalized) - Series 2
DSPBRFMP - Series 222 - 3M	DSP BlackRock FMP - Series 222 - 3M
DSPBRFMP - Series 223 - 39M	DSP BlackRock FMP - Series 222 - 39N
DSPBRFMP - Series 223 - 39M	DSP BlackRock FMP - Series 223 - 39M
DSPBRFMP - Series 224 - 39M DSPBRFMP - Series 226 - 39M	DSP BlackRock FMP - Series 224 - 39M DSP BlackRock FMP - Series 226 - 39M
DSPBRFMP - Series 226 - 39M DSPBRFMP - Series 227 - 39M	DSP BlackRock FMP - Series 226 - 39N DSP BlackRock FMP - Series 227 - 39N
$1 \rightarrow 1 \rightarrow$	ILLAF BIACKKOCK FIVIP - SPRIPS /// - 391V

Short Name	Transferor Schemes Full Name	Short Name	Transferee Scheme Full Name	Effective Date
DSPBRTF	DSP BlackRock Technology.com Fund	DSPBROF	DSP BlackRock Opportunities Fund	28-Jul-17

Note:

1. There is no assurance that the investment objective of the Schemes will be realised.

Scheme merged during the period April 01 2017 to March 31 2018:

2. Significant Accounting Policies:

2.1 Basis of Accounting

The financial statements are prepared on the accrual basis of accounting, under the historical cost convention, as modified for investments, which are 'marked to market'. The financial statements have been prepared in accordance with the Regulations as amended from time to time. The accounting policies have been consistently applied by the fund.

SCHEDULES FORMING PART OF THE BALANCE SHEET AS AT MARCH 31, 2018/MATURITY DATE AND THE REVENUE ACCOUNT FOR THE YEAR/PERIOD FROM APRIL 01, 2017 / LAUNCH DATE OF THE SCHEME TO MARCH 31, 2018/MATURITY DATE

2.2 As per the Securities & Exchange Board of India (SEBI) (Mutual Funds) (Amendment) Regulations, 2012, issued on February 21, 2012 the Eighth schedule to the regulations was amended to include "Principles of Fair Valuation" which required the mutual funds to value their investments in accordance with the specified overarching principles so as to ensure fair treatment to all investors including existing investors as well as investors seeking to purchase or redeem units of mutual funds in all schemes at all points of time.

In compliance with the said amendments and based upon the valuation methodology suggested by AMFI Committee on Valuation (as a guiding principle) for valuing Debt and Money Market instruments, the Fund has changed the basis of determination of market price for valuation of debt and money market securities, effective April 26, 2012, (refer Note 2.5 Valuation of Investments)

2.3 Determination of net asset value ('NAV')

- a) The net asset value of the units of the Scheme is determined separately for the units issued under the Plans.
- b) For reporting multiple net asset values within the portfolio, the Scheme's daily income earned, including realised profit or loss and unrealised gain or loss in the value of investments, and expenses incurred, are allocated to the related plans in proportion to their respective net asset (net assets of previous day plus subscription less redemption for the day) of the plan.

2.4 Unit Capital

Unit Capital represents the net outstanding units as at the Balance Sheet date.

2.5 Investments

a) Accounting for investment transactions

Purchase and sale of Investments are accounted on the date of the transaction at cost and sale price respectively after including all transaction costs as applicable like brokerage, commission, and fees payable or receivable, if any but excluding custodian transaction charges. The front end fee receivable, if any, is reduced from the cost of such investment w.e.f. October 01, 2012 capitalisation of such brokerage and transaction costs incurred for the purpose of execution of trades is restricted to 12 bps in case of cash market transactions and 5 bps in case of derivative transactions. Any cost in excess of the specified limits is charged to the revenue account of the scheme as part of the total expense ratio.

Bonus entitlements are recognised as investments on the 'ex-bonus date'.

Rights entitlements are recognised as investments on the 'ex-rights date'.

b) Valuation of investments

During the year/period, the fund has fairly valued its investments in accordance with the Regulations, as amended from time to time, by using the below mentioned methodology / principles. All investments are marked to market and are stated in the Balance Sheet at their fair value. In valuing the scheme's investments:

I. Valuation of Equity and Equity Related Securities

Asset Class	Traded /Non Traded	Basis of Valuation
Equity Shares, Preference Shares, Equity Warrants	Traded	On the valuation day, at the last quoted closing price on the National Stock Exchange (NSE)/ Bombay Stock Exchange (BSE) or other stock exchange, where such security is listed. If not traded on the primary stock exchange, the closing price on the other stock exchange will be considered.
		NSE will be the primary stock exchange.
	Non Traded	 When a security is not traded on any stock exchange, on the date of valuation, then the previous closing price on NSE / any other SE will be used, provided such closing price is not exceeding a period of 30 calendar days.
		2. In all other cases a. Equity Shares:
		Based on the latest available Balance Sheet, net worth shall be calculated as follows :
		 Net Worth per share = [share capital+ reserves (excluding revaluation reserves) – Misc. expenditure and Debit Balance in P&L A/c] Divided by No. of Paid up Shares.
		 ii. Average capitalisation rate (P/E ratio) for the industry based upon either BSE or NSE data (which should be followed consistently and changes, if any noted with proper justification thereof) shall be taken and discounted by 75% i.e. only 25% of the Industry average P/E shall be taken as capitalisation rate (P/E ratio). Earnings per share of the latest audited annual accounts will be considered for this purpose. iii. The value as per the net worth value per share and the capital earning value calculated as above shall be averaged
		and further discounted by 10% for ill-liquidity so as to arrive at the fair value per share.
		 iv. In case the EPS is negative, EPS value for that year shall be taken as zero for arriving at capitalised earning. v. In case where the latest balance sheet of the company is not available within nine months from the close of the year, unless the accounting year is changed, the shares of such companies shall be valued at zero.
		 vi. In case an individual security accounts for more than 5% of the total assets of the scheme, an independent valuer shall be appointed for the valuation of the said security.
		To determine if a security accounts for more than 5% of the total assets of the scheme, it should be valued by the procedure above and the proportion which it bears to the total net assets of the scheme to which it belongs would be compared on the date of valuation.
		b. Preference Shares: Intrinsic value will be considered.
		c. Equity Warrants / Rights entitlement / partly paid up rights shares:
		Valuation price will be arrived, after applying appropriate discount (valuation committee delegated the power to decide the discount factor), after reducing the exercise price / issuance price from the closing price of the underlying cash equity security.
		d. Demerger: Where at least one resultant company is not immediately listed, valuation price will be worked out by using cum-price, before demerger reduced for quoted price of the listed resultant company(s). OR in case of a demerger pending listing, the resultant company/ies shall be valued at the intrinsic value arrived at on the date of corporate action.

SCHEDULES FORMING PART OF THE BALANCE SHEET AS AT MARCH 31, 2018/MATURITY DATE AND THE REVENUE ACCOUNT FOR THE YEAR/PERIOD FROM APRIL 01, 2017 / LAUNCH DATE OF THE SCHEME TO MARCH 31, 2018/MATURITY DATE

Asset Class	Traded /Non Traded	Basis of Valuation
	Non Traded	e. Merger: Valuation of merged entity would be arrived at by summation of previous day's value of the respectivecompanies prior to merger divided by the entitled quantity of the merged entity in cases where the identity of the entities getting merged in lost until the new entity is listed.
		Eg: If Company A and Company B merge to form a new Company C then Company C would be valued at the price equals to A+B
		In case of a merger where the identity of one entity continues, valuation of merged entity would be at the closing price of the surviving entity.
		Eg: If Company A mergers into Company B then merged entity would be valued at the price of Company B being the surviving Company.
	Thinly Traded	Policy similar to non-traded Equity Shares.
		Definition of thinly traded equity/ equity related security: When trading in an equity/equity related security in a calendar month is both less than INR 5 lacs and the total volume is less than 50,000 shares, it shall be considered as a thinly traded security.
	Thinly Traded	Policy similar to non-traded Equity Shares.
Equity Shares, Preference Shares,		Definition of thinly traded equity/ equity related security: When trading in an equity/equity related security in a calendar month is both less than INR 5 lacs and the total volume is less than 50,000 shares, it shall be considered as a thinly traded security.
Equity Warrants	Unlisted Equity Shares	Unlisted equity shares of a company shall be valued "in good faith" on the basis of the valuation principles laid dow below:
		 a. Based on the latest available audited balance sheet, net worth shall be calculated as lower of (i) and (ii) below: i. Net worth per share = [share capital plus free reserves (excluding revaluation reserves) minus Miscellaneou expenditure not written off or deferred revenue expenditure, intangible assets and accumulated losses] divided b Number of Paid up Shares.
		ii. After taking into account the outstanding warrants and options, Net worth per share shall again be calculated an shall be = [share capital plus consideration on exercise of Option/Warrants received/receivable by the Compan plus free reserves(excluding revaluation reserves) minus Miscellaneous expenditure not written off or deferre revenue expenditure, intangible assets and accumulated losses] divided by {Number of Paid up Shares plus Number of Shares that would be obtained on conversion/exercise of Outstanding Warrants and Options}
		The lower of (i) and (ii) above shall be used for calculation of net worth per share and for further calculation in (c) below b. Average capitalisation rate (P/E ratio) for the industry based upon either BSE or NSE data (which should be consistently and changes, if any, noted with proper justification thereof) shall be taken and discounted by 75% i.e only 25% of the Industry average P/E shall be taken as capitalisation rate (P/E ratio). Earnings per share of the lates audited annual accounts will be considered for this purpose.
		c. The value as per the net worth value per share and the capital earning value calculated as above shall be average and further discounted by 15% for illiquidity so as to arrive at the fair value per share.
		The above methodology for valuation shall be subject to the following conditions:
		 i. All calculations as aforesaid shall be based on audited accounts. ii. In case where the latest balance sheet of the company is not available within nine months from the close of th year, unless the accounting year is changed, the shares of such companies shall be valued at zero. iii. If the net worth of the company is negative, the share would be marked down to zero. iv. In case the EPS is negative, EPS value for that year shall be taken as zero for arriving at capitalised earning.
		v. In case an individual security accounts for more than 5% of the total assets of the scheme, an independent value shall be appointed for the valuation of the said security. To determine if a security accounts for more than 5% of the total assets of the scheme, it should be valued in accordance with the procedure as mentioned above on th date of valuation.
		At the discretion of the AMC and with the approval of the trustees, an unlisted equity share may be valued at a pric lower than the value derived using the aforesaid methodology.
	Lock-in Shares	In case of Equity share under lock in for more than 3 months from the date of purchase / allotment, which are traded o the stock exchanges, the investment manager may apply appropriate discount to the closing price quoted on the stoc exchange as may be decided by the investment committee on a case to case basis.
	Inter-scheme Transfers	Inter-scheme would be done at the Price of the security prevailing on the primary stock exchange at the time of effecting the transfer. If not traded on the primary stock exchange, the closing price of other stock exchange (BSE) wil be considered.
	Traded	On the valuation day, at the closing price provided by the respective stock exchanges.
Futures & Options	Non-Traded	When a security is not traded on the respective stock exchange on the date of valuation, then the settlement price / any other derived price provided by the respective stock exchange.

SCHEDULES FORMING PART OF THE BALANCE SHEET AS AT MARCH 31, 2018/MATURITY DATE AND THE REVENUE ACCOUNT FOR THE YEAR/PERIOD FROM APRIL 01, 2017 / LAUNCH DATE OF THE SCHEME TO MARCH 31, 2018/MATURITY DATE

Asset Class	Traded /Non Traded	Basis of Valuation	
Qualified Institutional Placement (QIP) / Follow on Public Offer (FPO)/ Initial Public Offer (IPO)	Recognition and	nd valuation would start from the date of Allotment.	
Convertible Debentures	In respect of convertible debentures and bonds, the non-convertible and convertible components shall be valued separately. The non-convertible component (Debt) should be valued on the same basis as would be applicable to a debt instrument. The convertible component (Equity) should be valued on the same basis as would be applicable to an equity instrument/equity derivative. If, af conversion the resultant equity instrument would be traded pari passu with an existing equity instrument which is traded, the valued of the latter instrument can be arrived at after an appropriate discount for non-tradability, time value, volatility etc. of the equinstrument during the period preceding the conversion. While valuing such instruments, the fact whether the conversion is option should also be factored in.		

II. Valuation of Debt Securities

	Category	Policy
For securities with residual maturity <= 60 days: (including Government Securities, Treasury	Traded Assets Non-traded Assets	 A self-traded security (including Inter-scheme) having a single trade with face value of at least INR 5 crore, will be recognized at weighted average YTM for valuation across all schemes. Assets to be amortised on straight line amortisation as long as their valuation remains within ±0.10% band of the price derived from the reference rate for each bucket (reference rate for every 15-day bucket will be provided by AMFI appointed agencies (currently CRISIL and ICRA)) In case of amortised value falling outside the above band, the YTM of the asset will have to be
Bills, Cash Management Bills, State Development Loans, Ujwal DISCOM Assurance Yojana (UDAY) Bond, etc)		adjusted in order to bring the price within the $\pm 0.10\%$ band with suitable justification
For securities with residual maturity > 60 days: (including Government Securities, Treasury Bills, Cash Management Bills, State Development Loans, Ujwal DISCOM Assurance Yojana (UDAY) Bond, etc)		At valuation prices provided by AMFI appointed agencies (currently CRISIL and ICRA) ^[refer note 2(c) and 4]
Interest Rate Futures	The exchange traded Interest Rate Futures would be valued based on the Daily settlement Price or any other derived price provided by the exchange.	
Interest Rate Swaps	IRS would be priced as per the valuation provided by the calculation agent as per the agreed terms of such contract. Essentially such price would be NPV after discounting the future cash flows by an OIS rates provided by authorized agencies like FBIL or service providers like Bloomberg/Reuters.	
Inter-scheme Transfers	For Fixed Income Securities (excluding Government Securities, Treasury Bills, Cash Management Bills, State Development Loans, Ujwal DISCOM Assurance Yojana (UDAY) Bond, etc) Inter-scheme will be done at the weighted average YTM of all trades for same or similar security on a public platform with minimum traded lot of INR 25 crore of face value at the time of inter-scheme.	

.

SCHEDULES FORMING PART OF THE BALANCE SHEET AS AT MARCH 31, 2018/MATURITY DATE AND THE REVENUE ACCOUNT FOR THE YEAR/PERIOD FROM APRIL 01, 2017 / LAUNCH DATE OF THE SCHEME TO MARCH 31, 2018/MATURITY DATE

		Policy	
Inter-scheme Transfers		If there are eligible trades in the same security, the weighted average YTM of these will be considered. If there are no eligible trades in the same security, then weighted average YTM of similar securities will be considered. While considering same security, self trade would also be considered which would be a security having a single trade with face value of at least INR 5 crore.	
		Criteria for identifying the similar securities:	
		Similar security should be identified by the following waterfall logic:	
		1. Same issuer with maturity date within ± 5 days of maturity date of security for inter-scheme transfer shall be considered first. If no such instance is available, then Step 2 to be followed:	
		• Eg: For inter-scheme transfer of Canara Bank CD maturing on 15-Jun-2016, all secondary market trades of Canara Bank CD maturing within 10-Jun-2016 to 20-Jun-2016 will be considered first.	
		 Similar security from a different issuer within the same category (PSU Bank, Private Bank or Financial Institution etc.) and having same credit rating, with maturity date within ± 5 days of maturity date of security considered for inter- scheme transfer 	
		• Eg: For inter-scheme transfer of Canara Bank CD maturing on 15-Jun-2016, all secondary market trades of similar public sector bank CDs maturing within 10-Jun-2016 to 20-Jun-2016 having same credit rating will be considered.	
		3. Provided the maturity dates are within the same calendar quarter.	
		<u>Note:</u> Outlier trades, if any, should be ignored after suitable justification by Valuation Committee.	
		In case no data point is available for a security, in accordance with above principles: Inter-scheme valuation will be at previously valued YTM.	
		For <u>Government Securities, Treasury Bills, Cash Management Bills, State Development Loans, Ujwal DISCOM Assurance</u> Yojana (UDAY) Bond, etc. <u>)</u>	
		Inter-scheme done would be at the last traded YTM on NDS-OM at the time of inter-scheme. In case of no trade on NDS-OM at the time of inter-scheme, previous day's YTM will be considered.	
Treatment Assets	t of Non- Performing	An "asset" shall be classified as non-performing, if the interest and/or principal amount have not been received or remained outstanding for one quarter from the day such income / installment has fallen due. The provisions to be made for a Non- Performing Assets (NPA) would be in accordance with SEBI Circular No. MFD/CIR/8/92/2000 dated September18, 2000, SEBI Circular No. MFD/CIR/8(a)/104/2000 dated October 03, 2000 and SEBI Circular No. MFD / CIR /14 / 088 / 2001 dated March 28, 2001 as amended from time to time.	

Notes:

1. Public Platform refers to:

a) Clearcorp Dealing Systems (India) Ltd. (CDSIL), NSE OTC & BSE WDM :

For Commercial Papers and Certificate of Deposits

Clearcorp Dealing Systems (India) Ltd. (CDSIL)

For corporate bonds / debentures and securitized debts order of preference for the Public Platforms for consideration would be as follow: NSE OTC NSE OTC

b) NDS-OM: For Government Securities, Treasury Bills, Cash Management Bills, State Development Loans, Ujwal DISCOM Assurance (UDAY) Bond, etc.

2. Following assets will be valued at cost plus accruals / amortisation:

- a) Bank Fixed Deposits
- b) CBLO / Reverse Repo
- c) New Security (security not forming part of the universe covered by AMFI appointed agencies (currently CRISIL and ICRA)) on the day of purchase) on the day of purchase, in case the same is not traded on a Public Platform (refer note below) and the following non-business days. A security will qualify as traded security if:
 - For securities with residual maturity >1 Year: At least two trades and aggregate volume of INR 25 crores face value or more on a public platform.
 - For securities with residual maturity <= 1 Year: At least five trades and aggregate volume of INR 250 crores face value or more on a public platform.

3. Weighted average YTM shall be rounded up to two digits after decimal point.

4. Securities with Put/Call Options

- a) Securities with Put option/(s): Once the option is exercised the security would be valued to Put date (being the deemed maturity date) and would follow the valuation principles as applicable for securities with residual maturity <= 60 days (in case the residual maturity is <= 60 days) ignoring the prices provided by AMFI appointed agencies (currently CRISIL and ICRA). In case of securities with residual maturity > 60 days, the securities shall be valued on the basis of guidelines provided by the Valuation Committee.
- b) Securities with Call option/(s): Once the option is exercised the security would be valued to Call date (being the deemed maturity date) and would follow the valuation principles as applicable for securities with residual maturity <= 60 days (in case the residual maturity is <= 60 days) ignoring the prices provided by AMFI appointed agencies (currently CRISIL and ICRA). In case of securities with residual maturity > 60 days, the securities shall be valued on the basis of guidelines provided by the Valuation Committee.

BSE WDM

SCHEDULES FORMING PART OF THE BALANCE SHEET AS AT MARCH 31, 2018/MATURITY DATE AND THE REVENUE ACCOUNT FOR THE YEAR/PERIOD FROM APRIL 01, 2017 / LAUNCH DATE OF THE SCHEME TO MARCH 31, 2018/MATURITY DATE

III. Valuation of Mutual Fund Units

Category	Policy	
	As per guidelines issued by AMFI Mutual Fund Units listed and traded on exchanges (NSE & BSE) would be valued at closing traded price as on the valuation date. Unlisted Mutual Fund Units and listed but not traded Mutual Fund Units would be valued at the NAV as on the valuation	
	day.	
Overseas Mutual Fund	This would be valued at the NAV as on the valuation day.	

IV. Valuation of foreign securities including ADR/GDR

Category	Policy
Traded	Foreign securities shall be valued based on the last quoted closing prices at the Overseas Stock Exchange on which the respective securities are listed. However, the AMC shall select the Primary stock exchange prior to transacting in any scheme in case a security is listed on more than one stock exchange and the reasons for the selection will be recorded in writing. Any subsequent change in the reference stock exchange used for valuation will be necessarily backed by reasons for such change being recorded in writing by the AMC and approved by the Valuation Committee. However, in case of extra ordinary event in other markets post the closure of the relevant markets, the AMC shall value the security at suitable fair value as determined by the Valuation Committee. When on a particular valuation day, a security has not been traded on the selected stock exchange; the value at which it is traded on another stock exchange or last quoted closing price on the selected stock exchange shall be used provided such date is not more than thirty days prior to the valuation date.
	Due to difference in time zones of different markets, in case the closing prices of securities are not available within a given time frame to enable the AMC to upload the NAV for a Valuation Day, the AMC may use the last available traded price/ previous day's price for the purpose of valuation. The use of the closing price / last available traded price for the purpose of valuation will also be based on the practice followed in a particular market. On valuation date, all assets and liabilities in foreign currency shall be valued in Indian Rupees at the RBI reference rate as at the close of banking hours on the relevant business day in India.
Non-Traded	Non-traded ADR/ GDRs shall be valued after considering prices/ issue terms of underlying security. Valuation Committee shall decide the appropriate discount for illiquidity. Non traded foreign security shall be valued by AMC at fair value after considering relevant factors on case to case basis.

V. Valuation of ReITs, InvITs

Category	Policy	
ReITs / InvITs	On the valuation day, at the last quoted closing price on the National Stock Exchange (NSE)/ Bombay Stock Exchange (BSE) or other stock exchange, where such security is listed. If not traded on the primary stock exchange, the closing price on the other stock exchange will be considered. NSE will be the primary stock exchange. In case if it's not traded on the valuation day the valuation committee would recommend appropriate valuation methodology to determine the fair value.	

VI. Foreign currency translation

Initial recognition

Foreign currency transactions are recorded in the reporting currency, by applying to the foreign currency amount the exchange rate between the reporting currency and the foreign currency at the date of the transaction.

Conversion

Foreign currency monetary items are reported using the Reserve Bank of India (RBI) exchange rate prevalent on the valuation date / date of the transaction.

• Exchange differences

Exchange differences arising on the settlement of monetary items or on reporting monetary items of the scheme at rates different from those at which they were initially recorded during the year, or reported in previous financial statements, are recognised as income or as expenses in the year in which they arise.

c) Treatment of change in unrealised appreciation / depreciation in value of investments:

The net unrealised appreciation / depreciation in the value of investments is determined separately for each category of investments. The change in net unrealised gain/loss, if any, between two balance sheet dates is recognized in the revenue account and thereafter the net unrealised gain, if any, is transferred to the unrealised appreciation reserve.

d) Changes in determination of fair valuation:

During the year / period ended March 31, 2018/ Date of Merger the fund has changed its basis for determination of fair value for the securities having residual maturity <=60 days.

	Old methodology	New methodology
Traded: For securities with residual maturity <= 60. days: (including Covergenent Cocyclines)	 At weighted average YTM. A self-traded security (including inter-scheme) having a single trade with face value of at least INR 5 crore, will be recognized at weighted average YTM for valuation across all schemes. 	be recognized at weighted average YTM for valuation across all schemes.
(including Government Securities, Treasury Bills, Cash Management Bills, State Development Loans, Ujwal DISCOM Assurance Yojana (UDAY) Bond, etc)	 A securities with residual maturity <=60 days: At least five trades and aggregate volume of INR 250 crores face value or more on a public platform. 	
	Note: • Outlier trades, if any, will be ignored after suitable justification by Valuation Committee.	

Had the fund followed the same basis for fair valuation methodology, the impact on Net Asset Value of the schemes as on date of change (July 12,2017 being first business day after change) would have been:

Scheme Name	Impact on Net assets value (₹ in Crores)
DSPBRLF	0.01
DSPBRUSTF	0.00*
DSPBRSBF	0.00*
*less than ₹ 50,000	

2.6 Revenue recognition

- a. Income on investments is recognised on accrual basis except where there is uncertainty about ultimate recovery/realisation. Such income is recognised when the uncertainty is resolved.
- b. For quoted shares/mutual fund units, the dividend income earned by a scheme is recognised on the date the shares/mutual fund units are quoted on an exdividend basis. For investments in shares/mutual fund units, which are not quoted on the stock exchanges, the dividend income is recognised on the date of declaration.
- c. Interest income is recognised on an accrual basis (interest paid for the period from the last interest due date up to the date of purchase, is not treated as a cost of purchase, but debited to interest accrued but not due account. Similarly, interest received at the time of sale for the period from the last interest due date up to the date of sale is not treated as an addition to sale value but credited to interest accrued but not due account). In respect of discounted securities, the discount to redemption value is amortised and recognised as interest income equally over the period to redemption.
- d. Profit or loss on sale of investments is recognised on the trade date and is determined on the basis of the weighted average cost method.

2.7 Expenses

- a. All expenses are accounted for on accrual basis.
- b. New Fund offer expenses: New Fund offer expenses for the schemes were borne by the AMC.

2.8 Cash and cash equivalents

Cash and cash equivalents include balances with banks in current accounts, deposits placed with banks (with an original maturity of up to three months) and collateralised lending (including reverse repurchase transactions).

3. Dividend distribution :

Income distribution during the financial year was made from the distributable surplus of year's / period's earnings and accumulated reserves of earlier years. **Investments**:

 Investments of the schemes, except for Government Securities, are registered in the name of the schemes/Trustees for the benefits of the schemes' unit holders. Investments in Government Securities are held in the name of the fund. Investments made in companies which have invested more than five percent of the net asset value of the schemes of DSP BlackRock Mutual Fund in terms of Regulation 25 (11):

- Investment in Companies includes investment in immediate subsidiaries.
- Purchases represents purchases (including inter scheme transactions) made during the year/period prescribed under regulation 25(11).
- Value represents closing market value of investments as on March 31, 2018/Maturity date.

Investments made in companies which have invested more than five percent of the net asset value of the Schemes of DSP BlackRock Mutual Fund in terms of Regulation 25 (11)

2017-2018				Inves	ting Sc	hemes (₹ in Cro	ores)	
Company Name	Schemes Invested in by Company	Description	DSPBRFMP - Series 195 - 36M	DSPBRFMP - Series 196 - 37M	DSPBRFMP - Series 204 - 37M	DSPBRFMP - Series 205 - 37M	DSPBRFMP - Series 209 - 37M	DSPBRFMP - Series 210 - 36M	DSPBRFMP - Series 211 - 38M
India Infoline Finance Limited		Purchased during the year/period	-	20.00	-	-	-	-	-
(includes following subsidiary: India Infoline Housing Finance Limited)	DSPBRLF	Value of investments	-	19.89	-	-	-	-	-
National Bank for Agriculture and Rural	DSPBRLF	Purchased during the year/period	-	-		-	-	5.13	2.56
Development	DUIDINEI	Value of investments	-	-	16.20	10.12	5.06	5.06	2.53
Piramal Enterprises Limited		Purchased during the year/period	-	-	-	-	-	-	-
(includes following subsidiary: Piramal Finance Limited)	DSPBRLF	Value of investments	-	23.33	-	-	-	-	-
Punjab National Bank		Purchased during the year/period	-	-	-	-	-	-	-
(includes following subsidiary: PNB Housing Finance Limited)	DSPBRLDF	Value of investments	4.52	-	-	-	-	-	-
Tata Sons Limited		Purchased during the year/period	-	-	-	-	-	5.00	-
(includes following subsidiary: Tata Housing Development Company Limited)	DSPBRLF	Value of investments	-	-	-	-	-	4.98	-

SCHEDULES FORMING PART OF THE BALANCE SHEET AS AT MARCH 31, 2018/MATURITY DATE AND THE REVENUE ACCOUNT FOR THE YEAR/PERIOD FROM APRIL 01, 2017 / LAUNCH DATE OF THE SCHEME TO MARCH 31, 2018/MATURITY DATE

2017-2018				Invest			₹ in Cro	ores)	
Company Name	Schemes Invested in by Company	Description	DSPBRFMP - Series 217 - 40M	DSPBRFMP - Series 218 - 40M	DSPBRFMP - Series 219 - 40M	DSPBRFMP - Series 220 - 40M	DSPBRFMP - Series 221 - 40M	DSPBRFMP - Series 224 - 39M	DSPBRFMP - Series 222 - 3M
National Bank for Agriculture and	DSPBRLF	Purchased during the year/period	11.84	2.96	24.62	10.81	13.73	29.91	-
Rural Development		Value of investments	11.86	2.96	24.71	10.87	13.84	29.98	-
Reliance Industries Limited (includes following subsidiary: Reliance Jio Infocomm Limited)	DSPBRBPDF, DSPBRFMP - Series 217 - 40M, DSPBRFMP - Series 219 - 40M, DSPBRFMP - Series 220 - 40M, DSPBRFMP - Series 221 - 40M, DSPBRFMP - Series 223 - 39M, DSPBRFMP - Series 224 - 39M, DSPBRFMP - Series 226 - 39M, DSPBRFMP - Series 227 - 39M, DSPBRGF, DSPBRSBF, DSPBRSTF	Purchased during the year/period	-	-	-	-	-	-	1.43
Reliance Utilities and Power Private Limited	DSPBRBPDF, DSPBRLDF	Purchased during the year/period	9.88	-	-	-	-	-	-
Tata Sons Limited		Value of investments Purchased during the year/period	9.91	- 1.99	-	-	-	-	-
(includes following subsidiary: Tata Housing Development Company Limited)	DSPBRLF	Value of investments	-	1.99	-	-	-	-	-

2016-2017			Investing Schemes (₹ in Crores)								
Company Name	Schemes Invested in by Company	Description	DSPBRFMP - Series 104 - 12M	DSPBRFMP - Series 109 - 12M	DSPBRFMP - Series 148 - 12M	DSPBRFMP - Series 150 - 13M	DSPBRFMP - Series 152 - 12.5M	DSPBRFMP - Series 153 - 12M	DSPBRFMP - Series 154 - 12.5M	DSPBRFMP - Series 162 - 12M	DSPBRFMP - Series 163 - 12M
Canara Bank	DSPBRBPDF	Purchased during the year/period	-	-	0.70	-	-	1.86	-	-	-
	D3FBI\BFDI	Value of investments	-	-	-	-	-	-	-	-	-
India Infoline Finance Limited		Purchased during the year/period	-	-	-	-	-	-	-	-	-
(includes following subsidiay: India Infoline Housing Finance Limited)	DSPBRLF	Value of investments	-	-	-	13.32	20.59	-	8.48	-	-
Piramal Enterprises Limited		Purchased during the year/period	-	-	-	-	-	-	-	-	-
(includes following subsidiay: Piramal Finance Limited)	DSPBRLF	Value of investments	-	-	-	3.80	3.00	-	-	3.70	2.00
Punjab National Bank		Purchased during the year/period	0.99	0.50	-	-	-	-	-	-	-
(includes following subsidiay: PNB Housing Finance Limited)	DSPBRUSTF	Value of investments	-	-	-	-	-	-	-	-	-

2016-2017			Investing Schemes (₹ in Crores)								
Company Name	by Company		DSPBRFMP - Series 164 - 12M	DSPBRFMP - Series 195 - 36M	DSPBRFTP - S38 - 25M	DSPBRFMP - Series 161 - 12M	DSPBRFMP - Series 196 - 37M	DSPBRFMP - Series 204 - 37M	DSPBRFMP - Series 205 - 37M	DSPBRFMP - Series 209 - 37M	DSPBRFMP - Series 110 - 12M
Canara Bank	DSPBRBPDF	Purchased during the year/period	-	-	10.80	-	-	-	-	-	-
	ע מאט מאט	Value of investments	-	-	-	-	-	-	-	-	-
National Bank for Agriculture and	DSPBRLF	Purchased during the year/period	1.18	-	10.84	0.94	-	16.42	10.24	5.13	-
Rural Development	DSPBRLF	Value of investments	-	-	-	-	-	16.42	10.27	5.13	-
Piramal Enterprises Limited		Purchased during the year/period	-	4.51	-	-	23.00	-	-	-	-
(includes following subsidiay: Piramal Finance Limited)	DSPBRLF	Value of investments	5.50	4.50	-	12.60	23.44	-	-	-	-
Punjab National Bank		Purchased during the year/period	-	4.44	-	-	-	-	-	-	0.50
(includes following subsidiay: PNB Housing Finance Limited)	DSPBRUSTF	Value of investments	-	4.56	-	-	-	-	-	-	-

Note: The Investment Manager is of the opinion that the investments are made by the schemes in such companies since they are perceived as fundamentally strong and posses a high potential for growth. Further, investments in fixed income instruments issued by the aforesaid companies would yield attractive returns commensurate with the risks associated with the issuer.

2. Unrealised gain / (loss):

As at March 31, 2018/Maturity date:

	Bonds & De	ebentures	Money Marke	t Instruments		
Scheme Name	Listed or awaiting listing	Private placement / unlisted	Commercial Papers (CP)	Certificate of Deposits (CD)	Government Securities	Units of Mutual Fund
DSPBRFMP - Series 192 - 36M	(2,246,588)	679,262	-	-	-	
DSPBRFMP - Series 195 - 36M	99,534	416,951	-	13,226	-	
DSPBRFMP - Series 196 - 37M	5,928,250	435	-	33,874	-	
DSPBRFMP - Series 204 - 37M	1,081,570	-	-	-	-	
DSPBRFMP - Series 205 - 37M	2,347,355	-	-	-	-	
DSPBRFMP - Series 209 - 37M	723,385	-	-	-	(1,121,382)	
DSPBRFMP - Series 210 - 36M	346,905	(189,050)	-	-	(969,912)	
DSPBRFMP - Series 211 - 38M	601,211	-	-	25,405	(384,335)	
DSPBRFMP - Series 217 - 40M	793,709	-	-	-	-	
DSPBRFMP - Series 218 - 40M	242,748	31,500	-	-	-	
DSPBRFMP - Series 219 - 40M	4,206,884	-	-	-	-	
DSPBRFMP - Series 220 - 40M	6,987,132	-	-	-	-	
DSPBRFMP - Series 221 - 40M	14,259,199	-	-	-	-	
DSPBRFMP - Series 222 - 3M	-	-	2,411,625	866,178	-	
DSPBRFMP - Series 223 - 39M	13,564,988	-	-	-	-	
DSPBRFMP - Series 224 - 39M	6,956,699	-	-	-	-	
DSPBRFMP - Series 226 - 39M	9,421,937	-	-	-	-	
DSPBRFMP - Series 227 - 39M	1,651,947	-	-	-	-	

As at March 31, 2017/Maturity date:

	Bonds & De	bentures	Money Marke	t Instruments		
Scheme Name	Listed or awaiting listing	Private placement / unlisted	Commercial Papers (CP)	Certificate of Deposits (CD)	Government Securities	Units of Mutual Fund
DSPBRFTP - S36 - 15M	592,210	-	-	-	-	561,099
DSPBRFTP - S37 - 14M	355,750	-	-	-	-	356,119
DSPBRFMP - Series 146 - 12M	-	-	-	-	-	10,178,139
DSPBRFMP - Series 148 - 12M	-	-	-	-	-	229,858
DSPBRFTP - S38 - 25M	-	-	-	62,361	-	7,061,807
DSPBRFMP - Series 149 - 12M	-	-	-	-	-	4,854,623
DSPBRFMP - Series 150 - 13M	99,401	-	-	-	-	1,211,738
DSPBRFMP - Series 151 - 12M	-	-	-	-	-	10,097,213
DSPBRFMP - Series 152 - 12.5M	275,560	-	-	-	-	655,335
DSPBRFMP - Series 153 - 12M	-	-	-	-	-	96,856
DSPBRFMP - Series 154 - 12.5M	316,248	-	-	-	-	603,799
DSPBRFMP - Series 155 - 12M	541,450	-	-	-	-	3,132,207
DSPBRFMP - Series 161 - 12M	172,384	-	-	-	-	1,529,099
DSPBRFMP - Series 162 - 12M	322,360	-	-	-	-	716,216
DSPBRFMP - Series 163 - 12M	202,242	-	-	-	-	434,946
DSPBRFMP - Series 164 - 12M	333,831	-	-	-	-	1,300,798
DSPBRFTP - S44 - 36M	3,309,295	425,550	-	-	-	2,158,104
DSPBRFMP - Series 192 - 36M	10,010,070	1,832,773	-	-	-	1,381,309
DSPBRFMP - Series 195 - 36M	5,703,375	1,231,885	-	-	-	239,193
DSPBRFMP - Series 196 - 37M	32,274,960	6,229,244	-	-	-	1,813,543
DSPBRFMP - Series 204 - 37M	3,437,155	-	-	-	-	-
DSPBRFMP - Series 205 - 37M	3,781,920	-	-	-	-	-
DSPBRFMP - Series 209 - 37M	610,420	-	-	-	(11,550)	-

3. Investment in the group companies of the sponsors

Investments made by the scheme As of March 31, 2018/Maturity Date: NIL

As of March 31, 2017/Maturity Date: NIL

Investments made by other schemes

As of March 31, 2018/Maturity Date: NIL

As of March 31, 2017/Maturity Date: NIL

5. Investment Management and Trusteeship fees:

a) Investment management fees (excluding GST, service tax, krishi kalyan cess and swach bharat cess) have been charged by the schemes pursuant to an agreement with AMC, as under:

Amount in ₹

Amount in ₹

2017-2018

Scheme	Rate	Scheme	Rate	Scheme	Rate
DSPBRFTP - S36 - 15M	0.21%	DSPBRFMP - Series 162 - 12M	0.23%	DSPBRFMP - Series 211 - 38M	0.06%
DSPBRFTP - S37 - 14M	0.20%	DSPBRFMP - Series 155 - 12M	0.17%	DSPBRFMP - Series 217 - 40M	0.02%
DSPBRFMP - Series 146 - 12M	0.01%	DSPBRFMP - Series 163 - 12M	0.21%	DSPBRFMP - Series 218 - 40M	0.01%
DSPBRFMP - Series 148 - 12M	0.01%	DSPBRFMP - Series 164 - 12M	0.33%	DSPBRFMP - Series 219 - 40M	0.04%
DSPBRFTP - S38 - 25M	0.52%	DSPBRFTP - S44 - 36M	0.04%	DSPBRFMP - Series 220 - 40M	0.06%
DSPBRFMP - Series 149 - 12M	0.03%	DSPBRFMP - Series 192 - 36M	0.01%	DSPBRFMP - Series 221 - 40M	0.14%
DSPBRFMP - Series 150 - 13M	0.81%	DSPBRFMP - Series 195 - 36M	0.06%	DSPBRFMP - Series 222 - 3M	0.05%
DSPBRFMP - Series 151 - 12M	0.01%	DSPBRFMP - Series 196 - 37M	0.38%	DSPBRFMP - Series 223 - 39M	0.04%
DSPBRFMP - Series 152 - 12.5M	0.71%	DSPBRFMP - Series 204 - 37M	0.15%	DSPBRFMP - Series 224 - 39M	0.01%
DSPBRFMP - Series 153 - 12M	0.00%*	DSPBRFMP - Series 205 - 37M	0.10%	DSPBRFMP - Series 226 - 39M	0.03%
DSPBRFMP - Series 161 - 12M	0.26%	DSPBRFMP - Series 209 - 37M	0.09%	DSPBRFMP - Series 227 - 39M	0.10%
DSPBRFMP - Series 154 - 12.5M	0.77%	DSPBRFMP - Series 210 - 36M	0.06%		

2016-2017

Rate	Scheme	Rate	Scheme	Rate
0.17%	DSPBRFMP - Series 126 - 12M	0.04%	DSPBRFMP - Series 161 - 12M	0.21%
0.27%	DSPBRFTP - S33 - 24M	0.17%	DSPBRFMP - Series 154 - 12.5M	0.26%
0.15%	DSPBRFMP - Series 129 - 12M	0.01%	DSPBRFMP - Series 162 - 12M	0.18%
0.03%	DSPBRFTP - S36 - 15M	0.34%	DSPBRFMP - Series 155 - 12M	0.36%
0.86%	DSPBRFMP - Series 144 - 12M	0.35%	DSPBRFMP - Series 163 - 12M	0.27%
0.01%	DSPBRFTP - S37 - 14M	0.34%	DSPBRFMP - Series 164 - 12M	0.12%
0.01%	DSPBRFMP - Series 146 - 12M	0.09%	DSPBRFTP - S44 - 36M	0.08%
0.00%*	DSPBRFMP - Series 148 - 12M	0.02%	DSPBRFMP - Series 192 - 36M	1.02%
0.00%*	DSPBRFTP - S38 - 25M	0.34%	DSPBRFMP - Series 195 - 36M	0.15%
0.00%*	DSPBRFMP - Series 149 - 12M	0.05%	DSPBRFMP - Series 196 - 37M	0.91%
0.07%	DSPBRFMP - Series 150 - 13M	0.35%	DSPBRFMP - Series 204 - 37M	0.17%
0.04%	DSPBRFMP - Series 151 - 12M	0.37%	DSPBRFMP - Series 205 - 37M	0.11%
0.01%	DSPBRFMP - Series 152 - 12.5M	0.24%	DSPBRFMP - Series 209 - 37M	0.10%
0.01%	DSPBRFMP - Series 153 - 12M	0.28%		
	0.17% 0.27% 0.15% 0.03% 0.86% 0.01% 0.01% 0.00%* 0.00%* 0.00%* 0.07% 0.07% 0.04% 0.01%	0.17% DSPBRFMP Series 126 12M 0.27% DSPBRFTP Sait 24M 0.17% DSPBRFTP Sait 24M 0.15% DSPBRFMP Series 129 12M 0.03% DSPBRFMP Series 129 12M 0.03% DSPBRFMP Series 144 12M 0.01% DSPBRFMP Series 144 12M 0.01% DSPBRFMP Series 146 12M 0.00%* DSPBRFMP Series 148 12M 0.00%* DSPBRFMP Series 149 12M 0.00%* DSPBRFMP Series 149 12M 0.00%* DSPBRFMP Series 150 13M 0.00%* DSPBRFMP Series 151 12M 0.00%* DSPBRFMP Series 151 12M 0.01% DSPBRFMP Series 152 12.5M 0.01% DSPBRFMP Se	0.17% DSPBRFMP - Series 126 - 12M 0.04% 0.27% DSPBRFMP - Sais - 24M 0.17% 0.15% DSPBRFMP - Series 129 - 12M 0.01% 0.03% DSPBRFMP - Series 129 - 12M 0.01% 0.03% DSPBRFMP - Series 149 - 12M 0.34% 0.01% DSPBRFMP - Series 144 - 12M 0.34% 0.01% DSPBRFMP - Series 144 - 12M 0.34% 0.01% DSPBRFMP - Series 146 - 12M 0.09% 0.00%* DSPBRFMP - Series 148 - 12M 0.02% 0.00%* DSPBRFMP - Series 149 - 12M 0.05% 0.00%* DSPBRFMP - Series 150 - 13M 0.35% 0.00%* DSPBRFMP - Series 151 - 12M 0.37% 0.04% DSPBRFMP - Series 151 - 12M 0.37% 0.01% DSPBRFMP - Series 151 - 12M 0.37% 0.01% DSPBRFMP - Series 151 - 12M 0.32%	0.17% DSPBRFMP - Series 126 - 12M 0.04% DSPBRFMP - Series 161 - 12M 0.27% DSPBRFMP - Saries 129 - 12M 0.17% DSPBRFMP - Series 154 - 12.5M 0.15% DSPBRFMP - Series 129 - 12M 0.01% DSPBRFMP - Series 152 - 12M 0.03% DSPBRFMP - Series 129 - 12M 0.34% DSPBRFMP - Series 155 - 12M 0.03% DSPBRFMP - Series 144 - 12M 0.35% DSPBRFMP - Series 163 - 12M 0.01% DSPBRFMP - Series 144 - 12M 0.35% DSPBRFMP - Series 163 - 12M 0.01% DSPBRFMP - Series 146 - 12M 0.34% DSPBRFMP - Series 164 - 12M 0.00%* DSPBRFMP - Series 148 - 12M 0.02% DSPBRFMP - Series 192 - 36M 0.00%* DSPBRFMP - Series 149 - 12M 0.02% DSPBRFMP - Series 195 - 36M 0.00%* DSPBRFMP - Series 149 - 12M 0.05% DSPBRFMP - Series 195 - 36M 0.00%* DSPBRFMP - Series 149 - 12M 0.05% DSPBRFMP - Series 196 - 37M 0.00%* DSPBRFMP - Series 149 - 12M 0.05% DSPBRFMP - Series 204 - 37M 0.00%* DSPBRFMP - Series 150 - 13M 0.35% DSPBRFMP - Series 204 - 37M

Note:

- 1. Rate represents average rate in percentage per annum charged on daily average net assets from April 01, 2017 /Launch Date of the Scheme to March 31, 2018/ Maturity Date.
- 2. Clause 52 of the SEBI Mutual Funds Regulations 1996, which prescribed ceiling on management fee, is amended and accordingly w.e.f. October 01, 2012 management fee charged to schemes is subject to a limit of total expense ratio (TER), i.e. no separate limit for management fee.
- b) The Fund has accrued trusteeship fees aggregating ₹ 14,070,000 (previous year ₹ 13,792,238) for the year ended March 31, 2018 in accordance with the original Trust Deed dated December 16, 1996 as amended by Supplementary Trust Deeds dated December 23, 1999, March 27, 2000, September 20, 2005, November 03, 2008, July 01,2014 and January 11, 2016. The trusteeship fees have been allocated between the schemes in proportion to the net assets of the schemes. The Trusteeship fees are subject to a maximum of 0.02% of the average net assets per annum.

6. Details of Transactions with Associates in Terms of Regulation 25(8):

- a) Disclosure regarding payment of commission for distribution of units and payment of brokerage for securities transactions pursuant to SEBI Circular No. SEBI/IMD/ CIR No. 18/198647/2010 dated March 15, 2010 :
 - i) Brokerage paid to sponsor or its associates / employees or their relatives of the Asset Management Company (AMC)

Name of associate/	Nature of	April 01, 2017/Launch Date Maturity D	··· · · · · · · · · · · · · · · · · ·	April 01, 2016/Launch Date to March 31, 2017 Maturity Date		
related parties/ group companies of Sponsor/AMC	Nature of Relation		Brokerage (< Crore &		Brokerage (₹ Crore & % of total brokerage paid by the fund)	
			NII			

ii) Commission paid to sponsor or its associates / employees or their relatives of the Asset Management Company (AMC)

Name of associate/	Nature of	April 01, 2017/Launch Da Maturity		Maturity Date			
related parties/ group companies of Sponsor/AMC	Association / Nature of Relation	Business given (₹ Crore & % of total business received by the fund)	Commission paid (₹ Crore & % of total commission paid by the fund)	Business given (₹ Crore & % of total business received by the fund)	Commission paid (₹ Crore & % of total commission paid by the fund)		
Mahindra & Mahindra Financial Services Limited	Associate	1,192.43(0.14%)	0.17(0.03%)	647.36(0.13%)	0.12(0.03%)		
Bajaj Finance Limited	Associate	1.28(0.00%#)	0.02(0.00%#)	0.91(0.00%#)	0.02(0.01%)		
Sonali Sudip Mandal	Employee / Relative	0.60(0.00%#)	0.01(0.00%#)	0.89(0.00%#)	0.00*(0.00%#)		
Aneri Atul Turakhia	Employee / Relative	0.74(0.00%#)	0.00*(0.00%#)	0.08(0.00%#)	0.00*(0.00%#)		

Name of associate/	Nature of	April 01, 2017/Launch Da Maturity		April 01, 2016/Launch Date to March 31, 2017/ Maturity Date			
related parties/ group companies of Sponsor/AMC	Association / Nature of Relation	Business given (₹ Crore & % of total business received by the fund)	Commission paid (₹ Crore & % of total commission paid by the fund)	Business given (₹ Crore & % of total business received by the fund)	Commission paid (₹ Crore & % of total commission paid by the fund)		
Deepa Chinmay Sapre	Employee / Relative	0.08(0.00%#)	0.00*(0.00%#)	-	-		

*Amount is less than ₹ 50,000

#Percentage is less than 0.005%

Note:

Commission on distribution and sale of units paid / payable represents the amount paid / payable for the year / period and does not necessarily reflect the amount charged to the scheme's revenue account.

- b) Underwriting obligations undertaken by the Schemes with respect to issue of securities by associate companies during the year / period: Nil
- c) Devolvement during the year / period: Nil
- d) Subscription by the Schemes in the issues lead managed by associate companies during the year / period: Nil
- e) Subscription to any issue of equity or debt on private placement basis where the sponsor or its associate companies have acted as arranger or manager during the year / period: Nil

7. The aggregate value of investments purchased and sold/redeemed during the year/period and these amounts as a percentage of average daily net assets are as follows:

		hase	Sold/Red		Purchase			med as % to
Scheme Name	(Amount i	n Rupees)	(Amount in		average dail	y net assets	average dai	ly net assets
	2017-2018	2016-2017	2017-2018	2016-2017	2017-2018	2016-2017	2017-2018	2016-2017
DSPBRFTP - S36 - 15M	-	-	382,993,190	122,000,000	-	-	68.21%	22.55%
DSPBRFTP - S37 - 14M	-	982,810	300,208,935	101,500,000	-	0.23%	67.53%	23.69%
DSPBRFMP - Series 146 - 12M	-	-	-	3,334,276,200	-	-	-	100.95%
DSPBRFMP - Series 148 - 12M	-	11,697,272	-	92,500,000	-	14.41%	-	113.95%
DSPBRFTP - S38 - 25M	-	966,219,220	200,000,000	1,480,000,000	-	95.43%	19.25%	146.17%
DSPBRFMP - Series 149 - 12M	-	-	-	2,832,894,800	-	-	-	99.11%
DSPBRFMP - Series 150 - 13M	-	11,731,200	501,498,640	315,519,500	-	1.37%	56.40%	36.81%
DSPBRFMP - Series 151 - 12M	-	-	-	4,784,795,284	-	-	-	100.64%
DSPBRFMP - Series 152 - 12.5M	-	18,769,920	946,316,080	282,191,045	-	1.44%	69.91%	21.63%
DSPBRFMP - Series 153 - 12M	-	24,300,640	-	242,000,000	-	10.97%	-	109.21%
DSPBRFMP - Series 154 - 12.5M	-	4,727,980	374,953,680	125,596,630	-	0.89%	67.99%	23.62%
DSPBRFMP - Series 155 - 12M	-	-	130,000,000	592,482,810	-	-	16.56%	78.11%
DSPBRFMP - Series 161 - 12M	-	14,168,610	599,202,125	305,500,000	-	1.48%	60.43%	32.01%
DSPBRFMP - Series 162 - 12M	-	-	179,867,829	82,703,900	-	-	61.38%	29.32%
DSPBRFMP - Series 163 - 12M	-	-	80,413,021	62,527,925	-	-	50.16%	40.52%
DSPBRFMP - Series 164 - 12M	-	11,803,363	204,000,000	199,500,000	-	2.80%	46.43%	47.27%
DSPBRFTP - S44 - 36M	-	-	480,000,000	53,000,000	-	-	77.02%	9.00%
DSPBRFMP - Series 192 - 36M	326,679,767	12,139,368	202,774,500	17,702,850	34.95%	1.41%	21.69%	2.06%
DSPBRFMP - Series 195 - 36M	142,824,017	169,511,388	91,248,525	173,015,025	26.90%	34.65%	17.18%	35.37%
DSPBRFMP - Series 196 - 37M	481,414,520	2,348,465,460	210,687,725	-	17.80%	93.59%	7.79%	-
DSPBRFMP - Series 204 - 37M	85,835,410	1,476,135,050	-	-	5.54%	99.12%	-	-
DSPBRFMP - Series 205 - 37M	55,677,055	1,007,965,160	-	-	5.26%	98.68%	-	-
DSPBRFMP - Series 209 - 37M	65,134,953	684,244,740	-	-	8.78%	95.53%	-	-
DSPBRFMP - Series 210 - 36M	569,185,553	-	-	-	100.64%	-	-	-
DSPBRFMP - Series 211 - 38M	262,012,218	-	-	-	99.75%	-	-	-
DSPBRFMP - Series 217 - 40M	1,336,690,098	-	118,035,120	-	107.06%	-	9.45%	-
DSPBRFMP - Series 218 - 40M	265,988,453	-	-	-	96.94%	-	-	-
DSPBRFMP - Series 219 - 40M	2,227,534,919	-	-	-	97.63%	-	-	-
DSPBRFMP - Series 220 - 40M	2,276,018,242	-	-	-	98.03%	-	-	-
DSPBRFMP - Series 221 - 40M	2,308,967,860	-	-	-	98.10%	-	-	-
DSPBRFMP - Series 222 - 3M	2,736,331,433	-	503,398,541	-	120.64%	-	22.19%	-
DSPBRFMP - Series 223 - 39M	2,822,157,890	-	-	-	97.63%	-	-	-
DSPBRFMP - Series 224 - 39M	2,722,731,065	-	247,586,500	-	107.79%	-	9.80%	-
DSPBRFMP - Series 226 - 39M	4,206,709,210	-	-		98.29%	-	-	-
DSPBRFMP - Series 227 - 39M	1,331,557,590	-	-	-	92.75%	-	-	-

Note: The aggregate value of investments purchased and sold/redeemed for the year ended March 31, 2018 includes purchase / sale of derivatives and excludes purchase/ sale of mutual fund units, except for Fund of Fund Schemes in compliance with AMFI Circular No. 135/BP/64/2015-16 dated October 29, 2015.

Amount in ₹

DSP BLACKROCK MUTUAL FUND SCHEDULES FORMING PART OF THE BALANCE SHEET AS AT MARCH 31, 2018/MATURITY DATE AND THE REVENUE ACCOUNT FOR THE YEAR/PERIOD FROM APRIL 01, 2017 / LAUNCH DATE OF THE SCHEME TO MARCH 31, 2018/MATURITY DATE

Distributable Surplus: 8.

		2017-2	018			2016-20	17	
Scheme Name	Net income as per Revenue Account (after transfer to unrealised appreciation reserve)	Add: Balance of undistributed income as at the beginning of the year/ period	Less: Distributed to unit holders & distribution Tax	Balance distributable income	Net income as per Revenue Account (after transfer to unrealised appreciation reserve)	Add: Balance of undistributed income as at the beginning of the year/ period	Less: Distributed to unit holders & distribution Tax	Balance distributable income
DSPBRFTP - S36 - 15M	3,729,551	126,893,234	-	130,622,785	39,325,766	87,567,468	-	126,893,234
DSPBRFTP - S37 - 14M	2,745,499	99,840,463	-	102,585,962		68,599,550	-	99,840,463
DSPBRFMP - Series 146 - 12M	37,126,582	512,990,716	-	550,117,298	247,269,847	549,053,383	-	796,323,230
DSPBRFMP - Series 148 - 12M	846,403	11,472,568	-	12,318,971	5,972,311	13,104,562	-	19,076,873
DSPBRFTP - S38 - 25M	9,956,341	227,665,500	7,699	237,614,142	64,577,215	201,083,420	22,799	265,637,836
DSPBRFMP - Series 149 - 12M	37,654,275	527,896,075	-	565,550,350	216,768,318	465,067,668	-	681,835,986
DSPBRFMP - Series 150 - 13M	2,863,310	196,539,639	104,000	199,298,949	65,022,073	131,517,566	-	196,539,639
DSPBRFMP - Series 151 - 12M	78,474,338	1,073,307,519	-	1,151,781,857	352,735,472	749,974,204	110	1,102,709,566
DSPBRFMP - Series 152 - 12.5M	3,327,371	300,217,726	-	303,545,097	100,815,355	199,402,371	-	300,217,726
DSPBRFMP - Series 153 - 12M	2,524,883	34,099,494	250	36,624,127	16,566,856	33,983,649	549	50,549,956
DSPBRFMP - Series 154 - 12.5M	1,878,855	119,277,795	-	121,156,650	40,334,656	78,943,139	-	119,277,795
DSPBRFMP - Series 155 - 12M	4,201,101	167,308,120	150	171,509,071	53,408,786	113,899,334	-	167,308,120
DSPBRFMP - Series 161 - 12M	6,241,745	210,865,144	8,601	217,098,288	72,324,527	138,540,617	-	210,865,144
DSPBRFMP - Series 162 - 12M	2,392,197	61,626,516	750	64,017,963	21,072,742	40,553,774	-	61,626,516
DSPBRFMP - Series 163 - 12M	1,375,961	33,564,269	3,699	34,936,531		22,081,910	-	33,564,269
DSPBRFMP - Series 164 - 12M	4,981,906	90,578,510	110	95,560,306	31,443,360	59,135,150	-	90,578,510
DSPBRFTP - S44 - 36M	25,886,914	118,567,842	1,960	144,452,796	49,207,154	69,360,688	-	118,567,842
DSPBRFMP - Series 192 - 36M	86,735,036	87,697,392	-	174,432,428		17,089,979	-	87,697,392
DSPBRFMP - Series 195 - 36M	45,378,976	45,173,808	-	90,552,784		3,422,407	-	45,173,808
DSPBRFMP - Series 196 - 37M	245,024,905	159,845,352	-	404,870,257	159,845,352	-	-	159,845,352
DSPBRFMP - Series 204 - 37M	101,140,438	6,717,722	-	107,858,160	6,717,722	-	-	6,717,722
DSPBRFMP - Series 205 - 37M	69,406,623	2,062,038	-	71,468,661	2,062,038	-	-	2,062,038
DSPBRFMP - Series 209 - 37M	47,280,493	220,946	-	47,501,439	220,946	-	-	220,946
DSPBRFMP - Series 210 - 36M	34,872,626	-	-	34,872,626	-	-	-	-
DSPBRFMP - Series 211 - 38M	15,295,441	-	-	15,295,441	-	-	-	-
DSPBRFMP - Series 217 - 40M	21,619,346	-	-	21,619,346	-	-	-	-
DSPBRFMP - Series 218 - 40M	4,329,870	-	-	4,329,870	-	-	-	-
DSPBRFMP - Series 219 - 40M	30,921,976	-	-	30,921,976	-	-	-	-
DSPBRFMP - Series 220 - 40M	21,433,133	-	-	21,433,133		-	-	-
DSPBRFMP - Series 221 - 40M	17,988,335	-	-	17,988,335		-	-	-
DSPBRFMP - Series 222 - 3M	15,168,674	-	-	15,168,674		-	-	-
DSPBRFMP - Series 223 - 39M	14,076,583	-	-	14,076,583		-	-	-
DSPBRFMP - Series 224 - 39M	9,698,999	-	-	9,698,999		-	-	-
DSPBRFMP - Series 226 - 39M	8,807,369	-	-	8,807,369	-	-	-	_
DSPBRFMP - Series 227 - 39M	1,410,949	-	-	1,410,949		-	-	_

9. Segment Information:

The schemes operate only in one segment viz. to primarily generate returns, based on scheme's investment objective.

10. Related party disclosure pursuant to Accounting Standard 18 issued by The Institute of Chartered Accountants of India is applicable for the following schemes and disclosures are made as under:

- DSP BlackRock FTP Series 36 15M (Maturity Date 27-Apr-2017)
- DSP BlackRock FTP Series 37 14M (Maturity Date 27-Apr-2017)
- DSP BlackRock FMP Series 146 12M (Maturity Date 06-Jun-2017)
- DSP BlackRock FMP Series 148 12M (Maturity Date 06-Jun-2017)
- DSP BlackRock FTP Series 38 25M
- DSP BlackRock FMP Series 149 12M (Maturity Date 19-Jun-2017)
- DSP BlackRock FMP Series 150 13M (Maturity Date 11-Apr-2017)
- DSP BlackRock FMP Series 151 12M (Maturity Date 19-Jun-2017)
- DSP BlackRock FMP Series 152 12.5M (Maturity Date 11-Apr-2017)
- DSP BlackRock FMP Series 153 12M (Maturity Date 27-Jun-2017)
- DSP BlackRock FMP Series 154 12.5M (Maturity Date 11-Apr-2017)
- DSP BlackRock FMP Series 155 12M (Maturity Date 03-Apr-2017)
- DSP BlackRock FMP Series 161 12M (Maturity Date 27-Apr-2017)
- DSP BlackRock FMP Series 162 12M (Maturity Date 27-Apr-2017)
- DSP BlackRock FMP Series 163 12M (Maturity Date 27-Apr-2017)
- DSP BlackRock FMP Series 164 12M (Maturity Date 16-May-2017)
- DSP BlackRock FTP Series 44 36M
- DSP BlackRock FMP Series 192 36M

- DSP BlackRock FMP Series 195 36M DSP BlackRock FMP - Series 195 - 36M
 DSP BlackRock FMP - Series 196 - 37M
 DSP BlackRock FMP - Series 254
- DSP BlackRock FMP Series 204 37M
- DSP BlackRock FMP Series 205 37M
- DSP BlackRock FMP Series 209 37M
- DSP BlackRock FMP Series 210 36M
 DSP BlackRock FMP Series 211 38M
 DSP BlackRock FMP Series 217 40M
- DSP BlackRock FMP Series 218 38M
- DSP BlackRock FMP Series 219 40M
 DSP BlackRock FMP Series 220 40M
- DSP BlackRock FMP Series 221 40M
- DSP BlackRock FMP Series 222 3M
 DSP BlackRock FMP Series 223 39M
 DSP BlackRock FMP Series 224 39M
 DSP BlackRock FMP Series 226 39M
 - DSP BlackRock FMP Series 227 39M

SCHEDULES FORMING PART OF THE BALANCE SHEET AS AT MARCH 31, 2017/MATURITY DATE AND THE REVENUE ACCOUNT FOR THE YEAR/PERIOD FROM APRIL 01, 2017 / LAUNCH DATE OF THE SCHEME TO MARCH 31, 2018/MATURITY DATE

The following are the related parties:

a. Sponsors:

- i. DSP HMK Holdings Private Limited
- ii. DSP Adiko Holdings Private Limited
- iii. BlackRock Inc. through its wholly owned subsidiary BlackRock Advisors Singapore Pte Ltd.

b. Related Parties by control:

- i. DSP BlackRock Investment Managers Private Limited (AMC)
- ii. DSP BlackRock Trustee Company Private Limited (Trustee Company)

c. Related Party under common control:

i. DSP BlackRock Pension Fund Managers Private Limited (Subsidiary Company of AMC)

d. Funds managed by DSP BlackRock Investment Managers Private Limited.

- i. Schemes of DSP BlackRock Mutual Funds Refer Annexure 1
- ii. Schemes of DSP BlackRock Alternative Investment Fund Category III:
 - a. DSP BlackRock India Enhanced Equity Fund
 - b. DSP BlackRock Emerging Stars Fund
 - c. DSP BlackRock AIF Pharma Fund
 - d. DSP BlackRock CORE Fund
 - e. DSP BlackRock India Enhanced Equity SATCORE Fund
 - f. DSP BlackRock High Conviction Fund

Nature of transactions: Management fee, Trustee fee, Re-imbursement of Brokerage and Other expenses:

2017-2018

			Re-	imbursement	Year/period end pay	able/(receivable)
Scheme Name	Management fee	Trustee fee	Brokerage Fee	Other expenses (including Investor Education)	АМС	Trustee
DSPBRFTP - S36 - 15M	88,128	1,150	-	616	92,534	1,050
DSPBRFTP - S37 - 14M	66,955	1,150	-	487	70,302	1,050
DSPBRFMP - Series 146 - 12M	57,952	8,050	-	(5,588)	51,818	7,350
DSPBRFMP - Series 148 - 12M	567	-	-	(8,431)	(7,916)	-
DSPBRFTP - S38 - 25M	250,666	2,300	-	1,141	1,217,488	2,100
DSPBRFMP - Series 149 - 12M	127,954	11,500	-	3,140	134,343	10,500
DSPBRFMP - Series 150 - 13M	216,410	1,150	-	976	227,230	1,050
DSPBRFMP - Series 151 - 12M	134,496	24,150	-	5,388	141,146	22,050
DSPBRFMP - Series 152 - 12.5M	290,521	2,300	-	1,486	304,691	2,100
DSPBRFMP - Series 153 - 12M	1,082	-	-	(811)	(74)	-
DSPBRFMP - Series 154 - 12.5M	128,189	1,150	-	606	134,598	1,050
DSPBRFMP - Series 155 - 12M	11,049	-	-	863	11,601	-
DSPBRFMP - Series 161 - 12M	188,116	1,150	-	1,087	197,521	1,050
DSPBRFMP - Series 162 - 12M	50,366	-	-	321	52,884	-
DSPBRFMP - Series 163 - 12M	24,680	-	-	176	25,915	-
DSPBRFMP - Series 164 - 12M	183,021	2,300	-	481	163,431	2,100
DSPBRFTP - S44 - 36M	108,221	6,990	-	672	2,856	3,240
DSPBRFMP - Series 192 - 36M	115,985	14,070	-	985	53,593	3,240
DSPBRFMP - Series 195 - 36M	299,563	14,070	-	560	2,186	3,240
DSPBRFMP - Series 196 - 37M	10,187,700	48,020	-	(2,114)	8,345,289	9,720
DSPBRFMP - Series 204 - 37M	2,372,288	28,140	-	602	676,859	6,480
DSPBRFMP - Series 205 - 37M	1,086,154	15,220	-	150	339,717	3,240
DSPBRFMP - Series 209 - 37M	658,631	14,070	-	13	268,918	3,240
DSPBRFMP - Series 210 - 36M	329,156	12,920	-	-	111,891	3,240
DSPBRFMP - Series 211 - 38M	147,723	-	-	-	50,764	-
DSPBRFMP - Series 217 - 40M	47,586	2,360	(2,116,449)	-	51,393	2,160
DSPBRFMP - Series 218 - 40M	6,507	-	(901,106)	-	7,027	-
DSPBRFMP - Series 219 - 40M	145,944	3,540	(3,056,779)	-	157,619	3,240
DSPBRFMP - Series 220 - 40M	152,837	1,180	(2,573,351)	-	165,065	1,080
DSPBRFMP - Series 221 - 40M	289,417	-	(1,959,174)	-	312,570	-
DSPBRFMP - Series 222 - 3M	83,862	-	-	-	90,571	-
DSPBRFMP - Series 223 - 39M	59,155	-	-	-	63,887	-
DSPBRFMP - Series 224 - 39M	15,251	-	-	-	16,471	-
DSPBRFMP - Series 226 - 39M	20,200	-	-	-	21,817	-
DSPBRFMP - Series 227 - 39M	11,931	-	-	-	12,886	-

2016-2017

Amount in ₹

			Re-	imbursement	Year/period end	payable/(receivable)
Scheme Name	Management fee	Trustee fee	Brokerage Fee	Other expenses (including Investor Education)	AMC	Trustee
DSPBRFMP - Series 104 - 12M	1,486,095	25,300	-	(11,759)	1,647,979	5,250
DSPBRFMP - Series 105 - 12M	1,553,003	16,100	-	225	1,098,437	3,150
DSPBRFMP - Series 107 - 12M	328,802	5,750	-	90	121,326	2,100
DSPBRFMP - Series 108 - 12M	93,462	6,900	-	111	144,707	2,100

			Re-	imbursement	Year/period end	payable/(receivable)
Scheme Name	Management fee	Trustee fee	Brokerage Fee	Other expenses (including Investor Education)	AMC	Trustee
DSPBRFMP - Series 109 - 12M	21,239	5,750	-	(3,233)	24,626	2,100
DSPBRFTP - S31 - 36M	2,773,619	10,350	-	135	1,972,457	3,150
DSPBRFMP - Series 110 - 12M	13,143	5,750	-	(4,030)	16,778	2,100
DSPBRFMP - Series 111 - 12M	12,044	13,800	-	(7,192)	7,834	6,300
DSPBRFMP - Series 113 - 12M	4,827	6,900	-	(4,393)	2,066	3,150
DSPBRFMP - Series 115 - 12M	2,256	6,900	-	(3,522)	1,280	3,150
DSPBRFTP - S32 - 24M	94,947	5,750	-	81	25,715	2,100
DSPBRFMP - Series 117 - 12M	74,594	6,900	-	133	32,909	3,150
DSPBRFMP - Series 118 - 12M	12,093	2,061	-	(3,067)	10,841	-
DSPBRFMP - Series 119 - 12M	4,926	-	-	(1,985)	4,585	-
DSPBRFMP - Series 126 - 12M	32,416	-	-	45	6,545	-
DSPBRFTP - S33 - 24M	980,307	16,100	-	291	13,068	2,100
DSPBRFMP - Series 129 - 12M	11,399	-	-	(2,008)	11,329	-
DSPBRFTP - S36 - 15M	2,085,658	13,800	-	365	241,297	-
DSPBRFMP - Series 144 - 12M	1,121,715	12,650	-	201	38,454	2,100
DSPBRFTP - S37 - 14M	1,666,622	13,800	-	289	197,451	-
DSPBRFMP - Series 146 - 12M	3,463,795	92,000	-	(12,374)	274,087	-
DSPBRFMP - Series 148 - 12M	14,678	-	-	56	3,886	-
DSPBRFTP - S38 - 25M	3,987,174	29,323	-	(11,559)	954,290	-
DSPBRFMP - Series 149 - 12M	1,498,744	78,200	-	(11,554)	176,591	-
DSPBRFMP - Series 150 - 13M	3,426,364	21,850	-	578	361,915	-
DSPBRFMP - Series 151 - 12M	20,013,263	128,800	-	3,208	1,424,556	-
DSPBRFMP - Series 152 - 12.5M	3,657,080	34,500	-	880	521,845	-
DSPBRFMP - Series 153 - 12M	714,239	3,410	-	(2,829)	16,637	-
DSPBRFMP - Series 154 - 12.5M	1,600,999	13,800	-	359	292,891	-
DSPBRFMP - Series 155 - 12M	3,152,260	19,550	-	511	535,277	-
DSPBRFMP - Series 161 - 12M	2,277,474	26,450	-	644	396,858	-
DSPBRFMP - Series 162 - 12M	587,442	8,050	-	190	104,571	-
DSPBRFMP - Series 163 - 12M	481,508	-	-	104	35,682	-
DSPBRFMP - Series 164 - 12M	562,650	13,800	-	285	114,057	-
DSPBRFTP - S44 - 36M	533,039	6,900	-	(142,842)	(1,561,534)	-
DSPBRFMP - Series 192 - 36M	10,068,230	21,850	-	580	59,456	-
DSPBRFMP - Series 195 - 36M	857,593	13,800	-	330	(1,793,959)	
DSPBRFMP - Series 196 - 37M	19,729,457	40,250	-	1,454	4,272,387	-
DSPBRFMP - Series 204 - 37M	174,354	-	-	-	160,255	-
DSPBRFMP - Series 205 - 37M	28,625	-	-	-	33,938	-
DSPBRFMP - Series 209 - 37M	2,292	-	-	-	4,061	-

Note: Management fee is paid to DSP BlackRock Investment Managers Private Limited (AMC)

Trustee fee is paid to DSP BlackRock Trustee Company Private Limited (Trustee Company)

Re-imbursement of Brokerage and Other expense is (received from) / paid to DSP BlackRock Investment Managers Private Limited (AMC) Above expenses are inclusive of service tax/GST.

Nature of transactions: subscription / redemption of units:

2017	-2018				Schemes (A	mount in ₹)			
Related party	Transaction	DSPBRFMP - Series 146 - 12M	DSPBRFMP - Series 149 - 12M	DSPBRFMP - Series 151 - 12M	DSPBRFMP - Series 155 - 12M	DSPBRFMP - Series 204 - 37M	DSPBRFMP - Series 205 - 37M	DSPBRFMP - Series 211 - 38M	DSPBRFMP - Series 218 - 40M
	Dividend Paid	-	-	-	-	-	-	-	-
DSP Adiko Holdings	Dividend Reinvest	-	-	-	-	-	-	-	-
Private Limited	Purchase	-	-	-	-	-	-	-	-
Frivate Linited	Redemption	158,684,757	263,848,000	572,968,180	128,099,000	-	-	-	-
	Year End Outstanding	-	-	-	-	-	-	-	-
	Dividend Paid	-	-	-	-	-	-	-	-
DSP BlackRock	Dividend Reinvest	-	-	-	-	-	-	-	-
Investment Managers	Purchase	-	-	-	-	-	-	50,000,000	30,000,000
Private Limited	Redemption	-	-	-	-	-	-	-	-
	Year End Outstanding	-	-	-	-	214,562,000	128,676,000	53,146,500	30,494,700
	Dividend Paid	-	-	-	-	-	-	-	-
	Dividend Reinvest	-	-	-	-	-	-	-	-
	Purchase	-	-	-	-	-	-	-	-
Filvate Liniteu	Redemption	158,684,757	263,848,000	717,193,580	128,099,000	-	-	-	-
	Year End Outstanding	-	-	-	-	-	-	-	-

SCHEDULES FORMING PART OF THE BALANCE SHEET AS AT MARCH 31, 2017/MATURITY DATE AND THE REVENUE ACCOUNT FOR THE YEAR/PERIOD FROM APRIL 01, 2017 / LAUNCH DATE OF THE SCHEME TO MARCH 31, 2018/MATURITY DATE

2017-201	8	Schemes (Amount in ₹)					
Related party Transaction		DSPBRFMP - Series 222 - 3M	DSPBRFMP - Series 224 - 39M	DSPBRFMP - Series 226 - 39M			
	Dividend Paid	-	-	-			
DSP BlackRock Investment	Dividend Reinvest	-	-	-			
Managers Private Limited	Purchase	250,000,000	50,000,000	50,000,000			
_	Redemption	-	-	-			
	Year End Outstanding	251,927,500	50,301,000	50,183,500			

2016	-2017			Sche	emes (Amount i	in ₹)		
Related party	Transaction	DSPBRFMP - Series 104 - 12M	DSPBRFMP - Series 105 - 12M	DSPBRFMP - Series 107 - 12M	DSPBRFMP - Series 108 - 12M	DSPBRFMP - Series 146 - 12M	DSPBRFMP - Series 149 - 12M	DSPBRFMP - Series 151 - 12M
	Dividend Paid	-	-	-	-	-	-	-
DSP Adiko Holdings	Dividend Reinvest	-	-	-	-	-	-	-
Private Limited	Purchase	-	-	-	-	-	-	-
Private Limited	Redemption	-	-	-	-	-	-	-
	Year End Outstanding	-	-	-	-	156,813,585	260,146,000	564,909,900
	Dividend Paid	-	-	-	-	-	-	-
DSP BlackRock	Dividend Reinvest	-	-	-	-	-	-	-
Investment Managers	Purchase	-	-	-	-	-	-	-
Private Limited	Redemption	118,510,459	177,724,957	82,974,042	118,577,190	-	-	-
	Year End Outstanding	-	-	-	-	-	-	-
	Dividend Paid	-	-	-	-	-	-	-
	Dividend Reinvest	-	-	-	-	-	-	-
DSP HMK Holdings	Purchase	-	-	-	-	-	-	-
Private Limited	Redemption	-	-	-	-	-	-	-
	Year End Outstanding	-	-	-	-	156,813,585	260,146,000	707,106,900

2016-2	2017			Schemes (A	mount in ₹)		
Related party	Transaction	DSPBRFMP - Series 155 - 12M	DSPBRFMP - Series 204 - 37M	DSPBRFMP - Series 205 - 37M	DSPBRFTP - S31 - 36M	DSPBRFTP - S33 - 24M	DSPBRFTP - S38 - 25M
	Dividend Paid	-	-	-	-	-	-
	Dividend Reinvest	-	-	-	-	-	-
DSP Adiko Holdings	Purchase	-	-	-	-	-	-
Private Limited	Redemption	-	-	-	-	-	-
	Year End Outstanding	128,013,000	-	-	-	-	-
	Dividend Paid	-	-	-	-	-	-
DSP BlackRock Investment	Dividend Reinvest	-	-	-	-	-	-
Managers Private Limited	Purchase	-	200,000,000	120,000,000	-	-	-
Ivianagers Private Limited	Redemption	-	-	-	66,181,500	64,052,000	60,702,000
	Year End Outstanding	-	201,368,000	120,690,000	-	-	-
	Dividend Paid	-	-	-	-	-	-
USP HIVIK Holdings Private	Dividend Reinvest	-	-	-	-	-	-
	Purchase	-	-	-	-	-	-
	Redemption	-	-	-	-	-	-
	Year End Outstanding	128,013,000	-	-	-	-	-

Amount in ₹

Inter-scheme trades: (In case of Coupon bearing securities, including Interest)

2017-2018	

Scheme Name	Counter party	Purchase	Sale
DSPBRFMP - Series	DSPBRCRF	100,572,136	-
192 - 36M	DSPBRLDF	236,502,064	-
DSPBRFMP - Series	DSPBRBPDF	21,252,165	-
195 - 36M	DSPBRDAF - S45		
	- 38M	1,031,162	-
	DSPBRLDF	126,005,309	-
DSPBRFMP - Series	DSPBRSTF	265,205,287	-
196 - 37M	DSPBRCRF	10,610,310	-
	DSPBRLDF	9,345,950	-
DSPBRFMP - Series	DSPBRSTF	55,788,512	-
204 - 37M	DSPBRCRF	30,202,275	-
DSPBRFMP - Series	DSPBRSTF	45,676,712	-
205 - 37M	DSPBRCRF	10,067,425	-
DSPBRFMP - Series			
209 - 37M	DSPBRSTF	60,480,674	-

2017-2018			Amount in
Scheme Name	Counter party	Purchase	Sale
DSPBRFMP - Series	DSPBRESF	51,671,984	-
210 - 36M	DSPBRSBF	60,854,735	-
	DSPBRSTF	233,556,550	-
	DSPBRCRF	99,962,671	-
	DSPBREBF	25,304,737	-
	DSPBRRSF	25,304,737	-
DSPBRFMP - Series	DSPBRESF	25,861,655	-
211 - 38M	DSPBRSBF	46,693,284	-
	DSPBRSTF	61,511,696	-
	DSPBRDAF - S49		
	- 42M	2,073,743	
	DSPBRCRF	30,407,615	-
	DSPBRLDF	7,009,463	-
	DSPBREBF	54,987,892	-
DSPBRFMP - Series	DSPBRBPDF	10,247,929	-
217 - 40M	DSPBRSTF	542,275,631	
	DSPBRCRF	467,213,385	123,779,569

2017-2018			Amount in ₹
Scheme Name	Counter party	Purchase	Sale
DSPBRFMP - Series	DSPBRBPDF	28,731,931	-
218 - 40M	DSPBRSTF	156,485,314	-
	DSPBRCRF	87,793,040	-
DSPBRFMP - Series	DSPBRBPDF	403,640,196	-
219 - 40M	DSPBRSTF	921,647,047	-
	DSPBRCRF	344,234,553	-
DSPBRFMP - Series	DSPBRBPDF	138,490,409	-
220 - 40M	DSPBRESF	53,265,542	-
	DSPBRSTF	420,965,915	-
	DSPBRCRF	700,042,690	-
DSPBRFMP - Series	DSPBRBPDF	157,605,390	-
221 - 40M	DSPBRSTF	1,024,744,370	-
	DSPBRCRF	928,316,674	-

2016-2017			Amount in ₹
Scheme Name	Counter party	Purchase	Sale
DSPBRFMP - Series			
104 - 12M	DSPBRMMF	102,034,224	-
DSPBRFMP - Series			
111 - 12M	DSPBRMMF	21,954,060	-
DSPBRFMP - Series			
113 - 12M	DSPBRMMF	29,272,080	-
DSPBRFMP - Series			
115 - 12M	DSPBRMMF	24,393,400	-
DSPBRFMP - Series			
117 - 12M	DSPBRMMF	31,711,420	-
DSPBRFMP - Series			
119 - 12M	DSPBRMMF	9,812,545	-
DSPBRFMP - Series		0 757 200	
126 - 12M	DSPBRMMF	9,757,360	-
DSPBRFMP - Series		0 757 200	
129 - 12M	DSPBRMMF DSPBRFMP - Series	9,757,360	-
DSPBRFMP - Series	151 - 12M	1,978,834	
148 - 12M	DSPBRUSTF	9,718,438	-
DSPBRFMP - Series	DSFDRUSIF	9,710,430	-
150 - 13M	DSPBRUSTF	11,731,200	
150 15101	DSPBREMP - Series	11,751,200	
	148 - 12M	-	1,978,834
	DSPBREMP - Series		1,57 6,65 1
DSPBRFMP - Series	192 - 36M	-	7,322,783
151 - 12M	DSPBRFMP - Series		
	195 - 36M	-	7,224,878
	DSPBRUSTF	-	4,761,790
DSPBRFMP - Series			
153 - 12M	DSPBRUSTF	24,300,640	-
DSPBRFMP - Series	DSPBRFTP - S37		
155 - 12M	- 14M	-	982,810
DSPBRFMP - Series			
161 - 12M	DSPBRUSTF	14,168,610	-
DSPBRFMP - Series			
164 - 12M	DSPBRUSTF	11,803,363	-
	DSPBRFMP - Series		
	151 - 12M	7,322,783	-
DSPBRFMP - Series	DSPBRSTF	-	5,462,577
192 - 36M	DSPBRDAF - S44	2 400 202	
	- 39M	2,408,293	-
	DSPBRDAF - S45	2 400 202	
	- 38M	2,408,293	-

		1	Amount in ₹
Scheme Name	Counter party	Purchase	Sale
DSPBRFMP - Series	DSPBRLF	921,970,142	276,384,67
222 - 3M	DSPBRMMF	1,814,361,291	227,013,86
DSPBRFMP - Series	DSPBRBPDF	42,433,202	
223 - 39M	DSPBRSTF	401,914,153	
	DSPBRCRF	1,345,890,250	
	DSPBREBF	266,636,644	
DSPBRFMP - Series	DSPBRBPDF	301,903,948	
224 - 39M	DSPBRSTF	809,890,459	
	DSPBRCRF	723,516,756	262,036,50
DSPBRFMP - Series	DSPBRSTF	720,370,606	
226 - 39M	DSPBRCRF	1,828,988,648	
DSPBRFMP - Series	DSPBRBPDF	131,778,810	
227 - 39M	DSPBRSTF	688,124,469	
	DSPBRCRF	75,438,175	
2016-2017			Amount ir
Scheme Name	Counter party	Purchase	Sale
	DSPBRBPDF	-	45,561,14
	DSPBRFMP - Series		10/001/1
	151 - 12M	7,224,878	
	DSPBRFMP - Series	7,22 1,07 0	
DSPBRFMP - Series	152 - 12.5M	_	18,769,92
195 - 36M	DSPBRIOF	40,297,070	10,705,52
	DSPBRMMF	48,901,050	
	DSPBRSTF		13,026,88
	DSPBRUSTF		89,011,26
DSPBREMP - Series	DSPBRFMP - Series		05,011,20
152 - 12.5M	195 - 36M	18,769,920	
DSPBRFMP - Series	155 50101	10,705,520	
154 - 12.5M	DSPBRUSTF	4,727,980	
DSPBRFTP - S33	DSPBRLF	4,727,500	2,493,69
- 24M	DSPBRUSTF	36,690,338	2,493,03
DSPBRFTP - S37	DSPBRFMP - Series	30,090,338	
- 14M	155 - 12M	982,810	
DSPBRFTP - S38	155 - 12101	902,010	
- 25M	DSPBRUSTF	780,149,420	
DSPBRFMP - Series	DSEDROSIE	760,149,420	
196 - 37M	DSPBRIOF	1,541,243,906	
190 - 3710	DSPBRBPDF	49,693,264	
DSPBRFMP - Series	DSPBRIOF		
204 - 37M		496,066,455	
204 - 3710	DSPBRSBF	520,217,685	
	DSPBRSTF	418,600,970	
	DSPBRBalF	114,411,417	
DSPBRFMP - Series	DSPBRIOF	296,623,587	
205 - 37M	DSPBRMMF	10,123,902	
	DSPBRSBF	190,736,811	
	DSPBRSTF	404,944,414	
	DSPBRBalF	9,834,342	
DSPBRFMP - Series	DSPBRIOF	197,039,108	
209 - 37M	DSPBRMIPF	65,300,080	
205 - 57 101	DSPBRSBF	146,115,941	
	DSPBRSTF	198,588,063	

Amount in ₹

Investments made by one scheme in another scheme of DSP BlackRock Mutual Fund (Inter-scheme Investments): 2017-2018

Scheme (Investor)	Scheme in which Invested	Subscription	Redemption	Market Value as on 31-Mar-18/Maturity Date
DSPBRFMP - Series 146 - 12M	DSPBRLF	-	2,284,962,218	-
DSPBRFMP - Series 148 - 12M	DSPBRLF	-	51,837,492	-
DSPBRFMP - Series 149 - 12M	DSPBRLF	-	2,337,606,276	-
DSPBRFMP - Series 150 - 13M	DSPBRLF	82,000,001	422,484,651	-

Scheme (Investor)	Scheme in which Invested	Subscription	Redemption	Market Value as on 31-Mar-18/Maturity Date
DSPBRFMP - Series 151 - 12M	DSPBRLF	-	4,861,206,435	
DSPBRFMP - Series 152 - 12.5M	DSPBRLF	360,000,000	665,178,580	-
DSPBRFMP - Series 153 - 12M	DSPBRLF	4,500,001	157,016,794	-
DSPBRFMP - Series 154 - 12.5M	DSPBRLF	151,000,000	286,061,947	-
DSPBRFMP - Series 155 - 12M	DSPBRLF	-	633,875,738	-
DSPBRFMP - Series 161 - 12M	DSPBRLF	596,999,999	933,193,768	-
DSPBRFMP - Series 162 - 12M	DSPBRLF	197,000,001	292,784,521	-
DSPBRFMP - Series 163 - 12M	DSPBRLF	89,000,000	160,071,798	-
DSPBRFMP - Series 164 - 12M	DSPBRLF	227,000,001	439,967,454	-
DSPBRFMP - Series 195 - 36M	DSPBRLF	113,500,001	138,789,920	-
DSPBRFTP - S36 - 15M	DSPBRLF	357,999,999	496,987,784	-
DSPBRFTP - S37 - 14M	DSPBRLF	255,499,999	369,778,898	-
DSPBRFTP - S38 - 25M	DSPBRLF	-	840,516,756	-
DSPBRFTP - S44 - 36M	DSPBRLF	470,000,001	575,175,119	-
DSPBRFMP - Series 196 - 37M	DSPBRLF	1,094,500,001	1,170,850,073	-
DSPBRFMP - Series 192 - 36M	DSPBRLF	144,000,001	213,457,187	-
DSPBRFMP - Series 204 - 37M	DSPBRLF	46,500,001	46,683,887	-
DSPBRFMP - Series 205 - 37M	DSPBRLF	30,500,001	30,588,172	-
DSPBRFMP - Series 210 - 36M	DSPBRLF	272,500,001	272,565,465	-
DSPBRFMP - Series 211 - 38M	DSPBRLF	179,500,000	179,717,405	-
DSPBRFMP - Series 217 - 40M	DSPBRLF	2,798,000,001	2,798,661,464	-
DSPBRFMP - Series 218 - 40M	DSPBRLF	825,500,000	825,647,885	-
DSPBRFMP - Series 219 - 40M	DSPBRLF	4,387,500,000	4,389,111,846	-
DSPBRFMP - Series 220 - 40M	DSPBRLF	1,910,000,000	1,910,677,207	-
DSPBRFMP - Series 221 - 40M	DSPBRLF	690,000,000	690,378,581	-
DSPBRFMP - Series 223 - 39M	DSPBRLF	1,254,999,999	1,255,278,838	-
DSPBRFMP - Series 224 - 39M	DSPBRLF	2,299,000,001	2,299,769,969	
DSPBRFMP - Series 209 - 37M	DSPBRLF	20,999,999	21,019,082	-
DSPBRFMP - Series 226 - 39M	DSPBRLF	2,810,000,000	2,810,973,673	-
DSPBRFMP - Series 227 - 39M	DSPBRLF	280,000,000	280,056,533	

2016-2017

Market Value as on Scheme (Investor) Scheme in which Invested Subscription Redemption 31-Mar-17/Maturity Date DSPBRLF DSPBRFMP - Series 104 - 12M 2,527,500,000 2,536,293,196 1,362,500,000 DSPBRFMP - Series 105 - 12M DSPBRLF 1.368.341.175 DSPBRFMP - Series 107 - 12M DSPBRLF 537,500,000 540,212,830 DSPBRFMP - Series 108 - 12M DSPBRLF 557,500,000 560,710,377 DSPBRFMP - Series 109 - 12M DSPBRLF 535,000,000 537,936,671 DSPBRFMP - Series 110 - 12M DSPBRLF 446,500,000 449,015,764 DSPBRFMP - Series 111 - 12M DSPBRLF 827,000,000 831,023,939 DSPBRFMP - Series 113 - 12M DSPBRFMP - Series 115 - 12M DSPBRLF 358,000,000 359,850,212 DSPBRLF 274,000,000 275,749,289 DSPBRFMP - Series 117 - 12M DSPBRLF 351,500,000 353,392,022 DSPBRFMP - Series 118 - 12M DSPBRLF 214,000,000 215,508,262 DSPBRFMP - Series 119 - 12M DSPBRLF 90,500,000 90,915,199 DSPBRFMP - Series 146 - 12M 4,528,500,000 2,295,053,918 2,258,178,139 DSPBRI F DSPBRFMP - Series 148 - 12M DSPBRLF 97,000,000 46,252,345 51,229,858 DSPBRLF 5,254,000,000 2,304,854,622 DSPBRFMP - Series 149 - 12M 2,973,108,435 DSPBRFMP - Series 150 - 13M DSPBRLF 341,499,999 3,000,000 339,778,189 DSPBRFMP - Series 151 - 12M DSPBRLF 8,365,999,999 3,595,601,499 4,793,097,212 DSPBRFMP - Series 152 - 12.5M DSPBRLF 306,000,001 2,556,650 304,155,335 DSPBRFMP - Series 153 - 12M DSPBRLF 150,096,857 377,500,001 228.763.164 DSPBRFMP - Series 154 - 12.5M DSPBRLF 135,000,001 999,999 134,617,146 DSPBRFMP - Series 155 - 12M DSPBRLF 630,499,999 633,632,205 DSPBRFMP - Series 161 - 12M DSPBRLF 331,000,001 332,529,100 DSPBRFMP - Series 162 - 12M DSPBRFMP - Series 163 - 12M DSPBRLF 94,000,000 94,716,216 DSPBRLF 69,999,999 70,434,945 DSPBRFMP - Series 164 - 12M DSPBRLF 210,300,798 209,000,000 DSPBRFMP - Series 195 - 36M DSPBRLF 21,000,000 21,239,193 DSPBRFTP - S31 - 36M DSPBRLF 1,217,000,000 1,224,244,179 DSPBRFTP - S32 - 24M DSPBRLF 244,500,000 245,029,533 722,500,000 DSPBRFTP - S33 - 24M DSPBRLF 732,626,858 1,999,999 137,105,401 DSPBRFTP - S36 - 15M DSPBRLF 138,499,999 DSPBRFTP - S37 - 14M DSPBRLF 112,500,002 112,856,121 6,190,997,533 DSPBRFTP - S38 - 25M DSPBRI F 6,487,000,000 838.091.106 DSPBRFTP - S44 - 36M DSPBRLF 101,500,000 3,000,001 100,687,303

Amount in ₹

Scheme (Investor)	Scheme in which Invested	Subscription	Redemption	Market Value as on 31-Mar-17/Maturity Date
DSPBRFMP - Series 126 - 12M	DSPBRLF	115,000,000	116,883,184	-
DSPBRFMP - Series 129 - 12M	DSPBRLF	120,500,000	123,135,228	-
DSPBRFMP - Series 196 - 37M	DSPBRLF	5,396,000,000	5,336,713,379	62,848,078
DSPBRFMP - Series 192 - 36M	DSPBRLF	70,500,000	7,000,000	64,965,692
DSPBRFMP - Series 144 - 12M	DSPBRLF	246,500,000	247,614,226	-
DSPBRFMP - Series 204 - 37M	DSPBRLF	1,790,000,000	1,790,360,783	-
DSPBRFMP - Series 205 - 37M	DSPBRLF	686,000,001	686,135,555	-

11. Summary of NAV per unit, Income and Expense ratio:

	Plan		Net A	sset Value	(NAV) pe	r unit		Expense	e Ratio#	Income	Ratio#
Scheme Name		31-Mar-1	8 / Matur	ity Date	31-Mar-1	7 / Matur	ity Date				
	Option	G	D	QD	G	D	QD	2017-2018	2016-2017	2017-2018	2016-2017
DSPBRFTP - S36 - 15M	Regular	12.9957	-	NA	12.9367	-	NA	0.38%	0.51%	0.040/	7
DSPBRFTP - S36 - 15M	Direct	13.0515	-	NA	12.9913	-	NA	0.28%	0.41%	9.31%	7.89%
DSPBRFTP - S37 - 14M	Regular	12.9723	-	NA	12.9133	-	NA	0.35%	0.52%		
DSPBRFTP - S37 - 14M	Direct	13.0262	-	NA	12.9664	-	NA	0.29%	0.42%	8.68%	7.88%
DSPBRFMP - Series 146 - 12M		13.1521	-	-	12.9971	-	-	0.06%	0.14%		
DSPBRFMP - Series 146 - 12M		13.1787	-	-	13.0233	-	-	0.06%	0.15%	8.96%	7.79%
DSPBRFMP - Series 148 - 12M		13.0576	-		12.9044	-		0.07%	0.17%		
DSPBRFMP - Series 148 - 12M		13.0892	-		12.9356	-	-	0.06%	0.13%	8.89%	7.50%
DSPBRFTP - S38 - 25M	Regular	12.9057	12.6986	NA	12.8715	12.7647	NA	0.82%	0.49%		
DSPBRFTP - S38 - 25M	Direct	13.0137	12.8065	NA	12.9774	12.8705	NA	0.52%	0.40%	21.24%	7.51%
DSPBRFMP - Series 149 - 12M		13.1708	12.0005	INA	12.9862	12.0705	INA	0.07%	0.40%		
DSPBRFMP - Series 149 - 12M		13.1708	-		13.0073	-	-	0.07%	0.10%	7.47%	7.51%
DSPBRFMP - Series 150 - 13M		12.8956	11.5812	-	12.8733	11.6610	-	1.03%	0.09%		
			11.5812	-		11.0010	-			11.67%	8.00%
DSPBRFMP - Series 150 - 13M		12.9347	-	-	12.9117	-	-	0.87%	0.42%		
DSPBRFMP - Series 151 - 12M		13.0772	-	-	12.8934	-	-	0.06%	0.53%	7.47%	8.04%
DSPBRFMP - Series 151 - 12M		13.1114	-	-	12.9270	-	-	0.05%	0.46%		
DSPBRFMP - Series 152 - 12.5M	Regular	12.8090	-	-	12.7869	-	-	1.01%	0.41%	0.020/	7 000
DSPBRFMP - Series 152 -	Direct									9.03%	7.89%
12.5M		12.8963	-	-	12.8734	-	-	0.86%	0.32%		
DSPBRFMP - Series 153 - 12M	Regular	13.0145	11.6975	-	12.8142	11.6159	-	0.08%	0.39%		
DSPBRFMP - Series 153 - 12M		13.0405		-	12.8397	-	-	0.08%	0.39%	6.77%	7.71%
DSPBRFMP - Series 154 -	Regular	15.0105			12.0337			0.00 /0	0.5570		
12.5M	ricgulai	12.7923	_	-	12.7704	-	_	1.04%	0.43%		
DSPBRFMP - Series 154 -	Direct	12.7525			12.7704			1.0-170	0.4570	12.27%	8.02%
12.5M	Direct	12.8285	_	-	12.8060	-	_	0.90%	0.34%		1
DSPBRFMP - Series 155 - 12M	Regular	12.7739	11.6039	-	12.7654	11.6961	-	0.28%	0.51%		
DSPBRFMP - Series 155 - 12M		12.8099			12.8013	11.0501		0.20%	0.42%	65.33%	7.90%
DSPBRFMP - Series 161 - 12M		12.7796	11.5898	-	12.7220	11.6371	-	0.20%	0.42 %		
DSPBRFMP - Series 161 - 12M		12.8183	11.3090	11.6140	12.7588	11.0371	11.6597	0.40%	0.36%	8.89%	7.86%
DSPBRFMP - Series 162 - 12M		12.7763	11.5896	11.0140	12.7177	11.6360	11.0397	0.41%	0.20%		
DSPBRFMP - Series 162 - 12M		12.8143	11.5650	-	12.7545	11.0300	-	0.30%	0.34%	11.41%	7.96%
DSPBRFMP - Series 163 - 12M		12.7635	11.5830	-	12.7056	11.6301	-	0.30%	0.24%		
			11.5650	11 075		11.0501	-			11.95%	8.28%
DSPBRFMP - Series 163 - 12M		12.8020	-	11.6075	12.7423	-	11.6529	0.26%	0.37%		
DSPBRFMP - Series 164 - 12M		12.7572	-	-	12.6608	-	-	0.52%	0.26%	9.48%	7.91%
DSPBRFMP - Series 164 - 12M		12.7949	11.5973	-	12.6964	11.6073	-	0.40%	0.16%		
DSPBRFTP - S44 - 36M	Regular	12.9132	12.8132	NA	12.5079	12.5079	NA	0.22%	0.38%	8.56%	9.65%
DSPBRFTP - S44 - 36M	Direct	13.0547	12.9547	NA	12.6366	12.6366	NA	0.09%	0.12%		
DSPBRFMP - Series 192 - 36M		12.1861	12.1861	12.1861	11.2600	11.2600	11.2600	0.31%	1.55%	9.62%	11.25%
DSPBRFMP - Series 192 - 36M		12.2663	12.2663	12.2663	11.3058	11.3058	11.3058	0.06%	1.22%	5102 /0	
DSPBRFMP - Series 195 - 36M		11.9774	11.9774	11.9774	11.1349	11.1349	11.1349	0.17%	0.53%	8.81%	10.48%
DSPBRFMP - Series 195 - 36M		12.0299	12.0299	12.0299	11.1776	11.1776	11.1776	0.12%	0.17%	0.0170	10.407
DSPBRFMP - Series 196 - 37M	Regular	11.6928	11.6928	11.6928	10.8281	10.8281	10.8281	0.60%	1.18%	9.76%	11.67%
DSPBRFMP - Series 196 - 37M		11.7944	-	-	10.8619	-	-	0.05%	0.76%	9.7078	11.07 /
DSPBRFMP - Series 204 - 37M	Regular	10.7231	10.7231	10.7231	10.0678	10.0678	10.0678	0.32%	0.32%	6.83%	11.04%
DSPBRFMP - Series 204 - 37M	Direct	10.7344	10.7344	-	10.0684	10.0684	-	0.22%	0.22%	0.05 %	11.047
DSPBRFMP - Series 205 - 37M	Regular	10.7020	-	10.7020	10.0570	-	10.0570	0.41%	0.41%	6.97%	23.38%
DSPBRFMP - Series 205 - 37M	Direct	10.7294	10.7294	-	10.0575	10.0575	-	0.16%	0.16%	0.97%	23.38%
DSPBRFMP - Series 209 - 37M		10.6577	10.6577	10.6577	10.0114	10.0114	10.0114	0.40%	0.45%	6 70.01	24.010
DSPBRFMP - Series 209 - 37M		10.6844	10.6844	10.6844	10.0115	10.0115	10.0115	0.15%	0.20%	6.72%	21.04%
DSPBRFMP - Series 210 - 36M		10.6247	10.6247	10.6247	NA	NA	NA	0.36%	NA	6 70.51	
DSPBRFMP - Series 210 - 36M		10.6486	10.6486	10.6486	NA	NA	NA	0.12%	NA	6.73%	N/
DSPBRFMP - Series 211 - 38M		10.6112	10.6112	10.6112	NA	NA	NA	0.38%	NA		
					1.1/3	1.1/3	INA.	0.0070	117	6.86%	NA

	Plan /		Net A	sset Value	(NAV) pe	r unit		Expense	e Ratio#	Income	Ratio#	
Scheme Name		31-Mar-1	8 / Matur	ity Date	31-Mar-1	7 / Matur	/ Maturity Date 2017-2018 2016-2017 2017-2		2017 2019 2016 2017		8 2016-2017	
	Option	G	D	QD	G	D	QD	2017-2018	2010-2017	2017-2018	2010-2017	
DSPBRFMP - Series 217 - 40M	Regular	10.1761	10.1761	10.1761	NA	NA	NA	0.30%	NA	7 7 2 0/	NIA	
DSPBRFMP - Series 217 - 40M	Direct	10.1819	10.1819	10.1819	NA	NA	NA	0.06%	NA	7.73%	NA	
DSPBRFMP - Series 218 - 40M	Regular	10.1659	10.1659	10.1659	NA	NA	NA	0.32%	NA	0.240/	NIA	
DSPBRFMP - Series 218 - 40M	Direct	10.1710	10.1710	10.1710	NA	NA	NA	0.07%	NA	8.34%	NA	
DSPBRFMP - Series 219 - 40M	Regular	10.1513	10.1513	10.1513	NA	NA	NA	0.33%	NA	9.19%	NA	
DSPBRFMP - Series 219 - 40M	Direct	10.1555	10.1555	10.1555	NA	NA	NA	0.08%	NA	9.19%	NA	
DSPBRFMP - Series 220 - 40M	Regular	10.1206	10.1206	10.1206	NA	NA	NA	0.36%	NA	11 210/	NIA	
DSPBRFMP - Series 220 - 40M	Direct	10.1233	-	-	NA	NA	NA	0.11%	NA	11.31%	NA	
DSPBRFMP - Series 221 - 40M	Regular	10.1360	10.1360	10.1360	NA	NA	NA	0.46%	NA	15 200/	NA	
DSPBRFMP - Series 221 - 40M	Direct	10.1382	10.1382	10.1382	NA	NA	NA	0.21%	NA	15.38%	NA	
DSPBRFMP - Series 222 - 3M	Regular	10.0815	10.0815	10.0815	NA	NA	NA	0.25%	NA	11.10%	NA	
DSPBRFMP - Series 222 - 3M	Direct	10.0825	10.0825	10.0825	NA	NA	NA	0.10%	NA	11.1070	NA	
DSPBRFMP - Series 223 - 39M	Regular	10.0951	10.0951	10.0951	NA	NA	NA	0.34%	NA	18.47%	NA	
DSPBRFMP - Series 223 - 39M	Direct	10.0963	10.0963	-	NA	NA	NA	0.09%	NA	18.47%	NA	
DSPBRFMP - Series 224 - 39M	Regular	10.0653	10.0653	10.0653	NA	NA	NA	0.30%	NA	15.12%	NA	
DSPBRFMP - Series 224 - 39M	Direct	10.0663	-	10.0663	NA	NA	NA	0.05%	NA	13.1270	NA	
DSPBRFMP - Series 226 - 39M	Regular	10.0425	10.0425	10.0425	NA	NA	NA	0.33%	NA	26.01%	NA	
DSPBRFMP - Series 226 - 39M	Direct	10.0428	-	10.0428	NA	NA	NA	0.08%	NA	20.0170	NA	
DSPBRFMP - Series 227 - 39M	Regular	10.0212	10.0212	10.0212	NA	NA	NA	0.41%	NA	19.62%	NA	
DSPBRFMP - Series 227 - 39M	Direct	10.0214	10.0214	-	NA	NA	NA	0.16%	NA	19.62%	NA	

G-Growth, D-Dividend, QD-Quarterly Dividend

NA: Not Applicable

This is on annualised basis,

12. Industry wise classification of investments:

Total value of investments falling under each major industry group and within each major classification, the percentage thereof in relation to the total investment within the classification as on March 31, 2018/Maturity Date.

DSP BlackRock FMI	P - Series 192 - 36M	
Portfolio as on March 31, 2018		
Industry	Market value in ₹	Percentage
DEBT INSTRUMENTS		
BONDS & NCD's (^ 82.31%)		
Listed / awaiting listing on the stock		
exchanges**		
Banks	101,330,300.00	12.67%
Construction	100,426,500.00	12.55%
Finance	507,679,795.00	63.46%
Power	90,581,940.00	11.32%
Total	800,018,535.00	100.00%
Unlisted** (^ 12.94%)		
Finance	125,741,070.00	100.00%
Total	125,741,070.00	100.00%
TOTAL VALUE OF INVESTMENT	925.759.605.00	

**Non-traded/thinly traded investments

^ Percentage of Total Market Value to net assets as at March 31, 2018 Aggregate fair value of non-traded investments as at March 31, 2018 is ₹ 925,759,605

DSP BlackRock FMF	P - Series 195 - 36M	
Portfolio as on March 31, 2018		
Industry	Market value in ₹	Percentage
DEBT INSTRUMENTS		
BONDS & NCD's (^ 74.91%)		
Listed / awaiting listing on the stock		
exchanges**		
Auto	40,233,600.00	9.76%
Banks	67,670,651.00	16.42%
Finance	236,748,460.00	57.44%
Petroleum Products	45,354,690.00	11.01%
Power	22,113,938.00	5.37%
Total	412,121,339.00	100.00%
Unlisted** (^ 16.56%)		
Finance	50,888,400.00	55.85%
Power	40,226,520.00	44.15%
Total	91,114,920.00	100.00%

DSP BlackRock FMI	P - Series 195 - 36M	
Portfolio as on March 31, 2018		
Industry	Market value in ₹	Percentage
MONEY MARKET INSTRUMENTS		
Certificate of Deposit** (^ 4.44%)		
Banks	24,413,830.00	100.00%
Total	24,413,830.00	100.00%
TOTAL VALUE OF INVESTMENT	527,650,089.00	

**Non-traded/thinly traded investments

^ Percentage of Total Market Value to net assets as at March 31, 2018 Aggregate fair value of non-traded investments as at March 31, 2018 is

₹ 527,650,089

Market value in ₹ 231,774,680.00 961,595,690.00 210,228,270.00	Percentage 12.54% 52.04%
231,774,680.00 961,595,690.00	12.54% 52.04%
961,595,690.00	52.04%
961,595,690.00	52.04%
961,595,690.00	52.04%
961,595,690.00	52.04%
961,595,690.00	52.04%
210,228,270.00	
	11.37%
211,323,210.00	11.43%
233,274,280.00	12.62%
1,848,196,130.00	100.00%
381,793,760.00	46.39%
280,014,190.00	34.03%
161,132,000.00	19.58%
822,939,950.00	100.00%
9,442,300.00	100.00%
9,442,300.00	100.00%
2,680,578,380.00	
	211,323,210.00 233,274,280.00 1,848,196,130.00 381,793,760.00 280,014,190.00 161,132,000.00 822,939,950.00 9,442,300.00 9,442,300.00

**Non-traded/thinly traded investments

^ Percentage of Total Market Value to net assets as at March 31, 2018 Aggregate fair value of non-traded investments as at March 31, 2018 is ₹ 2,680,578,380

SCHEDULES FORMING PART OF THE BALANCE SHEET AS AT MARCH 31, 2017/MATURITY DATE AND THE REVENUE ACCOUNT FOR THE YEAR/PERIOD FROM APRIL 01, 2017 / LAUNCH DATE OF THE SCHEME TO MARCH 31, 2018/MATURITY DATE

DSP BlackRock FMP - Series 204 - 37M				
Portfolio as on March 31, 2018				
Industry	Market value in ₹	Percentage		
DEBT INSTRUMENTS				
BONDS & NCD's (^ 98.01%)				
Listed / awaiting listing on the stock				
exchanges**				
Banks	366,190,730.00	23.43%		
Finance	1,074,978,780.00	68.77%		
Petroleum Products	40,252,040.00	2.58%		
Power	81,630,480.00	5.22%		
Total	1,563,052,030.00	100.00%		
TOTAL VALUE OF INVESTMENT	1,563,052,030.00			

**Non-traded/thinly traded investments

Percentage of Total Market Value to net assets as at March 31, 2018

Aggregate fair value of non-traded investments as at March 31, 2018 is ₹ 1.563.052.030

(1,505,052,050				
DSP BlackRock FMP - Series 205 - 37M				
Portfolio as on March 31, 2018				
Industry	Market value in ₹	Percentage		
DEBT INSTRUMENTS				
BONDS & NCD's (^ 97.71%)				
Listed / awaiting listing on the stock				
exchanges**				
Banks	225,610,550.00	21.16%		
Finance	738,692,920.00	69.30%		
Petroleum Products	25,157,525.00	2.36%		
Power	76,528,575.00	7.18%		
Total	1,065,989,570.00	100.00%		
TOTAL VALUE OF INVESTMENT	1.065.989.570.00			

**Non-traded/thinly traded investments

^ Percentage of Total Market Value to net assets as at March 31, 2018 Aggregate fair value of non-traded investments as at March 31, 2018 is ₹ 1.065 989 570

C 1,005,969,570				
DSP BlackRock FMP - Series 209 - 37M				
Portfolio as on March 31, 2018				
Industry	Market value in ₹	Percentage		
DEBT INSTRUMENTS		-		
BONDS & NCD's (^ 87.48%)				
Listed / awaiting listing on the stock				
exchanges**				
Banks	110,233,540.00	16.50%		
Finance	537,675,085.00	80.49%		
Petroleum Products	20,126,020.00	3.01%		
Total	668,034,645.00	100.00%		
CENTRAL GOVERNMENT SECURITIES				
(^ 10.60%)				
Government Securities	80,947,050.50	100.00%		
Total	80,947,050.50	100.00%		
TOTAL VALUE OF INVESTMENT	748 981 695 50			

**Non-traded/thinly traded investments

^ Percentage of Total Market Value to net assets as at March 31, 2018 Aggregate fair value of non-traded investments as at March 31, 2018 is ₹ 669,024,645

1000,004,040						
	DSP BlackRock FM	P - Se	ries	227	- 39	ЭM
Portfolio as on Mai	rch 31, 2018					
			-	-	-	_

Industry	Market value in ₹	Percentage
DEBT INSTRUMENTS		
BONDS & NCD's (^ 92.88%)		
Listed / awaiting listing on the stock		
exchanges**		
Banks	302,151,750.00	22.66%
Finance	1,031,204,185.00	77.34%
Total	1,333,355,935.00	100.00%
TOTAL VALUE OF INVESTMENT	1,333,355,935.00	

**Non-traded/thinly traded investments

^ Percentage of Total Market Value to net assets as at March 31, 2018 Aggregate fair value of non-traded investments as at March 31, 2018 is ₹ 1,333,355,935

DSP BlackRock FMP - Series 210 - 36M				
Portfolio as on March 31, 2018				
Industry	Market value in ₹	Percentage		
DEBT INSTRUMENTS				
BONDS & NCD's (^ 75.24%)				
Listed / awaiting listing on the stock exchanges**				
Banks	100,298,500.00	22.92%		
Finance	322,173,120.00	73.63%		
Petroleum Products	15,094,515.00	3.45%		
Total	437,566,135.00	100.00%		
Unlisted** (^ 8.57%)				
Finance	49,843,050.00	100.00%		
Total	49,843,050.00	100.00%		
CENTRAL GOVERNMENT SECURITIES (^ 13.92%)				
Government Securities	80,964,310.50	100.00%		
Total	80,964,310.50	100.00%		
TOTAL VALUE OF INVESTMENT	568,373,495.50			

**Non-traded/thinly traded investments

^ Percentage of Total Market Value to net assets as at March 31, 2018 Aggregate fair value of non-traded investments as at March 31, 2018 is ₹ 487,409,185

X 407,409,105		
DSP BlackRock FMI	P - Series 211 - 38M	
Portfolio as on March 31, 2018		
Industry	Market value in ₹	Percentage
DEBT INSTRUMENTS		
BONDS & NCD's (^ 13.59%)		
Listed / awaiting listing on the stock exchanges**		
Banks	25,311,650.00	11.53%
Finance	189,231,811.00	86.18%
Petroleum Products	5,031,505.00	2.29%
Total	219,574,966.00	100.00%
CENTRAL GOVERNMENT SECURITIES (^ 2.43%)		
Government Securities	35,644,665.00	100.00%
Total	35,644,665.00	100.00%
MONEY MARKET INSTRUMENTS		
Certificate of Deposit** (^ 8.37%)		
Banks	7,081,725.00	100.00%
Total	7,081,725.00	100.00%
TOTAL VALUE OF INVESTMENT	262,301,356.00	

**Non-traded/thinly traded investments

^ Percentage of Total Market Value to net assets as at March 31, 2018 Aggregate fair value of non-traded investments as at March 31, 2018 is ₹ 226.656.691

1220,030,031				
DSP BlackRock FMP - Series 217 - 40M				
Portfolio as on March 31, 2018				
Industry	Market value in ₹	Percentage		
DEBT INSTRUMENTS				
BONDS & NCD's (^ 96.77%)				
Listed / awaiting listing on the stock				
exchanges**				
Banks	238,573,080.00	19.51%		
Finance	714,421,870.00	58.41%		
Power	270,105,314.00	22.08%		
Total	1,223,100,264.00	100.00%		
TOTAL VALUE OF INVESTMENT	1,223,100,264.00			

**Non-traded/thinly traded investments

^ Percentage of Total Market Value to net assets as at March 31, 2018 Aggregate fair value of non-traded investments as at March 31, 2018 is ₹ 1,223,100,264

SCHEDULES FORMING PART OF THE BALANCE SHEET AS AT MARCH 31, 2017/MATURITY DATE AND THE REVENUE ACCOUNT FOR THE YEAR/PERIOD FROM APRIL 01, 2017 / LAUNCH DATE OF THE SCHEME TO MARCH 31, 2018/MATURITY DATE

DSP BlackRock FMP - Series 218 - 40M				
Portfolio as on March 31, 2018				
Industry	Market value in ₹	Percentage		
DEBT INSTRUMENTS				
BONDS & NCD's (^ 88.95%)				
Listed / awaiting listing on the stock				
exchanges**				
Banks	59,643,270.00	24.17%		
Finance	158,701,138.00	64.30%		
Power	28,458,444.00	11.53%		
Total	246,802,852.00	100.00%		
Unlisted** (^ 7.19%)				
Finance	19,937,220.00	100.00%		
Total	19,937,220.00	100.00%		
TOTAL VALUE OF INVESTMENT	266 740 072 00			

**Non-traded/thinly traded investments

^ Percentage of Total Market Value to net assets as at March 31, 2018 Aggregate fair value of non-traded investments as at March 31, 2018 is ₹ 266,740,072

DSP BlackRock FMP - Series 219 - 40M				
Portfolio as on March 31, 2018				
Industry	Market value in ₹	Percentage		
DEBT INSTRUMENTS				
BONDS & NCD's (^ 97.00%)				
Listed / awaiting listing on the stock				
exchanges**				
Banks	497,027,250.00	22.23%		
Finance	1,469,897,353.00	65.72%		
Power	269,379,832.00	12.05%		
Total	2,236,304,435.00	100.00%		
TOTAL VALUE OF INVESTMENT	2,236,304,435.00			

**Non-traded/thinly traded investments

^ Percentage of Total Market Value to net assets as at March 31, 2018 Aggregate fair value of non-traded investments as at March 31, 2018 is

₹ 2,236,304,435		
DSP BlackRock FMI	P - Series 220 - 40M	
Portfolio as on March 31, 2018		
Industry	Market value in ₹	Percentage
DEBT INSTRUMENTS		
BONDS & NCD's (^ 97.77%)		
Listed / awaiting listing on the stock		
exchanges**		
Banks	390,701,620.00	17.07%
Finance	1,602,969,054.00	70.03%
Power	295,149,050.00	12.90%
Total	2,288,819,724.00	100.00%
TOTAL VALUE OF INVESTMENT	2.288.819.724.00	

**Non-traded/thinly traded investments

^ Percentage of Total Market Value to net assets as at March 31, 2018 Aggregate fair value of non-traded investments as at March 31, 2018 is ₹ 2,288,819,724

DSP BlackRock FMP - Series 221 - 40M			
Portfolio as on March 31, 2018			
Industry	Market value in ₹	Percentage	
DEBT INSTRUMENTS			
BONDS & NCD's (^ 98.26%)			
Listed / awaiting listing on the stock			
exchanges**			
Banks	247,900,920.00	10.64%	
Finance	1,826,363,070.00	78.42%	
Power	254,829,500.00	10.94%	
Total	2,329,093,490.00	100.00%	
TOTAL VALUE OF INVESTMENT	2,329,093,490.00		

**Non-traded/thinly traded investments

^ Percentage of Total Market Value to net assets as at March 31, 2018 Aggregate fair value of non-traded investments as at March 31, 2018 is ₹ 2,329,093,490

DSP BlackRock FMP - Series 222 - 3M		
Market value in ₹	Percentage	
685,747,986.00	100.00%	
685,747,986.00	100.00%	
1,093,695,932.00	69.84%	
228,556,020.00	14.60%	
229,205,592.00	14.64%	
14,335,729.50	0.92%	
1,565,793,273.50	100.00%	
	Market value in ₹ 685,747,986.00 685,747,986.00 28,556,020.00 228,556,020.00 229,205,592.00 14,335,729.50	

**Non-traded/thinly traded investments

^ Percentage of Total Market Value to net assets as at March 31, 2018 Aggregate fair value of non-traded investments as at March 31, 2018 is

₹ 2,251,541,259.5

DSP BlackRock FMI	P - Series 223 - 39M	
Portfolio as on March 31, 2018		
Industry	Market value in ₹	Percentage
DEBT INSTRUMENTS		
BONDS & NCD's (^ 97.94%)		
Listed / awaiting listing on the stock		
exchanges**		
Banks	252,789,500.00	8.90%
Finance	2,444,171,341.00	86.04%
Power	143,609,020.00	5.06%
Total	2,840,569,861.00	100.00%
TOTAL VALUE OF INVESTMENT	2,840,569,861.00	
A REAL OF A REAL AND A		

**Non-traded/thinly traded investments

^ Percentage of Total Market Value to net assets as at March 31, 2018 Aggregate fair value of non-traded investments as at March 31, 2018 is ₹ 2, 240, 560, 961

X 2,040,009,001		
DSP BlackRock FMI	P - Series 224 - 39M	
Portfolio as on March 31, 2018		
Industry	Market value in ₹	Percentage
DEBT INSTRUMENTS		
BONDS & NCD's (^ 98.08%)		
Listed / awaiting listing on the stock		
exchanges**		
Banks	299,798,765.00	12.07%
Finance	1,966,998,530.00	79.17%
Power	217,540,890.00	8.76%
Total	2,484,338,185.00	100.00%
TOTAL VALUE OF INVESTMENT	2,484,338,185.00	

**Non-traded/thinly traded investments

^ Percentage of Total Market Value to net assets as at March 31, 2018 Aggregate fair value of non-traded investments as at March 31, 2018 is ₹ 2.484.338.185

DSP BlackRock FMP - Series 226 - 39M		
Market value in ₹	Percentage	
906,056,700.00	21.48%	
3,059,445,435.00	72.53%	
252,482,500.00	5.99%	
4,217,984,635.00	100.00%	
4,217,984,635.00		
	Market value in ₹ 906,056,700.00 3,059,445,435.00 252,482,500.00 4,217,984,635.00	

**Non-traded/thinly traded investments

^ Percentage of Total Market Value to net assets as at March 31, 2018 Aggregate fair value of non-traded investments as at March 31, 2018 is ₹ 4,217,984,635

13. Details of large holdings in the schemes (i.e. over 25% of the net assets of the schemes):

As of March 31, 2018/Maturity Date: Nil As of March 31, 2017/Maturity Date:

Scheme	Percentage of Holding	No. of Investors
DSPBRFMP - Series 148 - 12M	61.04%	2(Two)
DSPBRFMP - Series 149 - 12M	58.97%	2(Two)
DSPBRFMP - Series 164 - 12M	28.94%	1(One)
DSPBRFMP - Series 153 - 12M	33.94%	1(One)
DSPBRFMP - Series 146 - 12M	36.72%	1(One)

14. Following schemes have been rolled over (extension of maturity date) after obtaining consent of unit holders in writing and complying with the provisions laid under Regulation 33(4) of the Regulations. Original maturity date and revised maturity dates are as mentioned below: 2017-2018: Nil

2016-2017

Original Name	Revised Name	Original Maturity Date	Revised Maturity Date
DSP BlackRock FTP - Series 38 - 25M	DSP BlackRock FTP - Series 38 - 25M (Maturity Date 17-Apr-2017)	13-April-2016	17-April-2017
DSP BlackRock FMP - Series 146 - 12M (Maturity Date 07-Mar-2017)	DSP BlackRock FMP - Series 146 - 12M (Maturity Date 06-Jun-2017)	26-Februrary-2015	06-June-2017
DSP BlackRock FMP - Series 148 - 12M (Maturity Date 07-Mar-2017)	DSP BlackRock FMP - Series 148 - 12M (Maturity Date 06-Jun-2017)	03- March-2015	06-June-2017
DSP BlackRock FMP - Series 149 - 12M (Maturity Date 20-Mar-2017)	DSP BlackRock FMP - Series 149 - 12M (Maturity Date 19-Jun-2017)	09- March-2015	19-June-2017
DSP BlackRock FMP - Series 151 - 12M (Maturity Date 20-Mar-2017)	DSP BlackRock FMP - Series 151 - 12M (Maturity Date 19-Jun-2017)	18- March-2015	19-June-2017
DSP BlackRock FMP - Series 153 - 12M (Maturity Date 27-Mar-2017)	DSP BlackRock FMP - Series 153 - 12M (Maturity Date 27-Jun-2017)	23- March-2015	27-June-2017

During the year, pursuant to roll over (extension of maturity date), the unit holders were given an option to either redeem their existing holdings on maturity or rollover. Consequent to redemption from certain investors, difference between redemption proceeds and face value i.e. realised gain has been adjusted against 'Retained Surplus'.

15. Contingent liabilities:

As of March 31, 2018 / balance sheet date: Nil As of March 31, 2017 / balance sheet date: Nil

16. Prior Period Comparatives:

Prior year / period figures have been reclassified wherever necessary to confirm to current year's presentation.

For below listed schemes as these are the first Financial Statements since the date of launch, there are no comparatives for the prior year/period.

DSPBRFMP - Series 210 - 36M
DSPBRFMP - Series 211 - 38M
DSPBRFMP - Series 217 - 40M
DSPBRFMP - Series 218 - 40M
DSPBRFMP - Series 219 - 40M
DSPBRFMP - Series 220 - 40M
DSPBRFMP - Series 221 - 40M
DSPBRFMP - Series 222 - 3M
DSPBRFMP - Series 223 - 39M
DSPBRFMP - Series 224 - 39M
DSPBRFMP - Series 226 - 39M
DSPBRFMP - Series 227 - 39M

For below listed scheme, as this scheme is matured during the year, the financial is prepared only for part of the year and therefore prior period numbers are not comparable

DSPBRFMP - Series 155 - 12M	DSPBRFMP - Series 161 - 12M
DSPBRFMP - Series 152 - 12.5M	DSPBRFMP - Series 162 - 12M
DSPBRFMP - Series 150 - 13M	DSPBRFMP - Series 164 - 12M
DSPBRFMP - Series 154 - 12.5M	DSPBRFMP - Series 146 - 12M
DSPBRFTP - S38 - 25M	DSPBRFMP - Series 148 - 12M
DSPBRFMP - Series 163 - 12M	DSPBRFMP - Series 151 - 12M
DSPBRFTP - S36 - 15M	DSPBRFMP - Series 149 - 12M
DSPBRFTP - S37 - 14M	DSPBRFMP - Series 153 - 12M
DSPBRFTP – S44 - 36M	

For below listed schemes, as these schemes were launched in the previous year the financials were prepared only for part of the year and therefore prior period numbers are not comparable.

DSPBRFMP - Series 196 - 37M	
DSPBRFMP - Series 204 - 37M	
DSPBRFMP - Series 205 - 37M	
DSPBRFMP - Series 209 - 37M	

17. An annual charge of 2 basis points (0.02% p.a) of daily net assets, being part of total recurring expenses is set aside for investor Education and Awareness Initiatives (IEAI) in accordance with SEBI (Mutual Funds) Regulations, 1996 and guidelines issued thereunder. These funds set aside are used only for meeting expenses for investor Education and Awareness initiatives. Further, in accordance with AMFI best practice guidelines circular no 135/BP/56/2015-16 dated 20 April 2015, an annual charge of 1 basis point (0.01% p.a) is transferred to AMFI and the balance of the IEAI is transferred on periodic basis to a separate bank account maintained for the purpose.

	Amount	
Particulars	2017-2018	2016-2017
Opening Balance	22,091,741	2,512,602
Accretion to investor education & Awareness Fund including income earned on investment	170,392,410	120,510,381
Less: Utilisation towards investor education and awareness initiatives	30,968,508	46,527,067
Less: Amount contributed to AMFI	81,392,070	54,404,175
Closing Balance	80,123,573	22,091,741

18. Signatories to financial statements in capacity as Fund Managers:

Fund Managers	Scheme Name
	DSP BlackRock FMP - Series 104 -12M (July 2016 Maturity)
	DSP BlackRock FMP - Series 105 -12M (Maturity Date 04-Aug-2016)
	DSP BlackRock FMP - Series 107 -12M (Maturity Date 11-Aug-2016)
	DSP BlackRock FMP - Series 108 -12M (Maturity Date 18-Aug-2016)
	DSP BlackRock FMP - Series 109 -12M (Maturity Date 18-Aug-2016)
	DSP BlackRock FTP - Series 31 - 36M
	DSP BlackRock FMP - Series 110 -12M (Maturity Date 29-Aug-2016)
	DSP BlackRock FMP - Series 111 -12M (Maturity Date 29-Sep-2016)
	DSP BlackRock FMP - Series 113 -12M (Maturity Date 29-Sep-2016)
	DSP BlackRock FMP - Series 115 -12M (Maturity Date 29-Sep-2016)
	DSP BlackRock FTP - Series 32 - 24M (Maturity Date 21-Sep-2016)
	DSP BlackRock FMP - Series 117 -12M (Maturity Date 29-Sep-2016)
	DSP BlackRock FMP - Series 118 -12M (Maturity Date 29-Sep-2016)
	DSP BlackRock FMP - Series 119 -12M (Maturity Date 29-Sep-2016)
Laukik Bagwe & Pankaj Sharma	DSP BlackRock FMP - Series 126 - 12M (Maturity date 28-Nov-2016)
	DSP BlackRock FTP Series 33 - 24M (Maturity Date 1-Dec-2016)
	DSP BlackRock FMP - Series 129 - 12M (Maturity date 29-Dec-2016)
	DSP BlackRock FTP - Series 36 - 15M (Maturity Date 27-Apr-2017)
	DSP BlackRock FMP - Series 144 - 12M (Maturity date 20-Feb-2017)
	DSP BlackRock FTP - Series 37 - 14M (Maturity Date 27-Apr-2017)
	DSP BlackRock FMP - Series 146 - 12M (Maturity Date 06-Jun-2017)
	DSP BlackRock FMP - Series 148 - 12M (Maturity Date 06-Jun-2017)
	DSP BlackRock FTP - Series 38 - 25M
	DSP BlackRock FMP - Series 149 - 12M (Maturity Date 19-Jun-2017)
	DSP BlackRock FMP - Series 150 - 13M (Maturity Date 11-Apr-2017)
	DSP BlackRock FMP - Series 151 - 12M (Maturity Date 19-Jun-2017)
	DSP BlackRock FMP - Series 152 - 12.5M (Maturity Date 11-Apr-2017)
	DSP BlackRock FMP - Series 153 - 12M (Maturity Date 27-Jun-2017)
	DSP BlackRock FMP - Series 154 - 12.5M (Maturity Date 11-Apr-2017)
	DSP BlackRock FMP - Series 155 - 12M (Maturity Date 03-Apr-2017)
	DSP BlackRock FMP - Series 161 - 12M (Maturity date 27 April 2017)

SCHEDULES FORMING PART OF THE BALANCE SHEET AS AT MARCH 31, 2018/MATURITY DATE AND THE REVENUE ACCOUNT FOR THE YEAR/PERIOD FROM APRIL 01, 2017 / LAUNCH DATE OF THE SCHEME TO MARCH 31, 2018/MATURITY DATE

Fund Managers	Scheme Name
	DSP BlackRock FMP - Series 162 - 12M (Maturity date 27 April 2017)
	DSP BlackRock FMP - Series 163 - 12M (Maturity date 27 April 2017)
	DSP BlackRock FMP - Series 164 - 12M (Maturity Date 16-May-2017)
	DSP BlackRock FTP - Series 44 - 36M
	DSP BlackRock FMP - Series 192 - 36M
	DSP BlackRock FMP - Series 195 - 36M
	DSP BlackRock FMP - Series 196 - 37M
	DSP BlackRock FMP - Series 204 - 37M
	DSP BlackRock FMP - Series 205 - 37M
	DSP BlackRock FMP - Series 209 - 37M
Laukik Bagwe & Pankaj Sharma	DSP BlackRock FMP - Series 210 - 36M
	DSP BlackRock FMP - Series 211 - 38M
	DSP BlackRock FMP - Series 217 - 40M
	DSP BlackRock FMP - Series 218 - 40M
	DSP BlackRock FMP - Series 219 - 40M
	DSP BlackRock FMP - Series 220 - 40M
	DSP BlackRock FMP - Series 221 - 40M
	DSP BlackRock FMP - Series 222 - 3M
	DSP BlackRock FMP - Series 223 - 39M
	DSP BlackRock FMP - Series 224 - 39M
	DSP BlackRock FMP - Series 226 - 39M
	DSP BlackRock FMP - Series 227 - 39M

For S. R. BATLIBOI & CO. LLP Chartered Accountants ICAI Firm Registration No.: 301003E/E300005

Sd/per **Viren H. Mehta** Partner Membership No.: 048749 For and on behalf of Board of DSP BlackRock Trustee Company Private Limited

S. S. N. Moorthy

Sd/-

Director

Sd/-

Hemendra Kothari Chairman

Managers Private Limited

For and on behalf of Board of DSP BlackRock Investment

Sd/-Kalpen Parekh President

Sd/-Laukik Bagwe Fund Manager

Place: Mumbai Date: 25th June, 2018 Sd/-Dhananjay Mungale Director

Sd/-Pankaj Sharma Fund Manager

Place: Mumbai Date: 26th June, 2018 Place: Mumbai Date: 26th June, 2018

Sd/-

Shitin D. Desai

Chairman

		DSP BlackRoc 36 - 15M (Ma 27-Apr (DSPBRFTP -	aturity Date -2017)	DSP BlackRock FTP - Series 37 - 14M (Maturity Date 27-Apr-2017) (DSPBRFTP - S37 - 14M)		DSP BlackRock FMP - Series 146 - 12M (Maturity Date 06-Jun-2017) (DSPBRFMP - Series 146 - 12M)	
		Period ended 27.04.17	Year ended 31.03.17	Period ended 27.04.17	Year ended 31.03.17	Period ended 06.06.17	Year ended 31.03.17
		₹	₹	₹	₹	₹	₹
A. Cashflow from Operating Activity							
Net income as per Revenue Account		2,576,242	40,373,813	2,033,630	31,853,650	26,948,443	250,498,624
Add / (Less): Unrealised Appreciation reversed / (provided)		1,153,309	(1,048,047)	711,869	(612,737)	10,178,139	(3,228,777)
Add / (Less): Unrealised loss provided / (written back)		-	(294,467)	-	(265,041)	-	(4,957,158)
Operating Profit Before Working Capital Changes		3,729,551	39,031,299	2,745,499	30,975,872	37,126,582	242,312,689
Adjustments for:-							
(Increase)/Decrease in Other Current Assets		51,999,046	(24,940,239)	39,751,515	(19,479,729)	(406,221)	69,952,520
(Increase)/Decrease in Investments		506,510,012	(14,421,743)	402,609,522	(12,214,520)	2,248,000,000	922,476,850
Increase/(Decrease) in Current Liabilities & Provisions		(155,966)	85,303	(129,925)	63,981	(555,231)	475,580
Net Cash Generated From / (used in) Operating Activities	(A)	562,082,643	(245,380)	444,976,611	(654,396)	2,284,165,130	1,235,217,639
B. Cashflow from Financing Activities							
Increase/(Decrease) in Unit Corpus		-	-	-	-	-	(956,925,179)
Increase/(Decrease) in Premium on redemption		-	-	-	-	-	(283,332,514)
Outstanding (Receivable)/Payables for Unit Corpus		-	-	-	-	-	-
Dividend Paid during the year/period (including dividend tax paid)		-	-	-	-	-	-
Net Cash Used in Financing Activities	(B)	-	-	-	-	-	(1,240,257,693)
Net Increase/(Decrease) in Cash & Cash Equivalents	(A+B)	562,082,643	(245,380)	444,976,611	(654,396)	2,284,165,130	(5,040,054)
Cash and Cash Equivalents as at the beginning of the year / period		637,125	882,505	570,242	1,224,638	1,305,528	6,345,582
Cash and Cash Equivalents as at the close of the year / period		562,719,768	637,125	445,546,853	570,242	2,285,470,658	1,305,528
Net Increase/(Decrease) in Cash & Cash Equivalents		562,082,643	(245,380)	444,976,611	(654,396)	2,284,165,130	(5,040,054)
Components of cash and cash equivalents (Refer Note 2.8 to Schedule 7)							
With Banks - in current account Collateralised lending (reverse repurchase		213,776	337,273	221,277	270,390	668,151	306,021
transactions) (Reverse Repo) / Collateralised							
Borrowing and Lending Obligations (CBLO)		562,505,992	299,852	445,325,576	299,852	2,284,802,507	999,507
		562,719,768	637,125	445,546,853	570,242	2,285,470,658	1,305,528

Note: The above cashflow statement has been prepared under the indirect method set out in Accounting Standard 3 - CashFlow Statement, issued by the Institute of Chartered Accountants of India.

As per our attached report of even date.

Mumbai, 26 June, 2018

For S. R. Batliboi & Co. LLP Chartered Accountants ICAI Firm Registration No.: 301003E/E300005	For and on behalf Company Private I	of Board of DSP BlackRock Trustee .imited	e For and on behalf of Board of DSP BlackRock Investment Managers Private Limited				
Sd/- per Viren H. Mehta Partner Membership No.: 048749	Sd/- Shitin D. Desai Chairman	Sd/- S. S. N. Moorthy Director	Sd/- Hemendra Kothari Chairman	Sd/- Dhananjay Mungale Director	Sd/- Laukik Bagwe Fund Manager		
			Sd/- Kalpen Parekh President	Sd/- Pankaj Sharma Fund Manager			

Mumbai, 26 June, 2018

Mumbai, 25 June, 2018

		DSP BlackRock FMP - Series 148 - 12M (Maturity Date 06-Jun-2017) (DSPBRFMP - Series 148 - 12M)				DSP BlackRock FMP - Series 150 - 13M (Maturity Date 11-Apr-2017) (DSPBRFMP - Series 150 - 13M)	
		Period ended 06.06.17	Year ended 31.03.17	Period ended 19.06.17	Year ended 31.03.17	Period ended 11.04.17	Year ended 31.03.17
		₹	₹	₹	₹	₹	₹
A. Cashflow from Operating Activity							
Net income as per Revenue Account		616,545	5,992,588	32,799,652	215,185,347	1,552,171	65,196,284
Add / (Less): Unrealised Appreciation reversed / (provided)		229,858	(20,277)	4,854,623	1,582,971	1,311,139	(174,211)
Add / (Less): Unrealised loss provided / (written back)		-	(252,958)	-	(9,810,782)	-	(1,988,354)
Operating Profit Before Working Capital Changes		846,403	5,719,353	37,654,275	206,957,536	2,863,310	63,033,719
Adjustments for:-							
(Increase)/Decrease in Other Current Assets		(17,525)	1,029,581	(396,316)	52,489,820	69,683,001	(27,801,105)
(Increase)/Decrease in Investments		51,000,000	26,154,815	2,299,999,999	408,309,509	816,566,451	(37,399,281)
Increase/(Decrease) in Current Liabilities & Provisions		(33,432)	(24,375)	(145,309)	179,781	(168,626)	66,679
Net Cash Generated From / (used in) Operating Activities	(A)	51,795,446	32,879,374	2,337,112,649	667,936,646	888,944,136	(2,099,988)
B. Cashflow from Financing Activities							
Increase/(Decrease) in Unit Corpus		-	(26,655,000)	-	(519,892,048)	-	-
Increase/(Decrease) in Premium on redemption		-	(7,604,305)	-	(153,939,911)	-	-
Outstanding (Receivable)/Payables for Unit Corpus		-	-	-	-	-	-
Dividend Paid during the year/period (including dividend tax paid)		-	-	-	-	-	
Net Cash Used in Financing Activities	(B)	-	(34,259,305)	-	(673,831,959)	-	-
Net Increase/(Decrease) in Cash & Cash Equivalents	(A+B)	51,795,446	(1,379,931)	2,337,112,649	(5,895,313)	888,944,136	(2,099,988)
Cash and Cash Equivalents as at the beginning of the year / period		760,732	2,140,663	990,309	6,885,622	968,527	3,068,515
Cash and Cash Equivalents as at the close of the year / period		52,556,178	760,732	2,338,102,958	990,309	889,912,663	968,527
Net Increase/(Decrease) in Cash & Cash Equivalents		51,795,446	(1,379,931)	2,337,112,649	(5,895,313)	888,944,136	(2,099,988)
Components of cash and cash equivalents (Refer Note 2.8 to Schedule 7)							
With Banks - in current account		265,275	260,978	599,373	390,605	456,194	268,872
Collateralised lending (reverse repurchase transactions) (Reverse Repo) / Collateralised							
Borrowing and Lending Obligations (CBLO)		52,290,903	499,754	2,337,503,585	599,704	889,456,469	699,655
		52,556,178	760,732	2,338,102,958	990,309	889,912,663	968,527

Note: The above cashflow statement has been prepared under the indirect method set out in Accounting Standard 3 - CashFlow Statement, issued by the Institute of Chartered Accountants of India.

As per our attached report of even date.

For S. R. Batliboi & Co. LLP Chartered Accountants ICAI Firm Registration No.: 301003E/E300005	For and on behalf of Company Private Lim	Board of DSP BlackRock Trustee ited	ckRock Trustee For and on behalf of Board of DSP BlackRock Investment Managers Private Limited				
Sd/- per Viren H. Mehta Partner Membership No.: 048749	Sd/- Shitin D. Desai Chairman	Sd/- S. S. N. Moorthy Director	Sd/- Hemendra Kothari Chairman	Sd/- Dhananjay Mungale Director	Sd/- Laukik Bagwe Fund Manager		
			Sd/-	Sd/-			
			Kalpen Parekh President	Pankaj Sharma Fund Manager			
Mumbai, 26 June, 2018	Mumbai, 26 June, 2018		Mumbai, 25 June, 2018				

•----

		DSP BlackRock - 25 (DSPBRFTP -	Μ	DSP BlackRock FMP - Series 151 - 12M (Maturity Date 19-Jun-2017) (DSPBRFMP - Series 151 - 12M)		DSP BlackRock FMP - Series 152 - 12.5M (Maturity Date 11-Apr-2017) (DSPBRFMP - Series 152 - 12.5M)	
		Period ended 17.04.17	Year ended 31.03.17	Period ended 19.06.17	Year ended 31.03.17	Period ended 11.04.17	Year ended 31.03.17
		₹	₹	₹	₹	₹	₹
A. Cashflow from Operating Activity							
Net income as per Revenue Account		2,832,173	71,199,247	68,377,125	351,020,750	2,396,476	101,355,258
Add / (Less): Unrealised Appreciation reversed / (provided)		7,124,168	(6,622,032)	10,097,213	1,714,722	930,895	(539,903)
Add / (Less): Unrealised loss provided / (written back)		-	(148,680)	-	(3,406,705)	-	(3,135,030)
Operating Profit Before Working Capital Changes		9,956,341	64,428,535	78,474,338	349,328,767	3,327,371	97,680,325
Adjustments for:-							
(Increase)/Decrease in Other Current Assets		13,140,926	(10,364,531)	(823,956)	175,823,463	137,649,316	(61,108,930)
(Increase)/Decrease in Investments		1,017,099,099	159,457,411	4,782,999,999	(392,932,549)	1,213,384,201	(38,380,883)
Increase/(Decrease) in Current Liabilities & Provisions		175,967	1,055,103	(1,542,988)	575,459	(272,272)	327,641
Net Cash Generated From / (used in) Operating Activities	(A)	1,040,372,333	214,576,518	4,859,107,393	132,795,140	1,354,088,616	(1,481,847)
B. Cashflow from Financing Activities							
Increase/(Decrease) in Unit Corpus		-	(181,974,302)	-	(102,224,442)	-	-
Increase/(Decrease) in Premium on redemption		-	(37,972,336)	-	(29,402,047)	-	-
Outstanding (Receivable)/Payables for Unit Corpus		-	-	-	-	-	-
Dividend Paid during the year/period (including			()		(
dividend tax paid)	(-)	-	(22,799)	-	(110)	-	-
Net Cash Used in Financing Activities	(B)	-	(219,969,437)	-	(131,626,599)	-	-
Net Increase/(Decrease) in Cash & Cash Equivalents	(A+B)	1,040,372,333	(5,392,919)	4,859,107,393	1,168,541	1,354,088,616	(1,481,847)
Cash and Cash Equivalents as at the beginning of the year / period		1,010,019	6,402,938	2,700,057	1,531,516	592,315	2,074,162
Cash and Cash Equivalents as at the close of the year / period		1,041,382,352	1,010,019	4,861,807,450	2,700,057	1,354,680,931	592,315
Net Increase/(Decrease) in Cash & Cash Equivalents		1,040,372,333	(5,392,919)	4,859,107,393	1,168,541	1,354,088,616	(1,481,847)
Components of cash and cash equivalents (Refer Note 2.8 to Schedule 7)							
With Banks - in current account		353,480	310,364	1,031,784	401,191	398,898	292,463
Collateralised lending (reverse repurchase transactions) (Reverse Repo) / Collateralised							
Borrowing and Lending Obligations (CBLO)		1,041,028,872	699,655	4,860,775,666	2,298,866	1,354,282,033	299,852
		1,041,382,352	1,010,019	4,861,807,450	2,700,057	1,354,680,931	592,315

Note: The above cashflow statement has been prepared under the indirect method set out in Accounting Standard 3 - CashFlow Statement, issued by the Institute of Chartered Accountants of India.

For S. R. Batliboi & Co. LLP Chartered Accountants ICAI Firm Registration No.: 301003E/E300005	For and on behalf Company Private L	of Board of DSP BlackRock Trustee imited	tee For and on behalf of Board of DSP BlackRock Investment Managers Private Limited				
Sd/- per Viren H. Mehta Partner Membership No.: 048749	Sd/- Shitin D. Desai Chairman	Sd/- S. S. N. Moorthy Director	Sd/- Hemendra Kothari Chairman	Sd/- Dhananjay Mungale Director	Sd/- Laukik Bagwe Fund Manager		
			Sd/- Kalpen Parekh President	Sd/- Pankaj Sharma Fund Manager			

		DSP BlackRock 153 - 12M (M 27-Jun (DSPBRFMP - Se	aturity Date -2017) ries 153 - 12M)	DSP BlackRock FMP - Series 154 - 12.5M (Maturity Date 11-Apr-2017) (DSPBRFMP - Series 154 - 12.5M)		DSP BlackRock FMP - Series 155 - 12M (Maturity Date 03-Apr-2017) (DSPBRFMP - Series 155 - 12M)	
		Period ended 27.06.17	Year ended 31.03.17	Period ended 11.04.17	Year ended 31.03.17	Period ended 03.04.17	Year ended 31.03.17
		₹	₹	₹	₹	₹	₹
A. Cashflow from Operating Activity							
Net income as per Revenue Account		2,428,027	16,118,567	958,808	40,809,572	527,444	55,935,143
Add / (Less): Unrealised Appreciation reversed / (provided)		96,856	448,289	920,047	(474,916)	3,673,657	(2,526,357)
Add / (Less): Unrealised loss provided / (written back)		-	(444,788)	-	(645,250)	-	(667,935)
Operating Profit Before Working Capital Changes		2,524,883	16,122,068	1,878,855	39,689,406	4,201,101	52,740,851
Adjustments for:-							
(Increase)/Decrease in Other Current Assets		(27,115)	4,416,912	55,615,097	(25,186,429)	20,679,258	(754,882)
(Increase)/Decrease in Investments		150,000,001	57,654,879	493,759,478	(14,943,990)	759,966,479	(53,963,457)
Increase/(Decrease) in Current Liabilities & Provi- sions		(45,547)	(38,851)	(183,943)	173,014	(532,832)	194,508
Net Cash Generated From / (used in) Operat- ing Activities	(A)	152,452,222	78,155,008	551,069,487	(267,999)	784,314,006	(1,782,980)
B. Cashflow from Financing Activities							
Increase/(Decrease) in Unit Corpus		-	(58,256,392)	-	-		-
Increase/(Decrease) in Premium on redemption		-	(16,450,462)	-	-	-	-
Outstanding (Receivable)/Payables for Unit Corpus		-	-	-	-	-	-
Dividend Paid during the year/period (including							
dividend tax paid)		-	(397)	-	-	-	-
Net Cash Used in Financing Activities	(B)	-	(74,707,251)	-	-	-	-
Net Increase/(Decrease) in Cash & Cash Equivalents	(A+B)	152,452,222	3,447,757	551,069,487	(267,999)	784,314,006	(1,782,980)
Cash and Cash Equivalents as at the beginning of the year / period		5,293,832	1,846,075	879,514	1,147,513	931,979	2,714,959
Cash and Cash Equivalents as at the close of the year / period		157,746,054	5,293,832	551,949,001	879,514	785,245,985	931,979
Net Increase/(Decrease) in Cash & Cash Equivalents		152,452,222	3,447,757	551,069,487	(267,999)	784,314,006	(1,782,980)
Components of cash and cash equivalents (Refer Note 2.8 to Schedule 7)							
With Banks - in current account		272,932	296,297	237,426	279,810	591,055	332,275
Collateralised lending (reverse repurchase transac- tions) (Reverse Repo) / Collateralised Borrowing				-			,
and Lending Obligations (CBLO)		157,473,122	4,997,535	551,711,575	599,704	784,654,930	599,704
		157,746,054	5,293,832	551,949,001	879,514	785,245,985	931,979

Note: The above cashflow statement has been prepared under the indirect method set out in Accounting Standard 3 - CashFlow Statement, issued by the Institute of Chartered Accountants of India.

For S. R. Batliboi & Co. LLP For and on behalf of Board of DSP BlackRock Trustee For and on behalf of Board of DSP BlackRock Trustee Chartered Accountants Company Private Limited Investment Managers Private Limited ICAL Firm Registration No.: 301003E/E300005 For and on behalf of Board of DSP BlackRock Trustee						
Sd/- per Viren H. Mehta Partner Membership No.: 048749	Sd/- Shitin D. Desai Chairman	Sd/- S. S. N. Moorthy Director	Sd/- Hemendra Kothari Chairman	Sd/- Dhananjay Mungale Director	Sd/- Laukik Bagwe Fund Manager	
			Sd/- Kalpen Parekh President	Sd/- Pankaj Sharma Fund Manager		
Mumbai, 26 June, 2018	Mumbai, 26 June, 2018		Mumbai, 25 June, 2018			

		DSP BlackRock 161 - 12M (M 27 Apri (DSPBRFMP - Se	aturity Date 2017)	DSP BlackRock FMP - Series 162 - 12M (Maturity Date 27 April 2017) (DSPBRFMP - Series 162 - 12M)		DSP BlackRock FMP - Series 163 - 12M (Maturity Date 27 April 2017) (DSPBRFMP - Series 163 - 12M)	
		Period ended 27.04.17	Year ended 31.03.17	Period ended 27.04.17	Year ended 31.03.17	Period ended 27.04.17	Year ended 31.03.17
		₹	₹	₹	₹	₹	₹
A. Cashflow from Operating Activity							
Net income as per Revenue Account		4,540,263	73,712,422	1,353,621	21,764,412	738,773	11,715,272
Add / (Less): Unrealised Appreciation reversed / (provided)		1,701,482	(1,387,895)	1,038,576	(691,670)	637,188	(232,913)
Add / (Less): Unrealised loss provided / (written back)		-	(2,031,515)	-	(542,128)	-	
Operating Profit Before Working Capital Changes		6,241,745	70,293,012	2,392,197	20,530,614	1,375,961	11,482,359
Adjustments for:-							
(Increase)/Decrease in Other Current Assets		78,739,509	(29,313,101)	23,707,823	(9,495,787)	10,900,684	(2,759,668)
(Increase)/Decrease in Investments		907,709,151	(42,044,062)	266,925,496	(11,287,541)	147,885,195	(9,462,862)
Increase/(Decrease) in Current Liabilities & Provisions		(207,892)	142,645	(49,072)	10,525	(5,883)	(15,153)
Net Cash Generated From / (used in) Operating Activities	(A)	992,482,513	(921,506)	292,976,444	(242,189)	160,155,957	(755,324)
B. Cashflow from Financing Activities							
Increase/(Decrease) in Unit Corpus		-	-	-	-	-	-
Increase/(Decrease) in Premium on redemption		-	-	-	-	-	-
Outstanding (Receivable)/Payables for Unit Corpus		-	-	-	-	-	-
Dividend Paid during the year/period (including dividend tax paid)		-	-	-	-	-	-
Net Cash Used in Financing Activities	(B)	-	-	-	-	-	
Net Increase/(Decrease) in Cash & Cash Equivalents	(A+B)	992,482,513	(921,506)	292,976,444	(242,189)	160,155,957	(755,324)
Cash and Cash Equivalents as at the beginning of the year / period		1,228,048	2,149,554	750,695	992,884	536,524	1,291,848
Cash and Cash Equivalents as at the close of the year / period		993,710,561	1,228,048	293,727,139	750,695	160,692,481	536,524
Net Increase/(Decrease) in Cash & Cash Equivalents		992,482,513	(921,506)	292,976,444	(242,189)	160,155,957	(755,324)
Components of cash and cash equivalents (Refer Note 2.8 to Schedule 7)							
With Banks - in current account		276,137	328,492	276,021	350,892	219,212	336,623
Collateralised lending (reverse repurchase							
transactions) (Reverse Repo) / Collateralised Borrowing and Lending Obligations (CBLO)		993,434,424	899,556	293,451,118	399,803	160,473,269	199,901
		993,710,561	1,228,048	293,727,139	750,695	160,692,481	536,524

Note: The above cashflow statement has been prepared under the indirect method set out in Accounting Standard 3 - CashFlow Statement, issued by the Institute of Chartered Accountants of India.

For S. R. Batliboi & Co. LLP Chartered Accountants ICAI Firm Registration No.: 301003E/E300005	For and on behalf Company Private L	of Board of DSP BlackRock Trustee imited	For and on behalf of Board of DSP BlackRock Investment Managers Private Limited				
Sd/- per Viren H. Mehta Partner Membership No.: 048749	Sd/- Shitin D. Desai Chairman	Sd/- S. S. N. Moorthy Director	Sd/- Hemendra Kothari Chairman	Sd/- Dhananjay Mungale Director	Sd/- Laukik Bagwe Fund Manager		
· · · · · · · · · · · · · · · · · · ·			Sd/- Kalpen Parekh President	Sd/- Pankaj Sharma Fund Manager			
Mumbai, 26 June, 2018	Mumbai, 26 June, 20	Mumbai, 26 June, 2018		Mumbai, 25 June, 2018			

		DSP BlackRock 164 - 12M (Mat May-2 (DSPBRFMP - Se	curity Date 16- 2017)	DSP BlackRock FTP - Series 44 - 36M (DSPBRFTP - S44 - 36M)		DSP BlackRock FMP - Series 192 - 36M (DSPBRFMP - Series 192 - 36M)	
		Period ended 16.05.17	Year ended 31.03.17	Period ended 28.09.17	Year ended 31.03.17	Year ended 31.03.18	Year ended 31.03.17
A. Cashflow from Operating Activity		₹	₹	₹	₹	₹	₹
Net income as per Revenue Account		3,347,277	32,688,320	19,993,965	49,344,654	74,190,147	81,473,234
Add / (Less): Unrealised Appreciation reversed / (provided)		1,634,629	(1,244,960)	5,892,949	(137,500)		(10,865,821)
Add / (Less): Unrealised loss provided / (written back)		-	(678,676)	-	-	2,246,588	-
Operating Profit Before Working Capital Changes		4,981,906	30,764,684	25,886,914	49,207,154	88,981,624	70,607,413
Adjustments for:-							
(Increase)/Decrease in Other Current Assets (Increase)/Decrease in Investments		22,443,195 412,719,465	(5,571,825) (26,032,854)	25,242,550 578,904,099	(1,312,668) (49,273,657)		(10,710,834) (58,375,163)
Increase/(Decrease) in Current Liabilities & Provi- sions		76,058	(9,393)	(9,070)	(167,570)	169,393	(474,389)
Net Cash Generated From / (used in) Operat- ing Activities	(A)	440,220,624	(849,388)	630,024,493	(1,546,741)	,	1,047,027
B. Cashflow from Financing Activities							
Increase/(Decrease) in Unit Corpus		-	-	-	-	-	-
Increase/(Decrease) in Premium on redemption		-	-	-	-	-	-
Outstanding (Receivable)/Payables for Unit Corpus Dividend Paid during the year/period (including dividend tax paid)		-	-	-	-	-	-
Net Cash Used in Financing Activities	(B)	-	-	-	-	-	-
Net Increase/(Decrease) in Cash & Cash Equivalents	(A+B)	440,220,624	(849,388)	630,024,493	(1,546,741)	10,518,062	1,047,027
Cash and Cash Equivalents as at the beginning of the year / period		853,640	1,703,028	3,015,874	4,562,615	1,534,618	487,591
Cash and Cash Equivalents as at the close of the year / period		441,074,264	853,640	633,040,367	3,015,874	12,052,680	1,534,618
Net Increase/(Decrease) in Cash & Cash Equivalents		440,220,624	(849,388)	630,024,493	(1,546,741)		1,047,027
Components of cash and cash equivalents (Refer Note 2.8 to Schedule 7)							
With Banks - in current account		249,748	353,886	440,890	317,205	366,128	335,209
Collateralised lending (reverse repurchase transac-							
tions) (Reverse Repo) / Collateralised Borrowing and Lending Obligations (CBLO)		440,824,516	499,754	632,599,477	2,698,669		1,199,409
		441,074,264	853,640	633,040,367	3,015,874	12,052,680	1,534,618

Note: The above cashflow statement has been prepared under the indirect method set out in Accounting Standard 3 - Cash Flow Statement, issued by the Institute of Chartered Accountants of India.

As per our attached report of even date.

For S. R. Batliboi & Co. LLP Chartered Accountants ICAI Firm Registration No.: 301003E/E300005	For and on behalf Company Private L	of Board of DSP BlackRock Trustee imited	For and on behalf of Board of DSP BlackRock Investment Managers Private Limited				
Sd/- per Viren H. Mehta Partner Membership No.: 048749	Sd/- Shitin D. Desai Chairman	Sd/- S. S. N. Moorthy Director	Sd/- Hemendra Kothari Chairman	Sd/- Dhananjay Mungale Director	Sd/- Laukik Bagwe Fund Manager		
·			Sd/- Kalpen Parekh President	Sd/- Pankaj Sharma Fund Manager			
Mumbai, 26 June, 2018	Mumbai, 26 June, 20	Mumbai, 26 June, 2018		Mumbai, 25 June, 2018			

.

		DSP BlackRock 195 - (DSPBRFMP - Se	36M	196 -	k FMP - Series 37M eries 196 - 37M)	204 -	k FMP - Series 37M eries 204 - 37M)
		Year ended 31.03.18	Year ended 31.03.17	Year ended 31.03.18	Period ended 31.03.17	Year ended 31.03.18	Period ended 31.03.17
		₹	₹	₹	₹	₹	₹
A. Cashflow from Operating Activity							
Net income as per Revenue Account		38,734,234	45,740,146	210,669,716	200,163,099	98,784,853	10,154,877
Add / (Less): Unrealised Appreciation reversed / (provided)		6,644,742	(3,988,745)	34,355,189	(40,317,747)	2,355,585	(3,437,155)
Add / (Less): Unrealised loss provided / (written back)		-	-	-	-	-	-
Operating Profit Before Working Capital Changes		45,378,976	41,751,401	245,024,905	159,845,352	101,140,438	6,717,722
Adjustments for:-							
(Increase)/Decrease in Other Current Assets		(7,976,432)	(19,380,706)	(33,964,791)	(142,165,462)	(13,271,230)	(14,506,297)
(Increase)/Decrease in Investments		(32,142,077)	(18,913,238)	(213,934,736)	(2,409,499,995)	(85,835,410)	(1,476,135,050)
Increase/(Decrease) in Current Liabilities & Provisions		6,093	(257,157)	3,729,151	4,836,060	609,255	216,556
Net Cash Generated From / (used in) Operating Activities	(A)	5,266,560	3,200,300	854,529	(2,386,984,045)	2,643,053	(1,483,707,069)
B. Cashflow from Financing Activities							
Increase/(Decrease) in Unit Corpus		-	-	-	2,396,384,730	-	1,485,891,866
Increase/(Decrease) in Premium on redemption		-	-	-	-	-	-
Outstanding (Receivable)/Payables for Unit Corpus		-	-	-	-	-	-
Dividend Paid during the year/period (including dividend tax paid)		_	-	-	-	-	-
Net Cash Used in Financing Activities	(B)	-	-	-	2,396,384,730	-	1,485,891,866
Net Increase/(Decrease) in Cash & Cash Equivalents	(A+B)	5,266,560	3,200,300	854,529	9,400,685	2,643,053	2,184,797
Cash and Cash Equivalents as at the beginning of the year / period		6,942,002	3,741,702	9,400,685	-	2,184,797	-
Cash and Cash Equivalents as at the close of the year / period		12,208,562	6,942,002	10,255,214	9,400,685	4,827,850	2,184,797
Net Increase/(Decrease) in Cash & Cash Equivalents		5,266,560	3,200,300	854,529	9,400,685	2,643,053	2,184,797
Components of cash and cash equivalents (Refer Note 2.8 to Schedule 7)							
With Banks - in current account		318,655	245,304	366,593	405,121	331,678	385,684
Collateralised lending (reverse repurchase							
transactions) (Reverse Repo) / Collateralised Borrowing and Lending Obligations (CBLO)		11,889,907	6,696,698	9,888,621	8,995,564	4,496,172	1,799,113
		12,208,562	6,942,002	10,255,214	9,400,685	4,827,850	2,184,797

Note: The above cashflow statement has been prepared under the indirect method set out in Accounting Standard 3 - CashFlow Statement, issued by the Institute of Chartered Accountants of India.

For S. R. Batliboi & Co. LLP Chartered Accountants ICAI Firm Registration No.: 301003E/E300005	For and on behalf (Company Private L	of Board of DSP BlackRock Trustee imited	For and on behalf o Investment Manage	f Board of DSP BlackRoc rs Private Limited	k
Sd/- per Viren H. Mehta Partner Membership No.: 048749	Sd/- Shitin D. Desai Chairman	Sd/- S. S. N. Moorthy Director	Sd/- Hemendra Kothari Chairman	Sd/- Dhananjay Mungale Director	Sd/- Laukik Bagwe Fund Manager
·····			Sd/- Kalpen Parekh President	Sd/- Pankaj Sharma Fund Manager	
Mumbai, 26 June, 2018	Mumbai, 26 June, 20	018	Mumbai, 25 June, 20	18	

		205 (DSPBRFI	ck FMP - Series - 37M MP - Series - 37M)	DSP BlackRocl 209 - 37M (DSP 209 -	BRFMP - Series	DSP BlackRock FMP Series 210 - 36M (DSPBRFMP - Series 210 - 36M)	DSP BlackRock FMP Series 211 - 38M (DSPBRFMP - Series 211 - 38M)
		Year ended 31.03.18	Period ended 31.03.17	Year ended 31.03.18	Period ended 31.03.17	Period ended 31.03.18	Period ended 31.03.18
		₹	₹	₹	₹	₹	₹
A. Cashflow from Operating Activity							
Net income as per Revenue Account		67,972,058	5,843,958	47,393,458	831,366	35,219,531	15,922,057
Add / (Less): Unrealised Appreciation reversed / (provided)		1,434,565	(3,781,920)	(112,965)	(610,420)	(346,905)	(626,616)
Add / (Less): Unrealised loss provided / (written back)		-	-	1,109,832	11,550	1,158,962	384,335
Operating Profit Before Working Capital Changes		69,406,623	2,062,038	48,390,325	232,496	36,031,588	15,679,776
Adjustments for:-							
(Increase)/Decrease in Other Current Assets		(8,693,938)	(10,793,312)	(6,533,637)	(5,397,010)	(10,670,215)	(4,198,760)
(Increase)/Decrease in Investments		(55,677,055)	(1,007,965,160)	(65,134,953)	(684,244,740)	(569,185,553)	(262,012,218)
Increase/(Decrease) in Current Liabilities & Provisions		419,068	46,928	402,063	6,190	197,131	114,200
Net Cash Generated From / (used in) Operating Activities	(A)	5,454,698	(1,016,649,506)	(22,876,202)	(689,403,064)	(543,627,049)	(250,417,002)
B. Cashflow from Financing Activities							
Increase/(Decrease) in Unit Corpus		-	1,017,113,700	-	715,429,539	546,346,344	253,735,829
Increase/(Decrease) in Premium on redemption		-	-	-	-	-	
Outstanding (Receivable)/Payables for Unit Corpus		-	-	45,000	(45,000)	-	
Dividend Paid during the year/period (including dividend tax paid)		-	-	-	-	-	
Net Cash Used in Financing Activities	(B)	-	1,017,113,700	45,000	715,384,539	546,346,344	253,735,829
Net Increase/(Decrease) in Cash & Cash Equivalents	(A+B)	5,454,698	464,194	(22,831,202)	25,981,475	2,719,295	3,318,827
Cash and Cash Equivalents as at the beginning of the year / period		464,194	-	25,981,475	-	-	
Cash and Cash Equivalents as at the close of the year / period		5,918,892	464,194	3,150,273	25,981,475	2,719,295	3,318,827
Net Increase/(Decrease) in Cash & Cash Equivalents		5,454,698	464,194	(22,831,202)	25,981,475	2,719,295	3,318,827
Components of cash and cash equivalents (Refer Note 2.8 to Schedule 7)							
With Banks - in current account		324,368	264,293	552,621	23,882,510	321,605	322,019
Collateralised lending (reverse repurchase transactions) (Reverse Repo) / Collateralised							
Borrowing and Lending Obligations (CBLO)		5,594,524	199,901	2,597,652	2,098,965	2,397,690	2,996,808
		5,918,892	464,194	3,150,273	25,981,475	2,719,295	3,318,827

Note: The above cashflow statement has been prepared under the indirect method set out in Accounting Standard 3 - CashFlow Statement, issued by the Institute of Chartered Accountants of India.

For S. R. Batliboi & Co. LLP Chartered Accountants ICAI Firm Registration No.: 301003E/E300005	For and on behalf of Company Private Lim	Board of DSP BlackRock Trustee ited	For and on behalf of Investment Manager	Board of DSP BlackRocl rs Private Limited	k
Sd/- per Viren H. Mehta Partner Membership No.: 048749	Sd/- Shitin D. Desai Chairman	Sd/- S. S. N. Moorthy Director	Sd/- Hemendra Kothari Chairman	Sd/- Dhananjay Mungale Director	Sd/- Laukik Bagwe Fund Manager
			Sd/- Kalpen Parekh President	Sd/- Pankaj Sharma Fund Manager	
Mumbai, 26 June, 2018	Mumbai, 26 June, 201	8	Mumbai, 25 June, 201	8	

		DSP BlackRock FMP Series 217 - 40M (DSPBRFMP - Series 217 - 40M)	DSP BlackRock FMP Series 218 - 40M (DSPBRFMP - Series 218 - 40M)	DSP BlackRock FMP Series 219 - 40M (DSPBRFMP - Series 219 - 40M)	DSP BlackRock FMP Series 220 - 40M (DSPBRFMP - Series 220 - 40M)	DSP BlackRock FMP Series 221 - 40M (DSPBRFMP - Series 221 - 40M)
		Period ended 31.03.18	Period ended 31.03.18	Period ended 31.03.18	Period ended 31.03.18	Period ended 31.03.18
		₹	₹	₹	₹	₹
A. Cashflow from Operating Activity						
Net income as per Revenue Account		22,413,055	4,604,118	35,128,860	28,420,265	32,247,534
Add / (Less): Unrealised Appreciation reversed / (provided)		(793,709)	(274,248)	(4,206,884)	(6,987,132)	(14,259,199)
Add / (Less): Unrealised loss provided / (written back)		-	-	-	-	-
Operating Profit Before Working Capital Changes		21,619,346	4,329,870	30,921,976	21,433,133	17,988,335
Adjustments for:-						
(Increase)/Decrease in Other Current Assets		(45,178,768)	(11,204,823)	(72,344,078)	(57,997,207)	(38,414,927)
(Increase)/Decrease in Investments		(1,217,767,818)	(265,988,453)	(2,227,534,919)	(2,276,018,242)	(2,308,967,860)
Increase/(Decrease) in Current Liabilities & Provisions		137,773	30,536	300,957	747,783	792,052
Net Cash Generated From / (used in) Operating Activities	(A)	(1,241,189,467)	(272,832,870)	(2,268,656,064)	(2,311,834,533)	(2,328,602,400)
B. Cashflow from Financing Activities						
Increase/(Decrease) in Unit Corpus		1,241,537,618	272,866,210	2,270,294,839	2,312,696,136	2,338,042,300
Increase/(Decrease) in Premium on redemption		-	-	-	-	
Outstanding (Receivable)/Payables for Unit Corpus		-	-	-	-	
Dividend Paid during the year/period (including						
dividend tax paid) Net Cash Used in Financing Activities	(B)	1,241,537,618	272,866,210	2,270,294,839	2,312,696,136	2 228 042 200
Net Cash Osed in Financing Activities Net Increase/(Decrease) in Cash & Cash	()	1,241,557,018	272,800,210	2,270,294,839	2,312,090,130	2,338,042,300
Equivalents	(A+B)	348,151	33,340	1,638,775	861,603	9,439,900
Cash and Cash Equivalents as at the beginning of the year / period		-	-	-	-	
Cash and Cash Equivalents as at the close of the year / period		348,151	33,340	1,638,775	861,603	9,439,900
Net Increase/(Decrease) in Cash & Cash Equivalents		348,151	33,340	1,638,775	861,603	9,439,900
Components of cash and cash equivalents (Refer Note 2.8 to Schedule 7)						
With Banks - in current account		348,151	33,340	340,269	362,178	350,359
Collateralised lending (reverse repurchase						
transactions) (Reverse Repo) / Collateralised Borrowing and Lending Obligations (CBLO)		-	-	1,298,506	499,425	9,089,541
		348,151	33,340	1,638,775	861,603	9,439,900

Note: The above cashflow statement has been prepared under the indirect method set out in Accounting Standard 3 - CashFlow Statement, issued by the Institute of Chartered Accountants of India.

As per our attached report of even date.

For S. R. Batliboi & Co. LLP Chartered Accountants ICAI Firm Registration No.: 301003E/E300005	For and on behalf Company Private L	of Board of DSP BlackRock Trustee .imited	For and on behalf of Investment Manage	f Board of DSP BlackRoc rs Private Limited	k
Sd/- per Viren H. Mehta Partner Membership No.: 048749	Sd/- Shitin D. Desai Chairman	Sd/- S. S. N. Moorthy Director	Sd/- Hemendra Kothari Chairman	Sd/- Dhananjay Mungale Director	Sd/- Laukik Bagwe Fund Manager
			Sd/- Kalpen Parekh President	Sd/- Pankaj Sharma Fund Manager	

Mumbai, 26 June, 2018

Mumbai, 25 June, 2018

			DSP BlackRock FMP Series 222 - 3M (DSPBRFMP - Series 222 - 3M)	DSP BlackRock FMP Series 223 - 39M (DSPBRFMP - Series 223 - 39M)	DSP BlackRock FMP Series 224 - 39M (DSPBRFMP - Series 224 - 39M)	DSP BlackRock FMP Series 226 - 39M (DSPBRFMP - Series 226 - 39M)	DSP BlackRock FMP Series 227 - 39M (DSPBRFMP - Series 227 - 39M)
			Period ended 31.03.18	Period ended 31.03.18	Period ended 31.03.18	Period ended 31.03.18	Period ended 31.03.18
			₹	₹	₹	₹	₹
Α.	Cashflow from Operating Activity						
	Net income as per Revenue Account		18,446,479	27,641,571	16,655,698	18,229,306	3,062,896
	Add / (Less): Unrealised Appreciation reversed / (provided)		(3,277,804)	(13,564,988)	(6,956,699)	(9,421,937)	(1,651,947)
	Add / (Less): Unrealised loss provided / (written back)		-	-		-	-
	Operating Profit Before Working Capital Changes		15,168,675	14,076,583	9,698,999	8,807,369	1,410,949
	Adjustments for:-						
	(Increase)/Decrease in Other Current Assets		(14,629,238)			(59,606,083)	
	(Increase)/Decrease in Investments		(2,233,636,210)	(2,822,157,890)	(2,477,381,486)	(4,208,562,698)	(1,331,703,989)
	Increase/(Decrease) in Current Liabilities & Provisions		191,388	165,887	109,396	201,123	26,014
	Net Cash Generated From / (used in) Operating Activities	(A)	(2,232,905,385)	(2,856,974,565)	(2,512,628,678)	(4,259,160,289)	(1,354,263,758)
B.	Cashflow from Financing Activities						
	Increase/(Decrease) in Unit Corpus		2,235,776,021	2,872,819,016	2,516,345,029	4,263,355,358	1,432,569,181
	Increase/(Decrease) in Premium on redemption		-	-	-	-	
	Outstanding (Receivable)/Payables for Unit Corpus Dividend Paid during the year/period (including		-	-	-	-	(2,391,493)
	dividend tax paid)		-	-	-	-	-
	Net Cash Used in Financing Activities	(B)	2,235,776,021	2,872,819,016	2,516,345,029	4,263,355,358	1,430,177,688
	Net Increase/(Decrease) in Cash & Cash Equivalents	(A+B)	2,870,636	15,844,451	3,716,351	4,195,069	75,913,930
	Cash and Cash Equivalents as at the beginning of the year / period		-	-	-	-	
	Cash and Cash Equivalents as at the close of the year / period		2,870,636	15,844,451	3,716,351	4,195,069	75,913,930
	Net Increase/(Decrease) in Cash & Cash Equivalents		2,870,636	15,844,451	3,716,351	4,195,069	75,913,930
	Components of cash and cash equivalents (Refer Note 2.8 to Schedule 7)						
	With Banks - in current account		273,624	362,266	320,259	-	11,365,442
	Collateralised lending (reverse repurchase						
	transactions) (Reverse Repo) / Collateralised Borrowing and Lending Obligations (CBLO)		2,597,012	15,482,185	3,396,092	4,195,069	64,548,488
			2,870,636	15,844,451	3,716,351	4,195,069	75,913,930

Note: The above cashflow statement has been prepared under the indirect method set out in Accounting Standard 3 - CashFlow Statement, issued by the Institute of Chartered Accountants of India.

As per our attached report of even date.

For S. R. Batliboi & Co. LLP Chartered Accountants ICAI Firm Registration No.: 301003E/E300005	For and on behalf of Company Private Lin	Board of DSP BlackRock Trustee nited	For and on behalf of Investment Manage	Board of DSP BlackRock rs Private Limited	x
Sd/- per Viren H. Mehta Partner Membership No.: 048749	Sd/- Shitin D. Desai Chairman	Sd/- S. S. N. Moorthy Director	Sd/- Hemendra Kothari Chairman	Sd/- Dhananjay Mungale Director	Sd/- Laukik Bagwe Fund Manager
			Sd/- Kalpen Parekh President	Sd/- Pankaj Sharma Fund Manager	
Mumbai, 26 June, 2018	Mumbai, 26 June, 201	8	Mumbai, 25 June, 201	8	

212 I Annual Report 2017-2018

•----

DSP BLACKROCK MUTUAL FUND PERSPECTIVE HISTORICAL PER UNIT STATISTICS

			[SPBRFTP	- S36 - 15N	1		DSPBRFTP - S37 - 14M					
			at	As	at	As	at		at	As	at	As	at
			4.17		3.17		3.16		4.17		3.17		3.16
a. Net assets value, at the		Regular	Direct	Regular	Direct	Regular	Direct	Regular	Direct	Regular	Direct	Regular	Direct
end of the year / period	G QD D	12.9957 NA -	13.0515 NA -	12.9367 NA -	12.9913 NA -	12.0101 NA -	12.0487 NA -	12.9723 NA -	13.0262 NA -	12.9133 NA -	12.9664 NA -	11.9900 NA -	12.0273 NA -
* Refers to computed NAV													
b. Gross Income													
(i) Income other than profit on sale of investments		0.02	0.0223		089	0.9	943	0.0248		1.0	114	0.9778	
(ii) Income from profit / (loss) on inter scheme sales/transfer of investment		-	-		-		-		-		-		-
(iii) Income from profit / (loss) on sale of investment to third party		0.0	672	(0.0	474)	0.0	995	0.0	584	(0.0	480)	0.0	693
(iv) Transfer to revenue account from past years' reserve		-	-	0.0	068	0.0	024		-	0.0	077	0.0	050
 Aggregate of expenses, writeoff, amortisation and charges 		0.00	032	0.0	581	0.0	427	0.0	032	0.0	600	0.0	393
(excluding change in unrealised depreciation in investments)													
d. Net Income (excluding change in unrealised depreciation in investments)		0.0863		0.9	102	1.0	535	0.0800		0.9111		1.0128	
e. Unrealised appreciation/ (depreciation) in value of investments		0.0	000	0.0267 (0.0044)		044)	0.0000		0.0208		(0.0048)		
f. Redemption Price:													
Highest Price													
G QD D		12.9957 NA	13.0515 NA	12.9367 NA	12.9913 NA	12.0101 NA 11.1359	12.0487 NA 11.1610	12.9723 NA	13.0262 NA	12.9133 NA	12.9664 NA	11.9900 NA 11.1157	12.0273 NA 11.1395
Lowest Price						11.1555	11.1010					11.1137	11.1555
G		12.9436	12.9983	12.0390	12.0778	11.1082	11.1325	12.9202	12.9734	12.0187	12.0562	11.0874	11.1105
QD D		NA -	NA -	NA -	NA -	NA 10.0000	NA 10.0000	NA -	NA -	NA -	NA -	NA 10.0000	NA 10.0000
Purchase Price: Highest Price		12 0057	42.0545	42.0267	12 0012	12 04 04	12 0 107	42.0722	12.0262	12 01 22	12.0554	11.0000	42.0272
G QD		12.9957	13.0515	12.9367	12.9913	12.0101	12.0487	12.9723	13.0262	12.9133	12.9664	11.9900	12.0273 NA
		NA	NA -	NA -	NA -	NA 11.1359	NA 11.1610	NA -	NA	NA -	NA -	NA 11.1157	11.1395
Lowest Price		-	-	-	-	11.1555	11.1010	-	-	-	-	11.1137	11.1555
G		12.9436	12.9983	12.0390	12.0778	11.1082	11.1325	12.9202	12.9734	12.0187	12.0562	11.0874	11.1105
QD		NA	NA	NA	NA	NA	NA	NA	NA	NA	NA	NA	NA
D		-	-	-	-	10.0000	10.0000	-	-	-	-	10.0000	10.0000
* Refers to computed NAV													
Price Earning Ratio Non-annualised		150.59	151.23	1/1 71	14.27	11.48	11 ⊑1	161 05	162.62	1/17	14.22	11.02	11.97
Annualised		11.14	11.19	14.21 14.21	14.27 14.27	11.48	11.51 11.51	161.95 11.98	12.03	14.17 14.17	14.23 14.23	11.93 11.93	11.97
g. Ratio of expenses to average daily net assets by percentage		0.38%	0.28%	0.51%	0.41%	0.37%	0.30%	0.35%	0.29%	0.52%	0.42%	0.36%	0.25%
h. Ratio of gross income to average daily net assets by percentage (excluding transfer to revenue account from past years' reserve		9.31%		7.89%		8.37%		8.68%		7.88%		8.34%	
but including unrealised appreciation / depreciation on investments).													

G- Growth, QD- Quarterly Dividend, D- Dividend.
 The per unit calculations are based on the number of units outstanding at the end of the financial year/period.

DSP BLACKROCK MUTUAL FUND PERSPECTIVE HISTORICAL PER UNIT STATISTICS

		DSPBRFMP - Series 146 - 12M DSPBRFMP - Series 148 - 12M									12M		
			at	As	at	As	at		at	As at		As	at
		06.0	-		3.17		3.16	06.06.17 Regular Direct		31.03.17 Regular Direct		31.03.16 Regular Direc	
a. Net assets value, at the		Regular	Direct	Regular	Direct	Regular	Direct	Regular	Direct	Regular	Direct	Regular	Direct
end of the year / period	G	13.1521	13.1787	12.9971	13.0233	12.0475	12.0717	13.0576	13.0892	12.9044	12.9356	11.9870	12.0110
	QD	-	-	-	-	-	-	-	-	-	-	-	-
	D	-	-	-	-	-	-	-	-	-	-	-	-
* Refers to computed NAV b. Gross Income													
(i) Income other than profit on		0.00	123	1.4	143	0.9	977	0.0	038	1.4	875	0.9	895
sale of investments		0.00	0.0025		. 15	0.5		0.0				0.5	
(ii) Income from profit / (loss) on		.			-	0.0	014	.	-			·	-
inter scheme sales/transfer of													
investment (iii) Income from profit / (loss)		0.2	130	0.0	095	0.0	033	0.2	081	(0.0	324)	0.0	083
on sale of investment to third		0.2	150	0.0	000	0.0	000	0.2	001	(0.0	52 1)	0.0	005
party													
(iv) Transfer to revenue account				0.0	286					0.0	629		-
from past years' reserve c. Aggregate of expenses,		0.00	714	0.0	277	0.0	170	0.0	016	0.0	340	0.0	386
writeoff, amortisation and		0.00	514	0.0	L//	0.0	170	0.0	010	0.0	540	0.0.	000
charges													
(excluding change in unrealised													
depreciation in investments) d. Net Income (excluding		0.2	130	1.4	247	0.0	85/	0.2	103	1.4	840	0.0	500
change in unrealised		0.2	139	1.4	247	0.9854		0.2	103	1.4840		0.9599	
depreciation in investments)													
e. Unrealised appreciation/		0.0	000	0.0	586	0.0	074	0.0000		0.0	571	(0.0065)	
(depreciation) in value of investments													
f. Redemption Price:													
Highest Price													
G		13.1521	13.1787	12.9971	13.0233	12.0475	12.0717	13.0576	13.0892	12.9044	12.9356	11.9870	12.0110
QD		-	-	-	-	-	-	-	-	-	-	-	-
D Lowest Price		-	-	-	-	-	-	-	-	-	-	-	-
G		13.0045	13.0307	12.0677	12.0919	11.0953	11.1067	12.9117	12.9429	12.0016	12.0258	11.0709	11.0822
QD		-	-	-	-	-	-	-	-	-	-	-	-
D		-	-	-	-	-	-	-	-	-	-	-	-
Purchase Price: Highest Price													
G		13.1521	13.1787	12.9971	13.0233	12.0475	12.0717	13.0576	13.0892	12.9044	12.9356	11.9870	12.0110
QD		-	-	-	-	-	-	-	-	-	-	-	-
D		-	-	-	-	-	-	-	-	-	-	-	-
Lowest Price		12.00.15	10.0007	12 0077	12.0010	11 0050	11 40 57	12 04 17	12.0.422	12 0010	12 0250	11.0700	11.0000
G QD		13.0045	13.0307	12.0677	12.0919	11.0953	11.1067	12.9117	12.9429	12.0016	12.0258	11.0709	11.0822
D			-	-	-	-	-	-	-	-	-	-	-
* Refers to computed NAV													
Price Earning Ratio													
Non-annualised		61.49	61.61	9.12	9.14	12.46	12.48	62.09	62.24	8.70	8.72	13.00	13.02
Annualised g. Ratio of expenses to		11.29 0.06%	11.31 0.06%	9.12 0.14%	9.14 0.15%	12.46 0.22%	12.48 0.12%	11.40 0.07%	11.42 0.06%	8.70 0.17%	8.72 0.13%	13.00 0.35%	13.02 0.25%
average daily net assets by		0.00 /0	0.00 /0	0.1470	0.1570	0.22 /0	0.12/0	0.07 /0	0.00 /0	0.17 /0	0.13/0	0/00.0	0.23/0
percentage													
h. Ratio of gross income													
to average daily net assets by percentage (excluding													
transfer to revenue account			c 0/		0.0/	~ ~	4.0/		0.0/	7 500/			
from past years' reserve		8.9	0%	7.7	9%	8.7	4%	8.8	9%	7.5	0%	8.6	۷%
but including unrealised													
appreciation / depreciation													
on investments).										L			

(1) G- Growth, QD- Quarterly Dividend, D- Dividend.

(2) The per unit calculations are based on the number of units outstanding at the end of the financial year/period.

•

			DSPI	BREMP - Se	eries 149 -	12M			DSP	BRFMP - Se	eries 150 -	13M	
		As	at		at		at	As	at		at	r	at
		19.0	(3.17		3.16		4.17		3.17	1	3.16
- Not consta value of the		Regular	Direct	Regular	Direct	Regular	Direct	Regular	Direct	Regular	Direct	Regular	Direct
a. Net assets value, at the end of the year / period	G QD	13.1708	13.1924	12.9862	13.0073	12.0429	12.0620	12.8956	12.9347	12.8733	12.9117	11.9318	11.9554
	D	-	-	-	-	-	-	11.5812	-	11.6610	-	10.8081	-
* Refers to computed NAV													
b. Gross Income		0.0	022	1.1	005	1.0	177		175		964	0.9	F 3 1
(i) Income other than profit on sale of investments		0.00	023	1.1	995	1.0	177	0.0	1/5	0.9	964	0.9	551
(ii) Income from profit / (loss) on			-		-		-		-		-		-
inter scheme sales/transfer of													
investment				(0.0	(()					(0.0	225)		
(iii) Income from profit / (loss) on sale of investment to third		0.2	121	(0.0	168)	0.0	020	0.0	278	(0.0	226)	0.0	370
party													
(iv) Transfer to revenue account			-	0.0	553		-		-	0.0	288	0.0	001
from past years' reserve													
c. Aggregate of expenses,		0.0	020	0.0	153	0.0	083	0.0	038	0.0	606	0.04	419
writeoff, amortisation and charges													
(excluding change in unrealised													
depreciation in investments)													
d. Net Income (excluding		0.2	124	1.2	227	1.0	114	0.0	415	0.9	420	0.9	483
change in unrealised													
depreciation in investments) e. Unrealised appreciation/		0.0	000	0.0	274	(0.0	147)	0.0	000	0.0	190	(0.0	123)
(depreciation) in value of		0.01	000	0.0	274	(0.0	147)	0.0	000	0.0	150	(0.0	123)
investments													
f. Redemption Price:													
Highest Price		12 1700	12 1024	12,0002	12 0072	12 0 120	12.0020	12.0050	12 02 47	12 0722	12 01 17	11.0010	11.0554
G QD		13.1708	13.1924	12.9862	13.0073	12.0429	12.0620	12.8956	12.9347	12.8733	12.9117	11.9318	11.9554
D		_	_	-	_	-	_	11.6802	_	11.6610	_	10.8081	_
Lowest Price													
G		12.9936	13.0147	12.0626	12.0817	11.0837	11.0948	12.8805	12.9190	11.9592	11.9830	11.0396	11.0506
QD		-	-	-	-	-	-	-	-	-	-	10.0000	-
D		-	-	-	-	-	-	11.5812	-	10.8330	-	10.0000	-
Purchase Price:													
Highest Price													
G		13.1708	13.1924	12.9862	13.0073	12.0429	12.0620	12.8956	12.9347	12.8733	12.9117	11.9318	11.9554
QD		-	-	-	-	-	-	-	-	-	-	10.0000	-
D		-	-	-	-	-	-	11.6802	-	11.6610	-	10.8081	-
Lowest Price G		12.9936	13.0147	12.0626	12.0817	11.0837	11.0948	12.8805	12.9190	11.9592	11.9830	11.0396	11.0506
QD		- 12.3930		-	- 12.001/		-	- 12.0003	- 12.3190	-	- 11.3030	10.0000	
D		-	-	-	-	-	-	11.5812	-	10.8330	-	10.0000	-
* Refers to computed NAV													
Price Earning Ratio				40		40.15				4.0		4.0	
Non-annualised		62.01	62.11	10.62	10.64	12.43	12.45	310.74	311.68	13.67	13.71	12.97	13.00
Annualised g. Ratio of expenses to		13.59 0.07%	13.61 0.07%	10.62 0.10%	10.64 0.09%	12.43 0.11%	12.45 0.06%	9.36 1.03%	9.39 0.87%	13.67 0.52%	13.71 0.42%	12.97 0.38%	13.00 0.32%
average daily net assets by		0.07 /0	0.07 /0	0.1070	0.0970	0.11/0	0.00 /0	1.05 /0	0.07 /0	0.52 /0	0.42 /0	0.0070	0.52 /0
percentage													
h. Ratio of gross income													
to average daily net assets													
by percentage (excluding transfer to revenue account													
from past years' reserve		7.4	7%	7.5	1%	8.7	1%	11.6	57%	8.0	0%	8.3	5%
but including unrealised													
appreciation / depreciation													
on investments).													

(1) G- Growth, QD- Quarterly Dividend, D- Dividend.

a. Net assets value, at the end of the year / period QI * Refers to computed NAV b. Gross Income (i) Income other than profit on sale of investments (ii) Income from profit / (loss) on inter scheme sales/transfer of investment (iii) Income from profit / (loss)	17.0 Regular 5 12.9057 NA 12.6986	at 4.17 Direct 13.0137 NA 12.8065	31.0 Regular 12.8715 NA 12.7647	at	As	at 3.16 Direct 12.0924	19.0 Regular	at 6.17 Direct	As	eries 151 - at 3.17 Direct	As	at 3.16 Direct
end of the year / period G QI D * Refers to computed NAV D b. Gross Income (i) (ii) Income other than profit on sale of investments (iii) Income from profit / (loss) on inter scheme sales/transfer of investment	Regular 6 12.9057 0 NA 12.6986 12.6986	Direct 13.0137 NA 12.8065	Regular 12.8715 NA 12.7647	Direct 12.9774 NA	Regular 12.0043	Direct	Regular	-				1
end of the year / period G QI D * Refers to computed NAV D b. Gross Income (i) (ii) Income other than profit on sale of investments (iii) Income from profit / (loss) on inter scheme sales/transfer of investment	5 12.9057 D NA 0 12.6986	13.0137 NA 12.8065	12.8715 NA 12.7647	12.9774 NA	12.0043			Direct	Regular	Direct	Regular	Direct
end of the year / period G QI D * Refers to computed NAV D b. Gross Income (i) (ii) Income other than profit on sale of investments (iii) Income from profit / (loss) on inter scheme sales/transfer of investment	D NA 12.6986	NA 12.8065	NA 12.7647	NA		12.0924	40.0770					
b. Gross Income (i) Income other than profit on sale of investments (ii) Income from profit / (loss) on inter scheme sales/transfer of investment	0.0	099	0.7		12.0043	NA 12.0924	13.0772 - -	13.1114 - -	12.8934 - -	12.9270 - -	11.9798 - -	12.0033 - 10.9402
 (i) Income other than profit on sale of investments (ii) Income from profit / (loss) on inter scheme sales/transfer of investment 	0.0	099	0.7									
sale of investments (ii) Income from profit / (loss) on inter scheme sales/transfer of investment	0.0	099										
inter scheme sales/transfer of investment		-	0.7	958	(0.0)	548	0.0		0.9	878 003		960 015
(iii) Income from profit / (loss)						,						
on sale of investment to third party	0.1	182	0.0	626	0.1	568	0.2	108	0.0	144	0.0	090
(iv) Transfer to revenue account from past years' reserve		-	0.0	019				-	0.0	092		-
c. Aggregate of expenses,	0.0	040	0.0	557	0.0	178	0.0	015	0.0	610	0.0	312
writeoff, amortisation and charges (excluding change in unrealised depreciation in investments)												
d. Net Income (excluding	0.1	241	0.8	046	1.0	931	0.2	115	0.9	507	0.9	753
change in unrealised depreciation in investments)												
e. Unrealised appreciation/ (depreciation) in value of	0.0	000	0.0	888	0.0	036	0.0	000	0.0	272	0.0	220
investments f. Redemption Price:		1										1
Highest Price												
G QD	12.9057 NA	13.0137 NA	12.8844 NA	12.9797 NA	12.0043 NA	12.0924 NA	13.0772 -	13.1114 -	12.8934 -	12.9270 -	11.9798 -	12.0033
D Lowest Price	12.7922	12.8988	12.7775	12.8728	12.0043	12.0924	-	-	-	11.7532	-	10.9402
G	12.8785	12.9845	12.0172	12.1053	11.0946	11.1542	12.9007	12.9344	11.9962	12.0200	11.0251	11.0359
QD D	NA 12.6986	NA 12.8065	NA 11.9519	NA 12.0404	NA 11.0946	NA 11.1542	-	-	-	- 10.9554	-	- 10.0593
Purchase Price: Highest Price												
G	12.9057	13.0137	12.8844	12.9797	12.0043	12.0924	13.0772	13.1114	12.8934	12.9270	11.9798	12.0033
QD D	NA 12.7922	NA 12.8988	NA 12.7775	NA 12.8728	NA 12.0043	NA 12.0924	-	-	-	- 11.7532	-	- 10.9402
Lowest Price	12.1322	12.0500	12.7775	12.0720	12.0043	12.0924	-	-	-	201.1.2	-	10.3402
G	12.8785	12.9845	12.0172	12.1053	11.0946	11.1542	12.9007	12.9344	11.9962	12.0200	11.0251	11.0359
QD	NA	NA	NA	NA	NA	NA	-	-	-	-	-	-
D * Refers to computed NAV Price Earning Ratio	12.6986	12.8065	11.9519	12.0404	11.0946	11.1542	-	-	-	10.9554	-	10.0593
Non-annualised Annualised	104.08 4.85	104.95 4.89	16.00 16.00	16.13 16.13	11.00 11.00	11.08 11.08	61.83 13.55	61.99 13.59	13.56 13.56	13.60 13.60	12.40 12.40	12.42 12.42
g. Ratio of expenses to	0.82%	0.52%	0.49%	0.40%	0.25%	0.06%	0.06%	0.05%	0.53%	0.46%	0.35%	0.25%
average daily net assets by percentage												
h. Ratio of gross income to average daily net assets												
by percentage (excluding transfer to revenue account												
from past years' reserve	21.2	24%	7.5	1%	9.6	4%	7.4	7%	8.0	4%	8.9	4%
but including unrealised appreciation / depreciation on investments).												

(1) G- Growth, QD- Quarterly Dividend, D- Dividend.

				RFMP - Se	rioc 152 1	2 FM				BRFMP - Se	prior 152	1214	
		As	at		at		at	As	at		at	1	at
		11.0			3.17	-	3.16	27.0	6.17		3.17		3.16
		Regular	Direct	Regular	Direct	Regular	Direct	Regular	Direct	Regular	Direct	Regular	Direct
a. Net assets value, at the end of the year / period	G QD D	12.8090 -	12.8963 - -	12.7869 - -	12.8734 - -	11.8378 - -	11.9075 - -	13.0145 - 11.6975	13.0405 - -	12.8142 - 11.6159	12.8397 - -	11.9142 10.8926 10.8926	11.9373 - -
* Refers to computed NAV										1110100		10.0520	
b. Gross Income													
(i) Income other than profit on sale of investments(ii) Income from profit / (loss) on		0.0	180 -	1.0	160 -		816 064)	0.0	031	1.3	462 -		748 008
inter scheme sales/transfer of investment		0.0	171	(0.0	456)	0.0	101	0.2	070		563		097
(iii) Income from profit / (loss) on sale of investment to third party		0.0	171	(0.04	,			0.2	078			0.0	097
(iv) Transfer to revenue account from past years' reserve				0.0	298	0.0	006		-	0.0	367		-
c. Aggregate of expenses,		0.0	034	0.04	410	0.0	380	0.0	024	0.0	714	0.0	286
writeoff, amortisation and charges (excluding change in unrealised depreciation in investments)				0.0		0.0							200
d. Net Income (excluding change in unrealised depreciation in investments)		0.0	317	0.9	592	0.9	559	0.2	085	1.3	678	0.9	567
e. Unrealised appreciation / (depreciation) in value of investments		0.0	000	0.0	089	(0.0	261)	0.0	000	0.0	080	0.0	056
f. Redemption Price:													
Highest Price													
G		12.8090	12.8963	12.7869	12.8734	11.8378	11.9075	13.0145	13.0405	12.8142	12.8397	11.9142	11.9373
QD D		-	-	-	-	10.0000 10.0000	- 10.0000	- 11.7892	-	11.7006	-	10.8926	-
Lowest Price		-	-	-	-	10.0000	10.0000	11.7092	-	11.7000	-	10.6920	-
G		12.7938	12.8805	11.8668	11.9368	10.9644	11.0181	12.8214	12.8470	11.9301	11.9533	10.9917	11.0023
QD		-	-	-	-	10.0000	-	-	-	10.9072	-	10.0494	-
D		-	-	-	-	10.0000	10.0000	11.6224	-	10.9072	-	10.0493	-
Purchase Price: Highest Price													
G		12.8090	12.8963	12.7869	12.8734	11.8378	11.9075	13.0145	13.0405	12.8142	12.8397	11.9142	11.9373
QD D		-	-	-	-	10.0000 10.0000	- 10.0000	- 11.7892	-	11.7006	-	10.8926	-
Lowest Price			-	-	-	10.0000	10.0000	11.7052	-			10.0520	-
G		12.7938	12.8805	11.8668	11.9368	10.9644	11.0181	12.8214	12.8470	11.9301	11.9533	10.9917	11.0023
QD		-	-	-	-	10.0000	-	-	-	10.9072	-	10.0494	-
D * Defers to computed NAV(-	-	-	-	10.0000	10.0000	11.6224	-	10.9072	-	10.0493	-
* Refers to computed NAV Price Earning Ratio													
Non-annualised		404.07	406.82	13.33	13.42	12.78	12.86	62.45	62.57	9.37	9.39	12.78	12.81
Annualised		12.18	12.26	13.33	13.42	12.78	12.86	15.06	15.09	9.37	9.39	12.78	12.81
g. Ratio of expenses to average daily net assets by		1.01%	0.86%	0.41%	0.32%	0.45%	0.31%	0.08%	0.08%	0.39%	0.39%	0.30%	0.20%
percentage													
h. Ratio of gross income to average daily net assets by percentage (excluding transfer to revenue account from past years' reserve		9.0	3%	7.8	9%	8.2	0%	6.7	7%	7.7	1%	8.6	6%
but including unrealised ap- preciation / depreciation on investments).													

(1) G- Growth, QD- Quarterly Dividend, D- Dividend.

			DSPR	RFMP - Se	ries 154 - 1		DSP	REMP - Se	eries 155 -	12M			
		As	at		at	As	at	As	at		at	1	at
		11.0			3.17		3.16	+	4.17		3.17	1	3.16
a. Net assets value, at the		Regular	Direct	Regular	Direct	Regular	Direct	Regular	Direct	Regular	Direct	Regular	Direct
end of the year / period	G QD	12.7923 -	12.8285 -	12.7704 -	12.8060 -	11.8301 -	11.8531 -	12.7739 -	12.8099 -	12.7654 -	12.8013 -	11.8614 -	11.8843 -
	D	-	-	-	-	-	-	11.6039	-	11.6961	-	10.8677	-
* Refers to computed NAV b. Gross Income													
(i) Income other than profit on		0.0	171	0.9	843	0.9	451	0.0	050	0.9	642	0.9	661
sale of investments													
(ii) Income from profit / (loss) on		-			-	(0.0	038)				-	0.0	065
inter scheme sales/transfer of													
investment (iii) Income from profit / (loss)		0.03	202	(0.0	160)	0.0	158	0.0	627	(0.0	478)	0.0	041
on sale of investment to third		0.0.	502	(0.0	100)	0.0	170	0.0	0.57	(0.0	470)	0.0	041
party													
(iv) Transfer to revenue account				0.0	150	0.0	002	.	-	0.0	109	.	-
from past years' reserve													
c. Aggregate of expenses, writeoff, amortisation and		0.0	121	0.0	467	0.0	355	0.0	002	0.0	572	0.0	335
charges													
(excluding change in unrealised													
depreciation in investments)													
d. Net Income (excluding change in unrealised deprecia-		0.04	436	0.9	366	0.9	218	0.0	685	0.8	701	0.9	432
tion in investments)													
e. Unrealised appreciation		0.0	000	0.0	214	(0.0	046)	0.0	000	0.0	598	0.0	078
/ (depreciation) in value of													
investments													
f. Redemption Price: Highest Price													
G		12.7923	12.8285	12.7704	12.8060	11.8301	11.8531	12.7739	12.8099	12.7654	12.8013	11.8614	11.8843
QD		-	-	-	-	10.0000	-	-	-	-	-	-	-
D		-	-	-	-	10.0000	10.0000	11.6039	-	11.6961	-	10.8677	-
Lowest Price													
G QD		12.7772	12.8130	11.8582	11.8814	10.9476 10.0000	10.9582	12.7739	12.8099	11.8840	11.9071	10.9503	10.9607
D D		-	-	-	-	10.0000	- 10.0000	- 11.6039	-	- 10.8884	-	- 10.0325	-
						10.0000	10.0000	11.0055		10.0001		10.0525	
Purchase Price:													
Highest Price													
G		12.7923	12.8285	12.7704	12.8060	11.8301	11.8531	12.7739	12.8099	12.7654	12.8013	11.8614	11.8843
QD D		-	-	-	-	10.0000	- 10.0000	- 11.6039	-	- 11.6961	-	- 10.8677	-
Lowest Price		-	-	-	-	10.0000	10.0000	11.0039	-	10901	-	10.00//	-
G		12.7772	12.8130	11.8582	11.8814	10.9476	10.9582	12.7739	12.8099	11.8840	11.9071	10.9503	10.9607
QD		-	-	-	-	10.0000	-	-	-	-	-	-	-
D		-	-	-	-	10.0000	10.0000	11.6039	-	10.8884	-	10.0325	-
* Refers to computed NAV													
Price Earning Ratio Non-annualised		293.40	294.23	13.64	13.67	13.05	13.07	186.75	187.28	14.67	14.71	12.71	12.74
Annualised		8.84	8.87	13.64	13.67	13.05	13.07	1.53	1.54	14.67	14.71	12.71	12.74
g. Ratio of expenses to		1.04%	0.90%	0.43%	0.34%	0.36%	0.26%	0.28%	0.20%	0.51%	0.42%	0.35%	0.25%
average daily net assets by													
percentage h. Ratio of gross income													
h. Ratio of gross income to average daily net assets													
by percentage (excluding													
transfer to revenue account		12.2	7%	0 0	2%	0.0	1%	65 3	33%	70	0%	06	4%
from past years' reserve		12.2	/ /0	0.0	∠ /0	0.2	1 /0	05.5	0/ 0	1.9	0 /0	0.0	+ /0
but including unrealised ap-													
preciation / depreciation on investments).													
investmentsj.		I						1				1	

(1) G- Growth, QD- Quarterly Dividend, D- Dividend.

			DSPE	BRFMP - Se	eries 161 -	12M			DSP	BRFMP - Se	eries 162 -	12M	
		As			at		at	As	at	1	at		at
		27.0		31.0	1		3.16	27.0			3.17	<u> </u>	3.16
a. Net assets value, at the		Regular	Direct	Regular	Direct	Regular	Direct	Regular	Direct	Regular	Direct	Regular	Direct
end of the year / period	G QD	12.7796	12.8183 11.6140	12.7220	12.7588 11.6597	11.7792 -	11.8015 10.7849	12.7763	12.8143	12.7177	12.7545	11.7745	11.7967 -
	Ď	11.5898	-	11.6371	-	10.7747	-	11.5896	-	11.6360	-	10.7729	-
* Refers to computed NAV													
b. Gross Income (i) Income other than profit on		0.0	169	0.99	0/1	0.9	505	0.0	172	0.9	662	0.9	151
sale of investments		0.0	100	0.9	541	0.9	555	0.0	175	0.9	002	0.9	131
(ii) Income from profit / (loss) on		-				0.0	009				-	0.0	004
inter scheme sales/transfer of													
investment			-70	(0.0	400)		400		004	(0.0	220)		776
(iii) Income from profit / (loss) on sale of investment to third		0.06	572	(0.04	498)	0.0	483	0.0	904	(0.0	339)	0.0	776
party													
(iv) Transfer to revenue account		-		0.02	262	0.0	041			0.0	236	0.0	027
from past years' reserve													
c. Aggregate of expenses,		0.00	036	0.03	390	0.0	438	0.0	035	0.0	382	0.04	428
writeoff, amortisation and charges													
(excluding change in unrealised													
depreciation in investments)													
d. Net Income (excluding		0.08	304	0.9	315	0.9	690	0.1	042	0.9	177	0.9	530
change in unrealised depreciation in investments)													
e. Unrealised appreciation/		0.00	000	0.02	219	(0.0	221)	0.0	000	0.0	452	(0.0)	085)
(depreciation) in value of		0.0	500	0.0.	215	(0.0	221)	0.0	000	0.0		(0.0	000)
investments													
f. Redemption Price:													
Highest Price		12 7700	12.0102	12 7220	10 7500	11 7700	11 0015	12 7762	12 01 42	10 7177	10 75 45	11 7745	11 7067
G QD		12.7796	12.8183 11.7129	12.7220	12.7588 11.6597	11.7792 10.9301	11.8015 10.9403	12.7763	12.8143	12.7177	12.7545	11.7745 10.9263	11.7967 10.9365
D		11.6887	-	11.6371	-	10.9301	10.9403	11.6884	_	11.6360	_	10.9263	10.9365
Lowest Price													
G		12.7289	12.7658	11.8082	11.8307	10.9015	10.9113	12.7248	12.7617	11.8055	11.8279	10.8985	10.9083
QD		-	11.6140	-	10.8116	10.0000	10.0000	-	-	-	-	10.0000	10.0000
D		11.5898	-	10.8012	-	10.0000	10.0000	11.5896	-	10.8013	-	10.0000	10.0000
Purchase Price:													
Highest Price													
G		12.7796	12.8183	12.7220	12.7588	11.7792	11.8015	12.7763	12.8143	12.7177	12.7545	11.7745	11.7967
QD		-	11.7129	-	11.6597	10.9301	10.9403	-	-	-	-	10.9263	10.9365
D Lauvast Dries		11.6887	-	11.6371	-	10.9301	10.9403	11.6884	-	11.6360	-	10.9263	10.9365
Lowest Price G		12.7289	12.7658	11.8082	11.8307	10.9015	10.9113	12.7248	12.7617	11.8055	11.8279	10.8985	10.9083
QD		-	12.7038	-	10.8116	10.0000	10.0000	-	-	-	-	10.0000	10.0000
D		11.5898	-	10.8012	-	10.0000	10.0000	11.5896	-	10.8013	-	10.0000	10.0000
* Refers to computed NAV													
Price Earning Ratio		450.05	450.40	42.55	43 70	42.50	42.52	433.51	400.00	12.00	12.00	12.57	40.00
Non-annualised		158.95	159.43	13.66	13.70	12.49	12.52	122.61 9.07	122.98	13.86	13.90	12.67	12.69
Annualised g. Ratio of expenses to		11.76 0.46%	11.79 0.28%	13.66 0.36%	13.70 0.26%	12.49 0.39%	12.52 0.34%	9.07	9.10 0.30%	13.86 0.34%	13.90 0.24%	12.67 0.39%	12.69 0.29%
average daily net assets by		0.40 /0	0.2070	0.0070	0.2070	0.55/0	0.54 /0	0.41/0	0.0070	0.54 /0	0.24 /0	0.5570	0.23/0
percentage													
h. Ratio of gross income													
to average daily net assets													
by percentage (excluding transfer to revenue account													
from past years' reserve		8.8	9%	7.8	6%	8.2	7%	11.4	1%	7.9	6%	8.2	4%
but including unrealised													
appreciation / depreciation													
on investments).													

(1) G- Growth, QD- Quarterly Dividend, D- Dividend.

		DSPBRFMP - Series 163 - 12M							ספח		eries 164 -	12M	
		As			at		at	As	at	1	at	(at
		27.0	4.17	31.0	3.17	31.0	3.16		5.17	31.0	3.17	31.0	3.16
		Regular	Direct	Regular	Direct	Regular	Direct	Regular	Direct	Regular	Direct	Regular	Direct
a. Net assets value, at the end of the year / period	G QD	12.7635	12.8020 11.6075	12.7056	12.7423 11.6529	11.7807	11.8028 10.7938	12.7572	12.7949	12.6608	12.6964	11.7181	11.7393
	D	11.5830	-	11.6301	-	10.7834	-	-	11.5973	-	11.6073	-	10.7321
* Refers to computed NAV													
b. Gross Income													
(i) Income other than profit on sale of investments		0.0	123	0.9	382	1.2	645	0.0	290	0.9	699	0.9	576
(ii) Income from profit / (loss) on inter scheme sales/transfer of		-			-		-		-		-	-	-
investment													
(iii) Income from profit / (loss)		0.10	005	0.0	273	0.2	308	0.1	230	(0.0	506)	0.0	151
on sale of investment to third party													
(iv) Transfer to revenue account					-	0.0	204		-	0.0	197	0.0	017
from past years' reserve													
c. Aggregate of expenses,		0.00	033	0.0	520	0.0	483	0.0	078	0.0	284	0.0	332
writeoff, amortisation and charges													
(excluding change in unrealised													
depreciation in investments)													
d. Net Income (excluding		0.10	095	0.9	135	1.4	674	0.1	442	0.9	106	0.9	412
change in unrealised													
depreciation in investments) e. Unrealised appreciation/		0.00	200	0.0	507	0.0	322	0.0	000	0.0	473	(0.0)	084)
(depreciation) in value of		0.00	500	0.0	507	0.0	522	0.0	000	0.0	475	(0.0)	004)
investments													
f. Redemption Price:													
Highest Price		40 7005	12 0020	40 7050	40 7400	44 7007	44.0000	40 7570	40 70 40	12 6600	12 6064	44 7404	44 7000
G QD		12.7635	12.8020 11.7063	12.7056	12.7423 11.6529	11.7807 10.9233	11.8028 10.9335	12.7572	12.7949	12.6608	12.6964	11.7181	11.7393 10.9345
P		11.6818	-	11.6301	-	10.9233	10.9335	_	11.6960	-	11.6073	10.9244	10.9345
Lowest Price		11.0010		11.0501		10.5255	10.55555		1110500		11.007.0	10.5211	10.5515
G		12.7127	12.7494	11.8087	11.8310	10.8828	10.8925	12.6680	12.7037	11.7475	11.7688	10.8317	10.8405
QD		-	11.6075	-	10.8196	10.0000	10.0000	-	-	-	-	-	10.0000
D		11.5830	-	10.8091	-	10.0000	10.0000	-	11.5973	-	10.7591	10.0000	10.0000
Purchase Price:													
Highest Price													
G		12.7635	12.8020	12.7056	12.7423	11.7807	11.8028	12.7572	12.7949	12.6608	12.6964	11.7181	11.7393
QD		-	11.7063	-	11.6529	10.9233	10.9335	-	-	-	-	-	10.9345
D Lawrant Price		11.6818	-	11.6301	-	10.9233	10.9335	-	11.6960	-	11.6073	10.9244	10.9345
Lowest Price		12.7127	12.7494	11.8087	11.8310	10.8828	10.8925	12.6680	12.7037	11.7475	11.7688	10.8317	10.8405
QD		-	12.7494	-	10.8196	10.0000	10.0000	-	-	-	-	-	10.0000
D		11.5830	-	10.8091	-	10.0000	10.0000	-	11.5973	-	10.7591	10.0000	10.0000
* Refers to computed NAV													
Price Earning Ratio		446.55	446.04	43.04	43.05	0.00			00.57	43.64	12.01	42.71	42.7.
Non-annualised Annualised		116.56 8.62	116.91 8.65	13.91 13.91	13.95 13.95	8.03 8.03	8.04 8.04	88.41 11.14	88.67 11.17	13.91 13.91	13.94 13.94	12.71 12.71	12.74 12.74
g. Ratio of expenses to		0.44%	0.26%	0.47%	0.37%	0.34%	0.22%	0.52%	0.40%	0.26%	0.16%	0.32%	0.21%
average daily net assets by		0.1770	0.2070	0.17 /0	0.3770	0.0 - 70	0.22 /0	0.52 /0	0.1070	0.2070	0.1070	0.5270	0.2170
percentage													
h. Ratio of gross income													
to average daily net assets by percentage (excluding													
transfer to revenue account							2.07						
from past years' reserve		11.9	5%	8.2	8%	8.4	2%	9.4	8%	7.9	1%	8.3	2%
but including unrealised													
appreciation / depreciation													
on investments).													

(1) G- Growth, QD- Quarterly Dividend, D- Dividend.

			Г	OSPBRFTP -	- \$44 - 361	1			DSPI	BREMP - Se	eries 192 -	36M	
		As			at	As	at		at	As	at	(at
		28.0			3.17		3.16		3.18		3.17		3.16
a Not accets value, at the		Regular	Direct	Regular	Direct	Regular	Direct	Regular	Direct	Regular	Direct	Regular	Direct
a. Net assets value, at the end of the year / period	G QD D	12.9132 NA 12.8132	13.0547 NA 12.9547	12.5079 NA 12.5079	12.6366 NA 12.6366	11.5107 NA 11.5107	11.5979 NA 11.5979	*12.1861 *12.1861 *12.1861	*12.2663 *12.2663 *12.2663	11.2600 11.2600 11.2600	11.3058 11.3058 11.3058	10.2430 10.2430 10.2430	10.2507 10.2507 10.2507
* Refers to computed NAV													
b. Gross Income (i) Income other than profit on sale of investments (ii) Income from profit / (loss) on		0.4	131	1.04	421	1.0 (0.0	065 018)	1.0	530 -		470 001)	0.2	352
inter scheme sales/transfer of investment (iii) Income from profit / (loss) on sale of investment to third party		0.1	283	0.0	006	0.0	114	0.0	957	0.0	011		
(iv) Transfer to revenue account from past years' reserve							-		-		-		
c. Aggregate of expenses, writeoff, amortisation and charges (excluding change in unrealised depreciation in investments)		0.0	116	0.0	357	0.0	647	0.0	320	0.1	618	0.0	207
d. Net Income (excluding change in unrealised depreciation in investments)		0.5	298	1.0	070	0.9	514	1.1	167	0.8	862	0.2	145
e. Unrealised appreciation/ (depreciation) in value of investments		0.0	000	0.1	206	0.1	178	(0.0	197)	0.1	660	0.0	296
f. Redemption Price:													
G QD D		12.9132 NA 12.9108	13.0547 NA 13.0527	12.5079 NA 12.5079	12.6366 NA 12.6366	11.5107 NA 11.5107	11.5979 NA 11.5979	*12.1861 *12.1861 *12.1861	*12.2663 *12.2663 *12.2663	11.2600 11.2600 11.2600	11.3058 11.3058 11.3058	10.2430 10.2430 10.2430	10.2507 10.2507 10.2507
Lowest Price G QD D		12.5142 NA 12.5142	12.6435 NA 12.6435	11.5436 NA 11.5436	11.6317 NA 11.6317	10.6351 NA 10.6351	10.6631 NA 10.6631	11.2718 11.2718 11.2718	11.3182 11.3182 11.3182	10.2736 10.2736 10.2736	10.2818 10.2818 10.2818	10.0016 10.0016 10.0016	10.0019 10.0019 10.0019
Purchase Price: Highest Price G QD D Lowest Price		12.9132 NA 12.9108	13.0547 NA 13.0527	12.5079 NA 12.5079	12.6366 NA 12.6366	11.5107 NA 11.5107	11.5979 NA 11.5979	*12.1861 *12.1861 *12.1861	*12.2663 *12.2663 *12.2663	11.2600 11.2600 11.2600	11.3058 11.3058 11.3058	10.2430 10.2430 10.2430	10.2507 10.2507 10.2507
G QD D * Refers to computed NAV		12.5142 NA 12.5142	12.6435 NA 12.6435	11.5436 NA 11.5436	11.6317 NA 11.6317	10.6351 NA 10.6351	10.6631 NA 10.6631	11.2718 11.2718 11.2718	11.3182 11.3182 11.3182	10.2736 10.2736 10.2736	10.2818 10.2818 10.2818	10.0016 10.0016 10.0016	10.0019 10.0019 10.0019
Price Earning Ratio Non-annualised Annualised		24.37 12.09	24.64 12.22	12.42 12.42	12.55 12.55	12.10 12.10	12.19 12.19	11.20 11.20	11.27 11.27	12.71 12.71	12.76 12.76	47.75 10.44	47.79 10.45
g. Ratio of expenses to average daily net assets by percentage		0.22%	0.09%	0.38%	0.12%	0.74%	0.24%	0.31%	0.06%	1.55%	1.22%	1.00%	0.65%
h. Ratio of gross income to average daily net assets by percentage (excluding transfer to revenue account from past years' reserve but including unrealised appreciation / depreciation on investments).		8.5	5%	9.6	5%	10.2	24%	9.6	2%	11.2	25%	12.0	10%

(1) G- Growth, QD- Quarterly Dividend, D- Dividend.

			DSPE	DSPBRFMP - Se	eries 196 - 37M						
			at	As	at	As	at		at	As	at
			3.18		3.17		3.16		3.18 Diment	31.0	
a. Net assets value, at the		Regular	Direct	Regular	Direct	Regular	Direct	Regular	Direct	Regular	Direct
end of the year / period	G QD D	*11.9774	*12.0299 *12.0299 *12.0299	11.1349 11.1349 11.1349	11.1776 11.1776 11.1776	10.1435 10.1435 10.1435	10.1468 10.1468 10.1468	* 11.6928 * 11.6928 * 11.6928	* 11.7944 - -	10.8281 10.8281 10.8281	10.8619 - -
* Refers to computed NAV											
b. Gross Income(i) Income other than profit on		0.8	707	0.0	452	0.0	727	0.0	954	0.74	150
sale of investments (ii) Income from profit / (loss) on		0.8	/9/		452	0.0	-	0.9	-	0.74	+53
inter scheme sales/transfer of				0.0	155						
investment											
(iii) Income from profit / (loss)		0.1	276		-	0.0	101	0.0	816	0.0	073
on sale of investment to third party											
(iv) Transfer to revenue account			_		-		-		-		
from past years' reserve											
c. Aggregate of expenses,		0.0	187	0.0	512	0.0	082	0.0	546	0.0	855
writeoff, amortisation and charges											
(excluding change in unrealised											
depreciation in investments)											
d. Net Income (excluding		0.9	886	0.9	095	0.0	746	1.0	224	0.6	671
change in unrealised											
depreciation in investments) e. Unrealised appreciation/		0.0	110	0.1	563	0.0	604	0.0	240	0.1	
(depreciation) in value of investments		0.0	115	0.1	503	0.0	694	0.0249		0.10	082
f. Redemption Price:											
Highest Price											
G			*12.0299	11.1349	11.1776	10.1435	10.1468	* 11.6928	* 11.7944	10.8281	10.8619
QD		*11.9774		11.1349	11.1776	10.1435	10.1468	* 11.6928	-	10.8281	-
D		*11.9774	*12.0299	11.1349	11.1776	10.1435	10.1468	* 11.6928	-	10.8281	-
Lowest Price G		11.1412	11.1846	10.1672	10.1709	10.0192	10.0195	10.8394	10.8745	10.0046	10.0047
QD		11.1412	11.1846	10.1672	10.1709	10.0192	10.0195	10.8394	-	10.0046	-
D		11.1412	11.1846	10.1672	10.1709	10.0192	10.0195	10.8394	-	10.0046	-
Purchase Price:											
Highest Price											
G			*12.0299	11.1349	11.1776	10.1435	10.1468	* 11.6928	* 11.7944	10.8281	10.8619
QD D		*11.9774	*12.0299 *12.0299	11.1349 11.1349	11.1776	10.1435 10.1435	10.1468 10.1468	* 11.6928 * 11.6928	-	10.8281 10.8281	-
Lowest Price		11.9774	12.0299	11.1549	0//1.11	10.1435	10.1408	11.0928	-	10.0201	-
G		11.1412	11.1846	10.1672	10.1709	10.0192	10.0195	10.8394	10.8745	10.0046	10.0047
QD		11.1412	11.1846	10.1672	10.1709	10.0192	10.0195	10.8394	-	10.0046	-
D		11.1412	11.1846	10.1672	10.1709	10.0192	10.0195	10.8394	-	10.0046	-
* Refers to computed NAV											
Price Earning Ratio Non-annualised		12.12	12.17	12.24	12.29	135.97	136.02	11.44	11.53	16.23	16.28
Annualised		12.12	12.17	12.24	12.29	135.97	136.02	11.44	11.53	10.23	10.28
g. Ratio of expenses to		0.17%	0.12%	0.53%	0.17%	0.92%	0.57%	0.60%	0.05%	1.18%	0.76%
average daily net assets by											
percentage	<u> </u>										
h. Ratio of gross income											
to average daily net assets by percentage (excluding											
transfer to revenue account			4.07				200/		<u></u>		0/
from past years' reserve		8.8	1%	10.4	18%	15.7	79%	9.7	6%	11.6	0/%
but including unrealised											
appreciation / depreciation on investments).											
on investments).		1						<u> </u>			

(1) G- Growth, QD- Quarterly Dividend, D- Dividend.

		DSPBRFMP - Series 204 - 37M					BRFMP - Se	eries 205 -	37M	DSP	BRFMP - Se	eries 209 -	37M
			at		at		at		at		at		at
		31.0		31.0			3.18		3.17		3.18		3.17
		Regular	Direct	Regular	Direct	Regular	Direct	Regular	Direct	Regular	Direct	Regular	Direct
a. Net assets value, at the end of the year / period	G QD D	*10.7231 *10.7231 *10.7231	*10.7344 - *10.7344	10.0678 10.0678 10.0678	10.0684 - 10.0684	*10.7020 *10.7020 -	*10.7294 - *10.7294	10.0570 10.0570 -	10.0575 - 10.0575	*10.6577	*10.6844 *10.6844 *10.6844	10.0114 10.0114 10.0114	10.0115 10.0115 10.0115
* Refers to computed NAV													
b. Gross Income		0.7	0.07		4.4.2	07	000		101	07	040		
(i) Income other than profit on sale of investments(ii) Income from profit / (loss) on inter scheme sales/transfer of		0.7	-	0.04	442 -	0.7	-	0.0	-	0.7	-	0.0	-
investment (iii) Income from profit / (loss) on sale of investment to third party		0.0	012	0.0	024	0.0	009	0.0	013	0.0	003		-
(iv) Transfer to revenue account			-		-		-		-		-		
from past years' reserve c. Aggregate of expenses,		0.0	2/13	0.0	01/	0.0	205	0.0	004	0.0	257	0.0	001
c. Aggregate of expenses, writeoff, amortisation and charges (excluding change in unrealised depreciation in investments)		0.0.	243	0.0	014	0.0	203	0.0	004	0.0	231	0.0	UUT
d. Net Income (excluding change in unrealised		0.6	806	0.04	452	0.6	824	0.0	203	0.6	764	0.0	032
depreciation in investments) e. Unrealised appreciation/ (depreciation) in value of investments		0.0	073	0.0	231	0.0	231	0.0	372	(0.0	056)	0.0	084
f. Redemption Price:						İ							
Highest Price													
G QD D		*10.7231 *10.7231 *10.7231	*10.7344 - *10.7344	10.0678 10.0678 10.0678	10.0684 - 10.0684	*10.7020 *10.7020 -	*10.7294 - *10.7294	10.0570 10.0570 -	10.0575 - 10.0575	*10.6577 *10.6577 *10.6577		10.0114 10.0114 10.0114	10.0115 10.0115 10.0115
Lowest Price		10.7251	10.7544	10.0070	10.0004	_	10.7254	-	10.0575	10.0577	10.0044	10.0114	10.0115
G QD D		10.0593 10.0593 10.0593	10.0601 - 10.0601	9.9792 9.9792 9.9792	9.9792 - 9.9792	10.0475 10.0475 -	10.0485 - 10.0485	10.0281 10.0281 -	10.0281 - 10.0281	10.0007 10.0007 10.0007	10.0012 10.0012 10.0012	10.0114 10.0114 10.0114	10.0115 10.0115 10.0115
Purchase Price: Highest Price G		*10.7231	*10.7344	10.0678	10.0684		*10.7294		10.0575	1	*10.6844	10.0114	10.0115
QD D Lowest Price		*10.7231 *10.7231	- *10.7344	10.0678 10.0678	- 10.0684	*10.7020 -	- *10.7294	10.0570 -	- 10.0575		*10.6844 *10.6844	10.0114 10.0114	10.0115 10.0115
G QD D * Refers to computed NAV		10.0593 10.0593 10.0593	10.0601 - 10.0601	9.9792 9.9792 9.9792	9.9792 - 9.9792	10.0475 10.0475 -	10.0485 - 10.0485	10.0281 10.0281 -	10.0281 - 10.0281	10.0007 10.0007 10.0007	10.0012 10.0012 10.0012	10.0114 10.0114 10.0114	10.0115 10.0115 10.0115
Price Earning Ratio													
Non-annualised Annualised		15.75 15.75	15.77 15.77	222.74 14.04	222.75 14.04	15.68 15.68	15.72 15.72	495.42 12.22	495.44 12.22	16.13 16.13	16.17 16.17	3,229.48 17.70	17.70
g. Ratio of expenses to average daily net assets by percentage		0.32%	0.22%	0.32%	0.22%	0.41%	0.16%	0.41%	0.16%	0.40%	0.15%	0.45%	0.20%
h. Ratio of gross income to average daily net assets by percentage (excluding transfer to revenue account from past years' reserve but including unrealised appreciation / depreciation on investments).		6.8	3%	11.C)4%	6.9	7%	23.3	38%	6.7	2%	21.0)4%

(1) G- Growth, QD- Quarterly Dividend, D- Dividend.

		DSPBRFMP - Se	eries 210 - 36M	DSPBRFMP - Se	eries 211 - 38M	DSPBRFMP - Se	eries 217 - 40M
	[at		at		at
		31.0 Regular	3.18 Direct	31.0 Regular	3.18 Direct	Regular	3.18 Direct
a. Net assets value, at the end of the year / period	G QD D	* 10.6247 * 10.6247 * 10.6247 * 10.6247	* 10.6486 * 10.6486 * 10.6486	* 10.6112 * 10.6112 * 10.6112 * 10.6112	* 10.6353 * 10.6353 * 10.6353	* 10.1761 * 10.1761 * 10.1761 * 10.1761	* 10.1819 * 10.1819 * 10.1819 * 10.1819
* Refers to computed NAV							
b. Gross Income							
(i) Income other than profit on sale of investments(ii) Income from profit / (loss) on inter scheme sales/transfer of		0.6	-	0.62	-	(0.0	
investment (iii) Income from profit / (loss) on sale of investment to third party		0.0	012	0.00	086	0.0	053
(iv) Transfer to revenue account from past years' reserve							
c. Aggregate of expenses, writeoff, amortisation and charges (excluding change in unrealised depreciation in investments)		0.0	156	0.02	201	0.0	027
d. Net Income (excluding change in unrealised		0.6	595	0.6	180	0.1	742
depreciation in investments) e. Unrealised appreciation/ (depreciation) in value of investments		(0.0	149)	0.00	095	0.0	064
f. Redemption Price:							
Highest Price G QD D Lowest Price G QD		* 10.6247 * 10.6247 * 10.6247 10.0046 10.0046	* 10.6486 * 10.6486 * 10.6486 10.0048 10.0048	* 10.6112 * 10.6112 * 10.6112 10.0066 10.0066	* 10.6353 * 10.6353 * 10.6353 10.0066 10.0066	* 10.1761 * 10.1761 * 10.1761 9.9987 9.9987	* 10.1819 * 10.1819 * 10.1819 10.0004 10.0004
D Purchase Price: Highest Price G		10.0046 * 10.6247	10.0048 * 10.6486	10.0066 * 10.6112	10.0066	9.9987	10.0004 * 10.1819
QD D Lowest Price		* 10.6247 * 10.6247	* 10.6486 * 10.6486	* 10.6112 * 10.6112	* 10.6353 * 10.6353	* 10.1761 * 10.1761	* 10.1819 * 10.1819
G QD D * Refers to computed NAV Price Earning Ratio		10.0046 10.0046 10.0046	10.0048 10.0048 10.0048	10.0066 10.0066 10.0066	10.0066 10.0066 10.0066	9.9987 9.9987 9.9987	10.0004 10.0004 10.0004
Non-annualised Annualised		16.65 15.78	16.68 15.81	17.60 16.06	17.64 16.10	58.45 13.77	58.48 13.78
g. Ratio of expenses to average daily net assets by percentage		0.36%	0.12%	0.38%	0.13%	0.30%	0.06%
h. Ratio of gross income to average daily net assets by percentage (excluding transfer to revenue account from past years' reserve but including unrealised appreciation / depreciation on investments).		6.7	3%	6.8	6%	7.7	3%

(1) G- Growth, QD- Quarterly Dividend, D- Dividend.

		DSPBRFMP - Se	eries 218 - 40M	DSPBRFMP - Se	eries 219 - 40M	DSPBRFMP - Se	ries 220 - 40M
			at		at		at
	-		3.18		3.18 Dive at	31.0 Begydar	
a. Net assets value, at the		Regular	Direct	Regular	Direct	Regular	Direct
end of the year / period	G QD D	* 10.1659 * 10.1659 * 10.1659	* 10.1710 * 10.1710 * 10.1710	* 10.1513 * 10.1513 * 10.1513	* 10.1555 * 10.1555 * 10.1555	* 10.1206 * 10.1206 * 10.1206	* 10.1233 - -
* Refers to computed NAV							
b. Gross Income(i) Income other than profit on		0.1	570	0.1	313	0.09	112
sale of investments		0.1	570	0.1	515	0.03	115
(ii) Income from profit / (loss) on			-		-		
inter scheme sales/transfer of							
investment							
(iii) Income from profit / (loss)		0.0	054	0.0	071	0.00)29
on sale of investment to third							
party (iv) Transfer to revenue account							
from past years' reserve			-		-	-	
c. Aggregate of expenses,		0.0	037	0.0	022	0.00	016
writeoff, amortisation and							
charges							
(excluding change in unrealised							
depreciation in investments) d. Net Income (excluding		0.1	587	0.1	362	0.0	20
change in unrealised		0.1	587	0.1	302	0.0	20
depreciation in investments)							
e. Unrealised appreciation/		0.0	101	0.0	185	0.03	302
(depreciation) in value of							
investments							
f. Redemption Price:							
Highest Price G		* 10 1650	* 10 1710	* 10 1510	* 10 1555	* 10.1206	* 10.1233
QD		* 10.1659 * 10.1659	* 10.1710 * 10.1710	* 10.1513 * 10.1513	* 10.1555 * 10.1555	* 10.1206	" TU. 1233
D		* 10.1659	* 10.1710	* 10.1513	* 10.1555	* 10.1206	
Lowest Price		10.1055	10.1710	10.1515	10.1555	10.1200	
G		9.9941	9.9952	9.9788	9.9790	9.9729	9.9730
QD		9.9941	9.9952	9.9788	9.9790	9.9729	-
D		9.9941	9.9952	9.9788	9.9790	9.9729	-
Purchase Price: Highest Price							
G		* 10.1659	* 10.1710	* 10.1513	* 10.1555	* 10.1206	* 10.1233
QD		* 10.1659	* 10.1710	* 10.1513	* 10.1555	* 10.1206	-
D		* 10.1659	* 10.1710	* 10.1513	* 10.1555	* 10.1206	-
Lowest Price G		9.9941	9.9952	9.9788	9.9790	9.9729	9.9730
QD		9.9941	9.9952	9.9788	9.9790	9.9729	9.9750
D		9.9941	9.9952	9.9788	9.9790	9.9729	-
* Refers to computed NAV		5.55 11	5.5552	5.5700	5.5750	515725	
Price Earning Ratio							
Non-annualised		64.06	64.09	74.53	74.56	109.18	109.20
Annualised		13.16	13.17	12.66	12.67	11.96	11.97
g. Ratio of expenses to		0.32%	0.07%	0.33%	0.08%	0.36%	0.11%
average daily net assets by							
percentage h. Ratio of gross income	\vdash		<u> </u>		1		
to average daily net assets							
by percentage (excluding							
transfer to revenue account		Q 2	4%	Q 1	9%	11.3	1%
from past years' reserve		0.5	170		570		170
						1	
but including unrealised appreciation / depreciation							

(1) G- Growth, QD- Quarterly Dividend, D- Dividend.

		DSPBRFMP - Se	eries 221 - 40M	DSPBRFMP - S	eries 222 - 3M	DSPBRFMP - Se	eries 223 - 39M
			at		at		at
		Regular	3.18 Direct	Regular	3.18 Direct	Regular	3.18 Direct
a. Net assets value, at the end of the year / period	G QD D	* 10.1360 * 10.1360 * 10.1360	* 10.1382 * 10.1382 * 10.1382	* 10.0815 * 10.0815 * 10.0815 * 10.0815	* 10.0825 * 10.0825 * 10.0825 * 10.0825	* 10.0951 * 10.0951 * 10.0951 * 10.0951	* 10.0963 - * 10.0963
* Refers to computed NAV							
b. Gross Income (i) Income other than profit on		0.0	774	0.0	CO 4		486
sale of investments		0.0	//4	0.0	004	0.0	400
(ii) Income from profit / (loss) on			-	0.0	002		-
inter scheme sales/transfer of							
investment (iii) Income from profit / (loss) on sale of investment to third party		0.0	016		-	0.0	010
(iv) Transfer to revenue account			-		-		-
from past years' reserve c. Aggregate of expenses,		0.0	021	0.0	008	0.0	005
(excluding change in unrealised depreciation in investments)		0.0	021	0.0	008	0.0	003
d. Net Income (excluding change in unrealised		0.0	769	0.0	678	0.0	491
depreciation in investments)							
e. Unrealised appreciation/ (depreciation) in value of investments		0.0	610	0.0	147	0.0	472
f. Redemption Price:							
Highest Price							
G		* 10.1360	* 10.1382	* 10.0815	* 10.0825	* 10.0951	* 10.0963
QD D		* 10.1360	* 10.1382	* 10.0815	* 10.0825	* 10.0951	+ 10 0062
Lowest Price		* 10.1360	* 10.1382	* 10.0815	* 10.0825	* 10.0951	* 10.0963
G		9.9929	9.9931	10.0162	10.0163	10.0235	10.0235
QD		9.9929	9.9931	10.0162	10.0163	10.0235	-
D		9.9929	9.9931	10.0162	10.0163	10.0235	10.0235
Purchase Price: Highest Price G		* 10.1360	* 10.1382	* 10.0815	* 10.0825	* 10.0951	* 10.0963
QD		* 10.1360	* 10.1382	* 10.0815	* 10.0825	* 10.0951	-
D Lowest Brise		* 10.1360	* 10.1382	* 10.0815	* 10.0825	* 10.0951	* 10.0963
Lowest Price G		9.9929	9.9931	10.0162	10.0163	10.0235	10.0235
QD		9.9929	9.9931	10.0162	10.0163	10.0235	-
D		9.9929	9.9931	10.0162	10.0163	10.0235	10.0235
* Refers to computed NAV Price Earning Ratio							
Non-annualised		131.81	131.84	148.69	148.71	206.02	206.05
Annualised g. Ratio of expenses to		<u>11.92</u> 0.46%	<u>11.92</u> 0.21%	11.00 0.25%	11.00 0.10%	10.72 0.34%	10.73 0.09%
average daily net assets by percentage		0.4070	0.21/0	0.2570	0.1070	0.2470	0.0570
h. Ratio of gross income to average daily net assets by percentage (excluding transfer to revenue account from past years' reserve but including unrealised appreciation / depreciation on investments).		15.3	38%	11.1	10%	18.4	17%

(1) G- Growth, QD- Quarterly Dividend, D- Dividend.

	DSPBRFMP - Series 224 -		eries 224 - 39M	DSPBRFMP - Series 226 - 39M As at 31.03.18		DSPBRFMP - Series 227 - 39M As at 31.03.18	
		As at 31.03.18					
		Regular	3.18 Direct	Regular	3.18 Direct	Regular	3.18 Direct
a. Net assets value, at the end of the year / period	G QD D	* 10.0653 * 10.0653 * 10.0653	* 10.0663 * 10.0663 -	* 10.0425 * 10.0425 * 10.0425 * 10.0425	* 10.0428 * 10.0428 -	* 10.0212 * 10.0212 * 10.0212 * 10.0212	* 10.0214 - * 10.0214
* Refers to computed NAV							
b. Gross Income (i) Income other than profit on sale of investments (ii) Income from profit / (loss) on inter scheme sales/transfer of investment		0.0358 0.0001		0.0185 -		0.0096	
(iii) Income from profit / (loss) on sale of investment to third party (iv) Transfer to revenue account from past years' reserve		0.0031		0.0023		0.0004	
c. Aggregate of expenses, writeoff, amortisation and charges (excluding change in unrealised depreciation in investments)		0.0003		0.0002		0.0002	
d. Net Income (excluding change in unrealised depreciation in investments)		0.0387		0.0206		0.0098	
e. Unrealised appreciation/ (depreciation) in value of investments		0.0276		0.0221		0.0115	
f. Redemption Price: Highest Price G QD D Lowest Price		* 10.0653 * 10.0653 * 10.0653	* 10.0663 * 10.0663 -	* 10.0425 * 10.0425 * 10.0425	* 10.0428 * 10.0428 -	* 10.0212 * 10.0212 * 10.0212	* 10.0214 - * 10.0214
G QD D		10.0234 10.0234 10.0234	10.0236 10.0236 -	10.0292 10.0292 10.0292	10.0292 10.0292 -	* 10.0212 * 10.0212 * 10.0212	* 10.0214 - * 10.0214
Purchase Price: Highest Price G QD D Lowest Price G		* 10.0653 * 10.0653 * 10.0653 10.0234	* 10.0663 * 10.0663 - 10.0236	* 10.0425 * 10.0425 * 10.0425 10.0425	* 10.0428 * 10.0428 - 10.0292	* 10.0212 * 10.0212 * 10.0212 * 10.0212	* 10.0214 - * 10.0214 * 10.0214
QD D * Refers to computed NAV Price Earning Ratio Non-annualised		10.0234 10.0234 261.44	10.0236 - 261.46	10.0292 10.0292 485.14	10.0292 - 485.16	* 10.0212 * 10.0212 1,022.57	* 10.0214 1,022.59
Annualised g. Ratio of expenses to average daily net assets by percentage		<u>11.46</u> 0.30%	<u>11.46</u> 0.05%	7.97 0.33%	7.98 0.08%	11.21 0.41%	11.21 0.16%
h. Ratio of gross income to average daily net assets by percentage (excluding transfer to revenue account from past years' reserve but including unrealised appreciation / depreciation on investments).		15.12%		26.01%		19.62%	

(1) G- Growth, QD- Quarterly Dividend, D- Dividend.

this page is left Blank



DSP BLACKROCK

difficult at times, exhilirating at others. But if you remain is as long as possible. Once again, just like this message future. A bright future, but one that is yet to be written Start a SIP today. It's a great exercise. Like this message, message, you could have taken a simple decision that it will have ups and downs, twists and turns. It will be patient, it will offer the potential to be rewarding too Just make sure that the time period your SIP runs for has the potential to change the shape of your entire And relax: A little neck exercise never hurt anyone :) Dear reader, in the time it will take you to read this

Book-Post

DSP BLACKROCK MUTUAL FUND

Visit: www.dspblackrock.com Toll Free Number: 1800 200 4499 Email: service@dspblackrock.com

If undelivered, please return to: Manipal Technologies Ltd., Shivalli Industrial Area, Commercial Printing Division – Unit 5, Manipal - 576104

We request our unit holders to regularly update their KYC information in terms of Rule 9 of Prevention of Money Laundering (Maintenance of Records) Rules, 2005. Unit holders may contact any of the offices of DSP BlackRock Mutual Fund or the Registrars CAMS or visit www.dspblackrock.com for assistance. Your co-operation will help us to serve you better.

Have you registered for **OTM** yet?

OTM is a revolutionary payment method. By signing up for OTM, you will no longer need to sign a cheque, use a card or even transfer funds online while investing with us!

Invest via your mobile SMS us on 9266277288



Invest via our website ww.dspblackrock.com/invest



Invest traditionally using an application form without a cheque

How does it work?

OTM is a simple authorization from you to your bank to debit your account up to a chosen upper limit when you invest with DSP BlackRock. So whether you invest with us online or through an application form, simply choose 'OTM' as mode of payment and you're done.

Sign up today by filling the OTM form available on dspblackrock.com/OTM or submit through your distributor or at our offices.

Haven't updated your E-mail ID or Mobile number yet? Please fill the form overleaf to update your latest details.

DSP BLACKROCK MUTUAL FUN

Mutual Fund investments are subject to market risks, read all scheme related documents carefully.