ANNUAL REPORT

2015-2016

DSP BLACKROCK MUTUAL FUND

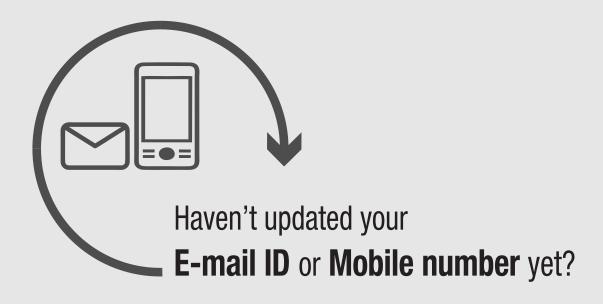
DUAL ADVANTAGE FUNDS

DSP BLACKROCK 3 YEARS CLOSE ENDED EQUITY FUND

DSP BLACKROCK RGESS* FUND - SERIES 1

A close ended equity scheme investing in eligible securities as per *Rajiv Gandhi Equity Savings Scheme, 2012

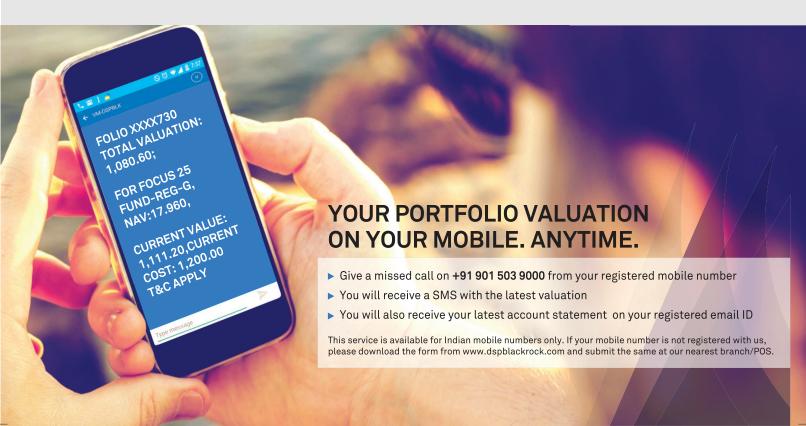
dspblackrock.com



You may be missing out on critical account related information such as transaction alerts and updates!

Please update your contact details in the Customer Details Updation
Form on the last page of this annual report or visit

dspblackrock.com/update, and then send it to any of our branches.




CO160701

DSP AR Common_02-04 Cover



CONTENTS

UNITHOLDER INFORMATION REPORT	2
AUDITORS' REPORT	101
BALANCE SHEET	102
REVENUE ACCOUNT	104
SCHEDULES FORMING PART OF THE BALANCE SHEET	110
SCHEDULES FORMING PART OF THE REVENUE ACCOUNT	128
NOTES TO ACCOUNTS	129
CASH FLOW STATEMENT	153
PERSPECTIVE HISTORICAL PER UNIT STATISTICS	158



UNITHOLDER INFORMATION REPORT **DSP BlackRock Mutual Fund** Mafatlal Center, 10th Floor, Nariman Point, Mumbai – 400 021

The Directors of DSP BlackRock Trustee Company Pvt. Ltd. ('the Trustee Company' or 'Trustee') have the pleasure of presenting the 19th Annual Report of DSP BlackRock Mutual Fund for the financial year 2015-16 along with the audited financial statements of the schemes for the financial year ended on March 31, 2016.

BRIEF BACKGROUND OF THE TRUST, SPONSORS, TRUSTEE COMPANY AND ASSET MANAGEMENT COMPANY

a. DSP BLACKROCK MUTUAL FUND

DSP BlackRock Mutual Fund ('DSPBRMF' or 'the Fund') was set up as a Trust on December 16, 1996 in accordance with the provisions of the Indian Trusts Act, 1882, with DSP BlackRock Trustee Company Pvt. Ltd., as a Trustee and is duly registered under the Indian Registration Act, 1908.

b. SPONSORS

The Fund is sponsored by DSP ADIKO Holdings Pvt. Ltd. & DSP HMK Holdings Pvt. Ltd. (collectively) and BlackRock Inc. DSP ADIKO Holdings Pvt. Ltd. & DSP HMK Holdings Pvt. Ltd. (collectively) and BlackRock Inc. are the Settlors of the Mutual Fund trust. The Settlors have entrusted a sum of ₹ 1 lakh to the Trustee as the initial contribution towards the corpus of the

DSP ADIKO Holdings Pvt. Ltd. and DSP HMK Holdings Pvt. Ltd. are companies incorporated in 1983 under the Companies Act, 1956 and are also registered with the Reserve Bank of India as non-deposit taking Nonbanking Finance Companies. These companies have been functioning as investment companies.

BlackRock is a truly global firm that combines the benefits of worldwide reach with local service and relationships. It has a deep presence in every major capital market in the world, which results in greater insights into increasingly interconnected financial markets. Managing assets for investors in North and South America, Europe, Asia, Australia, the Middle East and Africa, BlackRock as on March 31, 2016 employs more than 12000 talented professionals and maintains offices in more than 30 countries around the world. BlackRock's investor base includes corporate, public, union and industry pension plans; governments; insurance companies; third-party mutual funds; endowments; foundations; charities; corporations; official institutions; sovereign wealth funds; banks; financial professionals; and individuals worldwide. As on March 31, 2016, BlackRock manages assets worth USD 4.74 trillion.

c. DSP BLACKROCK TRUSTEE COMPANY PVT. LTD.

The Trustee Company is the exclusive owner of the Trust Fund and holds the same in trust for the benefit of the unit holders. The Trustee Company has entered into an Investment Management Agreement dated December 16, 1996 with DSP BlackRock Investment Managers Pvt. Ltd. ('the AMC') appointing the AMC as the Investment Manager for all the schemes of DSPBRMF. DSPBRMF was registered with SEBI on January 30, 1997. The Trustee Company has been discharging its duties and carrying out the responsibilities as provided in the SEBI (Mutual Funds) Regulations, 1996 ('Regulations') and the Trust Deed. The Trustee Company seeks to ensure that the Fund and the schemes floated thereunder are managed by the AMC in accordance with the Objectives of the Scheme, provisions of Trust Deed, Investment Management Agreement, the Regulations and guidelines issued by SEBI, the Association of Mutual Funds in India ('AMFI') and other regulatory agencies.

Directors of DSP BlackRock Trustee Company Pvt. Ltd.

- Mr. Shitin D. Desai Mr. Desai served as Executive Vice Chairman of DSP Merrill Lynch Ltd. and is one of its Founding Directors and serves on the Board of Directors of various companies.
- Mr. S. S. Thakur Mr. Thakur was the Chairman of HDFC Bank Ltd. and also of Central Depository Services (India) Ltd. He currently serves on the Board of Directors of various other companies.
- Ms. Tarjani Vakil Ms. Vakil was Chairperson and Managing Director of Export Import Bank of India from 1993 to 1996 and serves on the Board of Directors of various other companies.
- Mr. S. Doreswamy Mr. Doreswamy is a financial consultant, with an experience of about 35 years in commercial banking, preceded by practice as a High Court Advocate for about 3 years. Mr. Doreswamy was Chairman and Managing Director of Dena Bank and Central Bank of India and serves on the Board of various other companies.
- Mr. T. S. Krishnamurthy Mr. Krishnamurthy, former Chief Election Commissioner of India, has had a distinguished career in the Government of India, spanning over 36 years. He has been appointed as Chairman of Central Depository Services (India) Limited w.e.f. May 30, 2016. He has also served the Income Tax department in various capacities and was also appointed Secretary, Department of Company Affairs, Government of India.
- Mr. S. S. N. Moorthy Mr. Moorthy was a member of the Securities Appellate Tribunal in Mumbai during the period January 2011 to December 2012. He also served as Chairman of the Board of the Central

Board of Direct Taxes, New Delhi during January 2009 to December 2010. He was also a member of the Central Board of Direct Taxes, New Delhi and served as Director General of Income Tax (Investigation). During July 1997 to July 2006, he served as Commissioner of Income Tax. Tamil Nadu & Kerala.

d. DSP BLACKROCK INVESTMENT MANAGERS PVT. LTD.

DSP BlackRock Investment Managers Pvt. Ltd. ('the AMC') is a company registered under the Companies Act, 1956 and has been set up to act as registered under the Companies Act, 1956 and has been set up to act as the Asset Management Company to the Fund. In terms of the Investment Management Agreement ('IMA') dated December 16, 1996, entered into between the Trustee Company and the AMC, the AMC has been appointed as the Investment Manager to the Fund. BlackRock Advisors Singapore Pte. Ltd., a wholly owned subsidiary of BlackRock Inc. holds 40% of the shareholding of the AMC and the balance 60% shares are held by DSP ADIKO Holdings Pvt. Ltd. and DSP HMK Holdings Pvt. Ltd. The Investment Manager was approved by SEBI to act as the AMC for the Fund vide letter no. IIMARP/201/97 dated January 30. 1997. The AMC manages vide letter no. IIMARP/201/97 dated January 30, 1997. The AMC manages the schemes of the Fund in accordance with the provisions of the IMA, the Trust Deed, the Regulations, the objectives of each scheme, directions and guidelines issued by the SEBI, the Stock Exchanges, the AMFI and other regulatory agencies. The AMC also provides non-binding advisory services to pooled offshore funds and manages schemes of DSP BlackRock Alternative Investments Fund - Category III. The AMC is a sponsor to DSP BlackRock Pension Funds Pvt. Ltd., which was registered as a Pension Fund Manager with the Pension Fund Regulatory & Development Authority of India (PFRDA') till July 31, 2014, to manage funds under the National Pension Scheme for the Private Sector.

Directors of DSP BlackRock Investment Managers Pvt. Ltd.

- Mr. Hemendra Kothari Mr. Kothari was Chairman of DSP Merrill Lynch Limited and is ex-President of BSE Ltd. He currently serves on the Board of various other companies.
- Mr. K. R. V. Subrahmanian Late Mr. Subrahmanian was a Management Consultant and was on the Board of various well-known companies in India. (Mr. Subrahmanian ceased to be a director w.e.f. February 5,
- Dr. Omkar Goswami Dr. Goswami is the Founder and Chairman of CERG Advisory Pvt. Ltd. ('CERG'). CERG primarily provides corporate advisory services, consulting services and research for companies and industries in India and abroad.
- Mr. Ranjan Pant Mr. Pant is a global Management Consultant advising CEOs/Boards on Strategy and Change Management.
- Mr. Piyush Mankad Mr. Mankad is a retired civil servant with a distinguished career of over 40 years in the prestigious Indian Administrative Service.
- Mr. Uday Khanna Mr. Khanna is former President of the Bombay Chamber of Commerce & Industry and is non-executive Chairman of Bata India Ltd. He was Managing Director & CEO of Lafarge India Pvt. Ltd. from July 2005 to July 2011. He also serves on the Board of Directors of various other companies.
- Mr. Laurence Fink Mr. Fink has been Chairman and Chief Executive Officer of BlackRock since its formation in 1998 and of BlackRock's predecessor entities since 1988. Mr. Fink also leads BlackRock's Global Executive Committee (Mr. Fink ceased to be a director w.e.f. February 3. 2016).
- Ms. Susan Wagner Ms. Wagner is a member of BlackRock's Board of Directors. Ms. Wagner retired as a Vice-Chairman of BlackRock in June 2012. In addition to serving as Vice-Chairman, Ms. Wagner also served as a member of BlackRock's Global Executive Committee and Global Operating Committee. Ms. Wagner previously served as BlackRock's Chief Operating Officer and Head of Corporate Strategy.
- Mr. Ryan Stork Mr. Stork, Senior Managing Director is Head of Asia Pacific for BlackRock. Mr. Stork is responsible for all business activity in the region, which includes Greater China, Japan, Australia, Singapore, India and Korea. Mr. Stork is also a member of BlackRock's Global Executive and Global Operating Committees.
- Mr. Michael Timothy Marquardt Mr. Marquardt, Managing Director, is the Chief Operating Officer of BlackRock's Asia-Pacific business.
- Mr. Quintin Price (Alternate Director to Mr. Laurence Fink) Mr. Price was Global Head of the Alpha Strategies Group and served as a member of the BlackRock's Global Executive Committee and the Global Operating Committee. (Mr. Price ceased to be a director w.e.f. July 1, 2015)
- Mr. John Richard Kushel (Alternate Director to Ms. Susan Wagner) -Mr. Richard Kushel is Chief Product Officer and Global Head of the Strategic Product Management group of BlackRock. Mr. Richard Kushel is also a member of the Global Executive Committee and Global Operating Committee of BlackRock. He also oversees the BlackRock Investment Institute and the firm's Corporate Governance and Responsible Investment teams. (Mr. Kushel ceased to be a director w.e.f. January 31, 2016)



Mr. David Graham (Alternate Director to Mr. Ryan Stork) - Mr. Graham, has been appointed as a Senior Advisor for BlackRock Asia Pacific business w.e.f. May 11, 2016. Prior to this assignment, he served as Managing Director and Head of BlackRock's Family Offices, Charities and Endowments business in EMEA. He was also previously responsible for BlackRock's joint ventures in India and mainland China, as well as earlier ventures in Thailand and Taiwan. (Mr. Graham ceased to be a director w.e.f. January 31, 2016)

MARKET REVIEW

a. Bond Market: 2015 - 16

The short maturity bond yields declined further in Financial Year 2016 as the Reserve Bank of India maintained its easing bias and reduced the Repo Rate further by additional 100 basis points through the financial year

The first quarter of the financial year witnessed sluggish movement in government bond yields as market participants braced for a sub-par monsoon and its likely negative impact on food prices. However, the government's timely measures to address supply-side concerns as well as lower-than-expected increase in the minimum support prices (MSP) for paddy managed to contain food inflation.

The second quarter of the financial year witnessed a sharp fall in crude prices. Crude oil prices fell from around \$60 per barrel at the beginning of the quarter to a low of \$40 per barrel amid a significant supply-demand mismatch in the commodity complex and sharp reduction in consumption from China. This caused producer prices, which were already exhibiting a deflationary trend, to fall further. India's wholesale price index, a measure of producer prices, suggested that the index fell from around -2% year on year in June 2015 to around -5% year on year in August 2015.

The third quarter of the financial year witnessed a larger-than-expected cut of 50 basis points in the Repo Rate to 6.75% by the RBI. The RBI's decision to frontload a large rate cut contributed to some improvement in sentiment amid a sharp increase of balance-sheet stress of commodity-related entities and PSU banks due to rising NPAs and resultant weakening of the credit profile for some of these players. This contributed to widening of credit spreads for some entities with long-term credit rating below AA

The government bond yield curve steepened in the second-half of the financial year amid a sudden increase in the supply of State Development Loans (SDL) to finance the borrowings of their power distribution companies (Discom) under the government sponsored plan (UDAY).

Yields of government bonds with maturity above 20 years hardened as market participants found more value in State Development Loans. This is despite the RBI commencing the much anticipated government bond purchases from the secondary market. Thus, the RBI infused around ₹85,000 crore of liquidity in the banking system in the second-half of the Financial Year 2016 with the aim of improving banking system liquidity.

Long-term government bond yields declined sharply from February 29, 2016 onwards after the Finance Minister announced in the Budget that he would be maintaining the 3.5% fiscal deficit target for Financial Year 2017 in the Union Budget, as against market expectations of an upward revision in the fiscal deficit target in order to support counter-cyclical government spending amid indications of a decline in private sector spending. The benchmark 10Y government bond yield declined from a peak of around 7.87% ahead of the Union Budget to close the year at around 7.47% on March 31, 2016. The benchmark 30Y government bond yield declined by around 58 basis points to close the year at around 7.92% on March 31,

Liquid, Ultra-Short-Term, Short Term and Credit Opportunities Funds, which generally maintain their average maturities up to 5 years, benefited from the decline in the yields. These category of funds generated average returns ranging from around 8% to 8.7% on a one-year basis as on March 31, 2016. At the same time, income funds, dynamic funds and gilt funds under-performed these funds due to unanticipated steepening of the yield curve. These category of funds generated average returns between 5.6% to 6.1% on a one-year basis as on March 31, 2016.

b. Equity Market: 2015 - 16

In the financial year 2015-16, the S&P BSE SENSEX Index was down around -9.4% in INR terms and -14.62% in USD terms. After a stellar performance in 2014, Indian equities got off to a flying start in 2015 with the S&P BSE SENSEX and Nifty 50 indices soaring to new highs in March 2015. Positive global cues (expected QE in the Euro zone and accelerating growth in the US), surprise rate cuts by the Reserve Bank of India (RBI) and India's sovereign rating outlook upgrade (to positive from stable) in March enthused market participants. The government showed its commitment on economic reforms by taking the ordinance route to make tough decisions (mining and coal auctions) due to the lack of majority in the Upper House of the Parliament. The government's Budget (2015-16) was a well balanced document with a clear focus on reviving economic growth (through investments), simplifying the current tax regime, attracting capital, both domestic and foreign. The Finance Minister laid out a clear capital, both domestic and loreign. The fillative millister late out a clear roadmap with a particular focus on infrastructure, fiscal consolidation, ease of doing business and empowerment of states. The positive momentum however reversed post the March peak with the unfolding of events, both domestically and globally. Weakness in the Chinese stock market, Yuan devaluation, nervousness around the Fed interest rate lift-off and risk of a

global growth slow-down impacted equity markets across the globe, India was no exception. Below normal monsoons and weak quarterly earnings (June and September quarter earnings) weighed on market sentiment. However, the government continues to be on the path of policy reforms, Steps taken by the government to contain inflation (limit minimum support prices (MSP) to 5%, direct cash transfers of subsidies, actively use buffer food grain stock) led to a sharp fall in food inflation over the last fifteen months, resulting in a better than expected outcome on CPI and WPI. This helped the RBI to cut interest rates further, with a cumulative decline of 125 bps for the period under review.

INVESTMENT OBJECTIVES & PERFORMANCE OF THE SCHEMES

Investment Objectives, one year and since inception performance vis-à-vis its benchmarks, closing Assets under Management ('AuM') as on March 31, 2016 for all open ended schemes of the Fund and DSP BlackRock 3 Years Close Ended Equity Fund are given in Annexure IA to this Report. Investment Objectives, one year and since inception performance vis-à-vis its benchmarks, closing Assets under Management ('AuM') as on March 31, 2016 for all Fixed Maturity Plans, Fixed Term Plans and Dual Advantage Funds are given in Annexure IB to this Report.

BRIEF COMMENTARY ON ONE YEAR AND SINCE INCEPTION SCHEME PERFORMANCE

A. EQUITY SCHEMES

- a. DSP BLACKROCK EQUITY FUND: The scheme underperformed its benchmark (Nifty 500 Index) over the last financial year. The underperformance was mainly due to sector selection. The sector positions which aided relative performance were overweight positions in materials, consumer discretionary, utilities along with underweight positions in financials and telecom. Underweight positions in consumer staples, healthcare and information technology detracted from relative performance. The scheme has outperformed its benchmark since inception.
- b. DSP BLACKROCK TECHNOLOGY.COM FUND: The scheme outperformed its benchmark (S&P BSE TEcK Index) over the last financial year. The outperformance can be attributed to the scheme's overweight position in information technology, along with an underweight position in the telecom sector. The scheme also outperformed its benchmark since inception.
- BLACKROCK OPPORTUNITIES FUND: The outperformed its benchmark (Nifty 500 Index) over the last financial year. Stock selection and sector allocation both aided the scheme's relative performance versus its benchmark. The sector positions which added to relative performance were overweight in materials, energy, healthcare and consumer discretionary. The scheme also outperformed its benchmark since inception.
- d. DSP BLACKROCK TOP 100 EQUITY FUND: The scheme marginally outperformed its benchmark (S&P BSE 100 Index) over the last financial year. The outperformance was mainly due to the scheme's stock selection, while sector allocation was a detractor. Overweight positions in financials, energy and consumer discretionary along with underweight positions in materials, telecom and utilities positively impacted performance. The scheme also outperformed its benchmark since inception.
- e. DSP BLACKROCK INDIA T.I.G.E.R. FUND (The Infrastructure Growth and Economic Reforms Fund): The scheme underperformed its benchmark (S&P BSE 100 Index) over the last financial year. The underperformance can largely be attributed to the scheme's underweight positions in information technology and consumer staples (which are outside the ambit of the scheme's investment objective). The scheme's overweight positions in energy and materials, and underweight positions in financials and telecom aided relative performance. The scheme has outperformed its benchmark since inception.
- f. DSP BLACKROCK SMALL AND MID CAP FUND: The scheme outperformed its benchmark (Nifty Free Float Midcap 100 Index) over the last financial year. The outperformance was mainly due to the scheme's stock selection. The sector positions which added to relative performance were overweight positions in consumer discretionary, industrials and financials, along with stock specific underweight positions in utilities and energy sectors. The scheme also outperformed its benchmark since inception.
- g. DSP BLACKROCK TAX SAVER FUND: The scheme significantly outperformed its benchmark (Nifty 500 Index) over the last financial year. The outperformance was predominantly driven by stock selection. The sector positions which added to relative performance were overweight positions in energy, consumer discretionary, materials and industrials while underweight positions in financials and telecom also aided relative performance. The scheme also outperformed its benchmark since inception
- h. DSP BLACKROCK MICRO CAP FUND: The scheme significantly outperformed its benchmark (S&P BSE Small Cap) mainly driven by superior stock selection. Stocks within the materials, chemicals, industrials and information technology sectors positively impacted

performance. The scheme has outperformed its benchmark since inception.

- i. DSP BLACKROCK NATURAL RESOURCES AND NEW ENERGY FUND: The scheme outperformed its benchmark (Composite Benchmark comprising 35% S&P BSE Oil & Gas Index, 30% S&P BSE Metals Index, 35% MSCI World Energy Index 10/40 Net Total Return – Net & Expressed in INR; Normalised values) over the last financial year. Stock specific overweight positions in downstream energy and gas utility companies positively contributed to performance. The scheme also outperformed its benchmark since inception.
- j. DSP BLACKROCK FOCUS 25 FUND: The scheme outperformed its benchmark (S&P BSE 200 Index) over the last financial year. The outperformance was predominantly driven by stock selection. Stocks within the consumer discretionary (mainly commercial vehicles and two wheelers), consumer staples, and downstream energy companies positively contributed to performance. The scheme also outperformed its benchmark since inception.
- k. DSP BLACKROCK 3 YEARS CLOSE ENDED EQUITY FUND: The scheme outperformed its benchmark (Nifty 500 Index) over the last financial year. The outperformance was mainly due to stock selection within materials, consumer discretionary and financials sectors.
- DSP BLACKROCK EQUITY SAVINGS SCHEME FUND: The scheme was launched on March 8, 2016 and units were allotted on March 28, 2016. The portfolio was under construction till March 31, 2016.

B. FUND OF FUNDS SCHEMES

- a. DSP BLACKROCK WORLD GOLD FUND: The scheme underperformed its benchmark (FTSE Gold Mines Index) over the last financial year and has outperformed its benchmark since its inception. The performance over this period was dominated by the final three months during which, the underlying scheme underweight to some of the more gold price sensitive, higher beta companies, detracted significantly from relative performance. Among those was its underweight position in Barrick Gold, one of the major gold miners. The company showed considerable sensitivity to the change in the gold price (rallying +153% over the 6 months), likely due to the company's significant financial leverage. During the period the company recorded solid operating results; cost guidance for 2016 was adjusted lower, given the favourable foreign exchange and fuel price movements while production guidance was maintained.
- b. DSP BLACKROCK WORLD ENERGY FUND: The scheme underperformed its benchmark (Composite Benchmark = 70.00% MSCI World Energy 10/40 Net Total Return & 30.00% MSCI World (Net) Net & Expressed in INR; Normalised Values) over the last financial year. The scheme also underperformed its benchmark since inception. Underperformance in the underlying scheme was primarily driven by a negative effect from sub-sector allocation. Early in the period, it was our view was that the oil market was starting to react meaningfully to lower prices and the rebalancing process was underway, with US production showing signs of wavering. On the back of this view, we increased the portfolio's oil price sensitivity, adding to our overweight to E&Ps and increasing our underweight to integrateds. As the period progressed the recovery proved slower than expected, largely due to higher-than-expected supply from within OPEC, and the oil price sensitivity we added to the portfolio early in the period detracted from relative performance. Overweight positions in E&Ps Devon Energy, Marathon Oil and Encana were all among the worst performers.
- c. DSP BLACKROCK WORLD MINING FUND: The scheme underperformed its benchmark (Euromoney Global Mining Constrained Weights Net Total Return Index) over the last financial year. The scheme also underperformed its benchmark since inception. Performance of the underlying scheme was primarily driven by positive sub-sector allocation during the period; for example, the fund's underweight to both the coal sub-sector and the diversified mining companies contributed to positive relative returns. However, stock selection had a negative impact leading to overall underperformance.
- d. DSP BLACKROCK WORLD AGRICULTURE FUND: The scheme outperformed its benchmark (DAX Global Agribusiness Index) over the last financial year. The scheme has outperformed its benchmark since inception as well. The underlying fund's performance was driven by sub-sector allocation as stock selection had a negative impact. The fund's downstream bias was the key positive contributor as crop prices remained under pressure. Downstream agricultural companies such as grain handlers and protein producers are able to benefit from higher crop volumes and lower prices. Overweights to the protein producers, supply chain and health & wellness sub-sectors notably benefitted relative performance.
- e. DSP BLACKROCK US FLEXIBLE EQUITY FUND: The scheme underperformed its benchmark (Russell 1000 Index) over the last financial year. The scheme has outperformed its benchmark since inception as well. The underlying scheme's exposure to financials was the prime detractor from performance due to weakness among bank holdings. The scheme underweights to telecommunication services and utilities weighed on relative returns as the defensive sectors

- were key beneficiaries during the recent market tumult. Information technology (IT) selection was an additional drag for the fund. On the positive side, a consumer staple was the main contributor to relative performance.
- f. DSP BLACKROCK DYNAMIC ASSET ALLOCATION FUND: The scheme outperformed its benchmark (CRISIL Balanced Fund Aggressive Index) during the last financial year, but is underperforming the benchmark since its inception. The scheme uses the yield gap model to allocate assets between equity and debt. Based on this model, the recommended asset allocation of the scheme (as of March 31, 2016) is as follows: Equity 40%, Debt: 60%. The equity allocation of the scheme been invested in DSP BlackRock Equity Fund and DSP BlackRock Top 100 Equity Fund and the debt allocation of the scheme has been invested in DSP BlackRock Short Term Fund, DSP BlackRock Strategic Bond Fund and DSP BlackRock Money Manager Fund. The equity allocation, which was maintained at 10% till August, 2015 increased to 40% by September, 2015. The primary reason for the scheme's outperformance versus the benchmark has been the relatively lower equity allocation maintained by the scheme in a declining equity market during the early part of the financial year.
- g. DSP BLACKROCK GLOBAL ALLOCATION FUND: The scheme underperformed its benchmark (Composite Benchmark = (36% S&P 500 Composite; 24% FTSE World (ex-US); 24% ML US Treasury Current 5 Year; 16% Citigroup Non-USD World Government Bond Index); Normalised Values) during the last financial year. The scheme also underperformed its benchmark since inception. The underlying scheme underweight to fixed income has been one of the primary detractors. Currency management, notably an overweight to the US dollar, also detracted from performance. Within equities, an overweight to Japan and an underweight to the United States also detracted from performance. From a sector perspective, stock selection in information technology (IT), industrials, financials, consumer discretionary and telecommunications services, as well as an underweight to consumer staples, negatively impacted performance. Within equities, an overweight to precious metals, notably gold mining companies, positively contributed to performance.

C. HYBRID SCHEMES

- a. DSP BLACKROCK BALANCED FUND: The scheme outperformed its benchmark (CRISIL Balanced Fund Index Aggressive Index) over the last financial year. Since inception performance comparison with the benchmark is not available as the Crisil Balanced Fund Index was not available at the time of inception of the fund. The current benchmark for the fund (CRISIL Balanced Index) was not in existence and therefore Stock specific overweight position in discretionary, financials, healthcare along with an underweight in staples positively contributed to performance.
- b. DSP BLACKROCK MIP FUND (Monthly income is not assured and is subject to availability of distributable surplus): The scheme underperformed its benchmark (CRISIL MIP Blended Index) during the financial year. The underperformance was mainly driven by stock specific overweight position in industrials, materials and financials. Since inception, the scheme has outperformed its benchmark.

D. INCOME SCHEMES

- a. DSP BLACKROCK BOND FUND: The scheme underperformed its benchmark (CRISIL Composite Bond Fund Index) in the last financial year. The schemes underperformance can be attributed to maintaining a very high credit quality portfolio and to an unexpected steepening of yield curve at the longer end. The first NAV of the scheme was released on April 29, 1997 whereas the scheme's benchmark, CRISIL Composite Bond Fund Index was launched on March 31, 2002. Hence it is not possible to compute benchmark relative performance since the inception of the scheme. However amongst the peer group, this scheme has good relative performance.
- b. DSP BLACKROCK LIQUIDITY FUND: The scheme outperformed its benchmark (CRISIL Liquid Fund Index) in the last financial year. The scheme had invested in liquid money market instruments such as bank Certificate of Deposit, Commercial Papers and Treasury Bills with residual maturity within 91 days. The scheme outperformed its benchmark since inception.
- c. DSP BLACKROCK GOVERNMENT SECURITIES FUND: The scheme underperformed its benchmark (CRISIL Long Term Gilt Index) in the last financial year. The scheme's underperformance can be attributed to unexpected steepening of yield curve at the long end.
- d. DSP BLACKROCK TREASURY BILL FUND: The scheme marginally underperformed its benchmark (CRISIL Composite T-Bill Index) in the last financial year. The scheme's underperformance was mainly due to its relatively lower average maturity during the financial year. This scheme cannot buy securities beyond 364 days whereas most of the competing schemes have portfolio holdings in the 2 to 5 year segment of dated government securities. However the scheme outperformed its benchmark since inception.
- e. DSP BLACKROCK SHORT TERM FUND: The scheme outperformed its benchmark (CRISIL Short Term Bond Fund Index) in the last financial



year. Its outperformance can be attributed to a mix of high quality and higher yielding corporate bonds, money market instruments and government bonds. In April 2014 the fundamental attribute of the scheme was changed pursuant to which the scheme seeks to maintain weighted average maturity in band of 1 year to 3 years. The scheme outperformed its benchmark since inception.

- DSP BLACKROCK INCOME OPPORTUNITIES FUND: The scheme outperformed its benchmark (50% CRISIL Short Term Bond Fund Index + 50% CRISIL Composite Bond Fund Index) in the last financial year. Its outperformance can be attributed to a mix of high yielding corporate debt and liquid corporate debt and money market instruments. In April 2014 the fundamental attribute of the scheme was changed pursuant to which the scheme seeks to maintain weighted average maturity in band of 3 years to 5 years. The scheme also outperformed its benchmark since inception.
- g. DSP BLACKROCK MONEY MANAGER FUND: The scheme outperformed its benchmark (CRISIL Liquid Fund Index) in the last financial year. Its outperformance can be attributed to its positioning on the money market yield curve. The scheme's conservative rating profile and relatively lower average maturity also contributed to its out performance. The scheme also outperformed its benchmark since inception. In April 2014 the fundamental attribute of the scheme was changed pursuant to which the scheme seeks to maintain weighted average maturity of less than or equal to 6 months.
- h. DSP BLACKROCK STRATEGIC BOND FUND: The scheme underperformed its benchmark (CRISIL Composite Bond Fund Index) in the last financial year. The scheme's underperformance can be attributed to unexpected steepening of the yield curve at the long end. The scheme invested in liquid long-term government and corporate bonds. The scheme marginally underperformed its benchmark since
- DSP BLACKROCK BANKING & PSU DEBT FUND: The scheme has marginally underperformed its benchmark (CRISIL Short Term Bond Fund Index) in the last financial year. The scheme's underperformance can be attributed to investments being made in PSU bonds and no exposure in the NBFC segment which is a part of the benchmark. The scheme invests predominantly in money market instruments and bonds issued by Public Sector Undertaking (PSU), bank CDs and bank bonds, which have higher credit quality but have lower credit spreads over securities, which are part of CRISIL Short Term Bond Fund Index. Please note that the benchmark has no asset class constraints. There is no comparable benchmark for this scheme, which invests only in Banking and PSU debt securities. This asset allocation constraint is also responsible for scheme's marginal underperformance over its benchmark since inception.
- DSP BLACKROCK CONSTANT MATURITY 10Y G-SEC FUND: The scheme was launched in September 2014. The performance of the scheme is benchmarked against the CRISIL Long Term Gilt Index. The scheme invests in government bonds with residual maturity between 8 years and 12 years. The normal range of weighted average maturity of the scheme shall be maintained in range of 9 years to 11 years. The scheme provides a low cost and passive investment management solution to investors seeking exposure to 10-year part of Indian government bonds. A passive product is expected to underperform its benchmark after expenses as the benchmark's performance is computed on a gross basis i.e. there are no expenses in benchmark return computation. The scheme marginal underperformed its benchmark in the current financial year and since inception.
- k. DSP BLACKROCK ULTRA SHORT TERM FUND: The scheme was launched in March 2015. The performance of the scheme is benchmarked against 50% of CRISIL Composite CP Index + 50% of CRISIL Composite CD Index. The scheme typically invests in money market instruments and corporate debt securities. The scheme seeks to maintain weighted average maturity of its portfolio in a band of six months to 1 year. The scheme outperformed its benchmark in the current financial year and since inception.

E. FIXED MATURITY PLANS/ FIXED TERM PLANS/DUAL ADVANTAGE FUNDS (CLOSE-ENDED SCHEMES):

DSP BlackRock Mutual Fund successfully launched Fixed Maturity Plans (FMPs), Fixed Term Plans (FTPs) and Dual Advantage Funds (DAFs), during the Financial Year 2015-2016. Details of these Schemes are given in Annexure II. FMPs, FTPs and DAFs performed satisfactorily and in accordance with expectations at the time of their launches. However, their performance comparison with their respective benchmarks may vary depending on their tenor, portfolio construction, rating profile as well as sector allocation. Some of the maturing FMPs & DAFs were extended for an additional two year period with the consent of the unitholders

FUTURE OUTLOOK

a. Bond Market

We expect government bond yields to trend lower, albeit in a gradual manner. We expect the Reserve Bank of India to reduce the Repo Rate by additional 25 basis points to 6.25% by Q3 of FY17, in order to increase the growth momentum in the economy

We expect the RBI to play an important role in managing supply-demand outlook for government & SDL bonds. We also expect the RBI to focus more on strengthening of banking system balance sheets and transmission of previous rate cuts. Market participants also expect a normal monsoon in FY17 after two consecutive below-normal monsoons.

A normal monsoon is expected to accelerate economic growth and support the consumption cycle while having a positive impact on the rural economy. This can have a multiplier impact on the economy.

On the global economic landscape, we continue to expect uneven an economic recovery. While the US economic recovery is likely to continue, major economies in Europe and Asia are still facing deflationary pressures. We expect the Fed to raise rate twice in 2016. We also expect a gradual improvement in the overall economic outlook for the European and Asian economies later this year.

On inflation, we expect headline consumer inflation to remain rangebound and average around 5%-6% in FY17 assuming that crude oil prices average around \$50 for the year. This is within the +/- 2% band of 4%, which RBI is comfortable with. Also the RBI focus will shift to monetary transmission after the rate cuts in FY16. RBI is looking to bring INR liquidity to the neutral zone after being in deficit of -1% NDTL in the previous year. RBI has already shown its commitment by conducting OMO purchase of government bonds in Q1 FY 17. Special NRI deposits of ~US\$25bn issued during the "taper tantrum" start maturing from September 2016. We expect the RBI will be able to minimize any resultant FX and rates volatility. The RBI has built up net dollar purchases in the forward market to cover any possible shortage in dollars.

A stable inflationary outlook along with the RBI's OMO bond purchases will likely bode well for the bond market, in our opinion. We expect fixed income funds with residual maturities up to 5 years to do well in FY17, amid a gradual decline in bond yields and prospects of a steeper yield

b. Equity Market

We expect India's GDP growth to remain on an uptrend driven by a pick-up in public capex (predominantly roads, power and railways), consumption (rural and urban) and a lower drag from exports (linked to global growth).

After two consecutive years of below par monsoons, the Indian MET department and a private weather forecaster have predicted above normal monsoons (109% of long period average) which should bode well for inflation and create more room for easing by the RBI. This would also aid in the revival of rural demand, which has been subdued for some time now. We expect CPI inflation to remain around 4.5% by March 2017. On the policy front, the Parliament passed the much awaited Bankruptcy and Insolvency bill in the second phase of the budget session. Broadly, we are optimistic about the policy actions taken by the Government during the last 24 months and we believe these will start bearing fruit over the next few guarters. INR continues to remain one of the better performing currencies amongst emerging markets. The last three years have seen below average corporate earnings growth driven by metals, state owned banks and capital goods. The decline in wholesale price inflation has also impacted nominal growth, which feeds into earnings. However, we expect earnings growth to recover in FY17 & FY18 and average 17-18% per annum. At 16.4x FY2017 earnings, the Sensex is trading near its long term average. We strongly believe that the Indian economy is on the cusp of a strong growth uptrend that could herald 7-8% GDP growth p.a. over the next 5-10 years. Pick up in corporate earnings growth, decline in interest rates and expanding return on equity (ROE) for corporate India should be the key drivers for equity market returns in the medium to long term.

BUSINESS OPERATIONS

Average Assets under Management of the Fund for the quarter ended March 31, 2016 stood at ₹ 37,710.75 crore. The Fund managed 31 open ended schemes and 51 close ended schemes as on March 31, 2016.

During the financial year 2015-2016, following Equity, FMPs & DAFs scheme were launched by the Fund:

Sr. No.	Name of the Scheme	NFO launch date	Subscriptions received in NFO (₹ in crs)
1	DSP BlackRock Dual Advantage Fund -	07-Sep-15	23.88
	Series 39 - 36M		
2	DSP BlackRock FMP – Series 192 – 36M	24-Dec-15	79.68
3	DSP BlackRock FMP – Series 195 – 36M	11-Feb-16	45.90
4	DSP BlackRock Dual Advantage Fund –	30-Mar-16	46.93
	Series 44 – 39M		
5	DSP BlackRock Equity Savings Fund	08-Mar-16	153.77

VII. INVESTOR SERVICES

The Fund services a client base of more than 3 million accounts across India through its 39 offices and 200 Investor Service Centres (ISCs) of its Registrar and Transfer Agent, Computer Age Management Services Pvt. Ltd. (CAMS). Additionally four dedicated Call Centres at Chennai, New Delhi, Ahmedabad and Mumbai offer continuous and uninterrupted services to investors and

The Fund is constantly striving to provide convenient product & features to investors for smooth execution of transactions and to provide information in a systematic and efficent manner.

Annual Report 2015-2016: Dual Advantage Fund and RGESS Fund

For the convenience of investors, the AMC initiated various new service facilities during the year. A few are enumerated below:

- SIP Registration process was simplified with the introduction of NACH mandates as per the circular issued by National Payment Corporation of India. A onetime registration of NACH mandate allows investors to register future SIPs within a period of 10 to 15 days as against 30 days earlier. Investors may recall that the fund was the first to introduce One Time Mandate (OTM) facility in 2013 which helps investors to invest or start a SIP through a call or SMS or an application without the need of a cheque.
- The fund introduced three new dates in SIP/STP facility to offer more convenience and choice to investors. These new dates are 10th, 15th and 25th of the month taking the available SIP/STP dates to 8 dates in a month.
 The fund also introduced SIP Top Up facility to provide flexibility to investors.
- The fund also introduced SIP Top Up facility to provide flexibility to investors
 to increase the SIP instalments amount over the tenure of the SIP. This
 would help investors to contribute higher amounts in future as their
 income level rises, without the need of registering new SIPs every year.
- To cater to specific needs of investors and provide more options apart from fixed monthly instalments, the fund introduced new STP variants viz. Flex STP and Value STP. These facilities enable the investors to transfer varying instalment amounts based on their needs.
- Similarly, daily STP has been introduced for investors who wish to transfer their investments to a fund of their choice during a period of volatility in the stock market.
- Account statement of the fund now displays SIP registrations. This will
 enable investors to keep a track of all systematic investments, keep an eye
 on the end date and act timely for renewals.
- To help investors and act timely for renewals.
 To help investors and mutual fund distributors effectively use the strong network and reach of stock exchange platforms and also keep transaction handling simpler, the fund enabled transactions in physical and dematerialisation mode from mutual fund distributors using this platform.
- Introduction of a new online platform 'IFAXpress', which is a convenient
 way to manage and transact in mutual funds by financial advisors on
 behalf of investors. Proposed transactions initated on behalf of investors
 are emailed to them, which can be approved in just three clicks. This has
 resulted in paperless transactions with no more signature mismatches.
- Introduction of a Virtual Mobile Number 9266277288 to enable investors to send SMS transactions which are charged at normal rates instead of premium rates. Further, this number can even be used by investors residing outside India to transact through SMS.
- Communications are sent to investors & distributors informing them on the forthcoming maturities in closed ended schemes which helps and enables investors to do a timely switch of their investments into other schemes and manage their inflows and investment portfolio.
- Informing investors through our dedicated contact centre on SIP maturities, enabling them to renew their SIPs by simply confirming their details to the contact centre. Also informing investors on signature mismatch for redemptions which helps them approve transactions over phone or providing necessary documentation for remediation.
- To keep investors informed about the latest services and product related features, a regular calling activity has been initiated through our dedicated contact centre.
- Pursuant to Foreign Account Tax Compliance Act, Common Reporting Standard, Ultimate Beneficial Owner becoming mandatory for investors, communications was sent to all the investors through emails and letters informing them about the new regulations, rules, requirements, and seeking additional information required to be provided by different categories of investors to ensure compliance.

VIII. INVESTOR COMPLAINTS

The Trustees were pleased to note that the grievances, complaints and queries of investors and distributors were resolved promptly by the Client Response Team of the AMC. There were 101 complaints received during the financial year 2015-16 which were all redressed within reasonable time. The statement giving details of redressal of complaints received during the financial year is given in Annexure III attached to this Report.

The Trustees strongly advise investors to regularly check their account statements issued by the Fund and inform the AMC should there be any difference in the investors' details or the transaction details as reflected in the account statement. Investors are requested to reconcile their bank account statements with the account statement sent by the Fund and contact the AMC in case of any non receipt of dividend / redemption proceeds. Investors can approach any of the AMC offices or contact the Call Centre for claiming the same

We also advise investors to register their email address and mobile numbers to get alerts on their financial and non financial transactions. We take this opportunity to encourage investors to provide their valuable feedback by email at service@dspblackrock.com or call us on 1800 200 4499.

IX. SIGNIFICANT ACCOUNTING POLICIES

Accounting policies for preparation of financial statements of all the schemes are in accordance with the Securities Exchange Board of India (Mutual Funds) Regulations, 1996 and circulars issued thereunder.

X. DISTRIBUTION OF INCOME

DSPBRMF has declared dividends in various Schemes during the financial year 2015-2016. Details of dividend declared are available on the website.

XI. UNCLAIMED DIVIDENDS AND REDEMPTION AMOUNTS

The Fund sends regular reminders to alert investors on any unclaimed dividend and redemptions. The Fund also follows up with the investors and distributors for redemption payment instrument not encashed by the investor within 90 days of sending the instrument.

As on March 31, 2016, the Fund had 23,453 unclaimed Dividend warrants amounting to \mathfrak{T} 6,55,81,972.77 and 1,805 unclaimed Redemption warrants amounting to \mathfrak{T} 6,14,47,429.08. Scheme wise details of the same are given in Annexure IV.

XII. LARGE HOLDING IN THE SCHEMES (I.E. IN EXCESS OF 25% OF THE NET ASSETS) AS ON MARCH 31, 2016

There were no large holdings in any of the schemes of the Fund as on March 31, 2016.

XIII. PROXY VOTING POLICY

- a. In terms of the SEBI circular no SEBI/IMD/CIR No 18 / 198647 /2010 dated March 15, 2010, the Fund has adopted the Proxy Voting Policy and Procedures ('the Policy') for exercising voting rights in respect of securities held by the Schemes. The Policy is attached as Annexure V.
- b. During the FY 2015-2016, the proxy voting was exercised by the AMC for and on behalf of the schemes of the Fund in 1754 general meeting resolutions (including postal ballots and Bond/Debenture holder meeting) of 205 companies.

The details of voting (resolutions) at general meetings (including postal ballots and Bond/Debenture holder meeting) are as follows:

Summary of Votes cast during the F.Y. 2015-2016									
	Total no. of Break-up of Vote decision								
	Quarter	resolutions	For	Against	Abstained				
EV 2015 - 16	Jun-15	214	213	1	0				
F.Y. 2015 - 16	Sep-15	1361	1342	19	0				
	Dec-15	105	104	1	0				
	Mar-16	74	74	0	0				

- c. In terms of the requirement of SEBI circular ref. no. CIR/IMD/DF/05/2014 dated March 24, 2014; the AMC has obtained certification from M/s. M. P. Chitale & Co., Chartered Accountants on the voting report for the period 2015-16. The certificate dated April 09, 2016 issued by M/s. M. P. Chitale & Co., Chartered Accountants is attached as Annexure VI.
- Please refer to Annexure VII for complete voting details for the period 2015-16 in the SEBI prescribed format.

XIV. STATUTORY DETAILS

DSP BlackRock Mutual Fund was set up as a Trust and the settlers/sponsors are DSP ADIKO Holdings Pvt. Ltd. & DSP HMK Holdings Pvt. Ltd. (collectively) and BlackRock Inc. The Trustee and Investment Manager to the Fund are DSP BlackRock Trustee Company Pvt. Ltd. and DSP BlackRock Investment Managers Pvt. Ltd. respectively. The Sponsors are not responsible or liable for any loss resulting from the operation of the Schemes of the Fund beyond their initial contribution (to the extent contributed) of ₹ 1 lakh for settling up the Fund, and such other accretions/additions to the same. The price and redemption value of the units, and income from them, can go up as well as down with fluctuations in the market value of its underlying investments in securities. Full Annual Report shall be disclosed on the website (www.dspblackrock.com) and shall be available for inspection at the Head Office of the Mutual Fund at 10th Floor, Mafatlal Centre, Nariman Point, Mumbai - 400 021. On written request, present and prospective unit holder/investor can obtain a copy of the trust deed and the full annual report of the Fund/ AMC.

XV. ACKNOWLEDGEMENTS

The Trustees wish to thank the Government of India, the Securities and Exchange Board of India (SEBI), the Reserve Bank of India (RBI) and the Association of Mutual Funds in India (AMFI) for their support and guidance.

The Trustees would also like to thank the Auditors, Custodian, Fund Accountant, Registrar & Transfer Agent, Bankers, Distributors, Brokers, Stock Exchanges, Depositories, KYC Registration Agencies and all other service providers for their valuable support.

The Trustees also wish to thank all the Unitholders for their continued faith in the Fund and their strong support.

For and on behalf of DSP BlackRock Trustee Company Pvt. Ltd.

Sd/- Sd/-

Mr. Shitin Desai Mr. S. S. Thakur Director DIN No.: 00009905 DIN No.: 00001466

Place: Mumbai Date: 13th July, 2016



ANNEXURE IA: INVESTMENT OBJECTIVES, ONE YEAR AND SINCE INCEPTION PERFORMANCE VIS-À-VIS BENCHMARKS, CLOSING ASSETS UNDER MANAGEMENT AS ON MARCH 31, 2016 OF ALL OPEN ENDED SCHEMES OF DSP BLACKROCK MUTUAL FUND AND DSP BLACKROCK 3 YEARS CLOSE ENDED EQUITY FUND

	iture	Η	Η	es	ᆂ		ate/ nt		Year rmance		ception mance	as on 2016)
Sr. No.	Name & Nature of the Scheme	Small name HY	Small name HY	Investment Objectives	Benchmark	Plan	Inception Date/ Allotment	Scheme^*	Benchmark	Scheme^*	Benchmark	Net Assets as on March 31, 2016 (₹ in Cr.)
1	DSP BlackRock Equity Fund, an open ended growth scheme.	DSPBREF	DSPBR EQUITY FUND	To generate long term capital appreciation, from a portfolio that is substantially constituted of equity securities and equity related securities of issuers domiciled in India.	Index	Regular Direct	29-Apr-97 1-Jan-13	-8.83% -8.25%	-7.52% -7.52%	20.27% 12.12%	9.64%	2304.10
2	DSP BlackRock Technology.com Fund, an open ended growth scheme.	DSPBRTF	DSPBR TECHNOLOGY. COM FUND	To generate long term capital appreciation and the secondary objective is income generation and the distribution of dividend from a portfolio constituted of equity and equity related securities concentrating on the investment focus of the scheme.	Index	Regular Direct	16-May-00 2-Jan-13	6.17% 6.76%	-2.42% -2.42%	11.47% 23.05%	6.72% 19.28%	88.38
	DSP BlackRock Opportunities Fund, an open ended growth scheme.	DSPBROF	FUND	To generate long term capital apprecia- tion and whose secondary objective is income generation and the distribution of dividend from a portfolio constitut- ed of equity and equity related securi- ties concentrating on the investment focus of the scheme.	Index	Regular Direct	16-May-00 1-Jan-13	-2.68%	-7.52% -7.52%	15.87%	12.90% 9.64%	
	DSP BlackRock Top 100 Equity Fund, an open ended growth scheme.	DSPBRTEF	EQUITY FUND	To generate capital appreciation, from a portfolio that is substantially constituted of equity securities and equity related securities of the 100 largest corporates, by market capitalisation, listed in India.	Index	Direct	1-Jan-13	-9.33% -8.76%	-8.94% -8.94%	9.11%	8.41%	3245.74
5	DSP BlackRock India T.I.G.E.R. Fund (The Infrastructure Growth and Economic Reforms Fund), an open ended diversified equity scheme.	DSPBRITF	DSPBR INDIA T.I.G.E.R. FUND	To generate capital appreciation, from a portfolio that is substantially constituted of equity securities and equity related securities of corporates, which could benefit from structural changes brought about by continuing liberalization in economic policies by the Government and/or from continuing investments in infrastructure, both by the public and private sector.	Index	Regular Direct	11-Jun-04 1-Jan-13	-10.39% -9.93%	-8.94% -8.94%	17.01% 10.66%	15.07 <u>%</u> 8.41%	1319.69
6	DSP BlackRock Small and Mid Cap Fund, an open ended equity growth scheme.	DSPBRSMF	DSPBR SMALL AND MID CAP FUND	To generate long term capital appreciation from a portfolio substantially constituted of equity and equity related securities, which are not part of the top 100 stocks by market capitalization. From time to time, the Investment Manager will also seek participation in other equity and equity related securities to achieve optimal portfolio construction.	Float Midcap 100 Index		14-Nov-06 1-Jan-13	-1.83% -1.18%	-1.91% -1.91%	14.39% 19.17%	10.44%	1795.96
7	DSP BlackRock Tax Saver Fund, an open ended equity linked savings scheme.	DSPBRTSF	DSPBR TAX SAVER FUND	To generate medium to long-term capital appreciation from a diversified portfolio that is substantially constituted of equity and equity related securities of corporates, and to enable investors avail of a deduction from total income, as permitted under the Income Tax Act, 1961 from time to time.	Index	Direct	18-Jan-07 1-Jan-13	-2.64% -2.09%	-7.52% -7.52%	13.22% 16.98%	9.64%	1146.96
8	DSP BlackRock Micro Cap Fund, an open ended diversified equity growth scheme.	DSPBRMCF	DSPBR MICRO CAP FUND	To generate long term capital appreciation from a portfolio that is substantially constituted of equity and equity related securities, which are not part of the top 300 companies by market capitalisation. From time to time, the Investment Manager will also seek participation in other equity and equity related securities to achieve optimal portfolio construction.	Small Cap Index	Regular Direct	14-Jun-07 1-Jan-13	3.92%	-3.19% -3.19%	17.35% 30.50%		2354.01

	ature	e H	e HY	es es	ark		Date/ nt		ear mance	Since In perfor		as on 2016 :)
Sr. No.	Name 8 of the	Small name HY	Small name HY	Investment Objectives	Benchmark	Plan	Inception Date/ Allotment	Scheme^*	Benchmark	Scheme^*	Benchmark	Net Assets as on March 31, 2016 (₹ in Cr.)
	DSP BlackRock Natural Resources and New Energy Fund, an open ended equity growth scheme.	DSPBRNRNEF	DSPBR NATURAL RESOURCES& NEW ENERGY FUND	To generate capital appreciation and provide long term growth opportunities by investing in equity and equity related securities of companies domiciled in India whose predominant economic activity is in the (a) discovery, development, production, or distribution of natural resources, viz., energy, mining etc; (b) alternative energy and energy technology sectors, with emphasis given to renewable energy, automotive and on-site power generation, energy storage and enabling energy technologies. The Scheme will also invest a certain portion of its corpus in the equity and equity related securities of companies domiciled overseas, which are principally engaged in the discovery, development, production or distribution of natural resources and alternative energy and/or the units/shares of BlackRock Global Funds - New Energy Fund (BGF - NEF), BlackRock Global Funds - World Energy Fund (BGF observed). The secondary objective of the scheme is to generate consistent returns by investing in debt and money market securities.	Gas Index, 30% S&P BSE Metal Index, 35% MSCI World Energy (net as expressed in INR)	Direct	25-Apr-08 25-Apr-08	2.65% 3.17%	<u>-10.07%</u>		-2.18% -2.17%	51.47
10	DSP BlackRock Focus 25 Fund, an open ended equity growth scheme.	DSPBRF25F	DSPBR FOCUS 25 FUND	To generate long term capital growth from a portfolio of equity and equity-related securities including equity derivatives. The portfolio will largely consist of companies, which are amongst the top 200 companies by market capitalisation. The portfolio will limit exposure to companies beyond the top 200 companies by market capitalization to 20% of the net asset value. The Scheme will normally hold equity and equity related securities including equity derivatives, of upto 25 companies. Further, the Scheme will also have at least 95% of the invested amount (excluding investments in debt securities, money market securities and cash and cash equivalents) across the top 25 holdings in the portfolio. The Scheme may also invest in debt and money market securities, for defensive considerations and/or for managing liquidity requirements.	Index	Regular Direct	10-Jun-10 1-Jan-13	-7.05% -6.44%	-7.84% -7.84%	8.97% 13.15%	7.38% 9.24%	1320.24
	DSP Black Rock RGESS Fund - Series 1, a close ended equity scheme which shall invest in eligible securities as per Rajiv Gandhi Equity Savings Scheme, 2012.			To generate capital appreciation, from a portfolio that is substantially constituted of equity securities which are specified as eligible securities for Rajiv Gandhi Equity Savings Scheme (RGESS). The Scheme may also invest a certain portion of its corpus in cash & cash equivalent and money market instruments from time to time.	Index	Direct		-12.94% -12.51%	-9.80%	10.28%		Scheme got matured on March 23, 2016
	DSP BlackRock World Gold Fund, an open ended Fund of Funds scheme.	DSPBRWGF	DSPBR WORLD GOLD FUND	To generate capital appreciation by investing predominantly in units of BlackRock Global Funds - World Gold Fund (BGF-WGF). The scheme may, at the discretion of the Investment Manager, also invest in the units of other similar overseas mutual fund schemes, which may constitute a significant part of its corpus. The Scheme may also invest a certain portion of its corpus in money market securities and/or money market/liquid schemes of DSP BlackRock Mutual Fund, in order to meet liquidity requirements from time to time.	Mines (cap) (in INR terms)	Direct	14-Sep-07 2-Jan-13	18.41% 18.93%			-1.85% -16.09%	255.74



	ture	¥	¥	s ut	논		ate/		Year rmance		ception	1s on
Sr. No.	Name & of the	Small name HY	Small name HY	Investment Objectives	Benchmark	Plan	Inception Date/ Allotment	Scheme^*	Benchmark	Scheme^*	Benchmark	Net Assets as on March 31, 2016 (₹ in Cr.)
13	DSP BlackRock World Energy Fund, an open ended Fund of Funds scheme.	DSPBRWEF	DSPBR WORLD ENERGY FUND	To generate capital appreciation by investing predominantly in the units of BlackRock Global Funds – World Energy Fund (BGF-WEF) and BlackRock Global Funds—New Energy Fund (BGF-NEF). The Scheme may, at the discretion of the Investment Manager, also invest in the units of other similar overseas mutual fund schemes, which may constitute a significant part of its corpus. The Scheme may also invest a certain portion of its corpus in money market securities and/or money market/liquid schemes of DSP BlackRock Mutual Fund, in order to meet liquidity requirements from time to time.	Benchmark = 70.00% MSCI World Energy 10/40 Net Total Return & 30.00% MSCI World (Net) - Net & Expressed in INR; Normalised Values		14-Aug-09 3-Jan-13	-12.95% -12.74%		1.97% 0.29%	9.06% 5.00%	21.45
14	DSP BlackRock World Mining Fund, an open ended Fund of Funds scheme.	DSPBRWMF	DSPBR WORLD MINING FUND	To seek to generate capital appreciation by investing predominantly in the units of BlackRock Global Funds - World Mining Fund (BGF - WMF). The scheme may, at the discretion of the Investment Manager, also invest in the units of other similar overseas mutual fund schemes, which may constitute a significant part of its corpus. The scheme may also invest a certain portion of its corpus in money market securities and/or money market/liquid schemes of DSP BlackRock Mutual Fund (Fund), in order to meet liquidity requirements from time to time.	Global Mining Constrained weights Net Total Return Index	Regular Direct	29-Dec-09 3-Jan-13		-14.89% -14.89%	-9.26% -18.83%	-7.02% -16.74%	9.56
15	DSP BlackRock World Agriculture Fund, an open ended Fund of Funds scheme.	DSPBRWAF	DSPBR WORLD AGRICULTURE FUND	To generate capital appreciation by investing predominantly in the units of BlackRock Global Funds - World Agriculture Fund (BGF - WAF). The Scheme may, at the discretion of the Investment Manager, also invest in the units of other similar overseas mutual fund schemes, which may constitute a significant part of its corpus. The Scheme may also invest a certain portion of its corpus in money market/securities and/or money market/liquid schemes of DSP BlackRock Mutual Fund, in order to meet liquidity requirements from time to time. It shall be noted 'similar overseas mutual fund schemes' shall have investment objective, investment strategy and risk profile/consideration similar to those of BGF – WAF.	Agribusiness Index		19-Oct-11 2-Jan-13	-3.49% -3.18%	-4.08% -4.08%	7.92% 4.22%	8.96% 3.62%	25.13
166	DSP BlackRock US Flexible* Equity Fund, an open ended Fund of Funds scheme.	DSPBRUSFEF	DSPBR US Flexible Equity Fund	The primary investment objective of the Scheme is to seek capital appreciation by investing predominantly in units of BlackRock Global Funds US Flexible Equity Fund (BGF - USFEF). The Scheme may, at the discretion of the Investment Manager, also invest in the units of other similar overseas mutual fund schemes, which may constitute a significant part of its corpus. The Scheme may also invest a certain portion of its corpus in money market/liquid schemes of DSP BlackRock Mutual Fund, in order to meet liquidity requirements from time to time. It shall be noted 'similar overseas mutual fund schemes' shall have investment objective, investment strategy and risk profile/consideration similar to those of BGF - USFEF. *The term "Flexible" in the name of the Scheme signifies that the Investment Manager of the Underlying Fund can invest either in growth or value investment characteristic securities placing an emphasis as the market outlook warrants.	Index		3-Aug-12 3-Jan-13	2.30% 2.93%	6.68% 6.68%		19.43% 20.39%	123.22

	ature eme	e HY	e HY	es	ark)ate/ nt		Year rmance		nception	as on 2016 .)
Sr. No.	Name & Nature of the Scheme	Small name HY	Small name HY	Investment Objectives	Benchmark	Plan	Inception Date/ Allotment	Scheme^*	Benchmark	Scheme^*	Benchmark	Net Assets as on March 31, 2016 (₹ in Cr.)
	DSP BlackRock Dynamic Asset Allocation Fund, an Open Ended Fund of Funds scheme.	DSPBRDAAF	DSPBR DYNAMIC ASSET ALLOCATION FUND	To generate capital appreciation by managing the asset allocation between specified equity mutual funds schemes and debt mutual funds schemes of DSP BlackRock Mutual Fund. The Scheme will dynamically manage the asset allocation between the specified equity mutual funds schemes and debt mutual funds schemes of DSP BlackRock Mutual Fund based on the relative valuation of equity and debt markets. The Scheme may also invest a certain portion of its corpus in money market/liquid schemes of DSP BlackRock Mutual Fund, in order to meet liquidity requirements from time to time.	Balanced Fund Index- Aggressive Index		6-Feb-14 6-Feb-14	2.20% 3.03%	-2.90% -2.90%	8.06%	12.19%	1013.17
	DSP BlackRock Balanced Fund is an open ended balanced scheme.	DSPBRBalF	DSPBR BALANCED FUND	To seek to generate long term capital appreciation and current income from a portfolio constituted of equity and equity related securities as well as fixed income securities (debt and money market securities).	Balanced Fund Index- Aggressive Index	Regular Direct	27-May-99 1-Jan-13	-0.67% 0.11%	-2.90% -2.90%	15.06% 13.06%		1025.04
	DSP BlackRock MIP Fund, an open ended income scheme.	DSPBRMIPF		To generate income, consistent with prudent risk, from a portfolio which is substantially constituted of quality debt securities. The Scheme will also seek to generate capital appreciation by investing a smaller portion of its corpus in equity and equity related securities of issuers domiciled in India.	Blended Index	Direct	11-Jun-04 2-Jan-13	2.53% 3.16%	5.65% 5.65%	9.64% 8.96%	8.10% 8.92%	385.17
	DSP BlackRock Liquidity Fund, an open ended income (liquid) scheme.	DSPBRLF		To generate a reasonable return commensurate with low risk and a high degree of liquidity, from a portfolio constituted of money market securities and high quality debt securities.	Fund Index	Direct	23-Nov-05 31-Dec-12	8.00% 8.23%	8.04% 8.04%	7.26% 8.88%	NA+ 8.78%	3773.25
	DSP BlackRock Money Manager Fund, an open ended income scheme.	DSPBRMMF	DSPBR Money Manager Fund	To generate returns commensurate with risk from portfolio constituted of money market securities and/or debt securities.	Fund Index	Regular Direct	31-Jul-06 1-Jan-13	7.68% 8.26%	8.04% 8.04%	7.62% 9.10%	7.60% 8.78%	1868.86
İ	DSP BlackRock Strategic Bond Fund, an open ended income scheme.\$	DSPBRSBF	DSPBR STRATEGIC BOND FUND	To generate optimal returns with high liquidity through active management of the portfolio by investing in high quality debt and money market securities.	Composite Bond Fund	Regular Direct	12-Nov-08 1-Jan-13	6.30% 6.62%	8.22% 8.22%	7.70% 9.49%	7.78% 8.88%	2941.33
	DSP BlackRock Income Opportunities Fund, an open ended income scheme.	DSPBRIOF	OPPORTUNITIES FUND	To generate returns commensurate with risk from a portfolio constituted of money market securities and/or debt securities.	CRISIL Short Term Bond Fund Index + 50% of CRISIL Composite Bond Fund Index	Direct	13-May-03 1-Jan-13	9.30% 9.88%	8.33% 8.33%	7.19% 10.13%		2495.04
	DSP BlackRock Short Term Fund, an open ended income scheme.	DSPBRSTF	DSPBR SHORT TERM FUND	To generate returns commensurate with risk from a portfolio constituted of money market securities and/or debt securities.	Term Bond		9-Sep-02 1-Jan-13	7.94% 8.70%	8.44% 8.44%	7.22% 9.45%	7.09% 9.12%	1233.23
	DSP BlackRock Bond Fund, an open ended income scheme.	DSPBRBF	DSPBR BOND FUND	To generate an attractive return, consistent with prudent risk, from a portfolio which is substantially constituted of high quality debt securities, predominantly of issuers domiciled in India. As a secondary objective, the scheme will seek capital appreciation.	Bond Fund Index	Direct	29-Apr-97 1-Jan-13	5.54% 6.23%	8.22% 8.22%		NA+ 8.88%	295.95
	DSP BlackRock Government Securities Fund, an open ended income scheme.	DSPBRGF	DSPBR GOVT SEC FUND	To generate income through investment in Central Government Securities of various maturities.			30-Sep-99 1-Jan-13	5.64% 5.90%	7.51% 7.51%	9.87% 7.61%	NA+ 8.21%	726.60



	ture	¥	¥	nt es	논		ate/ nt		Year rmance		nception	as on 2016 r.)
Sr. No.	Name & Nature of the Scheme	Small name HY	Small name HY	Investment Objectives	Benchmark	Plan	Inception Date/ Allotment	Scheme^*	Benchmark	Scheme^*	Benchmark	Net Assets March 31, (₹ in C
27	DSP BlackRock Treasury Bill Fund, an open ended income scheme.	DSPBRTBF	DSPBR TREASURY BILL FUND	To generate income through investment in Treasury Bills and other Central Government Securities having maturities of less than or equal to 1 year.		Regular Direct	30-Sep-99 1-Jan-13	7.19% 7.45%	7.77%	6.92% 8.71%	NA+ 8.15%	22.01
28	DSP BlackRock Banking & PSU Debt Fund, an open ended income scheme.	DSPBRBPDF	DSPBR BANKING AND PSU DEBT FUND	To generate income and capital appreciation by primarily investing in a portfolio of high quality debt and money market securities that are issued by banks and public sector entities/undertakings.	Term Bond Fund Index	Regular Direct	14-Sep-13	7.99% 8.37%	8.44% 8.44%	9.67% 10.05%		631.44
29	DSP BlackRock Global Allocation Fund, an Open Ended Fund of Funds Scheme Investing in International Fund	DSPBRGAF	DSPBR Global Allocation Fund	The primary investment objective of the Scheme is to seek capital appreciation by investing predominantly in units of BlackRock Global Funds - Global Allocation Fund (BGF - GAF). The Scheme may also invest in the units of other similar overseas mutual fund schemes which may constitute a significant part of its corpus. The Scheme may also invest a certain portion of its corpus in money market securities and/or money market securities and/or money market iliquid schemes of DSP BlackRock Mutual Fund, in order to meet liquidity requirements from time to time. However, there is no assurance that the investment objective of the Scheme will be realized. It shall be noted 'similar overseas mutual fund schemes' shall have investment objective, investment strategy and risk profile/consideration similar to those of BGF – GAF.	S&P 500 Composite; 24% FTSE World (ex- US); 24% ML US Treasury Current 5 Year; 16% Citigroup Non-USD World Government Bond Index	Regular Direct	21-Aug-14	0.11% 0.51%	7.09%	2.36%	5.97% 5.97%	44.37
	DSP BlackRock Constant Maturity 10Y G-Sec Fund, an Open ended Gilt Scheme	DSPBRCM10YGF	Maturity 10Y G-Sec Fund	The investment objective of the Scheme is to seek to generate returns commensurate with risk from a portfolio of Government Securities with weighted average maturity of around 10 years.	Year Gilt Index	Direct	26-Sep-14	7.30% 7.57%	7.95% 7.95%	11.24%	11.28% 11.28%	
	DSP BlackRock 3 Years Close Ended Equity Fund, an close ended equity Scheme	DSPBR3YCEEF	DSPBR 3 YEARS CLOSE ENDED EQUITY FUND	The primary investment objective of the Scheme is to generate capital appreciation by investing predominantly in portfolio of equity and equity-related securities.	Index	Direct	27-Nov-14	-3.10% -2.77%	-7.52% -7.52%	-0.73% -0.34%	-4.31%	657.53
	DSP BlackRock Ultra Short Term Fund, an open ended income (debt) Scheme	DSPBRUSTF	DSPBR ULTRA SHORT TERM FUND	The investment objective of the Scheme is to seek to generate returns commensurate with risk from a portfolio constituted of money market securities and/or debt securities.	CRISIL Composite CP Index + 50% of CRISIL Composite CD Index	Direct	10-Mar-15	8.54% 8.92%	8.30% 8.30%	9.26%	8.48%	1528.07
33	DSP BlackRock Equity Savings Fund, an open ended equity scheme#	DSPBRESF	DSPBR EQUITY SAVINGS FUND	The investment objective of the Scheme is to generate income through investments in fixed income securities and using arbitrage and other derivative.	500 + 70% CRISIL Liquid	Regular Direct	28-Mar-16	NA NA	NA NA	0.67% 0.68%	0.70% 0.70%	159.28

^Past performance may or may not be sustained in the future.

Above returns are compounded annualized (CAGR).


Returns are calculated on ₹ 10/- / ₹ 1000/- (as applicable) (allotment price per Unit) invested at inception viz. date of allotment. In case of Direct Plan, on the NAV of corresponding option(s) under Regular/Institutional Plan (under which the subscription/switch in/SIP/STP ins is available) at which first allotment was processed. The launch date is deemed to be the date of allotment /first day on which plan has received subscription.

^{*} Returns are for Regular Plan - Growth Option for all schemes except for DSP BlackRock Equity Fund where returns are for Regular Plan - Reinvestment Dividend Option, DSP

BlackRock Liquidity Fund and DSP BlackRock Strategic Bond Fund where returns are for Institutional Plan - Growth Option.

The Institutional Plan under DSP BlackRock Strategic Bond Fund was launched on May 9, 2007, however inception returns have been calculated from November 12, 2008 as there were no investors in the Institutional Plan for a significant period before this date.

For the schemes that has not completed one year, since inception returns are computed in absolute terms from the date of launch. Performance has not been compared for periods where historical data for the adopted benchmark is not available.



ANNEXURE IB: INVESTMENT OBJECTIVES, ONE YEAR AND SINCE INCEPTION PERFORMANCE VIS-À-VIS BENCHMARKS OF FIXED MATURITY PLANS, FIXED TERM PLANS & DUAL ADVANTAGE FUNDS

Investment Objectives of Fixed Maturity Plans (FMP): The primary investment objective of the FMPs is to seek to generate returns and capital appreciation by investing in a portfolio of debt and money market securities. The FMPs invests only in such securities which mature on or before the date of maturity of the FMP.

Investment Objectives of Fixed Term Plans (FTP): The primary investment objective of the FTPs is to seek to generate returns and capital appreciation by investing in a portfolio of debt and money market securities. The FTPs invests only in such securities which mature on or before the date of maturity of the FTP.

Investment Objectives of Dual Advantage Funds (DAF): The primary investment objective of the DAFs is to generate returns and seek capital appreciation by investing in a portfolio of debt and money market securities. DAFs also seek to invest a portion of the portfolio in equity & equity related securities to achieve capital appreciation. As far as investments in debt and money market securities are concerned, the DAFs invest only in securities which mature on or before the date of maturity of the DAF.

ature eme	ark		Date/ nt	Jate	1 Y Perfor	mance		ception mance	ts as on 1, 2016 Cr.)
Name & Nature of the Scheme	Benchmark	Plan	Inception Date/ Allotment	Maturity Date	Scheme^*	Benchmark	Scheme^*	Benchmark	Net Assets March 31, 2 (₹ in Cr.
DSPBRDAF - S14 - 33M (Maturity Date 3-May-2016)	Crisil MIP Blended Index	Regular Direct	26-Apr-13	3-May-16	-7.77% -7.31%	5.65% 5.65%	9.28% 9.82%	8.87% 8.87%	53.97
DSPBRDAF - S15 - 36M	Crisil MIP Blended Index	Regular Direct	30-May-13	4-Jul-16	-9.24% -8.79%	5.65% 5.65%	7.52% 8.06%	8.00% 8.00%	86.58
DSPBRDAF - S16 - 36M	Crisil MIP Blended Index	Regular Direct	3-Jul-13	4-Jul-16	-8.66% -8.20%	5.65% 5.65%	9.05% 9.59%	9.17% 9.17%	94.22
DSPBRFMP - Series 104 - 12M	CRISIL Composite Bond Fund Index	Regular Direct	25-Jul-13	28-Jul-16	8.32% 8.43%	8.44% 8.44%	9.05% 9.14%	9.77% 9.77%	226.29
DSPBRFMP - Series 105 - 12M (Maturity Date 04-Aug-2016)	CRISIL Composite Bond Fund Index	Regular Direct	2-Aug-13	4-Aug-16	8.24% 8.35%	8.44% 8.44%	9.29% 9.38%	9.74%	142.33
DSPBRFMP - Series 107 - 12M (Maturity Date 11-Aug-2016)	CRISIL Composite Bond Fund Index	Regular Direct	10-Aug-13	11-Aug-16	8.19% 8.30%	8.44% 8.44%	9.34% 9.42%	9.74% 9.74%	52.74
DSPBRFMP - Series 108 - 12M (Maturity Date 18-Aug-2016)	CRISIL Composite Bond Fund Index	Regular Direct	16-Aug-13	18-Aug-16	8.30% 8.41%	8.44% 8.44%	9.46% 9.55%	9.96% 9.96%	60.18
DSPBRFMP - Series 109 - 12M (Maturity Date 18-Aug-2016)	CRISIL Composite Bond Fund Index	Regular Direct	17-Aug-13	18-Aug-16	8.41% 8.52%	8.44% 8.44%	9.45% 9.64%	9.97% 9.97%	57.88
DSPBRFTP - S31 - 36M	CRISIL Composite Bond Fund Index	Regular Direct	22-Aug-13	23-Aug-16	7.71% 8.25%	8.44% 8.44%	9.73% 10.28%	9.92% 9.92%	69.87
DSPBRFMP - Series 110 - 12M (Maturity Date 29-Aug-2016)	CRISIL Short Term Bond Fund Index	Regular Direct	26-Aug-13	29-Aug-16	8.36% 8.43%	8.44% 8.44%	9.52% 9.59%	9.91% 9.91%	43.77
DSPBRDAF - S17 - 35M	Crisil MIP Blended Index	Regular	26-Aug-13	4-Jul-16	-8.42%	5.65%	11.86%	11.37%	56.19
DSPBRFMP - Series 111 - 12M (Maturity Date 29-Sep-2016)	CRISIL Composite Bond Fund Index	Direct Regular Direct	30-Aug-13	29-Sep-16	-7.97% 8.42% 8.48%	5.65% 8.44% 8.44%	13.25% 9.60% 9.67%	11.37% 10.03% 10.03%	80.17
DSPBRFMP - Series 113 - 12M (Maturity Date 29-Sep-2016)	CRISIL Composite Bond Fund Index	Regular Direct	3-Sep-13	29-Sep-16	8.25% 8.36%	8.44% 8.44%	9.53% 9.72%	9.95% 9.95%	34.73
DSPBRFMP - Series 115 - 12M (Maturity Date 29-Sep-2016)	CRISIL Composite Bond Fund Index	Regular	13-Sep-13	29-Sep-16	8.36% 8.47%	8.44% 8.44%	9.40% 9.49%	9.74% 9.74%	26.66
DSPBRFTP - S32 - 24M	CRISIL Short Term Bond Fund Index	Direct Regular	17-Sep-13	21-Sep-15	7.12%	8.44%	8.40%	9.73%	23.74
DSPBRFMP - Series 117 - 12M (Maturity Date 29-Sep-2016)	CRISIL Composite Bond Fund Index	Direct Regular Direct	20-Sep-13	29-Sep-16	7.62% 8.28% 8.39%	8.44% 8.44% 8.44%	8.93% 9.43% 9.51%	9.73% 9.60% 9.60%	34.13
DSPBRFMP - Series 118 - 12M (Maturity Date 29-Sep-2016)	CRISIL Composite Bond Fund Index	Regular Direct	24-Sep-13	29-Sep-16	8.39% 8.49%	8.44% 8.44%	9.10% 9.27%	9.66% 9.66%	20.84
DSPBRFMP - Series 119 - 12M (Maturity Date 29-Sep-2016)	CRISIL Composite Bond Fund Index	Regular Direct	27-Sep-13	29-Sep-16	8.32% 8.40%	8.44% 8.44%	9.16% 9.23%	9.59% 9.59%	8.86
DSPBRDAF - S18 - 34M	Crisil MIP Blended Index	Regular Direct	4-Oct-13	4-Jul-16	-8.79% -8.33%	5.65% 5.65%	8.54% 9.08%	11.10% 11.10%	69.84
DSPBRDAF - S19 - 36M	Crisil MIP Blended Index	Regular Direct	5-Nov-13	8-Nov-16	3.15% 3.66%	5.65% 5.65%	9.48% 10.03%	10.71% 10.71%	71.80
DSPBRFMP - Series 126 - 12M (Maturity date 28-Nov-2016)	CRISIL Short Term Bond Fund Index	Regular Direct	22-Nov-13	28-Nov-16	7.96% 8.07%	8.44% 8.44%	8.53% 8.62%	9.54% 9.54%	11.24
DSPBRFTP - S33 - 24M### DSPBRFTP - S33 - 24M###	CRISIL Short Term Bond Fund Index	Regular Direct	28-Nov-13	1-Dec-15	7.59% 8.05%	8.44% 8.44%	8.41% 8.92%	9.50% 9.50%	73.54
DSPBRFMP - Series 129 - 12M (Maturity date 29-Dec-2016)	CRISIL Short Term Bond Fund Index	Regular Direct	17-Dec-13	29-Dec-16	7.97% 8.08%	8.44% 8.44%	8.60% 8.69%	9.53% 9.53%	11.79
DSPBRFTP - S36 - 15M (Maturity Date 27-Apr-2017)	CRISIL Short Term Bond Fund Index	Regular Direct	27-Jan-14	27-Apr-17	8.25% 8.36%	8.44% 8.44%	8.78% 8.95%	9.49% 9.49%	51.97
DSPBRFMP - Series 144 - 12M (Maturity date 20-Feb-2017)	CRISIL Composite Bond Fund Index	Regular Direct	6-Feb-14	20-Feb-17	8.33% 8.43%	8.44% 8.44%	9.08% 9.16%	9.53% 9.53%	29.99
DSPBRFTP - S37 - 14M (Maturity Date 27-Apr-2017)	CRISIL Short Term Bond Fund Index	Regular Direct	17-Feb-14	27-Apr-17	8.27% 8.38%	8.44% 8.44%	8.95% 9.11%	9.59% 9.59%	41.16
DSPBRFMP - Series 146 - 12M (Maturity date 07-Mar-2017)	CRISIL Composite Bond Fund Index	Regular Direct	25-Feb-14	7-Mar-17	8.76% 8.87%	8.44% 8.44%	9.29% 9.40%	9.60% 9.60%	324.86
DSPBRFMP - Series 148 - 12M (Maturity Date 07-Mar-2017)	CRISIL Composite Bond Fund Index	Regular Direct	1-Mar-14	7-Mar-17	8.42% 8.53%	8.44% 8.44%	9.08% 9.19%	9.61% 9.61%	8.02
DSPBRFMP - Series 149 - 12M (Maturity Date 20-Mar-2017)	CRISIL Composite Bond Fund Index	Regular Direct	6-Mar-14	20-Mar-17	8.83% 8.89%	8.44%	9.39% 9.47%	9.59% 9.59%	276.41
DSPBRFMP - Series 150 - 13M (Maturity Date 11-Apr-2017)	CRISIL Composite Bond Fund Index	Regular Direct	10-Mar-14	11-Apr-17	8.17% 8.28%	8.44% 8.44%	8.95% 9.06%	9.55% 9.55%	82.30
DSPBRFTP - S38 - 25M	CRISIL Short Term Bond Fund Index	Regular Direct	11-Mar-14	13-Apr-16	8.30% 8.53%	8.44% 8.44%	9.28% 9.67%	9.51% 9.51%	118.62
DSPBRFMP - Series 151 - 12M (Maturity Date 20-Mar-2017)	CRISIL Composite Bond Fund Index	Regular Direct	13-Mar-14	20-Mar-17	8.81% 8.92%	8.44% 8.44%	9.20% 9.31%	9.50% 9.50%	457.46
DSPBRFMP - Series 152 - 12.5M (Maturity Date 11-Apr- 2017)	CRISIL Composite Bond Fund Index	Regular Direct	18-Mar-14	11-Apr-17	8.05% 8.16%	8.44% 8.44%	8.63% 8.94%	9.49% 9.49%	125.07
DSPBRFMP - Series 153 - 12M (Maturity Date 27-Mar-2017)	CRISIL Composite Bond Fund Index	Regular Direct	21-Mar-14	27-Mar-17	8.54% 8.65%	8.44% 8.44%	9.01% 9.11%	9.44% 9.44%	21.39
DSPBRFMP - Series 154 - 12.5M (Maturity Date 11-Apr- 2017)	CRISIL Composite Bond Fund Index	Regular Direct	25-Mar-14	11-Apr-17	8.15% 8.26%	8.44% 8.44%	8.68% 8.78%	9.42% 9.42%	51.01
DSPBRFMP - Series 155 - 12M (Maturity Date 03-Apr-2017)	CRISIL Composite Bond Fund Index	Regular Direct	27-Mar-14	3-Apr-17	8.50% 8.61%	8.44%	8.85% 8.95%	9.43% 9.43%	72.89
DSPBRFMP - Series 161 - 12M (Maturity Date 27-Apr-2017)	CRISIL Composite Bond Fund Index	Regular Direct	15-Apr-14	27-Apr-17	8.18% 8.29%	8.44%	8.71% 8.81%	9.44% 9.44%	91.53



& Nature Scheme	ž		ate/ nt	Date	1 Yerfori		Since In perfor		as on 2016)
Name & Na of the Sch	Benchmark	Plan	Inception Date/ Allotment	Maturity D	Scheme^*	Benchmark	Scheme^*	Benchmark	Net Assets as on March 31, 2016 (₹ in Cr.)
DSPBRFMP - Series 162 - 12M (Maturity Date 27-Apr-2017)	CRISIL Composite Bond Fund Index	Regular Direct	16-Apr-14	27-Apr-17	8.17% 8.28%	8.44% 8.44%	8.70% 8.80%	9.44% 9.44%	27.05
DSPBRFMP - Series 163 - 12M (Maturity Date 27-Apr-2017)	CRISIL Composite Bond Fund Index	Regular Direct	21-Apr-14	27-Apr-17	8.38% 8.49%	8.44% 8.44%	8.79% 8.89%	9.40% 9.40%	14.82
DSPBRFMP - Series 164 - 12M (Maturity Date 16-May-2017)	CRISIL Composite Bond Fund Index	Regular Direct	12-May-14	16-May-17	8.31% 8.42%	8.44%	8.76% 8.87%	9.32% 9.32%	40.49
DSPBRFTP - S44 - 36M	CRISIL Composite Bond Fund Index	Regular Direct	26-Sep-14	28-Sep-17	8.43% 8.98%		9.75% 10.30%		56.37
DSPBRDAF - S29 - 40M	Crisil MIP Blended Index	Regular Direct	29-Sep-14	8-Jan-18	-2.77% -2.29%	5.65% 5.65%	3.05% 3.56%	9.00% 9.00%	102.53
DSPBR3YCEEF	Nifty 500 Index	Regular Direct	27-Nov-14	27-Nov-17	-3.10% -2.77%	-7.52%	-0.73% -0.34%	-4.31% -4.31%	657.53
DSPBRDAF - S34 - 36M	Crisil MIP Blended Index	Regular Direct	2-Feb-15	6-Feb-18	-1.97% -1.48%		-2.57% -2.08%	5.10% 5.10%	78.81
DSPBRDAF - S35 - 36M	Crisil MIP Blended Index	Regular Direct	24-Feb-15	26-Feb-18	-3.41% -2.93%	5.65% 5.65%	-3.19% -2.70%	5.39% 5.39%	132.35
DSPBRDAF - S36 - 36M	Crisil MIP Blended Index	Regular Direct	18-Mar-15	20-Mar-18	-0.35% 0.14%	5.65%	-3.18% -2.69%	5.61% 5.61%	93.99
DSPBRDAF - S39 - 36M##	Crisil MIP Blended Index	Regular Direct	21-Sep-15	3-Oct-18	N.A. N.A.	N.A. N.A.	1.75% 2.01%	3.90% 3.90%	24.31
DSPBRFMP - Series 192 - 36M##	Crisil MIP Blended Index	Regular Direct	12-Jan-16	21-Jan-19	N.A. N.A.	N.A. N.A.	2.43% 2.51%	2.12% 2.12%	81.63
DSPBRFMP - Series 195 - 36M##	Crisil MIP Blended Index	Regular Direct	26-Feb-16	15-Apr-19	N.A. N.A.	N.A. N.A.	1.43% 1.47%	2.58% 2.58%	46.57
DSPBRDAF - S11 - 36M (Maturity Date 4-April -2016)	Crisil MIP Blended Index	Regular Direct	24-Jan-13	4-Apr-16	-8.03% -7.57%	5.65% 5.65%	7.86% 8.44%	8.86% 8.86%	75.09
DSPBRDAF - S13 - 35M (Maturity Date 4-April -2016)	Crisil MIP Blended Index	Regular Direct	25-Feb-13	4-Apr-16	-7.76% -7.30%	5.65% 5.65%	8.71% 9.30%	9.10% 9.10%	52.76

^Past performance may or may not be sustained in the future.

Above returns are compounded annualized (CAGR).

Returns are calculated on Rs. 10/- (allotment price per Unit) invested at inception viz. date of allotment. The launch date is deemed to be the date of allotment /first day on which plan has received subscription.

* Returns are for Growth Option/ Regular Plan - Growth Option/Direct Plan - Growth Option.

* For the schemes that has not completed one year, since inception returns are computed in absolute terms from the date of launch.

ANNEXURE II: DETAILS OF FIXED MATURITY PLANS, FIXED TERM PLANS AND DUAL ADVANTAGE FUNDS LAUNCHED DURING FY 2015-16 a. Fixed Maturity Plans (FMPs) launched during the Financial Year 2015-2016.

Scheme Name	Date of Launch	Maturity Date
DSP BlackRock FMP – Series 192 – 36M	December 24, 2015	January 12, 2016
DSP BlackRock FMP – Series 195 – 36M	February 11, 2016	February 26, 2016

Dual Advantage Funds (DAFs) launched during the Financial Year 2015-2016.

2 au. 7 ta 7 au 1 a		
Scheme Name	Date of Launch	Maturity Date
DSP BlackRock Dual Advantage Fund - Series 39 - 36M	September 07, 2015	September 28, 2015
DSP BlackRock Dual Advantage Fund - Series 44 - 39M	March 30, 2016	July 1, 2019

ANNEXURE III: REDRESSAL OF INVESTOR COMPLAINTS DURING FY 2015-2016

Total Number of Folios: 32,66,391 (as on March 31, 2016)

		()				Actio	n on (a) a	nd (h)				
		(a) No. of complaints	(b) No. of		Res	olved	11 011 (u) u	la (b)	Pendi	ng as o	n 31-3	-2016
Complaint Code	Type of Complaint#	pending at the beginning of the year	Complaints received during the year to date 2015-2016	Within 30 days	30-60 days	60-180 days	Beyond 180 days	Non Actionable *	0-3 mths	3-6 mths	6-9 mths	9-12 mths
IΑ	Non receipt of Dividend on Units	0	5	5	0	0	0	0	0	0	0	0
ΙB	Interest on delayed payment of Dividend	0	1	1	0	0	0	0	0	0	0	0
IC	Non receipt of Redemption Proceeds	0	4	4	0	0	0	0	0	0	0	0
ID	Interest on delayed payment of Redemption	0	1	1	0	0	0	0	0	0	0	0
II A	Non receipt of Statement of Account/Unit Certificate	0	2	2	0	0	0	0	0	0	0	0
II B	Discrepancy in Statement of Account	0	63	61	1	1	0	0	0	0	0	0
II C	Data corrections in Investor details	0	10	10	0	0	0	0	0	0	0	0
II D	Non receipt of Annual Report/Abridged Summary	0	0	0	0	0	0	0	0	0	0	0
III A	Wrong switch between Schemes	0	0	0	0	0	0	0	0	0	0	0
III B	Unauthorized switch between Schemes	0	9	2	1	6	0	0	0	0	0	0
III C	Deviation from Scheme attributes	0	0	0	0	0	0	0	0	0	0	0
III D	Wrong or excess charges/load	0	0	0	0	0	0	0	0	0	0	0
III E	Non updation of changes viz. address, PAN, bank details, nomination, etc.	0	1	1	0	0	0	0	0	0	0	0
IV	Others	0	5	5	0	0	0	0	0	0	0	0
	Total 0 101 92 2 7 0 0 0 0 0 0											0

^{# -} including against its authorized persons / distributors / employees etc.

[#]For schemes matured during the financial year, the one year returns are returns calculated for the one year period ending on the date of maturity and since inception returns are calculated from date of allotment till maturity date. N.A.: Not Available.

^{*}Non actionable - means the complaint that are incomplete / outside the scope of the Mutual Fund.

Annual Report 2015-2016: Dual Advantage Fund and RGESS Fund

ANNEXURE IV: UNCLAIMED DIVIDENDS AND REDEMPTION AMOUNTS

Based on the information received from the bankers to the dividend / redemption account, the amount of dividends declared / redemption remaining unclaimed (for more than six months) as on the balance sheet date is given in the table below:

	Unclaim	ed Dividend	Unclaimed Rede	mption
Scheme Name	Amount (₹)	No. of Unclaimed Drafts/ Warrants/ Credits	Amount (₹)	No. of Unclaimed Drafts/ Warrants/ Credits
DSP BlackRock Balanced Fund	19,99,755.14		4,40,524.50	
DSP BlackRock Bond Fund	13,41,071.00		2,50,090.95	
DSP BlackRock Opportunities Fund	81,26,443.00	1,079	55,38,505.16	
DSP BlackRock Equity Fund	85,60,169.00		23,10,541.78	
DSP BlackRock India T.I.G.E.R. Fund	93,12,378.00		1,49,80,643.50	
DSP BlackRock Small and Mid Cap Fund	54,58,775.00		52,93,897.28	
DSP BlackRock Tax Saver Fund	1,58,90,932.56		63,18,856.60	
DSP BlackRock Technology.com Fund	25,11,845.00		5,18,875.09	
DSP BlackRock Top 100 Equity Fund	72,40,210.00		77,91,442.11	
DSP BlackRock Short Term Fund	24,73,471.50		2,735.96	6
DSP BlackRock MIP Fund	5,43,752.93		1,76,570.58	51
DSP BlackRock Natural Resources and New Energy Fund	2,36,015.00		6,63,461.65	29
DSP BlackRock Income Opportunities Fund (erstwhile DSP BlackRock Floating Rate Fund)	2,50,106.81	22	78,659.14	
DSP BlackRock World Gold Fund	10,17,481.00		38,20,249.89	
DSP BlackRock World Energy Fund	84,798.00	48	45,217.64	5
DSP BlackRock Dynamic Asset Allocation Fund	22,184.83	14	2,477.25	1
DSP BlackRock Government Securities Fund	36,072.00		4,684.30	2
DSP BlackRock Liquidity Fund	36,029.00	2	55,172.50	
DSP BlackRock Money Manager Fund	2,895.00	3	5,30,903.53	
DSP BlackRock World Agriculture Fund	1,361.00	2	44,510.36	4 37
DSP BlackRock Micro Cap Fund	-	-	9,88,830.08	37
DSP BlackRock MIP Fund (erstwhile DSP BlackRock Savings Manager Fund - Conservative)	12,757.00	25	-	-
DSP BlackRock MIP Fund (erstwhile DSP BlackRock Savings Manager Fund - Moderate)	1,45,885.00	380	-	-
DSP BlackRock Strategic Bond Fund	-	-	2,288.32	
DSP BlackRock Treasury Bill Fund	-	-	40,293.46	2
DSP BlackRock US Flexible Equity Fund	-	-	4,414.82	
DSP BlackRock World Mining Fund	-	-	80,785.54	7
DSP BlackRock Focus 25 Fund	2,31,879.00	27	3,57,644.66	32
DSP BlackRock FMP - 12M Series 12	316.84	1	12,173.92	1
DSP BlackRock FMP - 13M Series 4	-	-	53,714.73	
DSP BlackRock DAF - Series 2 - 36M	8,372.01	5	9,81,829.05	
DSP BlackRock DAF - Series 3 - 36M	2,664.03	2	12,044.37	1
DSP BlackRock DAF - Series 4 - 36M	11,885.42	4	6,98,384.64	5
DSP BlackRock DAF - Series 5 - 36M	-	-	93,47,005.71	4
DSP BlackRock DAF - Series 1 - 36M	15,378.79	2	-	-
DSP BlackRock FMP - 12M Series 16	7,088.91	2	-	-
Total	6,55,81,972.77	23,453	6,14,47,429.08	1,805

Apart from the above, a further sum of ₹ 17,30,787/- pertaining to 188 cases is outstanding for more than 3 years and is in the Investor Protection Fund.

ANNEXURE V: PROXY VOTING POLICY

INTRODUCTION

The Corporate Governance Committee ('the Committee') of DSP BlackRock Investment Managers Pvt. Ltd. ('DSPBRIM'), Asset Management Company to DSP BlackRock Mutual Fund ('Fund'), interalia addresses proxy voting issues on behalf of all the Schemes of the Fund. The Committee comprises of the President & Chief Investment Officer, Senior Fund Managers from the Investment team, Head of Risk, Chief Administrative Officer and the Compliance Officer. In keeping with its fiduciary responsibilities, the Committee reviews all proposals put up for voting even though they may be considered to be routine matters and exercises the votes in the best interest of its unitholders. Each proposal is considered based on the relevant facts and circumstances. From time to time, the Committee can avail/engage professional Proxy Voting advisory firms to obtain research and voting recommendations on resolutions proposed by investee companies. The Committee shall not be bound by the recommendations and shall act at its discretion keeping unitholders interest paramount. The Committee may deviate from the general policies and procedures when it determines the particular facts and circumstances that warrant such deviation to protect the interest of the unitholders.

- PROXY VOTING POLICY
 - Corporate Governance Matters (including changes in the state of incorporation, merger, acquisitions and other corporate restructuring and anti-takeover provisions) will be subject to careful review by the research analyst to determine whether they would be beneficial to shareholders. DSPBRIM will analyze various economic and strategic factors in making the final decision on a merger or acquisition resolution. Corporate restructuring proposals are also subject to a thorough examination on a case-by-case basis.
 - Capital Structure: These proposals relate to various requests, principally from management, for approval of amendments that would alter the capital structure of the Company, such as an increase in authorized shares. As a general matter, DSPBRIM will support requests that it believes enhances the rights of common shareholders and oppose requests that appear to be unreasonably dilutive.
 - Compensation and Benefits: We generally support proposals for employee equity compensation plans and other employee ownership plans provided our research does not indicate that approval of the plan would be against shareholder interest. These proposals concern those issues submitted to shareholders related to management compensation and employee benefits. As a general matter, we favor disclosure of a Company's compensation and benefit policies and oppose excessive compensation, but believe that compensation matters are normally best determined by a corporation's Board of Directors, rather than shareholders. Proposals to "micro-manage" a Company's compensation practices or to set arbitrary restrictions on compensation or benefits would therefore generally not be supported
 - D. Social and Corporate Social Responsibilities: These are shareholder proposals addressing either corporate social and environmental policies or requesting specific reporting on these issues. We generally do not support proposals on social issues that lack a demonstrable economic benefit to the issuer and the Fund investing in such issuer. DSPBRIM seeks to make proxy voting decisions in the manner most likely to protect and promote the long term economic value of the securities held in the scheme. We intend to support economically advantageous corporate practices while leaving direct oversight of the Company management and strategy to the Board of Directors. We seek to avoid micromanagement of Companies, as we believe that the Company's Board of Directors is best positioned to represent shareholders and oversee management on shareholders behalf. Issues of corporate social and environmental responsibility are evaluated on a case-by case basis within the framework
 - E. Board of Directors: DSPBRIM generally supports the Board's nominees in the election of Directors and generally supports proposals that strengthen the independence of the Board of Directors. As a general matter, we believe that a Company's Board of Directors (rather than shareholders) is most likely to have access to important, non-public information regarding a Company's business and prospects, and is therefore best-positioned to set corporate policy and oversee management. We therefore believe that the foundation of good corporate governance is the selection of responsible, qualified, independent corporate Directors who are likely to diligently represent the interest of the shareholders and oversee management of the corporation in the manner that will seek to maximize shareholder value over

Annual Report 2015-2016: Dual Advantage Fund and RGESS Fund



time. In individual cases, consideration may be given to a Director nominee's history of representing shareholder interests as a Director of the company issuing the proxy or other companies, or other factors to the extent deemed relevant by the Committee. Other issues

- (a) Auditors: These proposals concern those issues submitted to shareholders related to the selection of the auditors. As a general matter, we believe that corporate auditors have a responsibility to represent the interest of shareholders and provide an independent view on the propriety of financial reporting decisions of corporate management. While we will generally defer to a corporation's choice of auditor, in individual cases, consideration may be given to an auditors' history of representing shareholder interests as auditor of the Company issuing the proxy or other Companies, to the extent deemed relevant.
- (b) Corporate Charter and By-Laws: These proposals relate to various requests for approval of amendments to a corporation's charter or by-laws. We generally vote against anti-takeover proposals and proposals that would create additional barriers and costs to corporate transactions that are likely to deliver premiums to shareholders.
- (c) Conflict of Interest and governance measures for investment in group companies of AMC and investment in companies that have subscribed to the units of any scheme of DSP BlackRock Mutual Fund (Fund): DSPBRIM is an affiliate of a large, diverse financial services firm with many affiliates and makes its best efforts to avoid conflicts of interest. However, conflict of interest can arise in certain situations. Few examples of such situations are:
 - Investee Company is a client of DSPBRIM or its affiliates
 - Investee Company is an entity participating to a material extent in the distribution of products managed or advised by DSPBRIM
 - Investee Company has subscribed to the units of any of the schemes of Fund. None of the schemes of the Fund shall invest in group companies of DSPBRIM. Further, DSPBRIM shall endeavour to resolve conflicts of interest in the interest of the unitholders. Nonetheless, even though a potential conflict of interest exists, DSPBRIM may vote in opposition to the recommendations of an investee company's management.
- (d) Internal Control Mechanism: Internal controls and checks are in place at various key steps in the process of exercise of votes as considered relevant/material by DSPBRIM. The Committee, periodically reviews the implementation of the policy and disclosure requirements. REPORTS TO THE BOARD

DSPBRIM will report to the Trustee Company on proxy votes it has made on behalf of the Fund, at least annually.

ANNEXURE VI: CERTIFICATION FROM AUDITORS ON VOTING REPORT FOR 2015-16

M. P. Chitale & Co.

Chartered Accountants

1/11, Prabhadevi Ind. Estate, 1st Flr., Opp. Siddhivinayak Temple, Veer Savarkar Marg, Prabhadevi, Mumbai - 25 • Tel.: 43474301-03 • Fax: 43474304

The Board of Directors, DSP BlackRock Investment Managers Pvt. Ltd./ DSP BlackRock Trustee Company Pvt. Ltd. 10th Floor, Mafatlal Centre, Nariman Point. Mumbai-400 021

We have been appointed by DSP BlackRock Investment Managers Pvt. Ltd. ('AMC') to provide certification on the proxy reports being disclosed by the AMC in terms of SEBI circular No. CIR/IMD/DF/05/2014 dated March 24, 2014 to issue a certificate to be submitted to trustees.

We have verified the voting disclosures made by DSP BlackRock Investment Managers Pvt. Ltd. on the website for the year 2015-16 on the basis of data obtained from custodian and the AMC w.r.t. the voting decision (either to vote for/against/abstain from voting) duly supported by the rationale for each agenda item.


We certify that AMC has disclosed details of all the votes cast in the format specified in the circular. We certify that the voting reports disclosed by the AMC on its website (www.dspblackrock.com), are in accordance with the requirements of SEBI Circular no. CIR-IMD/DF/2014 dated March 24, 2014 read with circular no. SEBI/IMD/CIR No 18 / 198647 / 2010 dated March 15, 2010.

This certification has been issued for submission to Board of Directors of DSP BlackRock Trustee Company Pvt. Ltd. in terms of SEBI circular No. CIR/IMD/DF/05/2014 dated March 24, 2014 and should not be used for any other purpose other than mentioned in the said circular.

Yours faithfully.

For M.P. Chitale & Co. **Chartered Accountants** Firm Reg. No. 101851W

Vidya Barje **Partner** M. No. 104994 Mumbai, April 09, 2016



ANNEXURE VII: DETAILS OF VOTES CAST DURING THE FINANCIAL YEAR APRIL 1, 2015 TO MARCH 31, 2016

Quarter	Meeting Date	Company Name	Type of meetings (AGM/ EGM)	Proposal by Mgmt or Shareholder	Proposal's description	Investee company's Mgmt Recommendation	Vote (For/ Against/ Abstain)	Reason supporting the vote decision
Jun-15	2-Apr-15	GODREJ PROPERTIES LIMITED	PB		To amend/substitute clause V(i) of part C of the Godrej Properties Ltd. Employee Stock Grant Scheme 2011 (GPL ESGS).	For	For	We believe that ESOP schemes help in aligning the interests of employees with those of shareholders, and hence we support this resolution
Jun-15	8-Apr-15	AMBUJA CEMENTS LIMITED	AGM		Adoption of Accounts	For	For	Approved as part of routine business operations
Jun-15 Jun-15	8-Apr-15 8-Apr-15	AMBUJA CEMENTS LIMITED AMBUJA CEMENTS LIMITED	AGM AGM		Declaration of Dividend Re-appointment of Mr. B L Taparia as Director	For For	For	Approved as part of routine business operations We are comfortable with re-appointment of Mr. B L Taparia as Director
Jun-15	8-Apr-15	AMBUJA CEMENTS LIMITED	AGM	Mgmt	Re-appointment of Mr. Ajay Kapur as Director	For	For	We are comfortable with re-appointment of Mr. Ajay Kapur as Director
Jun-15	8-Apr-15	AMBUJA CEMENTS LIMITED	AGM	Mgmt	Appointment of M/s SRBC & Co LLP, Chartered Accountants as Auditors	For	For	We are comfortable with appointment of M/s SRBC & Co LLP, Chartered Accountants as Auditors
Jun-15	8-Apr-15	AMBUJA CEMENTS LIMITED	AGM	Mgmt	Appointment of Ms Usha Sangwan as Director	For	For	We are comfortable with appointment of Ms Usha Sangwan as Director
Jun-15	8-Apr-15	AMBUJA CEMENTS LIMITED	AGM	Mgmt	Payment of commission to Non- Executive Directors	For	For	Approved as part of routine business operations
Jun-15	8-Apr-15	Ambuja cements limited	AGM	Mgmt	Ratification of remuneration to Cost Auditors M/s P M Nanabhoy & Co, Cost Accountants	For	For	Approved as part of routine business operations
Jun-15	9-Apr-15	STRIDES ARCOLAB LIMITED	PB	Mgmt	Scheme of Amalgamation between Shasun Pharmaceuticals Ltd. (Transferor Company) and Strides Arcolab Ltd. (Transferee Company) and their respective shareholders and creditors		For	The merger of Strides with Shasun will result in a larger but more streamlined product portfolio and increased R&D strength. The combined entity will also benefit from a larger scale and operational cost savings. We believe that this merger is in the long term interest of shareholders of both companies.
Jun-15	9-Apr-15	IDFC LIMITED	CRT	Mgmt	Scheme of Arrangement among IDFC Ltd. and IDFC Bank Ltd. and their respective shareholders and creditors.	For	For	The proposed scheme of arrangement is to comply with RBI new banking guidelines. Hence, we support this resolution
Jun-15	10-Apr-15	BHARTI AIRTEL LIMITED	PB	Mgmt	Implementation of the ESOP Scheme 2005 through ESOP Trust and related amendment in the ESOP Scheme 2005.	For	For	We believe that ESOP schemes help in aligning the interests of employees with those of shareholders, and hence we support this resolution
Jun-15	10-Apr-15	BHARTI AIRTEL LIMITED	РВ	Mgmt	Authorization to the ESOP Trust for secondary acquisition of shares and provision of money for acquisition of such shares.	For	For	We believe that ESOP schemes help in aligning the interests of employees with those of shareholders, and hence we support this resolution
Jun-15	10-Apr-15	STRIDES ARCOLAB LIMITED	CRT	Mgmt	Scheme of Amalgamation between Shasun Pharmaceuticals Ltd. (the transferor company) and the Applicant company (which is the transferee company) and their respective shareholders and creditors	For	For	The merger of Strides with Shasun will result in a larger but more streamlined product portfolio and increased R&D strength. The combined entity will also benefit from a larger scale and operational cost savings. We believe that this merger is in the long term interest of shareholders of both companies.
Jun-15	14-Apr-15	TECHNO ELECTRIC AND ENGINEERING COMPANY LIMITED	PB	Mgmt	Sale/Disposal of Wind Power Assets	For	For	Sale of wind power assets is positive as these are low ROE businesses, and should improve the return metrics of the parent entity
Jun-15	17-Apr-15	CRISIL LIMITED	AGM		Adoption of Accounts	For	For	Approved as part of routine business operations
Jun-15 Jun-15	17-Apr-15 17-Apr-15	CRISIL LIMITED CRISIL LIMITED	AGM AGM		Declaration of Dividend Re-appointment of Mr. Douglas L Peterson as Director	For For	For	Approved as part of routine business operations We are comfortable with re-appointment of Mr. Douglas L Peterson as Director
Jun-15	17-Apr-15	CRISIL LIMITED	AGM	Mgmt	Appointment of M/s S R Batliboi & Co LLP, Chartered Accountants as Auditors	For	For	We are comfortable with appointment of M/s S R Batliboi & Co LLP, Chartered Accountants as Auditors
Jun-15	17-Apr-15	CRISIL LIMITED	AGM	Mgmt	Appointment of Mr. Neeraj Sahai as Non-Executive Director, liable to retire by rotation	For	For	We are comfortable with appointment of Mr. Neeraj Sahai as Non- Executive Director, liable to retire by rotation
Jun-15	18-Apr-15	INDIAN TERRAIN FASHIONS LIMITED	PB	Mgmt	To approve Related Party Transactions with Celebrity Fashion Ltd.	For	For	We are comfortable with the related party transactions with Celebrity Fashions Limited as it is required for the growth of the company
Jun-15	19-Apr-15	ADANI PORTS AND SPECIAL ECONOMIC ZONE LIMITED	РВ		Composite Scheme of Arrangement between Adani Enterprises Ltd. and Adani Ports and Special Economic Zone Ltd. and Adani Power Ltd. and Adani Transmission Ltd. and Adani Mining Pvt. Ltd. and their respective shareholders and Creditors		For	Pursuant to the above, AEL will cease to be the holding company of APSEZ, APL, ATL and AMPL. This will simplify the corporate structure and enable shareholders of AEL to directly hold shares in the operating companies.
Jun-15	20-Apr-15	ADANI PORTS AND SPECIAL ECONOMIC ZONE LIMITED	CRT		Composite Scheme of Arrangement between Adani Enterprises Ltd. and Adani Ports and Special Economic Zone Ltd. and Adani Power Ltd. and Adani Transmission Ltd. and Adani Mining Pvt. Ltd. and their respective shareholders and Creditors		For	Pursuant to the above, AEL will cease to be the holding company of APSEZ, APL, ATL and AMPL. This will simplify the corporate structure and enable shareholders of AEL to directly hold shares in the operating companies.
Jun-15	22-Apr-15	KSB PUMPS LIMITED	AGM	Mgmt	Appointment of Ms Sulajja Firodia Motwani as Independent Director	For	Against	Appointment of Ms. Sulajja Motwani as Independent director Ms. Sulajja Motwani was declared a willful defaulter (as per CIBIL) as on 31 December 2014, in connection to Athena Financial Services Ltd. (formerly known as Kinetic Finance Ltd.). This may impact the companies ability to raise money in the future.



		1		1			I	
Quarter	Meeting Date	Company Name	Type of meetings (AGM/ EGM)	Proposal by Mgmt or Shareholder	Proposal's description	Investee company's Mgmt Recommendation	Vote (For/ Against/ Abstain)	Reason supporting the vote decision
Jun-15	22-Apr-15	KSB PUMPS LIMITED	AGM	Mgmt	Appointment of Mr. V K Viswanathan as Independent Director	For	For	We are comfortable with the appointment of Mr. V K Viswanathan as Independent Director
Jun-15	22-Apr-15	KSB PUMPS LIMITED	AGM	Mgmt	Payment of remuneration to Cost Auditors M/s Dhananjay V Joshi & Associates, Cost Accountant	For	For	We are fine with the proposed remuneration for the Cost Auditors
Jun-15	22-Apr-15	KSB PUMPS LIMITED	AGM	Mgmt	Tassociates, Cost Accountant to the control of the cost of the cos	For	For	As part of its normal course of business, KSB Pumps enters into commercial transactions on an ongoing basis with KSB AG (promoter company) for purchase and sale of goods/ rendering and availing of services related to business mainly for products, sales support, systems including IT, knowhow and Royalty. The proposed annual limits for the transactions are ₹ 2 bn to be carried out with KSB AG, Germany is at arm's length and in the ordinary course of business.
Jun-15	22-Apr-15	KSB PUMPS LIMITED	AGM		Adoption of Accounts	For	For	Approved as part of routine business operations
Jun-15 Jun-15	22-Apr-15 22-Apr-15	KSB PUMPS LIMITED KSB PUMPS LIMITED	AGM AGM		Declaration of Dividend Re-appointment of Mr. N N Kampani as	For For	For For	Approved as part of routine business operations We are comfortable with re-appointment of Mr. N N Kampani as
Jun-15	22-Apr-15	KSB PUMPS LIMITED	AGM	Mgmt	Director Re-appointment of Mr. W Spiegel as Director	For	For	Director We are comfortable with re-appointment of Mr. W Spiegel as Director
Jun-15	22-Apr-15	KSB PUMPS LIMITED	AGM	Mgmt	Re-appointment of M/s Deloitte Haskins & Sells LLP, Chartered Accountants as Auditors		For	We are comfortable with re-appointment of M/s Deloitte Haskins & Sells LLP, Chartered Accountants as Auditors
Jun-15	28-Apr-15	TATA CONSULTANCY SERVICES LIMITED	CRT	Mgmt	Amalgamation between CMC Ltd. and Tata Consultancy Services Ltd. and their respective shareholders.	For	For	We see synergies in the proposed merger, and see the two businesses as being complementary to each other
Jun-15	30-Apr-15	TORRENT POWER LIMITED	CRT	Mgmt	Scheme of Amalgamation of Torrent Energy Ltd. (Transferor company - 1) and Torrent Cables Ltd. (Transferor company - 2) with Torrent Power Ltd.		For	The proposed scheme of amalgamation will result in a more consolidated company structure.
Jun-15	30-Apr-15	CANARA BANK	EGM	Mgmt	Preferential allotment of 4,00,00,000 equity shares of the Bank to M/s Life Insurance Corporation of India (LIC)		For	Capital infusion for meeting capital adequacy requirements
Jun-15	30-Apr-15	SOMANY CERAMICS LIMITED	PB	Mgmt	Issue of further Securities	For	For	Somany Ceramics Ltd. (Somany) seeks to issue securities upto ₹ 1.5 bn. The objective of the issuance is to meet its capital expenditure and working capital requirements, funding growth opportunities including investing in existing and proposed business ventures, reduction in debts and general corporate purposes.
Jun-15	30-Apr-15	SOMANY CERAMICS LIMITED	PB	Mgmt	Increase the aggregate limit for investment by the Foreign Institutional Investors / Foreign Portfolio investors and Non Resident Indians in Equity Shares capital of the Company.		For	The resolution will enable FIIs to acquire shares of the company within the revised ceiling under the portfolio investment scheme of the Reserve Bank of India. The participation of FIIs in the capital normally enhances shareholders' value.
Jun-15	5-May-15	TORRENT POWER LIMITED	PB	Mgmt	Scheme of Amalgamation of Torrent Energy Ltd. (Transferor company - 1) and Torrent Cables Ltd. (Transferor company - 2) with Torrent Power Ltd.	For	For	The proposed scheme of amalgamation will result in a more consolidated company structure.
Jun-15	5-May-15	TORRENT POWER LIMITED	PB	Mgmt	To approve the revision in terms of appointment of Shri Jinal Mehta, Whole-time Director	For	For	We are comfortable with the proposed terms of appointment of Mr. Jinal Mehta as Whole-time Director
Jun-15	6-May-15	ACTION CONSTRUCTION EQUIPMENT LIMITED	PB	Mgmt	Increase in the Authorized Share Capital.	For	For	The present authorize share capital of the company is ₹ 245.0 mn consisting of 122.5 mn equity shares of ₹ 2.0 each. The company proposes to increase the authorize share capital to ₹ 502.5 mn to absorb the merger with ACE TC Rentals Pvt. Ltd. (an associate company).
Jun-15	6-May-15	ACTION CONSTRUCTION EQUIPMENT LIMITED	PB	Mgmt	Re-classification of the authorized share capital and amendment in the Memorandum of Association.		For	The company proposes to reclassify the authorized shares amounting to ₹ 502.5 mn divided into 100 mn equity shares of ₹ 2.0 each and 30.25 mn 8% Redeemable Cumulative Preference shares of ₹ 10 each. The respective capital clause of the Memorandum of Association will be substituted by new clause, stating the above reclassification of authorized share capital.
Jun-15	6-May-15	ACTION CONSTRUCTION EQUIPMENT LIMITED	PB		Ratification of Managerial remuneration of Mr. Vijay Agarwal Chairman & Managing Director.		For	The proposed remuneration is in-line with the peers in the industry
Jun-15	6-May-15	ACTION CONSTRUCTION EQUIPMENT LIMITED	PB	Mgmt	Ratification of Managerial remuneration of Mrs. Mona Agarwal Whole-Time Director.		For	The proposed remuneration is in-line with the peers in the industry
Jun-15	6-May-15	ACTION CONSTRUCTION EQUIPMENT LIMITED	PB	Mgmt	Transactions with related parties under section 188 of the Companies Act, 2013.		For	The transactions are operational in nature and the company has confirmed that these are at arms-length. Hence, we are comfortable with this resolution
Jun-15	6-May-15	ABB INDIA LIMITED	AGM		Adoption of Accounts	For	For	Approved as part of routine business operations
Jun-15 Jun-15	6-May-15 6-May-15	ABB INDIA LIMITED ABB INDIA LIMITED	AGM AGM		Declaration of Dividend Appointment of M/s S R Batliboi &	For For	For For	Approved as part of routine business operations We are comfortable with appointment of M/s S R Batliboi &
					Associates LLP, Chartered Accountants as Auditors			Associates LLP, Chartered Accountants as Auditors

		1		1		_	I	
Quarter	Meeting Date	Company Name	Type of meetings (AGM/ EGM)	Proposal by Mgmt or Shareholder	Proposal's description	Investee company's Mgmt Recommendation	Vote (For/ Against/ Abstain)	Reason supporting the vote decision
Jun-15	6-May-15	ABB INDIA LIMITED	AGM	Mgmt	Re - Appointment of Mr. Tarak Mehta as Director	For	For	We are comfortable with re-appointment of Mr. Tarak Mehta as Director
Jun-15	6-May-15	ABB INDIA LIMITED	AGM	Mgmt	Appointment of Mr. Nasser Munjee as Non-Executive Independent Director	For	For	We are comfortable with appointment of Mr. Nasser Munjee as Non-Executive Independent Director
Jun-15	6-May-15	ABB INDIA LIMITED	AGM	Mgmt	Appointment of Mr. Darius E Udwadia	For	For	We are comfortable with appointment of Mr. Darius E Udwadia as
Jun-15	6-May-15	ABB INDIA LIMITED	AGM	Mgmt	as Non-Executive Independent Director Appointment of Mr. Renu Sud Karnad	For	For	Non-Executive Independent Director We are comfortable with appointment of Mr. Renu Sud Karnad as
Jun-15	6-May-15	ACTION CONSTRUCTION EQUIPMENT LIMITED	PB	Mgmt	as Non-Executive Independent Director Re-appointment of Mr. Vijay Agarwal Chairman & Managing Director for a period of 3 years	For	For	Non-Executive Independent Director We are comfortable with re-appointment of Mr. Vijay Agarwal Chairman & Managing Director for a period of 3 years
Jun-15	6-May-15	ACTION CONSTRUCTION EQUIPMENT LIMITED	PB	Mgmt	Re-appointment of Mrs. Mona Agarwal Whole-Time Director for a period of 3 Years.	For	For	We are comfortable with Re-appointment of Mrs. Mona Agarwal Whole-Time Director for a period of 3 Years.
Jun-15	6-May-15	ACTION CONSTRUCTION EQUIPMENT LIMITED	PB	Mgmt	Re-appointment of Mr. Sorab Agarwal Executive Director for a period of 3 years.	For	For	We are comfortable with re-appointment of Mr. Sorab Agarwal Executive Director for a period of 3 years.
Jun-15	9-May-15	HCL INFOSYSTEMS LIMITED	PB	Mgmt	Alteration of the objects Clause and Liability Clause of the Memorandum of Association of the Company.	For	For	The provisions of the Companies Act, 2013 which have come into force with effect from 1 April 2014, require stating the Objects Clause and Liability Clause of MOA in a different manner. This resolution is required to make the necessary changes to the MOA.
Jun-15	9-May-15	HCL INFOSYSTEMS LIMITED	РВ	Mgmt	Adoption of new set of Articles of Association.	For	For	The existing AoA are based on the Companies Act, 1956 and several regulations in the existing AoA contain references to specific sections of the Companies Act, 1956 and some regulations in the existing AoA are no longer in conformity with the Companies Act, 2013. This resolution is required to make the necessary changes to the AoA.
Jun-15	9-May-15	HCL INFOSYSTEMS LIMITED	PB	Mgmt	Change in borrowing limits	For	For	The company's credit facilities have been rated IND A/Stable/IND A1+, which reflects adequate degree of safety regarding timely servicing of financial obligations. The increase in borrowing limits is an enabling resolution for future capital raise.
Jun-15	9-May-15	HCL INFOSYSTEMS LIMITED	PB	Mgmt	Creation of Charge / mortgage on properties of the Company in favor of banks / FI's etc.	For	For	The resolution enables the company to raise secured debt. Secured loans typically have easier repayment terms, less restrictive covenants and marginally lower interest rates.
Jun-15	9-May-15	HCL INFOSYSTEMS LIMITED	PB	Mgmt	Appointment of Mr. Premkumar Seshadri, Executive Vice-Chairman as Managing Director.	For	For	Premkumar Seshadri, 56 years old, has been associated with the HCL Group for around 30 years. His appointment is in-line with all the statutory requirements.
Jun-15	11-May-15	ASTRA MICROWAVE PRODUCTS LIMITED	PB	Mgmt	Issue of Securities	For	For	It is an enabling resolution to raise additional capital to meet investments in Joint Venture companies. With the increase in FDI cap in defence from 26% to 49%, AMPL now has opportunity for further foreign funding.
Jun-15	11-May-15	ASTRA MICROWAVE PRODUCTS LIMITED	PB	Mgmt	Appointment of Sri Ganapathi Subramani Sabarinathan as an Independent Director.	For	For	Approved as part of routine business operations
Jun-15	13-May-15	GLENMARK PHARMACEUTICALS LIMITED	EGM	Mgmt	Preferential issue and allotment of Equity shares	For	For	Fund raising good for debt reduction and will reduce leverage levels
Jun-15	14-May-15	CASTROL INDIA LIMITED	AGM		Adoption of Accounts	For	For	Approved as part of routine business operations
Jun-15 Jun-15	14-May-15 14-May-15	CASTROL INDIA LIMITED CASTROL INDIA LIMITED	AGM AGM		Declaration of Dividend Re-appointment of Mr. Peter Weidner	For	For For	Approved as part of routine business operations We are comfortable with re-appointment of Mr. Peter Weidner as
Jun-15	14-May-15	CASTROL INDIA LIMITED	AGM	_	as Director Re-appointment of Mr. Ravi Kirpalani as		For	Director We are comfortable with re-appointment of Mr. Ravi Kirpalani as
Jun-15	14-May-15	CASTROL INDIA LIMITED	AGM		Director Appointment of M/s. SRBC & Co LLP as		For	Director We are comfortable with appointment of M/s. SRBC & Co LLP as
Jun-15	14-May-15	CASTROL INDIA LIMITED	AGM		Statutory Auditors Payment of remuneration to the		For	Statutory Auditors Since 2011, the non-executive directors have been eligible to receive
	,			J	Directors (Other than Managing Director or Whole-time Director) not exceeding 1 % of net profit for 5 years effective 01.01.2015		FOI	since 2011, the indrexecture directors have been eligible to receive commission of upto 1% of the company's net profits. However, their pay has remained significantly lower than this threshold and has remained fixed at ₹ 2.6 mn for the last three years.
Jun-15	14-May-15	CASTROL INDIA LIMITED	AGM	Mgmt	Payment of remuneration to Cost Auditors M/s Kishore Bhatia & Associates, Cost Accountant	For	For	Approved as part of routine business operations
Jun-15	15-May-15	POWER GRID CORPORATION OF INDIA LIMITED	PB	Mgmt	To raise funds in INR or any other acceptable foreign currency as permitted by RBI upto ₹ 13,000 crore, from domestic / external sources through issue of secured / unsecured, non-convertible, non-cumulative, redeemable, taxable / tax-free bonds under private placement during the financial year 2015-16, in upto eight tranches / offers and each tranche / offer shall be upto ₹ 2000 crore of Bonds with / without Green Shoe Option.	For	For	PGCL had a debt of ₹ 880 bn, as against a networth of ₹ 344.6 bn as on 31 March 2014. Due to the backing of the Government, the company's bank facilities are rated CRISIL AAA / Stable/ CRISIL A1+, which denotes highest degree of safety regarding timely servicing of financial obligations. PGCL has an approved overall borrowing limit of ₹ 1300 bn. Of this ₹ 160 bn is earmarked towards raising secured / unsecured, non-convertible, non-cumulative, redeemable, taxable/tax-free Bonds under private placement / Term Loans / Term loan in the form of Line of Credit / ECB / FCB / Multilateral funding / Suppliers credit in one or more tranches depending upon the requirement of funds during FY16. Of this the company proposes to raise ₹ 130 bn through issue of Bonds on a private placement basis. We support this resolution.



	1	1		1			1	
Quarter	Meeting Date	Company Name	Type of meetings (AGM/ EGM)	Proposal by Mgmt or Shareholder	Proposal's description	Investee company's Mgmt Recommendation		Reason supporting the vote decision
Jun-15	15-May-15	POWER GRID CORPORATION OF INDIA LIMITED	PB	Mgmt	To provide any security(ies) / guarantees(s) in connection with loan(s) and / or any form of debt including ECBs and / or provide inter corporate loan(s) on cost to cost basis and back to back servicing, or a combination thereof, upto an amount of ₹ 1,400 crore to project SPVs acquired / to be acquired by POWERGRID under Tariff based competitive bidding viz, Vindhyachal Jabalpur Transmission Ltd., Gadarwara (A) Transco Ltd. and Gadarwara (B) Transmission Ltd.	For	For	Based on the current regulatory guidelines issued by the Government, for each transmission project under the Tariff Based Competitive Bidding (TBCB) policy, the successful bidder has to acquire the special-purpose vehicle to execute the project on Build, Own, Operate and Maintain ("BOOM") basis. Based on the new tariff policy, PGCL is implementing new projects through three 100% wholly owned / to be owned subsidiaries (Project SPVs). In order to ensure that the project SPVs are able to raise capital and get sufficient funding for their capex programs, PGCL seeks shareholder approval to enter into related party transactions and provide guarantees and/or inter-corporate loans of upto ₹ 14 bn to these three SPVs. Since all the recipient parties are wholly-owned subsidiaries of the company, on a consolidated basis there will be no impact on the financials of the company.
Jun-15	15-May-15	POWER GRID CORPORATION OF INDIA LIMITED	PB	Mgmt	To render all inputs and services as may be required on cost to cost basis to the projects SPVs acquired / to be acquired by POWERGRID under Tariff based competitive bidding viz, Vindhyachal Jabalpur Transmission Ltd., Gadarwara (A) Transco Ltd. and Gadarwara (B) Transmission Ltd.		For	Since all the recipient parties are wholly-owned subsidiaries of the company, on a consolidated basis there will be no impact on the financials of the company, and we support this resolution.
Jun-15	18-May-15	CADILA HEALTHCARE LIMITED	PB	Mgmt	Issuance of Equity Shares including Convertible Bonds / Debentures through qualified Institutional Placement [QiP] and / or Depository Receipts or any other modes for an amount not exceeding ₹ 10000 crore		For	This is an enabling resolution to raise funds. The funds will be used for organic and inorganic growth, capital expenditure, long term working capital, refinancing the existing borrowings, and such other general corporate purposes. We therefore support this resolution.
Jun-15	18-May-15	CADILA HEALTHCARE LIMITED	PB	Mgmt	Borrow from ₹ 1500 crore to ₹ 10000 crore	For	For	This is an enabling resolution to raise funds. The funds will be used for organic and inorganic growth, capital expenditure, long term working capital, refinancing the existing borrowings, and such other general corporate purposes. We therefore support this resolution.
Jun-15	18-May-15	CADILA HEALTHCARE LIMITED	PB	Mgmt	Issuance of Unsecured / secured Redeemable Non-Convertible Debentures / Bonds on private placement basis		For	This is an enabling resolution to raise funds. The funds will be used for organic and inorganic growth, capital expenditure, long term working capital, refinancing the existing borrowings, and such other general corporate purposes. We therefore support this resolution.
Jun-15	18-May-15	CADILA HEALTHCARE LIMITED	PB	Mgmt	Creation of charge	For	For	The resolution enables the company to provide security for its borrowings. Secured loans typically have easier repayment terms, less restrictive covenants, and marginally lower interest rates.
Jun-15	20-May-15	BAJAJ FINANCE LIMITED	EGM	Mgmt	Appointment of Mr. Rajeev Jain as a Director liable to retire by rotation	For	For	We are comfortable with the proposed appointment of Mr. Rajeev Jain as a Director.
Jun-15	20-May-15	BAJAJ FINANCE LIMITED	EGM	Mgmt	Appointment of Mr. Rajeev Jain as Managing Director	For	For	We are comfortable with the proposed appointment of Mr. Rajeev Jain as Managing Director
Jun-15	20-May-15	BAJAJ FINANCE LIMITED	EGM	Mgmt	Issue of securities for an aggregate amount upto ₹ 1400 crores through Qualified Institutions Placement in accordance with the Securities and Exchange Board of India (Issue of Capital and Disclosure Requirements) Regulations, 2009 to Qualified Institutional Buyers.		For	This is an enabling resolution to raise additional capital to meet long term working capital requirements, capital expenditure and other general corporate purposes and to meet the capital adequacy norms laid down by the Reserve Bank of India. The company plans to raise these funds to meet its growth plans over the next 2-3 years.
Jun-15	20-May-15	BAJAJ FINANCE LIMITED	EGM	Mgmt	Preferential issue of warrants upto 9,25,000 warrants convertible into equivalent number of equity shares to Bajaj Finserv Ltd., the promoter, in accordance with the Securities and Exchange Board of India (Issue of Capital and Disclosure Requirements) Regulations, 2009.		For	Issuance of Preferential Warrants to promoters will support future growth. We view additional equity infusion by promoters as a positive development.
Jun-15	25-May-15	DYNAMATIC TECHNOLOGIES LIMITED	PB	Mgmt	Allocation of the ceiling of 26% of the paid up equity share capital	For	For	The proposal is for allocating a limit of 26% of paid up equity capital for foreign investors. This will entail better participation by foreign investors
Jun-15	25-May-15	DYNAMATIC TECHNOLOGIES LIMITED	PB	Mgmt	Confirmation of appointment of Mr. James Tucker as Director	For	For	We are comfortable with the appointment of Mr. James Tucker as Director
Jun-15	25-May-15	DYNAMATIC TECHNOLOGIES LIMITED	PB	Mgmt	Confirmation of appointment of Mr. P S Ramesh as Director	For	For	We are comfortable with the appointment of Mr. P S Ramesh as Director
Jun-15	25-May-15	DYNAMATIC TECHNOLOGIES LIMITED	РВ		Approval for appointment of Mr. P.S. Ramesh as Executive Director and Chief Operating Officer – Hydraulics, India and payment of remuneration thereon		For	We are comfortable with the appointment of Mr. P.S. Ramesh as Executive Director and Chief Operating Officer – Hydraulics, India. The proposed remuneration is in-line with the peers in the industry
Jun-15	25-May-15	DYNAMATIC TECHNOLOGIES LIMITED	PB	Mgmt	Confirmation of appointment of Mr. Hanuman Kumar Sharma as Director of the Company	For	For	We are comfortable with the appointment of Mr. Hanuman Kumar Sharma as Director

Quarter	Meeting Date	Company Name	Type of meetings (AGM/ EGM)	Proposal by Mgmt or Shareholder	Proposal's description	Investee company's Mgmt Recommendation	Vote (For/ Against/ Abstain)	Reason supporting the vote decision
Jun-15	25-May-15	DYNAMATIC TECHNOLOGIES LIMITED	PB	Mgmt	Appointment of Mr. Hanuman Kumar Sharma, as Executive Director and Chief Financial Officer and payment of remuneration		For	We are comfortable with the appointment of Mr. Hanuman Kumar Sharma as Executive Director and Chief Financial Officer. The proposed remuneration is in-line with the peers in the industry
Jun-15	25-May-15	DYNAMATIC TECHNOLOGIES LIMITED	PB	Mgmt	Alteration of MOA	For	For	The proposal is for amendment of memorandum of association for allocating the ceiling of 26% of paid up equity capital for foreign investors. Hence, we support this resolution
Jun-15	25-May-15	DYNAMATIC TECHNOLOGIES LIMITED	PB	Mgmt	Alteration of AOA	For	For	The proposal is for amendment of articles of association for allocating the ceiling of 26% of paid up equity capital for foreign investors. Hence, we support this resolution.
Jun-15	1-Jun-15	DCB BANK LIMITED	AGM		Adoption of Accounts	For	For	Approved as part of routine business operations
Jun-15	1-Jun-15	DCB BANK LIMITED	AGM	Mgmt	Ratify the appointment of the Statutory	For	For	Approved as part of routine business operations
Jun-15	1-Jun-15	DCB BANK LIMITED	AGM	Mgmt	Auditors Re-appointment of Mr. Nasser Munjee as Director		For	We are comfortable with the re-appointment of Mr. Nasser Munjee as Director
Jun-15	1-Jun-15	DCB BANK LIMITED	AGM	Mgmt	Re-appointment of Mr. Nasser Munjee as Non-Executive Part-time Chairman	For	For	We are comfortable with the re-appointment of Mr. Nasser Munjee as Non-Executive Part-time Chairman
Jun-15	1-Jun-15	DCB BANK LIMITED	AGM	Mgmt	Ratification of remuneration paid to Mr. Murali M Natrajan and Re-appointment of Mr. Murali M Natrajan as Managing Director & CEO		For	We are comfortable with the re-appointment of Mr. Murali M Natrajan as Managing Director & CEO. The proposed remuneration is in-line with the peers in the industry
Jun-15	1-Jun-15	DCB BANK LIMITED	AGM	Mgmt	Appointment of Mr. Shaffiq Dharamshi	For	For	We are comfortable with the re-appointment of Mr. Shaffiq Dharamshi as Director
Jun-15	1-Jun-15	DCB BANK LIMITED	AGM	Mgmt	as a Director Appointment of Ms Rupa Devi Singh as	For	For	We are comfortable with the re-appointment of Ms Rupa Devi
Jun-15	3-Jun-15	INFOSYS LIMITED	PB	Mgmt	an Independent Director Alteration of Capital Clause of Memorandum of Association	For	For	Singh as Director The proposal to alter the Capital Clause of Memorandum of Association is required for issue of bonus shares. Hence, we support
Jun-15	3-Jun-15	INFOSYS LIMITED	PB	Mgmt	Approval for the issue of Bonus Shares	For	For	this resolution Issuance of bonus shares is a positive development, and enhances the liquidity of the company's securities in the market. We support this resolution
Jun-15	3-Jun-15	INFOSYS LIMITED	РВ	Mgmt	Transfer business of Finacle to Edgeverve Systems Ltd.	For	For	Edgeverve Systems Limited (Edgeverve) is a wholly owned subsidiary of Infosys, which houses all the product platforms of Infosys. In order to provide greater thrust to this vertical, the company in its last AGM, had sought shareholder approval to hive off all its product units to Edgeverve. However, the Finacle business, which generates ~70% of the total product revenues, was not demerged. Infosys now proposes to hive-off the Finacle unit to Edgeverve. This should help the company cross-leverage on the synergies and offer a greater value proposition to its clients. We therefore support this resolution
Jun-15	3-Jun-15	INFOSYS LIMITED	PB	Mgmt	Transfer business of Edge Services to Edgeverve Systems Ltd.	For	For	The Edge Services delivery unit specializes in customization, implementation and production support of the Edgeverve products. It is currently housed within Infosys. The proposed hive-off of this entity to Edgeverve will enable better integration and seamless delivery of services to clients, and hence we support this resolution.
Jun-15	3-Jun-15	INFOSYS LIMITED	PB	Mgmt	Increase in Authorized Share Capital	For	For	We are fine with all the proposal related to bonus issue and transfer of finacle business and edge services to edgeverve systems. These transfers will not having any material impact on interests of minority shareholders
Jun-15	6-Jun-15	INDUSIND BANK LIMITED	PB	Mgmt	Alteration of AOA	For	For	IndusInd Bank had a capital adequacy ratio of 12.09% as on 31 March 2015, which is close to RBI's minimum requirement of 11.5% (including the capital conservation buffer). The proposed capital raise is required to maintain capital adequacy and sustain future growth. The proposed Alteration of AOA is a requirement for the fund raise.
Jun-15	6-Jun-15	INDUSIND BANK LIMITED	PB	Mgmt	Augmentation of Share Capital	For	For	Indusind Bank had a capital adequacy ratio of 12.09% as on 31 March 2015, which is close to RBI's minimum requirement of 11.5% (including the capital conservation buffer). The proposed capital raise is required to maintain capital adequacy and sustain future growth.
Jun-15	6-Jun-15	GRASIM INDUSTRIES LIMITED	PB	Mgmt	Scheme of Amalgamation of Aditya Birla Chemicals (India) Ltd. with Grasim Industries Ltd.	For	For	Court Convened Meeting - Scheme of Amalgamation of Aditya Birla Chemicals (India) Limited with Grasim Industries Limited. This amalgamation is in the long term interest of shareholders of both companies.
Jun-15	6-Jun-15	INDUSIND BANK LIMITED	PB	Mgmt	Increase in the Authorized Share Capital and Alteration of the Capital Clause of the MOA.	For	For	IndusInd Bank had a capital adequacy ratio of 12.09% as on 31 March 2015, which is close to RBI's minimum requirement of 11.5% (including the capital conservation buffer). The proposed capital raise is required to maintain capital adequacy and sustain future growth.
Jun-15	6-Jun-15	KAVERI SEED COMPANY LIMITED	PB	Mgmt	Increase in Shareholding limit for foreign institutional investors upto an aggregate limit of 49% of the paid-up Equity Share capital of the company.		For	The company seeks shareholder approval to increase the ceiling limit of shareholding by FPIs from 24% to 49% of the paid up equity capital of the company by passing a special resolution. This is fine.



	1	T				_		
Onarter Jun-15	Meeting Date	Company Name	Type of meetings (AGM/EGM)	Proposal by Mgmt or Shareholder	Proposal's description	Investee company's Mgmt Recommendation	의 Vote (For/ Against/ Abstain)	Reason supporting the vote decision For Ultratech, it is a strategic move to expand the production
					Scheme of Arrangement between Ultratech Cement Ltd. and Jaiprakash Associates Ltd. and their respective shareholders and creditors.			and marketing base in the growing markets like Satna Cluster of Madhya Pradesh, which accounts for 10% of the country's cement demand. As Ultratech does not have a significant presence in Madhya Pradesh, the proposed acquisition will help the company garner market share. The two plants, located in Madhya Pradesh, together have a cement production capacity of 4.9 MTPA with power generation capacity of 180 MW. Following the acquisition of these two plants, Ultratech Cement's total cement capacity will increase to 68.1 MTPA. Ultratech remains the largest cement producer in India. Ultratech Cement is acquiring these assets on a slump sale basis for a total consideration of ₹ 53.3 bn, which would be discharged by way of issue of its redeemable preference shares (₹ 1 mn) and debentures (₹ 45.4 bn) to Jaiprakash Associates. Additionally, Ultratech will take over the existing debt (₹ 6.3 bn) and net working capital (₹ 1.6 bn) relating to these assets.
Jun-15	10-Jun-15	ASHOKA BUILDCON LIMITED	PB	Mgmt	Approval of Related Party Transactions under section 188 of the Companies Act, 2013	For	For	The proposed transactions are in the ordinary course of business and at arm's length.
Jun-15	10-Jun-15	ASHOKA BUILDCON LIMITED	PB	Mgmt	Appointment of Ms Sunanda Dandekar as an Independent Director	For	For	We are comfortable with Appointment of Ms Sunanda Dandekar as an Independent Director.
Jun-15	10-Jun-15	ASHOKA BUILDCON LIMITED	PB	Mgmt	Ratify the appointment of and	For	For	Approved as part of routine business operations.
Jun-15	10-Jun-15	GRASIM INDUSTRIES LIMITED	CRT		remuneration to the Cost Auditor. Scheme of Amalgamation of Aditya Birla Chemicals (India) Limited with Grasim Industries Limited and their respective shareholders and creditors		For	Court Convened Meeting - Scheme of Amalgamation of Aditya Birla Chemicals (India) Limited with Grasim Industries Limited. This amalgamation is in the long term interest of shareholders of both companies.
	11-Jun-15 11-Jun-15	CMC LIMITED CMC LIMITED	AGM AGM		Adoption of Accounts Declaration of Dividend	For For	For For	Approved as part of routine business operations. Approved as part of routine business operations.
Jun-15	11-Jun-15	CMC LIMITED	AGM		Re-appointment of Mr. Seturaman		For	We are comfortable with the appointment of Mr. Seturaman
Jun-15	11-Jun-15	CMC LIMITED	AGM	Mgmt	Mahalingam as Director Appointment of M/s Deloitte Haskins & Sells, Chartered Accountants as Auditors	For	For	Mahalingam as Director. We are comfortable with the appointment of Appointment of M/s Deloitte Haskins & Sells, Chartered Accountants as Auditors.
Jun-15	11-Jun-15	CMC LIMITED	AGM	Mgmt	Appointment of Mr. Natarajan Chandrasekaran as Additional Director	For	For	We are comfortable with the appointment of Natarajan
Jun-15	11-Jun-15	CMC LIMITED	AGM	Mgmt	Appointment of Ms Aarthi Subramanian as Additional Director	For	For	Chandrasekaran as Additional Director. We are comfortable with the appointment of Ms Aarthi Subramanian as Additional Director.
Jun-15	11-Jun-15	CRISIL LIMITED	PB	Mgmt	Approval for the appointment of Ms Ashu Suyash as a Director of the Company, liable to retire by rotation and the terms and conditions of appointment of Ms Ashu Suyash as Managing Director & Chief Executive Officer		For	Following the earlier CEO, Ms. Roopa Kudva's decision to resign, CRISIL has appointed Ms. Ashu Suyash as the company's MD & CEO, with effect from 1 June 2015. Ms. Suyash has over 26 years of experience in the financial services industry, and last served as the CEO of L&T Investment Mgmt Limited. We therefore support the resolution pertaining to her appointment as MD & CEO. On the question of remuneration, we think the proposed remuneration is commensurate with the size and complexity of the business. We therefore support this resolution as well.
Jun-15	11-Jun-15	CRISIL LIMITED	PB	Mgmt	Approval for the Buyback of equity shares	For	For	Approved as part of routine business operations
Jun-15	12-Jun-15	RELIANCE INDUSTRIES LIMITED			Adoption of Accounts	For	For	Approved as part of routine business operations
Jun-15 Jun-15	12-Jun-15 12-Jun-15		AGM AGM		Declaration of Dividend on Equity Shares Re-Appointment of the following Directors, retiring by rotation a) Shri Hital R. Meswani b) Shri P.M.S. Prasad		For For	Approved as part of routine business operations We are comfortable with the proposed re-appointment of Shri Hital R.Meswani and Shri P.M.S. Prasad
Jun-15	12-Jun-15	RELIANCE INDUSTRIES LIMITED	AGM	Mgmt	Appointment of Auditors and fixing their remuneration	For	For	We are comfortable with the proposed appointment Chaturvedi & Shah, Deloitte Haskins & Sells LLP and Rajendra & Co., as statutory auditors of the company and the proposed remuneration
Jun-15	12-Jun-15	RELIANCE INDUSTRIES LIMITED	AGM	Mgmt	Appointment of Shri Raminder Singh Gujral as an Independent Director	For	For	We are comfortable with the appointment of Shri Raminder Singh Guiral as an Independent Director
Jun-15	12-Jun-15	RELIANCE INDUSTRIES LIMITED	AGM		Approval of continuation of employ- ment of Shri Pawan Kumar Kapil as Whole-time Director designated as Executive Director		For	We are comfortable with the continuation of employment of Shri Pawan Kumar Kapil as Whole-time Director designated as Executive Director
Jun-15	12-Jun-15	RELIANCE INDUSTRIES LIMITED	AGM	Mgmt	Approval of the remuneration of the Cost Auditors	For	For	The appointment of cost auditors is in-line with statutory requirements.
Jun-15	12-Jun-15	RELIANCE INDUSTRIES LIMITED	AGM	Mgmt	Approval of offer or invitation to subscribe to Non-Convertible Debentures on private placement.		For	We are comfortable with the special resolution seeking approval for debt raise, as it is an enabling resolution and the companys debt instruments carry high credit rating. The company plans to use the proceeds from the issuance to augment long term resources for financing, ongoing capex, and for general corporate purposes.
Jun-15	22-Jun-15	INFOSYS LIMITED	AGM	Mgmt	Adoption of Accounts	For	For	Adoption of accounts is a part of regular business operations and we are comfortable with this resolution.
Jun-15	22-Jun-15	INFOSYS LIMITED	AGM	Mgmt	Declaration of dividend	For	For	Infosys increased its target dividend payout ratio from 40% of consolidated profits to 50% of consolidated profits.

	1	T		1	I			
Quarter	Meeting Date	Company Name	Type of meetings (AGM/ EGM)	Proposal by Mgmt or Shareholder	Proposal's description	Investee company's Mgmt Recommendation	Vote (For/ Against/ Abstain)	Reason supporting the vote decision
Jun-15	22-Jun-15	INFOSYS LIMITED	AGM	Mgmt	Appointment of Mr. U B Pravin Rao as Director	For	For	We are comfortable with the re-appointment of Mr. Pravin Rao as a whole-time director. His appointment is in-line with all the statutory requirements.
Jun-15	22-Jun-15	INFOSYS LIMITED	AGM	Mgmt	Appointment of B S R & Co. LLP as the auditors	For	For	We are comfortable with the appointment of BSR % Co. LLP as the auditors.
Jun-15	22-Jun-15	INFOSYS LIMITED	AGM	Mgmt	Appointment of Mr. Roopa Kudva as Independent Director	For	For	We are comfortable with the appointment of Ms. Rupa Kudva as her appointment is in-line with all the statutory requirements.
Jun-15	22-Jun-15	INFOSYS LIMITED	AGM	Mgmt	Payment of commission to non- executive directors	For	For	Infosys' non-executive directors are all Independent Directors. Commission paid to the Independent Directors aggregated ₹ 76mn in FY15, which is well below the threshold of 1% of profits and is commensurate with the size and complexity of the business.
Jun-15	22-Jun-15	INFOSYS LIMITED	AGM	Mgmt	Purchase of the healthcare business from infosys public services Inc	For	For	The size of the transaction is small relative to the size of Infosys, and there are no implications on the consolidated performance of the company. The consideration for the purchase of the business is less than the prices of the services offered.
Jun-15	22-Jun-15	MINDTREE LIMITED	AGM	Mgmt	Adoption of Accounts	For	For	Adoption of accounts is a part of regular business operations and we are comfortable with this resolution.
Jun-15	22-Jun-15	MINDTREE LIMITED	AGM	Mgmt	Confirmation of Interim Dividend and declaration of Final Dividend	For	For	Total cash outgo on account of dividend and dividend distribution tax for FY15 is 40.4% higher than the dividend paid in FY14. We are comfortable with the proposed dividend payout.
Jun-15	22-Jun-15	MINDTREE LIMITED	AGM	Mgmt	Re-appointment of Mr. Rostow Ravanan as Director	For	For	Rostow Ravanan is the Executive Director of the company and we are comfortable with this resolution.
Jun-15	22-Jun-15	MINDTREE LIMITED	AGM	Mgmt	Appointment of M/s Deloitte Haskins and Sells, Chartered Accountants as Auditors		For	Mindtree proposes to change its statutory auditors and appoint Deloitte Haskins & Sells. The company's previous auditors were BSR & Co since FY11. Hence we are comfortable with this resolution.
Jun-15	22-Jun-15	MINDTREE LIMITED	AGM	Mgmt	Alter the term of office of Prof. Pankaj Chandra as an Independent Director	For	For	The terms of Prof. Pankaj Chandra's directorship are being changed. Prof. Pankaj Chandra was appointed as an Independent Director in March 2012 (under Companies Act 1956) for a period of five years, and he was liable to retire by rotation. Under the Companies Act 2013, Independent Directors are not liable for rotation: therefore, the company proposes to change the terms of Prof. Pankaj Chandra's directorship to not make him liable to retire by rotation.
Jun-15	22-Jun-15	MINDTREE LIMITED	AGM	Mgmt	Alter the term of office of Mr. Ramesh Ramanathan as an Independent Director	For	For	The terms of Ramesh Ramanathan's directorship are being changed. Ramesh Ramanathan was appointed as an Independent Director in May 2012 (under Companies Act 1956) for a period of five years, and he was liable to retire by rotation. Under the Companies Act 2013, Independent Directors are not liable for rotation: therefore, the company proposes to change the terms of Ramesh Ramanathan's directorship to not make him liable to retire by rotation.
Jun-15	22-Jun-15	MINDTREE LIMITED	AGM	Mgmt	Alter the term of office of Mr. Subroto Bagchi as Executive Chairman	For	For	Subroto Bagchi is the Executive Chairman of the company. He is the Co-founder of Mindtree and whole-time director of the company since inception of the company. In the AGM held in July 2012, he was appointed as Executive Chairman with effect from 1 April 2012 until the expiration of his employment contract.
Jun-15	22-Jun-15	MINDTREE LIMITED	AGM	Mgmt	Re-appointment of Mr. Rostow Ravanan as Executive Director	For	For	We are comfortable with the re-appointment of Mr. Ravanan as Executive Director.
Jun-15	22-Jun-15	MINDTREE LIMITED	AGM	Mgmt	Maintain the register of members at Mumbai	For	For	As per Section 88 of the Companies Act, 2013, the company has to maintain the register of members or debenture holders and to keep the register at the Registered Office of the company. Hence we are comfortable with this resolution.
Jun-15	22-Jun-15	MINDTREE LIMITED	AGM	Mgmt	Amend the Mindtree Restricted Employee Stock Purchase plan 2012	For	For	Mindtree proposes to amend the Mindtree Restricted Employee Stock Purchase Plan (ESPS), 2012 to align it with the changes in regulations with respect to stock option scheme implemented by SEBI. The Securities and Exchange Board of India (SEBI) replaced SEBI (ESOP and ESPS) guidelines, 1999 with SEBI (Share Based Employee Benefits), 2014 with effect from 28 October 2014. As per Section 7(2) of the new regulation, companies are required to take approval from shareholders to vary the terms of ESOP or ESPS scheme of the company. The amendments are being carried out to be in-line with SEBI (Share Based Employee Benefits) 2014 regulations.
Jun-15	24-Jun-15	BANK OF BARODA	AGM	Mgmt	Adoption of Accounts	For	For	Adoption of accounts is a part of regular business operations and we are comfortable with this resolution.
Jun-15	24-Jun-15	BANK OF BARODA	AGM	Mgmt	Declaration of Dividend	For	For	The dividend payout ratio is 25.0% for FY15, in-line with pay-out observed in the previous two years.
Jun-15	26-Jun-15	ORIENTAL BANK OF COMMERCE	AGM	Mgmt	Adoption of Accounts	For	For	Approved as a part of routine business operations
Jun-15	26-Jun-15	ORIENTAL BANK OF COMMERCE	AGM	Mgmt	Declaration of Dividend	For	For	We are comfortable with the proposed dividend declaration.
Jun-15	26-Jun-15	ORIENTAL BANK OF COMMERCE	AGM	Mgmt	Offer, issue and allot securities aggregating to an amount upto ₹ 1500 crore	For	For	The capital raise will be good for the future growth of the bank.
Jun-15	26-Jun-15	UNION BANK OF INDIA	AGM	Mgmt	Adoption of Accounts	For	For	Adoption of accounts is a part of regular business operations and we are comfortable with this resolution.
Jun-15	26-Jun-15	UNION BANK OF INDIA	AGM	Mgmt	Declaration of Dividend	For	For	We are comfortable with the proposed dividend declaration.



		-1	Τ >	1		_		
Quarter	Meeting Date	Company Name	Type of meetings (AGM/ EGM)	Proposal by Mgmt or Shareholder	Proposal's description	Investee company's Mgmt Recommendation	Vote (For/ Against/ Abstain)	Reason supporting the vote decision
Jun-15	26-Jun-15	UNION BANK OF INDIA	AGM	Mgmt	Raise Capital through FPO/Rights/QIP etc.	For	For	The capital raise will be good for the future growth of the bank.
Jun-15	27-Jun-15	INDIAN BANK	AGM	Mgmt	Adoption of Audited Financial Statements of the Bank for the year ended 31.3.2015.	For	For	Adoption of accounts is a part of regular business operations and we are comfortable with this resolution.
Jun-15	27-Jun-15	INDIAN BANK	AGM	Mgmt	Declaration of dividend on equity shares for the year 2014-15.	For	For	The dividend payout ratio is 25.1% for FY15, higher than the payout observed in the previous two years of 21% approximately.
Jun-15	29-Jun-15	ASHOK LEYLAND LIMITED	AGM	Mgmt	Adoption of Accounts	For	For	Adoption of accounts is a part of regular business operations and we are comfortable with this resolution.
Jun-15	29-Jun-15	ASHOK LEYLAND LIMITED	AGM	Mgmt	Declaration of Dividend	For	For	The dividend payout ratio in FY15 was 45.5%. The company did not pay dividend in FY14. This is a positive development and we are comfortable with this resolution.
Jun-15	29-Jun-15	ASHOK LEYLAND LIMITED	AGM	Mgmt	Re-appointment of Mr. F Sahami as Director	For	For	Re-appointment of Mr. F. Sahami is in-line with statutory requirements.
Jun-15	29-Jun-15	ASHOK LEYLAND LIMITED	AGM	Mgmt	Appointment of M/s M S Krishnaswami & Rajan and M/s Deloitte Haskins & Sells, ILLP as Joint Auditors	For	For	We are comfortable with the appointment of M/s M S Krishnaswami & Rajan and M/s Deloitte Haskins & Sells, LLP as joint auditors.
Jun-15	29-Jun-15	ASHOK LEYLAND LIMITED	AGM	Mgmt	Appointment of Ms Manisha Girotra as Independent Director	For	For	Manisha Girotra is the CEO, Moelis India. Her appointment is in-line with all the statutory requirements.
Jun-15	29-Jun-15	ASHOK LEYLAND LIMITED	AGM	Mgmt	Appointment of Mr. Sudhindar Krishan Khanna as Independent Director	For	For	We are comfortable with this appointment as Mr. Sudhindar
Jun-15	29-Jun-15	ASHOK LEYLAND LIMITED	AGM	Mgmt	Further issue of Securities	For	For	Khannas appointment is in-line with all the statutory requirements. The QIP will result in equity dilution of ~4.5% for existing shareholders. The additional funds will be used for capital expenditure, long-term working capital requirements which should have the company in the modifier to leng them.
Jun-15	29-Jun-15	ASHOK LEYLAND LIMITED	AGM	Mgmt	Further issue of NCD(s) through private placement basis	For	For	benefit the company in the medium to long term. The company's borrowing limit is ₹ 80.0 bn. As on 31 March 2015, the standalone current maturities of long term debt was ₹ 7.6 bn and consolidated was ₹ 20.2 bn. The funds raised will largely be used for refinancing and we are comfortable with this resolution.
Jun-15	29-Jun-15	THE FEDERAL BANK LIMITED	AGM	Mgmt	Adoption of Accounts	For	For	Adoption of accounts is a part of regular business operations and we are comfortable with this resolution.
Jun-15	29-Jun-15	THE FEDERAL BANK LIMITED	AGM	Mgmt	Declaration of Dividend	For	For	Hederal Bank proposes to pay dividend of ₹ 2.20 per share. The dividend payout is 22.6%, in-line with payout observed in the last three years.
Jun-15	29-Jun-15	THE FEDERAL BANK LIMITED	AGM	Mgmt	Re-appointment of Mr. Shyam Srinivasan as Director	For	For	The re-appointment of Mr. Srinivasan is in-line with statutory requirements.
Jun-15	29-Jun-15	THE FEDERAL BANK LIMITED	AGM	Mgmt	Appointment of Joint Central Statutory Auditors to hold office & fix their remuneration	For	For	The re-appointment of Deloitte Haskins & Sells and MP Chitale & Co. as joint central statutory auditors is in-line with the statutory requirements.
Jun-15	29-Jun-15	THE FEDERAL BANK LIMITED	AGM	Mgmt	Arrange for the audit of the Bank's branches for the accounting year 2015-16 & fix the remuneration of branch auditors	For	For	With a branch network of around 1247 branches, appointment of branch auditors is necessary and we are comfortable with this resolution.
Jun-15	29-Jun-15	THE FEDERAL BANK LIMITED	AGM	Mgmt	Grant of shares under Employee Stock Option Scheme to Mr. Shyam Srinivasan, MD & CEO	For	For	Federal Bank has granted 641,375 stock options to Shyam Srinivasan: these will be granted over a four year period beginning 2014. We believe that ESOPs help in aligning the interest of employees with those of shareholders and hence we support this resolution.
Jun-15	29-Jun-15	THE FEDERAL BANK LIMITED	AGM	Mgmt	Issue of Bonus Shares under GDS	For	For	Federal Bank proposes to issue bonus shares to each shareholder in the ratio of 1:1. The bonus issue is aimed at enhancing the liquidity of the company's securities in the market, which will in turn increase the shareholder base of the company.
Jun-15	29-Jun-15	ICICI BANK LIMITED	AGM	Mgmt	Adoption of Accounts	For	For	Adoption of accounts is a part of regular business operations and we are comfortable with this resolution.
Jun-15	29-Jun-15	ICICI BANK LIMITED	AGM	Mgmt	Declaration of dividend on Preference shares	For	For	The declaration of dividend on preference shares is in-line with dividend paid in past.
Jun-15	29-Jun-15	ICICI BANK LIMITED	AGM	Mgmt	Declaration of dividend on Equity shares	For	For	The dividend payout is 28.4%, in-line with payout observed in the last three years.
Jun-15	29-Jun-15	ICICI BANK LIMITED	AGM	Mgmt	Appointment of a director in place of Mr. N S Kannan, who retires by rotation and, being eligible, offers himself for reappointment	For	For	Mr. N S Kannan's re-appointment is in-line with all statutory requirements.
Jun-15	29-Jun-15	ICICI BANK LIMITED	AGM	Mgmt	Appointment of a M/s B S R & Co LLP, Chartered Accountants as Statutory Auditors	For	For	BSR & Co. LLP were appointed as statutory auditor of the Bank for four years in the 2014 AGM, their appointment is in-line with the statutory requirements.
Jun-15	29-Jun-15	ICICI BANK LIMITED	AGM	Mgmt		For	For	ICICI Bank has a presence in 17 countries and hence is is necessary to appoint branch auditors for overseas branches.
Jun-15	29-Jun-15	ICICI BANK LIMITED	AGM	Mgmt	Borrow upto ₹ 50,000 crore	For	For	The proposed borrowing is within the overall borrowing limit of the bank.
Jun-15	29-Jun-15	KOTAK MAHINDRA BANK LIMITED	AGM	Mgmt	Adoption of Accounts	For	For	Adoption of accounts is a part of regular business operations and we are comfortable with this resolution.
Jun-15	29-Jun-15	KOTAK MAHINDRA BANK LIMITED	AGM	Mgmt	Re-appointment of Dr. Shankar Acharya as Director	For	For	We are commortable with its resolution. Dr. Shankar Acharya's re-appointment as a director is in-line with all statutory requirements
Jun-15	29-Jun-15	KOTAK MAHINDRA BANK LIMITED	AGM	Mgmt	Declaration of Dividend	For	For	The dividend payout is 5.1%, which is in-line with payouts observed in the last three years.
	1	TEUAUTED			l	ь		jiii are iast arice years.

				,		,		
Quarter	Meeting Date	Company Name	Type of meetings (AGM/ EGM)	Proposal by Mgmt or Shareholder	Proposal's description	Investee company's Mgmt Recommendation	Vote (For/ Against/ Abstain)	Reason supporting the vote decision
Jun-15	29-Jun-15	KOTAK MAHINDRA BANK LIMITED	AGM	Mgmt	Appointment of M/s S R Batliboi & Co, LLP as Auditors	For	For	The appointment of S. R. Batliboi & Co. LLP is in-line with the statutory requirements.
Jun-15	29-Jun-15	KOTAK MAHINDRA BANK LIMITED	AGM	Mgmt	Appointment of Mr. Mark Edwin Newman, as Director	For	For	Mark Edwin Newman is the CEO, Commercial Banking of ING in Asia. His appointment as Director is in-line with all statutory requirements.
Jun-15	29-Jun-15	KOTAK MAHINDRA BANK LIMITED	AGM	Mgmt	Re-appointment of Dr. Shankar Acharya as Chairman and approval of payment of remuneration	For	For	Dr. Shankar Acharya's re-appointment is in-line with all statutory requirements.
Jun-15	29-Jun-15	KOTAK MAHINDRA BANK LIMITED	AGM	Mgmt	Borrow in excess of the paid up capital and free reserves but not exceeding ₹ 50,000 crore	For	For	The bank is required to maintain capital adequacy levels as required by RBI. The banks debt levels will be maintained at all times.
Jun-15	29-Jun-15	KOTAK MAHINDRA BANK LIMITED	AGM	Mgmt	Increase in of Authorised Share Capital of the Bank to ₹ 1500,00,00,000/-	For	For	The company proposes to increase its authorized share capital from ₹ 9.0 bn to ₹ 15.0 bn. This is a regulatory requirement aimed at facilitating the proposed 1:1 bonus issue.
Jun-15	29-Jun-15	KOTAK MAHINDRA BANK LIMITED	AGM	Mgmt	Substitution of Clause V of the MOA	For	For	Clause V in the Memorandum of Association, which reflects the present authorized share capital of ₹ 9.0 bn, is being amended to account for the new authorized share capital of ₹ 15 bn.
Jun-15	29-Jun-15	KOTAK MAHINDRA BANK LIMITED	AGM	Mgmt	Issue of bonus shares in the ratio of 1:1	For	For	The bonus issue is aimed at enhancing the liquidity of the company's securities in the market, which will in turn increase the shareholder base of the company.
Jun-15	29-Jun-15	KOTAK MAHINDRA BANK LIMITED	AGM	Mgmt	Alteration of AOA	For	For	With the Companies Act 2013 coming into force, several regulations of the existing Articles of Association (AoA) of the Company require alteration or deletion.
Jun-15	29-Jun-15	KOTAK MAHINDRA BANK LIMITED	AGM	Mgmt	Adopt the 'Kotak Mahindra Equity Option Scheme 2015' and authorise the Board to create, issue, offer and allot equity shares, from time to time, to employees of the Bank		For	We believe that ESOPs help in aligning the interest of employees with those of shareholders and hence we support this resolution.
Jun-15	29-Jun-15	KOTAK MAHINDRA BANK LIMITED	AGM	Mgmt	Adopt the "Kotak Mahindra Equity Option Scheme 2015' and authorise the Board to create, issue, offer and allot equity shares, from time to time, to employees of the subsidiaries or associate companies of the Bank		For	We believe that ESOPs help in aligning the interest of employees with those of shareholders and hence we support this resolution.
Jun-15	29-Jun-15	KOTAK MAHINDRA BANK LIMITED	AGM	Mgmt	Adopt the 'Kotak Mahindra Stock Appreciation Rights Scheme 2015' and authorise the Board to grant Stock Appreciation Rights (SARs) to be paid as cash incentive in the form of Appreciation, to employees of the Bank		For	Kotak Mahindra Bank proposes to issue 9.1 mn SARs in aggregate (including options under resolution #15). This represents 1% of the equity capital as on 5 May 2015. Under the SARs scheme, employees receive the difference between the stock price and the grant price (in this case the face value) in cash – there is no equity issuance.
Jun-15	29-Jun-15	KOTAK MAHINDRA BANK LIMITED	AGM	Mgmt	Adopt the 'Kotak Mahindra Stock Appreciation Rights Scheme 2015' and authorise the Board to grant Stock Appreciation Rights (SARs) to be paid as cash incentive in the form of Appreciation, to employees of the subsidiaries or associate companies of the Bank		For	Kotak Mahindra Bank proposes to issue 9.1 mn SARs in aggregate (including options under resolution #15). This represents 1% of the equity capital as on 5 May 2015. Under the SARs scheme, employees receive the difference between the stock price and the grant price (in this case the face value) in cash – there is no equity issuance.
Jun-15	29-Jun-15	NAVIN FLUORINE INTERNATIONAL LIMITED	AGM	Mgmt	Adoption of Accounts	For	For	Adoption of accounts is a part of regular business operations and we are comfortable with this resolution.
Jun-15	29-Jun-15	NAVIN FLUORINE INTERNATIONAL LIMITED	AGM	Mgmt	Confirmation of Interim Dividend and declaration of Final Dividend	For	For	The dividend payout ratio has improved marginally to 38.1% in FY15 from 36.1% in FY14.
Jun-15	29-Jun-15	NAVIN FLUORINE INTERNATIONAL LIMITED	AGM	Mgmt	Re-appointment of Shri S S Khanolkar as Director	For	For	We are comfortable with the re-appointment of Shri S S Khanolkar las Director.
Jun-15	29-Jun-15	NAVIN FLUORINE INTERNATIONAL LIMITED	AGM	Mgmt	Appointment of M/s Deloitte Haskins & Sells, Chartered Accountants as Auditors	For	For	We are comfortable with the appointment of M/s Deloitte Haskins & Sells, Chartered Accountants as Auditors.
Jun-15	29-Jun-15	NAVIN FLUORINE INTERNATIONAL LIMITED	AGM	Mgmt	Appointment of Smt R V Haribhakti as Independent Director	For	For	We are comfortable with the appointment of Smt R V Haribhakti as Independent Director.
Jun-15	29-Jun-15	NAVIN FLUORINE	AGM	Mgmt	Appointment of Shri A K Srivastava as	For	For	We are comfortable with the appointment of Shri A K Srivastava as Director.
Jun-15	29-Jun-15	INTERNATIONAL LIMITED NAVIN FLUORINE INTERNATIONAL LIMITED	AGM	Mgmt	Director liable to retire by rotation Re-appointment of Shri S S Khanolkar as Managing Director for 5 years effective 1.1.2016		For	las Director. We are comfortable with the appointment of Mr. SS Khanolkar and the increase in his remuneration (~10% is as per industry standards).
Jun-15	29-Jun-15	NAVIN FLUORINE INTERNATIONAL LIMITED	AGM		Payment of remuneration to Cost Auditors Shri I V Jagtiani, Cost Accountant	For	For	We are comfortable with the remuneration of auditors.
Jun-15	30-Jun-15	ESSEL PROPACK LIMITED	AGM	Mgmt	Adoption of Accounts	For	For	Adoption of accounts is a part of regular business operations and we are comfortable with this resolution.
Jun-15	30-Jun-15	ESSEL PROPACK LIMITED	AGM	Mgmt	Declaration of Dividend	For	For	we are commortable with this resolution. Essel Propack has proposed a final dividend of ₹ 1.60 per share for the year ended 31 March 2015. Dividend payout ratio is 53.3 (42.2% in FY14).
Jun-15	30-Jun-15	ESSEL PROPACK LIMITED	AGM	Mgmt	Re-appointment of Dr. Subhash Chandra as Director	For	For	Dr. Subhash Chandra is one among the founders of Essel Propack. We are comfortable with his re-appointment.



	1	T						
Quarter	Meeting Date	Company Name	Type of meetings (AGM/ EGM)	Proposal by Mgmt or Shareholder	Proposal's description	Investee company's Mgmt Recommendation	Vote (For/ Against/ Abstain)	Reason supporting the vote decision
lun 1E	20 Jun 15	ECCEL DRODACK LIMITED						
Jun-15	30-Jun-15	ESSEL PROPACK LIMITED	AGM	Mgmt	Re-appointment of M/s MGB & Co, LLP, Chartered Accountants as Auditors	For	For	We are comfortable with the Re-appointment of M/s MGB & Co, LLP, Chartered Accountants as Auditors
Jun-15	30-Jun-15	ESSEL PROPACK LIMITED	AGM	Mgmt	Appointment of Mr. Atul Goel as Director	For	For	We are comfortable with the Appointment of Mr. Atul Goel as Director
Jun-15	30-Jun-15	ESSEL PROPACK LIMITED	AGM	Mgmt	Payment of remuneration to Cost Auditors M/s R Nanabhoy & Co, Cost Accountant	For	For	We are comfortable with the Payment of remuneration to Cost Auditors M/s R Nanabhoy & Co, Cost Accountant
Jun-15	30-Jun-15	ESSEL PROPACK LIMITED	AGM	Mgmt	Payment of commission to Non- Executive Independent Director in addition to sitting fees paid to them	For	For	We are comfortable with the Payment of commission to Non- Executive Independent Director in addition to sitting fees paid to them
Jun-15	30-Jun-15	TATA CONSULTANCY SERVICES	AGM	Mgmt	Adoption of Accounts	For	For	Approved as a part of routine business operations
Jun-15	30-Jun-15	TATA CONSULTANCY SERVICES LIMITED	AGM	Mgmt	Confirmation of Interim Dividend on Equity Shares and declaration of Final Dividend on Equity Shares	For	For	Approved as a part of routine business operations
Jun-15	30-Jun-15	TATA CONSULTANCY SERVICES	AGM	Mgmt	Re-appointment of Mr. Cyrus Mistry as Director	For	For	We are comfortable with the Re-appointment of Mr. Cyrus Mistry as Director
Jun-15	30-Jun-15	TATA CONSULTANCY SERVICES	AGM	Mgmt	Appointment of Deloitte Haskins & Sells	For	For	We are comfortable with the Appointment of Deloitte Haskins &
Jun-15	30-Jun-15		AGM	Mgmt		For	For	Sells LLP, Chartered Accountants as Auditors We are comfortable with the Re-appointment of Mr. N
		LIMITED			Chandrasekaran as Chief Executive Officer & Managing Director			Chandrasekaran as Chief Executive Officer & Managing Director
Jun-15	30-Jun-15	TATA CONSULTANCY SERVICES LIMITED	AGM	Mgmt	Appointment of Ms Aarthi Subramanian as Additional Director	For	For	We are comfortable with the Appointment of Ms Aarthi Subramanian as Additional Director
Jun-15	30-Jun-15	TATA CONSULTANCY SERVICES LIMITED	AGM	Mgmt	Appointment of Ms Aarthi Subramanian as Executive Director	For	For	We are comfortable with the Appointment of Ms Aarthi Subramanian as Executive Director
Jun-15	30-Jun-15	TATA CONSULTANCY SERVICES LIMITED	AGM	Mgmt	Appointment of Branch Auditors	For	For	We are comfortable with the Appointment of Branch Auditors
Jun-15	30-Jun-15	NRB BEARINGS LIMITED	PB	Mgmt	Issue of Unsecured Redeemable Non-Convertible Debentures on Pvt. placement basis upto an amount of ₹	For	For	We are comfortable with the issue of NCDs on private placement basis.
					50 crores			
	2-Jul-2015	State Bank of India	AGM		Adoption of Accounts	For	For	We are fine with the proposal of Adoption of Accounts
	3-Jul-2015	Asian Paints Limited	AGM		Adoption of Accounts	For	For	Approved as regular business activity
Sep-15 Sep-15	3-Jul-2015 3-Jul-2015	Asian Paints Limited Asian Paints Limited	AGM AGM		Declaration of Dividend Ratification of remuneration payable to	For	For For	Approved as regular business activity Remuneration is in-line with industry standards
·	3-Jul-2015	Asian Paints Limited	AGM		M/s. RA & Co., Cost Accountants (FRN: 000242) Cost Auditor of the Company for the financial year ending 31st March, 2016 Re-appointment of Mr. Ashwin Choksi		For	We are fine with the proposals and appointments
<u>'</u>				-	as Director			
Sep-15	3-Jul-2015	Asian Paints Limited	AGM	-	Re-appointment of Mr. Ashwin Dani as Director		For	We are fine with the proposals and appointments
Sep-15	3-Jul-2015	Asian Paints Limited	AGM	"	Appointment of M/s B S R & Co, Chartered Accountants as Auditors		For	We are fine with the proposals and appointments
Sep-15	3-Jul-2015	Asian Paints Limited	AGM	Mgmt	Re-appointment of Mr. Abhay Vakil as Non-Executive Director	For	For	We are fine with the proposals and appointments
Sep-15	4-Jul-2015	Max India Limited	Court Convened		Scheme of Arrangement in the nature of demerger between Max India Ltd., Taurus Ventures Ltd. and Capricorn Ventures Ltd.		For	We are fine with the scheme of arrangement. Since the shareholding pattern does not change, we believes that the deal is not detrimental to the interests of minority shareholders. It gives shareholders a choice to selectively invest in each of the three companies and create an investment portfolio which best suits their risk profiles.
Sep-15	6-Jul-2015	Vedanta Ltd.	Postal Ballot	Mgmt	Shifting of the Registered Office of the Company from the State of Goa to the State of Maharashtra		For	shifting of office does not affect business activity. We are fine with the same.
Sep-15	9-Jul-2015	Siti Cable Networks Ltd.	Postal Ballot	Mgmt	Pursuant to provisions of Section 180(1) (c) of the companies act 2013, for borrowing money upto ₹ 3000 crores.	For	For	Approved for future expansion of business.
Sep-15	9-Jul-2015	CEAT Ltd.	Postal Ballot	Mgmt	Special Resolution Under Section 42 and 71 of the companies act 2013, granting approval to the board for offer, issue and allotment of non-convertible debentures on private placement basis for an aggregate amount upto ₹ 500.00 crores in one or more traches.	For	For	Approved as regular business activity.
Sep-15	9-Jul-2015	Strides Arcolab Limited	Postal Ballot	Mgmt	Give loan(s)/guarantee(s), make investments		For	Approved as part of routine business activity.
Sep-15	9-Jul-2015	Strides Arcolab Limited	Postal Ballot	Mgmt	Authorization to the Board of Directors to create mortgage / Charge	For	For	Approved as part of routine business activity.
	9-Jul-2015	Aurobindo Pharma Limited	EGM		Alteration of AOA	For	For	We are fine with the proposals outlined including the bonus issue.
	9-Jul-2015	Aurobindo Pharma Limited	EGM		Issue of Bonus Shares	For	For	We are fine with the proposals outlined including the bonus issue.
	11-Jul-2015 11-Jul-2015	Vedanta Ltd. Vedanta Ltd.	AGM AGM		Adoption of Accounts Confirmation of Interim Dividend and	For	For For	Approved as regular business activity. Approved as regular business activity.
Jch-12	11 301 2013	vedditta Eta.	, KUIVI	ivigilit	declaration of Final Dividend	. 01	1.01	Approved as regular business activity.

Quarter	Meeting Date	Company Name	Type of meetings (AGM/ EGM)	Proposal by Mgmt or Shareholder	Proposal's description	Investee company's Mgmt Recommendation	Vote (For/ Against/ Abstain)	Reason supporting the vote decision
Sep-15	11-Jul-2015	Vedanta Ltd.	AGM	Mgmt	Re-appointment of Mr. Thomas Albanese as Director	For	For	We are fine with his re-appointment as director.
Sep-15	11-Jul-2015	Vedanta Ltd.	AGM	Mgmt	Appointment of M/s Deloitte Haskins & Sells, Chartered Accountants as Statutory Auditors	For	For	Appointment is in-line with companies act. We are with the appointment of M/s Deloitte Haskins & Sells, Chartered Accountants as Statutory Auditors
Sep-15	11-Jul-2015	Vedanta Ltd.	AGM	Mgmt	Payment of remuneration to Cost Auditors	For	For	Payment is fine considering the size of operations. We are fine with the same
Sep-15	11-Jul-2015	Vedanta Ltd.	AGM	Mgmt	Appointment of Ms Anuradha Dutt as Independent Director	For	For	We are fine with appointment of Ms Anuradha Dutt as Independent Director
	11-Jul-2015	Vedanta Ltd.	AGM	Mgmt	Approve offer or invitation for subscription of Non-Convertible Debentures or other Debt Securities on Private Placement basis	For	For	Approved as regular business activity
Sep-15	13-Jul-2015	Havells India Limited	AGM			For	For	Approved as regular business activity
Sep-15	13-Jul-2015	Havells India Limited	AGM	Mgmt	Declaration of Dividend Re-appointment of Shri Anil Rai Gupta	For	For	Approved as regular business activity The proposal is in-line with statutory requirements
Sep-15 Sep-15	13-Jul-2015 13-Jul-2015	Havells India Limited Havells India Limited	AGM AGM	Mgmt	as Director Re-appointment of Shri Rajesh Gupta		For	The proposal is in-line with statutory requirements The proposal is in-line with statutory requirements
Sep-15	13-Jul-2015	Havells India Limited	AGM	Mgmt	as Director Re-appointment of M/s V R Bansal & Associates, Chartered Accountants and		For	The proposal is in-line with statutory requirements
Sep-15	13-Jul-2015	Havells India Limited	AGM	Mgmt	M/s S R Batliboi & Co LLP as Auditors Appointment of Smt Pratima Ram as Independent Director	For	For	The proposal is in-line with statutory requirements
Sep-15	13-Jul-2015	Havells India Limited	AGM	Mgmt	Appointment of Shri T V Mohandas Pai as Director for 3 years	For	For	The proposal is in-line with statutory requirements
Sep-15	13-Jul-2015	Havells India Limited	AGM	Mgmt	Appointment of Shri Punit Bhatia as Director for 3 years	For	For	The proposal is in-line with statutory requirements
Sep-15	13-Jul-2015	Havells India Limited	AGM	Mgmt	Appointment of Shri Ameet Kumar Gupta as Director	For	For	The proposal is in-line with statutory requirements
Sep-15	13-Jul-2015	Havells India Limited	AGM	Mgmt	Appointment of Shri Ameet Kumar Gupta as Whole-time Director for 5 years effective 1.1.2015 upto 31.12.2019	For	For	The proposal is in-line with statutory requirements
Sep-15	13-Jul-2015	Havells India Limited	AGM	Mgmt	Payment of revised remuneration to Shri Anil Rai Gupta, Chairman and Managing Director	For	For	The proposal is in-line with statutory requirements
Sep-15	13-Jul-2015	Havells India Limited	AGM	Mgmt	Re-appointment of Shri Rajesh Gupta as Whole-time Director for 5 years effective 1.4.2015 upto 31.3.2020	For	For	The proposal is in-line with statutory requirements
Sep-15	13-Jul-2015	Havells India Limited	AGM	Mgmt	Payment of remuneration to Cost Auditors	For	For	The proposal is in-line with statutory requirements
Sep-15	13-Jul-2015	Havells India Limited	AGM		Alteration of AOA	For	For	The proposal is in-line with statutory requirements
Sep-15	14-Jul-2015	MOTHERSON SUMI SYSTEMS	Postal	Mgmt	Issue of bonus shares	For	For	Bonus issue will improve liquidity in shares. We are fine with the
Sep-15	14-Jul-2015	ZENSAR TECHNOLOGIES LTD.	AGM	Mgmt	Adoption of financial statements for the year ended 31 March 2015	For	For	proposal to issue bonus shares This is part of routine business activities.
Sep-15	14-Jul-2015	ZENSAR TECHNOLOGIES LTD.	AGM	Mgmt	To confirm the interim dividend of ₹ 4.5 per share and declare final dividend of ₹ 6.5 per share (face value ₹ 10.0)	For	For	The aggregate dividend payout ratio during the last three years averaged ~30.4%.
Sep-15	14-Jul-2015	ZENSAR TECHNOLOGIES LTD.	AGM	Mgmt		For	For	Harsh Goenka is the Promoter Chairman of the company. His reappointment is in-line with all the statutory requirements.
Sep-15	14-Jul-2015	ZENSAR TECHNOLOGIES LTD.	AGM	Mgmt	Re-appoint Price Waterhouse as statutory auditors	For	For	We are comfortable with reappointing PwC as statutory auditors as the firm is one of the Top 4 global auditors.
Sep-15	14-Jul-2015	ZENSAR TECHNOLOGIES LTD.	AGM	Mgmt	Fix remuneration for non-executive independent directors at an amount not exceeding 1% of net profits commencing from the 1 April 2015	For	For	We are comfortable with the remuneration range proposed.
Sep-15		Sobha Limited	AGM		Adoption of Accounts	For	For	Approved as regular business activity
Sep-15 Sep-15	15-Jul-2015 15-Jul-2015	Sobha Limited Sobha Limited	AGM AGM		Re-appointment of Mr. Ravi PNC Menon	For For	For For	Approved as regular business activity Approved as regular business activity
Sep-15	15-Jul-2015	Sobha Limited	AGM	Mgmt	as Director Appointment of M/s S R Batliboi & Associates LLP, Chartered Accountants	For	For	Approved as regular business activity
Sep-15	15-Jul-2015	Sobha Limited	AGM	Mgmt	as Statutory Auditors Appointment of Dr. Punita Kumar Sinha as Non-Executive Independent Director	For	For	Approved as regular business activity
Sep-15	15-Jul-2015	Sobha Limited	AGM	Mgmt	Ratification of remuneration to Cost Auditors M/s Srinivas & Co, Cost	For	For	Approved as regular business activity
Sep-15	15-Jul-2015	Sobha Limited	AGM	Mgmt	Accountant Issue of Non-Convertible Debentures on Private Placement basis	For	For	Approved as regular business activity
Sep-15	15-Jul-2015	Zee Entertainment Enterprises Limited	AGM	Mgmt	Adoption of Accounts	For	For	We are fine with the proposals outlined as these are regular business activities.
Sep-15	15-Jul-2015	Zee Entertainment Enterprises Limited	AGM	Mgmt	Confirmation of Dividend paid on Preference Shares	For	For	We are fine with the proposals outlined as these are regular business activities.



			>	I				a.
Quarter	Meeting Date	Company Name	Type of meetings (AGM/ EGM)	Proposal by Mgmt or Shareholder	Proposal's description	Investee company's Mgmt Recommendation	Vote (For/ Against/ Abstain)	Reason supporting the vote decision
Sep-15	15-Jul-2015	Zee Entertainment Enterprises Limited	AGM	Mgmt	Declaration of Dividend ₹ 2.25 per share	For	For	We are fine with the proposals outlined as these are regular business activities.
Sep-15	15-Jul-2015	Zee Entertainment Enterprises Limited	AGM	Mgmt	Re-appointment of Mr. Ashok Kurien as Director	For	For	We are fine with the proposals outlined as these are regular business activities.
Sep-15	15-Jul-2015	Zee Entertainment Enterprises Limited	AGM	Mgmt	Appointment of M/s MGB & Co, LLP, Chartered Accountants as Auditors	For	For	We are fine with the proposals outlined as these are regular business activities.
Sep-15	15-Jul-2015	Zee Entertainment Enterprises Limited	AGM	Mgmt	Re-appointment of Mr. Punit Goenka as Managing Director & CEO for 5 years effective 1.1.2015	For	For	We are fine with the proposals outlined as these are regular business activities.
Sep-15	15-Jul-2015	Zee Entertainment Enterprises Limited	AGM		Payment of commission to Non- Executive Directors for 5 years effective from Financial Year starting from 31.3.2016		For	We are fine with the proposals outlined as these are regular business activities.
Sep-15	15-Jul-2015	Zee Entertainment Enterprises Limited	AGM	Mgmt	Appointment of Mr. Manish Chokhani as Independent Director	For	For	We are fine with the proposals outlined as these are regular business activities.
Sep-15	15-Jul-2015	Zee Entertainment Enterprises Limited	AGM	Mgmt	Consolidation and re-organization of the face value of the Preference Shares from ₹ 1 each to ₹ 10 each	For	For	We are fine with the proposals outlined as these are regular business activities.
Sep-15	15-Jul-2015	BAYER CROPSCIENCE LTD.	Postal Ballot	Mgmt		For	For	We are fine with the proposal for Buyback of shares
Sep-15	16-Jul-2015	CYIENT LIMITED	AGM		Adoption of financial statements for the year ended 31 March 2015 Adoption of consolidated financial statements for the year ended 31 March 2015		For	This is a part of routine business activties.
Sep-15	16-Jul-2015	CYIENT LIMITED	AGM		To confirm the interim dividend and declare final dividend and confirm interim dividend		For	This is a part of routine business activties.
Sep-15	16-Jul-2015	CYIENT LIMITED	AGM	Mgmt	To reappoint Alain De Taeye as a director retiring by rotation	For	For	We are comfortable with the appointment of Alain De Taeye as a Director.
Sep-15	16-Jul-2015	CYIENT LIMITED	AGM	Mgmt	To reappoint Thomas W. Prete as a director retiring by rotation	For	For	We are comfortable with the appointment of Thomas W. Prete as a Director.
Sep-15	16-Jul-2015	CYIENT LIMITED	AGM	Mgmt	To reappoint Shankar Narayanan as a director retiring by rotation	For	For	We are comfortable with the appointment of Shankar Narayanan as a Director.
Sep-15	16-Jul-2015	CYIENT LIMITED	AGM	Mgmt	To ratify Deloitte Haskins & Sells LLP as statutory auditor	For	For	We are comfortable with the proposal to appoint Deloitte Haskins & Sells LLP, one of the Global Top 4, as statutory auditor.
Sep-15	16-Jul-2015	CYIENT LIMITED	AGM	Mgmt	To appoint John Paterson as an Independent Director for four years effective 16 July 2015	For	For	We are comfortable with the appointment of John Paterson as an Independent Director.
Sep-15	16-Jul-2015	CYIENT LIMITED	AGM	Mgmt	To appoint Ms. Andrea Bierce as an Independent Director for four years effective 16 July 2015	For	For	We are comfortable with the appointment of Andrea Bierce as an Independent Director.
Sep-15	16-Jul-2015	CYIENT LIMITED	AGM	Mgmt	To launch 'Client ASOP Plan, 2015' and grant stock options to associates of the Company	For	For	We believe that ESOP schemes help in aligning the interests of employees with those of shareholders, and hence we support this resolution.
Sep-15	16-Jul-2015	CYIENT LIMITED	AGM	Mgmt	To extend the benefits of Client ASOP Plan, 2015 to associates of the subsidiaries of the company, joint ventures and associates		For	We believe that ESOP schemes help in aligning the interests of employees with those of shareholders, and extending the same to all subsidiaries, associate companies and JVs is a positive move. We support this resolution.
Sep-15	16-Jul-2015	CYIENT LIMITED	AGM	Mgmt	To revise the remuneration of B. Ashok Reddy, President - Corporate Affairs & Infrastructure, who holds an office or place of profit	For	For	The proposed remuneration is in-line with the peers in the industry. Mr. B. Ashok Reddy is President - Corporate Affairs and Infrastructure of the company. He heads the legal and secretarial, Corporate Social Responsibility (CSR) and infrastructure functions in the company. Mr. Ashok Reddy has been with the Company since June 1999 and until 2014, also headed the global HR function in the company.
Sep-15	17-Jul-2015	MBL Infrastructure LTD.	AGM	Mgmt	Adoption of Accounts	For	For	Adoption of accounts is a part of regular business operations and we are comfortable with this resolution.
Sep-15	17-Jul-2015	MBL Infrastructure LTD.	AGM	Mgmt	Declaration of dividend	For	For	The dividend payout for FY15 is fair taking into account cash flow requirements for the company for the coming years
Sep-15	17-Jul-2015	MBL Infrastructure LTD.	AGM	Mgmt	Appoint Director in place of A K Lakhotia, who retires by rotation & offers himself for re-appointment		For	We are comfortable with the re-appointment of Mr. Anjanee Kumar Lakhotia as a director. His appointment is in-line with all the statutory requirements.
Sep-15	17-Jul-2015	MBL Infrastructure LTD.	AGM	Mgmt	Appointment of M/s Agrawal S Kumar & Associates as the Statutory auditors	For	For	We are comfortable with the appointment of M/s Agrawal S Kumar & Associates as the Statutory auditors
Sep-15	17-Jul-2015	MBL Infrastructure LTD.	AGM	Mgmt	Remuneration to Cost Auditors M/s Dipak Lal & Associated	For	For	We are comfortable with authorizing Board Of Directors to decide on remuneration for Cost auditors
Sep-15	17-Jul-2015	MBL Infrastructure LTD.	AGM	Mgmt		For	For	We are comfortable with company wanting to increase its authorized share capital.
Sep-15	17-Jul-2015	MBL Infrastructure LTD.	AGM	Mgmt	Allotment of Bonus Shares	For	For	We are fine with company issuing bonus shares. This will improve liquidity
Sep-15	17-Jul-2015	MBL Infrastructure LTD.	AGM	Mgmt	Fund Raising	For	Against	We think the company does not need fresh funds now. Operating cash flows should be enough for its cash requirement.
Sep-15	18-Jul-2015	Siyaram Silk Mills Limited	AGM	Mgmt	Declaration of Dividend	For	For	Approved as regular business activity

			/W g	ò	uo.	/s rtion	¢	th the
Quarter	Meeting Date	Company Name	Type of meetings (AGM/ EGM)	Proposal by Mgmt Shareholder	Proposal's description	Investee company's Mgmt Recommendation	Vote (For/ Against/ Abstain)	Reason supporting the vote decision
Sep-15	18-Jul-2015	Siyaram Silk Mills Limited	AGM	Mgmt	Re-appointment of Shri Gaurav P Poddar	For	For	Approved as regular business activity
Sep-15	18-Jul-2015	Siyaram Silk Mills Limited	AGM	Mgmt	as Director Re-appointment of Shri Ashok M Jalan as Director	For	For	Approved as regular business activity
Sep-15	18-Jul-2015	Siyaram Silk Mills Limited	AGM	Mgmt	Appointment of M/s Jayantilal Thakkar & Co, Chartered Accountants as Auditors		For	Approved as regular business activity
Sep-15	18-Jul-2015	Siyaram Silk Mills Limited	AGM	Mgmt	Enter into contracts with other related parties	For	For	Approved as regular business activity
Sep-15	18-Jul-2015	Siyaram Silk Mills Limited	AGM	Mgmt	Payment of remuneration to Cost Auditors M/s Bhuta & Associates, Cost Accountant	For	For	Approved as regular business activity
Sep-15	18-Jul-2015	Siyaram Silk Mills Limited	AGM		Adoption of Accounts	For	For	We are fine with the proposals in regards to Adoption of Accounts.
Sep-15	20-Jul-2015	CAPITAL FIRST LTD.	AGM	"	Adoption of financial statements for the year ended 31 March 2015		For	Approved as part of routine business activities.
Sep-15	20-Jul-2015	CAPITAL FIRST LTD.	AGM	Mgmt	To declare a dividend of ₹ 2.20 per equity share for the financial year ended 31 March 2015		For	Capital First proposes to pay a final dividend of ₹ 2.20 per equity share for the year ended 31 March 2015. The dividend payout for FY15 is 21.5% (44. 7% in the previous year).
Sep-15	20-Jul-2015	CAPITAL FIRST LTD.	AGM	Mgmt		For	For	Vishal Mahadevia is the Managing Director and Co-Head at Warburg Pincus India. Warburg Pincus India are the promoters of the Company.
Sep-15	20-Jul-2015	CAPITAL FIRST LTD.	AGM	Mgmt	To ratify the appointment of SR Batliboi & Co. LLP as statutory auditors of the Company	For	For	We approve the appointment of SR Batliboi & Co. LLP as statutory auditors of the Company.
Sep-15	20-Jul-2015	CAPITAL FIRST LTD.	AGM	Mgmt	To appoint Dr. (Ms.) Brinda Jagirdar as an Independent Director for a period of three years effective 24 September 2014		For	We approve the appointment of Dr. (Ms.) Brinda Jagirdar as an Independent Director for a period of three years effective 24 September 2014.
Sep-15	20-Jul-2015	CAPITAL FIRST LTD.	AGM	Mgmt	To appoint Dinesh Kanabar as an Independent Director for a period of three years effective 6 January 2015	For	For	We approve the appointment of Dinesh Kanabar as an Independent Director for a period of three years effective 6 January 2015.
Sep-15	20-Jul-2015	CAPITAL FIRST LTD.	AGM	Mgmt	To appoint Narendra Ostawal as a director retiring by rotation	For	For	We approve the appointment of Narendra Ostawal as a director retiring by rotation.
Sep-15	20-Jul-2015	CAPITAL FIRST LTD.	AGM	Mgmt	To alter the Memorandum of Association of the Company and reclassify the authorized share capital		For	The increase in authorized share capital will enable to Company to raise capital through the issuance of equity shares (subject to shareholders' approval) to meet its growth initiatives and to strengthen its financial position.
Sep-15	20-Jul-2015	CAPITAL FIRST LTD.	AGM	Mgmt	To pay upto 1% of net profit as commission to non-executive directors for five years effective 1 April 2015		For	The transparency of total commission paid is a good practice.
Sep-15	20-Jul-2015	CAPITAL FIRST LTD.	AGM	Mgmt			For	We approve the remuneration of V Vaidyanathan. Although his total pay is relatively higher than peers, it is commensurate with the performance of the Company.
Sep-15	20-Jul-2015	CAPITAL FIRST LTD.	AGM	Mgmt			For	We approve the appointment of V Vaidyanathan as Chairman and Managing Director of the Company.
Sep-15	20-Jul-2015	CAPITAL FIRST LTD.	AGM	Mgmt	To approve the borrowing limit of ₹ 150 bn over and above the aggregate of paid up share capital and free reserves		For	The increase in borrowing limits is required to fund the growth of the company.
Sep-15	20-Jul-2015	CAPITAL FIRST LTD.	AGM		To issue non-convertible debentures	For	For	The fund raise is required to fund the growth of the company.
Sep-15	21-Jul-2015	HDFC BANK LTD.	AGM		Adoption of financial statements for the year ended 31 March 2015		For	Approved as part of routine business activities.
Sep-15	21-Jul-2015	HDFC BANK LTD.	AGM	Mgmt	To declare dividend of ₹ 8.0 per equity share (face value ₹ 2)	For	For	The dividend payout ratio is healthy at 23.6%, and in-line with the Bank's stated policy of maintaining the dividend payout ratio between 20% - 25%.
Sep-15	21-Jul-2015	HDFC BANK LTD.	AGM	Mgmt	To reappoint Paresh Sukthankar as director	For	For	Paresh Sukthankar is the Deputy Managing Director of the Bank. His re-appointment as Director is in-line with all statutory requirements.
Sep-15	21-Jul-2015	HDFC BANK LTD.	AGM	Mgmt	To reappoint Kaizad Bharucha as director	For	For	Mr. Kaizad Bharucha's appointment as Director is in-line with all statutory requirements.
Sep-15	21-Jul-2015	HDFC BANK LTD.	AGM		To reappoint Deloitte Haskins & Sells as statutory auditors at an annual remuneration of ₹ 11.0 mn		For	The appointment of Deloitte Haskins & Sells is in-line with the statutory requirements.
Sep-15	21-Jul-2015	HDFC BANK LTD.	AGM	Mgmt	To appoint Malay Patel as an Independent Director for a period of five years		For	Mr. Malay Patel's appointment as Director is in-line with all statutory requirements.
Sep-15	21-Jul-2015	HDFC BANK LTD.	AGM	Mgmt	7	For	For	The bank is required to maintain capital adequacy levels as required by RBI.



	Г			T		_		1
Quarter	Meeting Date	Company Name	Type of meetings (AGM/ EGM)	Proposal by Mgmt or Shareholder	Proposal's description	Investee company's Mgmt Recommendation		Reason supporting the vote decision
Sep-15	21-Jul-2015	HDFC BANK LTD.	AGM	Mgmt	To ratify and approve the related party transactions with Housing Development Finance Corporation Limited ("HDFC Limited")	For	For	The Bank sources home loans for HDFC Limited through its branches across India. HDFC Limited after necessary due diligence, approves and disburses the loans. The loans are booked in the books of HDFC Ltd. And the Bank is paid commission. HDFC Bank periodically purchases the loans and HDFC Limited is paid a fee for servicing of the home loans assigned by it/securitized. The transactions are in the ordinary course of business of the Bank and on an arm's length basis.
Sep-15	21-Jul-2015	HDFC BANK LTD.	AGM	Mgmt	To reappoint Aditya Puri as Managing Director for a period of five years and fix the terms of remuneration	For	For	Aditya Puri has been the Managing Director of the Bank since its inception 1994. In this period, the Bank has achieved consistent growth across key financial parameters. The proposed remuneration is commensurate with the size and growth of HDFC Bank relative to peers.
Sep-15	21-Jul-2015	HDFC BANK LTD.	AGM	Mgmt	To revise the terms of appoint and remuneration of Kaizad Bharucha, Executive Director of the bank	For	For	HDFC Bank proposes to amend the terms of appointment of Kaizad Bharucha to align with the period of appointment as per RBI approval dated 13 June 2014. Therefore the bank proposes to amend his tenure to three years from 13 June 2014. The proposed remuneration is comparable to peers in the industry.
Sep-15	21-Jul-2015	HDFC BANK LTD.	AGM	Mgmt	To ratify and approve the related party transactions with HDB Financial Services Limited ("HDBFSL")	For	For	The Bank periodically undertakes asset backed/mortgage backed securitization/loan assignment transactions with various originators including HDBFSL, subsidiary company. These transactions are expected to exceed the materiality threshold, i. E. 10% of the Bank's annual consolidated turnover as per the Bank's last audited financial statements. HDFC Bank did not have any transaction in the nature of securitization / loan assignment in FY15. The bank has clarified that in FY16 the transactions quantum will not exceed ₹ 65.0 bn. The transactions are in the ordinary course of business of the Bank and on an arm's length basis.
Sep-15	22-Jul-2015	Bajaj Finserv Limited	AGM	Mgmt	Adoption of financial statements for year ended 31 March 2015	For	For	Approved as part of routine business activity.
Sep-15	22-Jul-2015	Bajaj Finserv Limited	AGM	Mgmt	year ended 5 manch 2013 To declare dividend of ₹ 18 per share of face value ₹ 10	For	For	BFL proposes to pay dividend of ₹ 18 per share (₹ 16 in FY14). While PAT for FY15 was up 25% from FY14, dividend per share increased by 16% in the same period. The payout ratio has been reducing over the last three years (from 14.8% in FY13 to 12.1% in FY15)
Sep-15	22-Jul-2015	Bajaj Finserv Limited	AGM	Mgmt	To reappoint Rajiv Bajaj as director	For	For	despite improved profitability. Rahul Bajaj is the chairman of the company. His re-appointment
Sep-15	22-Jul-2015	Bajaj Finserv Limited	AGM	Mgmt	To ratify the appointment of Dalal & Shah., as statutory auditors at a remuneration of ₹ 3.0 mn for the year 2015-16	For	For	meets all statutory requirements. We approve the appointment of Dalal & Shah as statutory auditors at a remuneration of ₹ 3.0 mn for the year 2015-16.
Sep-15	22-Jul-2015	Bajaj Finserv Limited	AGM	Mgmt	Approval of remuneration to Cost Auditors M/s Dhananjay V Joshi & Associates, Cost Accountant	For	For	The Proposed Remuneration of ₹ 50,000 (Excluding Service Tax) is Reasonable Compared to the size and scale of operations.
Sep-15	22-Jul-2015	WIPRO LTD.	AGM	Mgmt	Adoption of financial statements for the year ended 31 March 2015	For	For	This is a part of routine business activities.
Sep-15	22-Jul-2015	WIPRO LTD.	AGM	Mgmt	Ratify interim dividend of ₹ 5 per share and declare final dividend of ₹ 7 per share (FV ₹ 5)	For	For	This is a part of routine business activities. The total dividend per share has increased from ₹8 in FY14 to ₹12 in FY15. Consequently, the payout ratio has increased from 31% to 43%.
Sep-15	22-Jul-2015	WIPRO LTD.	AGM	Mgmt		For	For	TK Kurien is the CEO of the company. His re-appointment is in-line with the statutory requirements.
Sep-15	22-Jul-2015	WIPRO LTD.	AGM	Mgmt	Reappoint BSR & Co LLP as auditor for FY16	For	For	Appointment of BSR & Co LLP is in-line with statutory requirements.
Sep-15	22-Jul-2015	WIPRO LTD.	AGM	Mgmt	Approve remuneration terms of Azim H Premji, who is being reappointed as Executive Chairman and MD for a period of two years	For	For	The proposed remuneration is in-line with peers in the industry and commensurate with size and performance of the company.
Sep-15	22-Jul-2015	WIPRO LTD.	AGM	Mgmt	Approve remuneration terms of Rishad Azim Premij, who is being appointed as whole-time Director for a period of five years	For	For	The proposed remuneration is in-line with peers in the industry and commensurate with size and performance of the company.
Sep-15	23-Jul-2015	ALSTOM TD INDIA LTD.	AGM	Mgmt	Adoption of financial statements for the year ended 31 March 2015	For	For	Approved as part of routine business activities.
Sep-15	23-Jul-2015	ALSTOM TD INDIA LTD.	AGM	Mgmt	Declaration of dividend of ₹ 1.80 per share of face value ₹ 2	For	For	The dividend payout ratio for FY15 is 45.8%. This is quite good.
Sep-15	23-Jul-2015	ALSTOM TD INDIA LTD.	AGM		Reappoint Michel Augonnet as director		For	Michel Augonnet is the Chairman of the board and represents the promoter MNC. He has attended 3 of the 9 board meetings (33%) for FY15. However, an alternate director has been appointed for Michel Augonnet.
Sep-15	23-Jul-2015	ALSTOM TD INDIA LTD.	AGM	Mgmt	Ratify S.N. Dhawan & Co. as statutory auditors and to fix their remuneration	For	For	The aggregate tenure of the statutory auditor is less than 10 years, which is in-line with the provisions of the Companies Act, 2013 and the amended Clause 49 of the Listing Agreement.

				1	T			
Quarter	Meeting Date	Company Name	Type of meetings (AGM/ EGM)	Proposal by Mgmt or Shareholder	Proposal's description	Investee company's Mgmt Recommendation	Vote (For/ Against/ Abstain)	Reason supporting the vote decision
Sep-15	23-Jul-2015	ALSTOM TD INDIA LTD.	AGM	Mgmt	Vacancy caused on the retirement of Pierre Laporte not be filled	For	For	Pierre Laporte is Senior VP Legal, Alstom Grid and was a promoter representative on the board of the company. To comply with the provisions of Clause 49 of the listing agreement and Companies Act 2013 to have minimum fifty percent members of the Board as independent directors; Alstom T&D has decided that the vacancy caused on Pierre Laporte's retirement is not to be filled.
Sep-15	23-Jul-2015	ALSTOM TD INDIA LTD.	AGM	Mgmt	Reappoint Rathindra Nath Basu as Managing Director and to fix his remuneration		For	R. N. Basu's remuneration in FY15 was ₹ 21.8 mn, a growth of 17.2% over that of FY14. The proposed compensation seems inline with industry standards.
Sep-15	23-Jul-2015	ALSTOM TD INDIA LTD.	AGM	Mgmt	Reappoint Subhashchandra Manilal Momaya as Whole-time Director and CFO and to fix his remuneration		For	The proposed re-appointment of Subhashchandra Manilal Momaya as Whole-time Director is fine and we propose for vote for the same. S. M. Momaya's remuneration in FY15 was ₹ 14.0 mn. Based on the current pay-outs, we believe S. M. Momaya's proposed remuneration will be commensurate with the size and complexity of the business, and comparable to his industry peers.
Sep-15	23-Jul-2015	ALSTOM TD INDIA LTD.	AGM	Mgmt	Appoint Isabelle Compain-Gerlier as	For	For	Isabelle Compain-Gerlier is Vice President Finance Products, Alstom Grid. Her appointment is in-line with all the statutory requirements.
Sep-15	23-Jul-2015	ALSTOM TD INDIA LTD.	AGM	Mgmt	Appoint Kirit Shantilal Parikh as Independent Director for five years till 27 March 2020	For	For	Kirit Shantilal Parikh was former Member - Planning Commission designated as Minister of State. His appointment is in-line with all the statutory requirements.
Sep-15	23-Jul-2015	ALSTOM TD INDIA LTD.	AGM	Mgmt	Appoint Rakesh Nath as Independent Director for five years till 31 May 2020	For	For	Rakesh Nath was former Member – Appellate Tribunal for Electricity and former Chairman - Central Electricity Authority. His appointment is in-line with all the statutory requirements.
Sep-15	23-Jul-2015	ALSTOM TD INDIA LTD.	AGM	Mgmt	Appoint Ravi Kumar Krishnamurthy (Head AIS Business) as Alternate Director to Pierre Laporte upto 27 March 2015 and fix terms of his appointment		For	Ravi Kumar Krishnamurthy was appointed as alternate director to Pierre Laporte via Postal Ballot dated 10 November 2014, during the absence of Pierre Laporte from India to attend board meetings. He was reappointed as alternate to Pierre Laporte from 11 March 2015. The Company seeks shareholder approval for his appointment as alternate director carrying full time employment. We approve this proposal.
Sep-15	23-Jul-2015	ALSTOM TD INDIA LTD.	AGM	Mgmt	Appoint Ravi Kumar Krishnamurthy (Head AIS Business) as Alternate Director to Michel Augonnet from 28 March 2015 and fix his terms of appointment	For	For	Since the restructuring of the Board and retirement of Pierre Laporte as director; Ravi Kumar Krishnamurthy was appointed as alternate director to Michel Augonnet from 28 March 2015. The Company seeks shareholder approval for his appointment as alternate director carrying full time employment. We approve this proposal.
Sep-15	23-Jul-2015	ALSTOM TD INDIA LTD.	AGM	Mgmt	Approve remuneration payable to cost auditors for FY16	For	For	To comply with Rule 14 of Companies (Audit and Auditors) Rules 2014, the Company seeks approval from shareholders to ratify the remuneration payable to the cost auditors for FY16. The company proposes a remuneration of ₹ 0.5 mn to Shome & Banerjee and ₹ 35,000 to Jugal K Puri & Associates as cost auditors for FY16 with Shome & Banerjee being the lead cost auditor. The proposal seems fair.
Sep-15	24-Jul-2015	NRB Bearings Limited	AGM	Mgmt	Considered and adopt the audited Financial statements, Reports of Board of Director and Auditors.	For	For	Approved as part of routine business activity.
Sep-15	24-Jul-2015	NRB Bearings Limited	AGM	Mgmt	Declaration of Dividend	For	For	The dividend payout ratio is at acceptable levels ranging from 32% to 41% in the last three years.
Sep-15	24-Jul-2015	NRB Bearings Limited	AGM	Mgmt	Reappointment of Ms. H S Zaveri who retires by rotation	For	For	Harshbeena S Zaveri as Managing Director & President of NRB Bearings. Her re-appointment is in-line with all the statutory requirements.
Sep-15	24-Jul-2015	NRB Bearings Limited	AGM	Mgmt	Appointment of Auditors and fix their remuneration	For	For	We approve the re-appointment of Deloitte Haskins & Sells as statutory auditors.
Sep-15	24-Jul-2015	NRB Bearings Limited	AGM	Mgmt	Appoinment of Ms. A A Gowarikar as Independent Director	For	For	Aslesha Gowariker is a Partner at Desai & Diwanji, Solicitors. Her appointment is in-line with all the statutory requirements.
Sep-15	24-Jul-2015	NRB Bearings Limited	AGM	Mgmt	Appoinment of Mr. S C Rangani as a whole-time Director	For	For	Approve the re-appointment of Satish Rangani as Whole- Time Director and to fix his remuneration. Remuneration is commensurate with the size and complexity of the business, and comparable to industry peers.
Sep-15	24-Jul-2015	NRB Bearings Limited	AGM	Mgmt	Reappointment of Ms. H S Zaveri as a Managing Director & President.	For	For	We approve the remuneration as we believe the company performance will improve in the coming years based on the efforts being made by the Mgmt.
Sep-15	24-Jul-2015	APL APOLLO TUBES LTD.	Postal Ballot	Mgmt	Special Resolution for the issuance of Equity Shares to the employees of the company pursuent to employee stock option scheme 2015 of the company and its holding / subsidiaries.		For	Approve the 'APL Apollo Employee Stock Option Scheme 2015' and issue of securities to the employees of the Company and its subsidiaries. The exercise price will be the market price of the shares on the exchange with the highest trading volume, one day before the date of grant of options and the exercise period will be five years from the date of grant. The valuation method used will be fair value method. The Nomination and Remuneration Committee will identify the employee's eligibility for the grant of stock options based on parameters including minimum period of service, employee's contribution, employee's criticality, difficulty in replacing the employee etc.
Sep-15	24-Jul-2015	AXIS BANK LTD.	AGM	Mgmt	Adoption of financial statements for the year ended 31 March 2015	For	For	Approved as part of routine business activities.



				,				
Quarter	Meeting Date	Company Name	Type of meetings (AGM/ EGM)	Proposal by Mgmt or Shareholder	Proposal's description	Investee company's Mgmt Recommendation	Vote (For/ Against/ Abstain)	Reason supporting the vote decision
Sep-15	24-Jul-2015	AXIS BANK LTD.	AGM	Mgmt	Declare equity dividend of ₹ 4.6 per share (Face Value: ₹ 2)	For	For	Approved as part of routine business activities.
Sep-15	24-Jul-2015	AXIS BANK LTD.	AGM	Mgmt	To reappoint Usha Sangwan as director	For	For	We are comfortable with appointment of Usha Sangwan as Director as her re-appointment is in-line with all the statutory requirements.
Sep-15	24-Jul-2015	AXIS BANK LTD.	AGM	Mgmt	To reappoint S. R. Batliboi & Co LLP as Statutory Auditors	For	For	The re-appointment of S. R. Batliboi & Co LLP as Statutory Auditors is in-line with all the statutory requirements. Hence, we support this resolution.
Sep-15	24-Jul-2015	AXIS BANK LTD.	AGM	Mgmt	To appoint S. Vishvanathan as Independent Director for a period of five years till February 2020	For	For	We are comfortable with appointment of S. Vishvanathan as Independent Director as her re-appointment is in-line with all the statutory requirements.
Sep-15	24-Jul-2015	AXIS BANK LTD.	AGM	Mgmt	To approve revision in the remuneration of Dr. Sanjiv Misra, Chairman	For	For	The proposed remuneration are similar to that paid in FY15 and comparable with peers in the industry.
Sep-15	24-Jul-2015	AXIS BANK LTD.	AGM	Mgmt	To reappoint Shikha Sharma as the Managing Director & CEO for a period of 3 years from 1 June 2015 and to fix her remuneration	For	For	Shikha Sharma has been the Managing Director of the Bank since 2009. In this period, the Bank has achieved consistent growth across key financial parameters. The proposed remuneration is consistent with the performance of Axis Bank, and in-line with peers in the industry.
Sep-15	24-Jul-2015	AXIS BANK LTD.	AGM	Mgmt	To approve revision in the remuneration of V. Srinivsan, Executive Director & Head (Corporate Banking)	For	For	V Srinivasan has been the Head of the Corporate Bank for the last three years. The Wholesale and Corporate Banking business contributes to 40% of the revenues of Axis Bank and has has achieved consistent growth across key financial parameters. The proposed remuneration is in-line with peers in the industry.
Sep-15	24-Jul-2015	AXIS BANK LTD.	AGM	Mgmt	To approve appointment of Sanjeev Kumar Gupta as a Director for a period of three years from 4 September 2014	For	For	Sanjeev Gupta has served Axis Bank for 20 years in various managerial and leadership roles and has been appointed as Executive Director on the Board in September 2014. His appointment is in-line with all statutory requirements.
Sep-15	24-Jul-2015	AXIS BANK LTD.	AGM	Mgmt	To approve appointment of Sanjeev Kumar Gupta as Executive Director (Corporate Centre) & Chief Financial Officer and to ratify his FY15 remuneration	For	For	Sanjeev Gupta has served Axis Bank for 20 years in various managerial and leadership roles and has been appointed as Executive Director on the Board in September 2014.
Sep-15	24-Jul-2015	AXIS BANK LTD.	AGM	Mgmt	To approve revision in the remuneration of Sanjeev Kumar Gupta as Executive Director (Corporate Centre) & Chief Financial Officer	For	For	The proposed remuneration is in-line with peers in the industry.
Sep-15	24-Jul-2015	AXIS BANK LTD.	AGM	Mgmt	To approve increase in the borrowing limit to upto ₹ 1.5 trillion; under section 180 (1) (c) of the Companies Act, 2013	For	For	The total capital adequacy ratio of the Bank, as on 31 March 2015, in accordance with RBI guidelines on Basel III was 15.1% with a Tier-I capital adequacy ratio of 12.1%. Axis Bank needs fresh long term funds for business growth. Therefore, the bank proposes to increase borrowing limits to ₹ 1.5 trillion.
Sep-15	24-Jul-2015	AXIS BANK LTD.	AGM	Mgmt	To approve borrowing/raising funds in Indian Currency/Foreign Currency by issue of debt Instruments including but not limited to bonds and nonconvertible debentures for an amount upto ₹ 350 bn	For	For	These debt instruments issued will be within the Bank's overall borrowing limits. Axis Bank's long term debts are rated CRISIL AAA/ Stable, IND AAA/Stable and ICRA AAA/Stable.
Sep-15	24-Jul-2015	AXIS BANK LTD.	AGM	Mgmt	To approve FPI limit (direct / indirect) to upto 74% of the paid up share capital of the Bank	For	For	Axis Bank currently has shareholder approval for FPI / FII holding at 62% of the paid-up equity share capital of the Bank. Following the Union Budget 2015–16 announcement, Axis Bank proposed to increase the FPI holding limit to 74%. This resolution should enable this move.
Sep-15	24-Jul-2015	PERSISTENT SYSTEMS LTD.	AGM	Mgmt	(a) Adoption of financial statements for FY15; (b) Adoption of consolidated financial statements for FY15	For	For	Approved as part of routine business activities.
Sep-15	24-Jul-2015	PERSISTENT SYSTEMS LTD.	AGM	Mgmt	Declaration of final dividend of ₹ 5 per share (FV ₹ 10) for FY15 (Final dividend of ₹ 2.50 per share and Special Silver	For	For	This is part of routine business activities. The company's dividend payout ratio for FY15 is 37.1% (vs. 22.6% in FY14).
Sep-15	24-Jul-2015	PERSISTENT SYSTEMS LTD.	AGM	Mgmt	Jubilee Dividend of ₹ 2.50 per share) Ratify Deloitte Haskins & Sells, LLP as joint statutory auditors for FY16	For	For	Appointment of Deloitte Haskins & Sells, LLP, a Global Top 4, is in- line with statutory requirements.
Sep-15	24-Jul-2015	PERSISTENT SYSTEMS LTD.	AGM	Mgmt	Ratify re-appointment of Joshi Apte & Co as joint statutory auditors for FY16	For	For	Appointment of Joshi Apte & Co is in-line with statutory requirements.
Sep-15	24-Jul-2015	PERSISTENT SYSTEMS LTD.	AGM		Increase in authorized share capital of the company and consequent alteration in the Memorandum of Association (MoA) of the company		For	Persistent Systems' un-issued capital reduced following the company's 1:1 bonus issue. In view of the company's future plans with regard to capacity expansion, the company needs to increase its authorized share capital. The MoA must hence be modified to accommodate this change.
Sep-15	24-Jul-2015	PERSISTENT SYSTEMS LTD.	AGM		To consider and approve the alteration of Article No. 160 of the Articles of Association (AoA) of the company		For	The existing AoA of the company allows the company to utilize only the 'securities premium account' and the 'capital redemption reserve account' towards capitalization of profits and for issue of bonus shares. The company wants to include 'general reserve account' in this clause, and hence we support this resolution.
Sep-15	24-Jul-2015	PERSISTENT SYSTEMS LTD.	AGM	ivigmt	Reappoint Dr. Anand Deshpande as Chairman and Managing Director of the company for a period of five years and revise his remuneration	ror	For	Dr. Anand Deshpande, the founder, is the Chairman and Managing Director of the company. The proposed remuneration is in-line with peers in the industry, and commensurate with the performance and size of the company. Hence, we support this resolution.

								
Quarter	Meeting Date	Company Name	Type of meetings (AGM/ EGM)	Proposal by Mgmt or Shareholder	Proposal's description	Investee company's Mgmt Recommendation		Reason supporting the vote decision
Sep-15	24-Jul-2015	CROMPTON GREAVES LTD.	AGM	_	(a) Adoption of financial statements for FY15; (b) Adoption of consolidated financial statements for FY15		For	Approved as part of routine business activities.
Sep-15	24-Jul-2015	CROMPTON GREAVES LTD.	AGM		Confirmation of first and second interim dividend of ₹ 0.40 each (face value ₹ 2) for FY15		For	Crompton Greaves has paid two interim dividends of ₹ 0.40 each in November 2014 and February 2015. Aggregate dividend outflow remained constant over previous year at ₹ 0.9 bn.
Sep-15	24-Jul-2015	CROMPTON GREAVES LTD.	AGM	Mgmt	Reappointment of Gautam Thapar as Director of the company	For	For	Gautam Thapar is the Promoter Chairman (non-executive) of the company. His re-appointment is in-line with all the statutory requirements.
Sep-15	24-Jul-2015	CROMPTON GREAVES LTD.	AGM	Mgmt	Reappointment of Sharp & Tannan as statutory auditors of the company for FY16	For	For	We propose for vote for re-appointment of Sharp & Tannan as statutory auditors of the company for FY16 as it is in-line with the statutory requirements.
Sep-15	24-Jul-2015	CROMPTON GREAVES LTD.	AGM	Mgmt	Ratification of remuneration aggregating ₹ 805,000 payable to Ashwin Solanki & Co as cost auditor of the company for FY16	For	For	The approval of shareholders - for payment of ₹ 805,000 as remuneration to Ashwin Solanki & Co as cost auditors of the company - is sought in order to ensure compliance with Section 148 the Companies Act 2013.
Sep-15	24-Jul-2015	CROMPTON GREAVES LTD.	AGM		Adoption of new Articles of Association (AoA) of the company		For	Crompton Greaves' existing AoA is based on the Companies Act, 1956. Several regulations in the existing Articles of Association (AoA) contain references to specific sections of the Companies Act, 1956 and some regulations in the existing AoA are no longer in conformity with the Act. The company has considered it expedient to replace the existing AoA by an entirely new set of articles based on the Companies Act 2013.
Sep-15	24-Jul-2015	CROMPTON GREAVES LTD.	AGM	Mgmt	Payment of commission upto 1% of net profit to non-executive directors	For	For	The company has paid 0. 7% of net profit as commission to non-executive directors in FY15. It is expected that the company will pay commission in-line with what it has paid during a past three-year period.
Sep-15 Sep-15	27-Jul-2015 27-Jul-2015	Torrent Pharmaceuticals LTD. Torrent Pharmaceuticals LTD.	AGM AGM		Adoption of Accounts Confirmation of Interim Dividend and	For	For For	Approved as part of routine business activities. Approved as part of routine business activities.
					declaration of Final Dividend			
Sep-15	27-Jul-2015	Torrent Pharmaceuticals LTD.	AGM	Mgmt	Re-appointment of Mr. Markand Bhatt as Director	For	For	Approved as part of routine business activities.
Sep-15	27-Jul-2015	Torrent Pharmaceuticals LTD.	AGM	Mgmt	Appointment of M/s Deloitte Haskins & Sells, Chartered Accountants as Auditors	For	Against	We vote against the re-appointment of Deloitte Haskins & Sells as statutory auditors as it is part of Deloitte Touche Tohmatsu audit network and has been associated with the company for past 23 years. The appointment does not follow the spirit of section 139 of Companies Act 2013.
Sep-15	27-Jul-2015	Torrent Pharmaceuticals LTD.	AGM	Mgmt	Ratification of remuneration to Cost Auditors M/s Kirit Mehta & Co, Cost Accountant	For	For	Approved as part of routine business activities.
Sep-15	27-Jul-2015	Torrent Pharmaceuticals LTD.	AGM	Mgmt	Re-appointment of Dr. Chaitanya Dutt as Whole-time Director	For	For	Approved as part of routine business activities.
Sep-15	27-Jul-2015	Torrent Pharmaceuticals LTD.	AGM	Mgmt	Appointment of Mrs Renu Challu as	For	For	Approved as part of routine business activities.
Sep-15	27-Jul-2015	Torrent Pharmaceuticals LTD.	AGM	Mgmt	Independent Director Payment of remuneration to Non- Executive Directors	For	For	Approved as part of routine business activities.
Sep-15	27-Jul-2015	Torrent Pharmaceuticals LTD.	AGM	Mgmt	Adoption of new set of AOA	For	For	Approved as part of routine business activities.
	27-Jul-2015	INDOCO REMEDIES LTD.	Postal Ballot	J	Approve borrowing limit of ₹ 7.5 bn	For	For	Indoco Remedies Limited (IRL) Seeks Shareholder Approval to Borrow Upto ₹ 7.5 Bn for the Purpose of Capital Expenditure IRL'S Credit Protection Measures are Strong, Reflected in Debt/Net Worth Ratio Of 0.2X And Debt/EBITDA is 0.5X for the Year Ended 31 March 2015. The Company'S Debt is Rated ICRA AA-/Stable/ ICRA A1+. Assuming That the Company Utilizes the Entire Proposed Borrowing Limit, the Debt-To-Equity Ratio is Likely to Deteriorate to 1.4X.
·	27-Jul-2015	INDOCO REMEDIES LTD.	Postal Ballot	,	Creation of mortgage/charge on the assets of the company up to ₹ 7.5 bn		For	The Resolution Enables The Company to Provide Security For its Borrowings. Secured Loans Typically Have Easier Repayment Terms, Less Restrictive Covenants, and Marginally Lower Interest Rates.
Sep-15	27-Jul-2015	COROMANDEL INTERNATIONAL LTD.			Adoption of financial statements for the year ended 31 March 2015		For	Approved as part of routine business activities.
Sep-15	27-Jul-2015	COROMANDEL INTERNATIONAL LTD.		,	Ratify interim dividend of ₹ 2 per share and declare final dividend of ₹ 2.5 per share (FV Re.1)		For	Approved as part of routine business activities.
Sep-15	27-Jul-2015	COROMANDEL INTERNATIONAL LTD.	AGM	Mgmt	Reappoint M M Venkatachalam as Director	For	For	We are comfortable with appointment of M M Venkatachalam as Director, as he meets all statutory requirements.
Sep-15	27-Jul-2015	COROMANDEL INTERNATIONAL LTD.	AGM	Mgmt		For	For	We are comfortable with appointment of Deloitte Haskins & Sells, a global Top 4, as auditors for FY16.
Sep-15	27-Jul-2015	COROMANDEL INTERNATIONAL LTD.	AGM	Mgmt	Fix remuneration of ₹ 1,000,000 for V Kalyanaraman, Jyothi Satish and P D Dani as cost auditors for FY16	For	For	We are comfortable with the proposed remuneration of V Kalyanaraman, Jyothi Satish and P D Dani as cost auditors for FY16.
Sep-15	28-Jul-2015	Swaraj Engines LTD.	AGM		Adoption of Accounts	For	For	Approved as part of routine business activities.
Sep-15 Sep-15	28-Jul-2015 28-Jul-2015	Swaraj Engines LTD. Swaraj Engines LTD.	AGM AGM		Declaration of Dividend Re-appointment of Dr. Pawan Goenka	For	For For	Approved as part of routine business activities. Approved as part of routine business activities.
		, ,			as Director			
Sep-15	28-Jul-2015	Swaraj Engines LTD.	AGM	Mgmt	Re-appointment of Shri R R Deshpande as Director	For	For	Approved as part of routine business activities.



Quarter	Meeting Date	Company Name	Type of meetings (AGM/ EGM)	y Mgmt or holder	Proposal's description	Investee company's Mgmt Recommendation	Vote (For/ Against/ Abstain)	Reason supporting the vote decision
Öm	Meetii	Сотра	Type of med	Proposal by Mgmt Shareholder	Proposal's	Investee Mgmt Reco	Vote (For Abs	Reason sur vote c
Sep-15	28-Jul-2015	Swaraj Engines LTD.	AGM	Mgmt	Appointment of Auditors and fix their remuneration	For	Against	We vote against the re-appointment of Davinder S Jaaj & Co as statutory auditors as it has been company's statutory auditor for the past 19 years. The appointment does not follow the spirit of section 139 of Companies Act 2013.
Sep-15	28-Jul-2015	Swaraj Engines LTD.	AGM	Mgmt	Appointment of Shri M N Kaushal as Whole-time Director	For	For	Approved as part of routine business activities.
Sep-15	28-Jul-2015	Swaraj Engines LTD.	AGM	Mgmt		For	For	Approved as part of routine business activity and these transactions are expected to be at arm's length
Sep-15	28-Jul-2015	Swaraj Engines LTD.	AGM	Mgmt	Appointment of M/s V Kumar & Associates, Cost Accountants as the Cost Auditors	For	For	Approved as part of routine business activities.
Sep-15	28-Jul-2015	Swaraj Engines LTD.	AGM	Mgmt	Approval of the Employee Stock Option Scheme	For	For	Approved as part of routine business activities.
Sep-15	28-Jul-2015	MOTHERSON SUMI SYSTEMS LTD.	AGM	Mgmt	Adoption of standalone and consolidated financial statements for the year ended 31 March 2015	For	For	Adoption of accounts is a part of regular business operations and we are comfortable with this resolution.
Sep-15	28-Jul-2015	MOTHERSON SUMI SYSTEMS LTD.	AGM	Mgmt	Declare dividend of ₹ 3.0 per share (FV Re.1)	For	For	The dividend payout for FY15 is fair taking into account cash flow requirements for the company for the coming year.
Sep-15	28-Jul-2015	MOTHERSON SUMI SYSTEMS LTD.	AGM	Mgmt	Reappoint Toshimi Shirakawa as Director	For	For	Toshimi Shirakawa is a nominee of Sumitomo Wiring Systems, and we are comfortable with reappointing him as Director.
Sep-15	28-Jul-2015	MOTHERSON SUMI SYSTEMS LTD.	AGM	Mgmt	Reappoint Laksh Vaaman Sehgal as Director	For	For	Laksh Vaaman Sehgal is part of the promoter group and is a integral part of the Mgmt team.
Sep-15	28-Jul-2015	MOTHERSON SUMI SYSTEMS LTD.	AGM	Mgmt	Ratify Price Waterhouse Chartered Accountants LLP as auditors for FY16	For	For	We support the resolution. Price Waterhouse Chartered Accountants LLP are considered amongst the top auditors in the country. Company still has 3 years to comply with Section 139 of the Companies Act 2013.
Sep-15	28-Jul-2015	MOTHERSON SUMI SYSTEMS LTD.	AGM	Mgmt	Ratify and fix remuneration for M.R. Vyas and Associates as cost auditor for FY16	For	For	The remuneration is reasonable compared to the size and scale of operations.
Sep-15	28-Jul-2015	STERLITE TECHNOLOGIES LTD.	Postal Ballot	Mgmt	To shift the registered office to Aurangabad, Maharashtra from Silvassa, Dadra and Nagar Haveli and to amend the Memorandum of Association accordingly	For	For	Shifting of registered office does not make a difference to the regular working of the company. We support this resolution to amend the Memorandum of Association accordingly.
Sep-15	29-Jul-2015	Indusind Bank Limited	Postal Ballot	Mgmt		For	For	Allotment of Equity Shares to the Promoters on preferential basis: The promoters have expressed their desire to maintain an aggregate holding of upto 15% in the bank. In order to facilitate this strategy, the bank is now proposing to issue upto 8.78 mn equity shares on a preferential basis to promoters. This will further improve the capital
Sep-15	29-Jul-2015	IIFL HOLDINGS LIMITED	AGM	Mgmt	Adoption of financial statements for the	For	For	adequacy of the bank and enhance the growth trajectory. Approved as part of routine business activity.
Sep-15	29-Jul-2015	IIFL HOLDINGS LIMITED	AGM	Mgmt	year ended 31 March 2015 Reappointment of Chandran Ratnaswami as Director	For	For	Chandran Ratnaswami is a Non-Executive Director of the Company. He is a Managing Director of Hamblin Watsa Investment Counsel Limited, a wholly owned investment Mgmt Company of Fairfax Financial Holdings Limited. His re-appointment is in-line with all the statutory requirements.
Sep-15	29-Jul-2015	IIFL HOLDINGS LIMITED	AGM	Mgmt	Reappointment of Sharp & Tannan Associates as statutory auditors for one year and to fix their remuneration	For	For	We approve the re-appointment of Sharp & Tannan Associates.
Sep-15	29-Jul-2015	IIFL HOLDINGS LIMITED	AGM	Mgmt	Appointment of Ms. Geeta Mathur as an Independent Director for a period of 5 years, upto 17 September 2019	For	For	Ms. Geeta Mathur is a Chartered Accountant, specializing in the area of project, corporate and structured finance, treasury, investor relations and strategic planning. Her appointment is in-line with all the statutory requirements.
Sep-15	29-Jul-2015	IIFL HOLDINGS LIMITED	AGM	Mgmt	Approve private placement of securities by way of redeemable Non-Convertible Debentures (NCDs) upto ₹ 20 bn	For	For	Approved. The proceeds from this issuance will be utilized to augment long term resources for financing, capital expenditure and for general corporate purposes.
Sep-15	29-Jul-2015	IIFL HOLDINGS LIMITED	AGM	Mgmt		For	For	It depends (or points) and poses. According to Section 152 of the Companies Act, 2013, atleast two-third of the total number of Directors of the Company shall be liable to retire by rotation. However, according to Section 149 of the Companies Act, 2013, Independent Directors of the Company are not liable to retire by rotation. In order to comply with the Act, the Articles of Association of the Company is altered so that Executive Directors and Managing Director of the Company will also be liable to retire by rotation.
Sep-15	29-Jul-2015	IIFL HOLDINGS LIMITED	AGM	Mgmt	Reappointment of Nirmal Jain as Executive Chairman for a period of five years and fix his remuneration	For	For	Nirmal Jain is the founder and Chairman of the Company. He is a PGDM from IIM, Ahmedabad, a rank holder Chartered Accountant and a Cost Accountant. His re-appointment is in-line with all the statutory requirements. Remuneration is commensurate with the size of the business.
Sep-15	29-Jul-2015	IIFL HOLDINGS LIMITED	AGM	Mgmt	Reappointment of R Venkatraman as Managing Director for a period of five years and fix his remuneration		For	R Venkataraman is the co-promoter and Managing Director of the Company, He is a B. Tech (Electronics and Electrical Communications Engineering, IIT Kharagpur) and an MBA (IIM, Bangalore). His re-appointment is in-line with all the statutory requirements. Remuneration is commensurate with the size of the business.

		Т		1		_	1	
Quarter	Meeting Date	Сотрапу Мате	Type of meetings (AGM/ EGM)	Proposal by Mgmt or Shareholder	Proposal's description	Investee company's Mgmt Recommendation	Vote (For/ Against/ Abstain)	Reason supporting the vote decision
Sep-15	29-Jul-2015	BLUE DART EXPRESS LTD.	AGM	Mgmt	Appointment of Thomas Kipp as	For	For	Approved as part of routine business activities.
Sep-15	29-Jul-2015	BLUE DART EXPRESS LTD.	AGM	Mgmt	Director of The Company Appointment of Ms. Bettina Staffa as	For	For	Approved as part of routine business activities.
Sep-15	29-Jul-2015	BLUE DART EXPRESS LTD.	AGM	Mgmt	Director of the company (a)Adoption of financial statements for FY15; (b) Adoption of consolidated	For	For	Approved as part of routine business activties.
Sep-15	29-Jul-2015	BLUE DART EXPRESS LTD.	AGM	Mgmt	financial statements for FY15 Declaration of dividend of ₹ 10 per	For	For	Dividend is in-line with the performance.
Sep-15	29-Jul-2015	BLUE DART EXPRESS LTD.	AGM	Mgmt	share of face value ₹ 10 for FY15 Reappointment of Clyde Cooper as	For	For	Clyde Cooper has been associated with the company since
Sep-15	29-Jul-2015	BLUE DART EXPRESS LTD.	AGM	Mgmt	Director of the company Reappointment of Price Waterhouse as	For	For	inception. Approved. Meets all statutory requirements.
Sep-15	29-Jul-2015	BLUE DART EXPRESS LTD.	AGM	Mgmt	statutory auditors for FY16 Reappoint Anil Khanna as Managing Director for period of three years with effect from 21 February 2015 and revise his remuneration	For	For	Excellent performance as MD in a tough economic environment. Support the resolution.
Sep-15	29-Jul-2015	BLUE DART EXPRESS LTD.	AGM	Mgmt		For	For	Blue Dart Aviation is the subsidiary of the company and its business is central to the operations of the company.
Sep-15	30-Jul-2015	Indoco Remedies Limited	AGM	Mgmt	To receive, consider and adopt (a) the Profit and Loss Account for the year ended 31st March, 2015, Audited Balance Sheet and cash Flow as on 31st March 2015 together with the Reports of the Board of Directors and Auditors thereon. (b) The Audited Consolidated Balance Sheet as on 31st March 2015 and the Profit and Loss Account for the year ended 31st March 2015 of the Company.	For	For	Approved as part of routine business activities.
Sep-15	30-Jul-2015	Indoco Remedies Limited	AGM	Mgmt	To declare dividend on Equity Shares for	For	For	Approved as part of routine business activities.
Sep-15	30-Jul-2015	Indoco Remedies Limited	AGM	Mgmt	the year ended 31st March, 2015. To appoint a Director in place of Mr. Sundeep V Bambolkar (DIN 00176613), who retires by rotation and being eligible, offers himself, for re-appointment.		For	We approve the reapointment of Mr. Sundeep Bambolkar as Director
Sep-15	30-Jul-2015	Indoco Remedies Limited	AGM	Mgmt		For	For	We approve the re-appointment of Patkar & Pendse as Statutory Auditors for FY2015-2016
Sep-15	30-Jul-2015	Indoco Remedies Limited	AGM	Mgmt	To approve the remuneration of the Cost Auditors - M/s Sevekari, Khare & Associates, Cost Accountants for the financial year ended 31st March 2016	For	For	We approve the proposal towards the cost audit the firms remuneration
Sep-15	30-Jul-2015	JYOTHY LABORATORIES LTD.	AGM	Mgmt	Adoption of standalone and consolidated financial statements for the year ended 31 March 2015	For	For	Approved as part of routine business activities.
Sep-15	30-Jul-2015	JYOTHY LABORATORIES LTD.	AGM	Mgmt	To declare dividend of ₹ 4.0 per share	For	For	Dividend in-line with performance.
Sep-15	30-Jul-2015	JYOTHY LABORATORIES LTD.	AGM	Mgmt	(FV Re. 1.0) To reappoint (Ms.) M.R. Jyothy as director	For	For	Support the resolution. Ms Jyothy has been associated with the company.
Sep-15	30-Jul-2015	JYOTHY LABORATORIES LTD.	AGM	Mgmt	To ratify SRBC & Co. LLP as statutory auditors	For	For	In-line with statutory requirements.
Sep-15	30-Jul-2015	JYOTHY LABORATORIES LTD.	AGM		To reappoint T. Ananth Rao to hold an office of profit as Head Operations of the Company for a period of three years effective 1 October 2015		For	In-line with statutory requirements.
Sep-15	30-Jul-2015	JYOTHY LABORATORIES LTD.	AGM	Mgmt	To reappoint Ravi Razdan to hold an office of profit as Head IT & Human Resource of the Company for a period of three years effective 1 October 2015	For	For	In-line with statutory requirements.
Sep-15		JYOTHY LABORATORIES LTD.	AGM		To reappoint M. R. Deepthi to hold an office of profit as General Manager - Finance and Assistant Company Secretary of the Company for a period of three years effective 1 October 2015		For	In-line with statutory requirements.
Sep-15	30-Jul-2015	JYOTHY LABORATORIES LTD.	AGM	Mgmt	To ratify the remuneration payable to R. Nanabhoy & Co., Cost Auditor, for conducting cost audit for the year ending 31 March 2016	FOr	For	In-line with statutory requirements.
Sep-15	30-Jul-2015	CERA SANITARYWARE LTD.	AGM	Mgmt	Adoption of financial statements for the year ended 31 March 2015	For	For	Approved as part of routine business activties.
Sep-15	30-Jul-2015	CERA SANITARYWARE LTD.	AGM	Mgmt	To declare final dividend of ₹ 6.25 per share (face value ₹ 5.0)		For	Approved as part of routine business activities.
Sep-15	30-Jul-2015	CERA SANITARYWARE LTD.	AGM	Mgmt	Reappointment of K N Maiti as Director	For	For	In-line with statutory requirements.



			/W:	ō	e e	.s .uo		p.
Quarter	Meeting Date	Company Name	Type of meetings (AGM/ EGM)	Proposal by Mgmt of Shareholder	Proposal's description	Investee company's Mgmt Recommendation	Vote (For/ Against/ Abstain)	Reason supporting the vote decision
Sep-15	30-Jul-2015	CERA SANITARYWARE LTD.	AGM	Mgmt	Reappointment of H. V. Vasa & Co as		For	In-line with statutory requirements.
					statutory auditors for one year and to fix their remuneration			
Sep-15	30-Jul-2015	CERA SANITARYWARE LTD.	AGM		Ratify payment of remuneration to cost auditors		For	We are comfortable with the remuneration proposed to the cost auditors.
Sep-15	30-Jul-2015	STRIDES ARCOLAB LTD.	AGM	Mgmt	a. Adoption of financial statements for the year ended 31 March 2015; b. Adoption of consolidated financial statements for the year ended 31 March 2015	For	For	Approved as part of routine business activity.
Sep-15	30-Jul-2015	STRIDES ARCOLAB LTD.	AGM	Mgmt	To declare a final dividend of ₹ 3 per equity share and approve the interim dividend of ₹ 105 per equity share of face value ₹ 10 each	For	For	Strides Arcolab proposes to pay final dividend of ₹ 3.0 per equity share and approve the interim special dividend of ₹ 105 per equity share of ₹ 10 each. The total dividend proposed to be paid (including dividend tax) is ₹ 6,893.7 mn. The company paid a special dividend from the proceeds of the sale of the Agila business.
Sep-15	30-Jul-2015	STRIDES ARCOLAB LTD.	AGM	Mgmt	To reappoint Bharat Shah as Director	For	For	Bharat Shah is the Chairman of HDFC Securities Ltd. His reappointment is in-line with all statutory requirements.
Sep-15	30-Jul-2015	STRIDES ARCOLAB LTD.	AGM	Mgmt	To ratify Deloitte Haskins and Sells as statutory auditors for one year	For	Against	Strides Arcolab proposes to ratify Deloitte Haskins & Sells as statutory auditors: Deloitte Haskins & Sells have been Strides Arcolab's statutory auditors for the past 14 years. The ratification does not follow the spirit of Section 139 of the Companies Act 2013.
Sep-15	30-Jul-2015	KIRLOSKAR FERROUS INDUSTRIES LTD.	AGM	Mgmt	Adoption of financial statements for the year ended 31 March 2015	For	For	Adoption of financial statement is approve as it is a part of regular business activity.
Sep-15	30-Jul-2015	KIRLOSKAR FERROUS INDUSTRIES LTD.	AGM	Mgmt	Declare equity dividend of ₹ 1.25 per share (Face Value: ₹ 5)	For	For	We approve the proposal of dividend declaration.
Sep-15	30-Jul-2015	KIRLOSKAR FERROUS INDUSTRIES LTD.	AGM	Mgmt		For	For	We approve the re-appointment of Anil Alawani as Director. His appointment meets all statutory requirement.
Sep-15	30-Jul-2015	KIRLOSKAR FERROUS INDUSTRIES LTD.	AGM	Mgmt	Reappointment of P. G. Bhagwat as statutory auditors for one year and to fix their remuneration		Against	P G Bhagwat have been the auditor for past 19 years. The re-appointment does not follow the spirit of Section 139 of Companies Act 2013.
Sep-15	30-Jul-2015	KIRLOSKAR FERROUS INDUSTRIES LTD.	AGM	Mgmt	Ratify payment of remuneration of ₹ 250,000 to Parkhi Limaye and Co., as cost auditors for FY16	For	For	We approve the proposal for remuneration to Parkhi and Co.
Sep-15	30-Jul-2015	ASTRA MICROWAVE PRODUCTS LTD.	AGM	Mgmt		For	For	Approved as part of regular business activities.
Sep-15	30-Jul-2015	ASTRA MICROWAVE PRODUCTS LTD.	AGM	Mgmt	Declare equity dividend of ₹ 1.2 per share (Face Value: ₹ 2)	For	For	Astra Microwave Products Ltd. (AMPL) has declared a dividend of ₹ 1.2 per share (of face value ₹ 2), higher than the ₹ 1.1 per share in FY14. While the dividend payout is slightly lower, it is fair given the growth capital requirements.
Sep-15	30-Jul-2015	ASTRA MICROWAVE PRODUCTS LTD.	AGM	Mgmt	Reappoint Prakash Anand Chitrakar as Director	For	For	Appointment of Mr. Prakash Anand is in-line with all statutory requirements.
Sep-15	30-Jul-2015	ASTRA MICROWAVE PRODUCTS LTD.	AGM	Mgmt		For	For	He has attended 2 of the 4 board meetings (50%) for FY15 and 10 of 14 board meetings (71%) in the last 3 years.
Sep-15	30-Jul-2015	ASTRA MICROWAVE PRODUCTS LTD.	AGM	Mgmt	Reappoint Amar & Raju, Chartered Accountants as statutory auditors	For	For	We are comfortable with the re-appointment of Amar & Raju Chartered Accounts as it is in-line with statutory requirements.
Sep-15	30-Jul-2015	ASTRA MICROWAVE PRODUCTS LTD.	AGM		Reappoint B. Malla Reddy as Managing Director and to fix his remuneration		For	We are comfortable with the re-appointment of B. Malla Reddy. The proposed remuneration is commensurate with that paid to peers; the size and complexity of the business.
Sep-15	30-Jul-2015	ASTRA MICROWAVE PRODUCTS LTD.	AGM		Reappoint P. A. Chitrakar as Whole-time Director designated as Chief Operating Officer and to fix his remuneration		For	We are fine with the re-appointment of P. A. Chitrakar. The proposed remuneration is commensurate with that paid to peers; the size and complexity of the business.
Sep-15	30-Jul-2015	ASTRA MICROWAVE PRODUCTS LTD.	AGM	Mgmt	Reappoint C. Prameelamma as Whole- time Director designated as Director (Technical) and to fix her remuneration	For	For	We are fine with the re-appointment of C. Prameelamma. The proposed remuneration is commensurate with that paid to peers; the size and complexity of the business.
Sep-15	30-Jul-2015	ASTRA MICROWAVE PRODUCTS LTD.	AGM	Mgmt	Approve alteration of the Incidental Objects Clause of the Memorandum of Association		For	Company proposes to invest in solar power, wind power and other renewable energy resources which would be used mainly for captive consumption. Any excess power generated and remaining unutilized would be sold to the State Power Grid. To enable the Company to carry out the above objects, it is proposed to change the "The Objects incidental or ancillary to the attainment of the above main Objects" of the MoA.
Sep-15	30-Jul-2015	ASTRA MICROWAVE PRODUCTS LTD.	AGM		Ratify payment of remuneration of ₹ 140,000 DZR & Co., as cost auditors for FY2015-16		For	To comply with Rule 14 of Companies (Audit and Auditors) Rules 2014, the Company seeks approval from shareholders to ratify the remuneration payable to the cost auditors for FY2015-16. The company proposes a remuneration of ₹ 140,000 to DZR & Co. As cost auditors for FY2015-16. This seems fine.
Sep-15	30-Jul-2015	GUJARAT PIPAVAV PORT LTD.	AGM	Mgmt	Adoption of financial statements for the year ended 31 March 2015	For	For	Approved as part of routine business operations.
Sep-15	30-Jul-2015	GUJARAT PIPAVAV PORT LTD.	AGM	Mgmt	Reappointment of Jan Damgaard Sorensen as Director of the company	For	For	Jan Damgaard Sorensen's re-appointment is in-line with all the statutory requirements.
Sep-15	30-Jul-2015	GUJARAT PIPAVAV PORT LTD.	AGM	Mgmt	Appointment of Price Waterhouse LLP as statutory auditors for a period of five years subject to ratification every year		For	Price Waterhouse's appointment is in-line with all the statutory requirements.

	1	I		ı		_		
Quarter	Meeting Date	Company Name	Type of meetings (AGM/ EGM)	Proposal by Mgmt or Shareholder	Proposal's description	Investee company's Mgmt Recommendation	Vote (For/ Against/ Abstain)	Reason supporting the vote decision
Sep-15	30-Jul-2015	GUJARAT PIPAVAV PORT LTD.	AGM	Mgmt	Reappointment of Tejpreet Singh Chopra as Independent Director for a period of five years	For	For	Tejpreet Singh Chopra's re-appointment is in-line with all the statutory requirements.
Sep-15	30-Jul-2015	GUJARAT PIPAVAV PORT LTD.	AGM	Mgmt	Reappointment of Ms. Hina Shah as Independent Director for a period of five years	For	For	Ms. Hina Shah's re-appointment is in-line with all the statutory requirements.
Sep-15	30-Jul-2015	GUJARAT PIPAVAV PORT LTD.	AGM	Mgmt	Reappointment of Pradeep Mallick as Independent Director for a period of five years	For	For	Pradeep Mallick's re-appointment is in-line with all the statutory requirements.
Sep-15	30-Jul-2015	GUJARAT PIPAVAV PORT LTD.	AGM	Mgmt	Reappointment of Pravin Laheri as Independent Director for a period of	For	For	Pravin Laheri's re-appointment is in-line with all the statutory requirements.
Sep-15	30-Jul-2015	GUJARAT PIPAVAV PORT LTD.	AGM	-	five years Reappointment of Julian Bevis as Director of the company		For	Julian Bevis's re-appointment is in-line with all the statutory requirements.
Sep-15	30-Jul-2015	GUJARAT PIPAVAV PORT LTD.	AGM	Mgmt	Appointment of Rizwan Soomar as Director of the company	For	For	Rizwan Soomar's re-appointment is in-line with all the statutory requirements.
Sep-15	30-Jul-2015	GUJARAT PIPAVAV PORT LTD.	AGM	Mgmt	Appointment of Keld Pedersen as Director of the company	For	For	Keld Pedersen's re-appointment is in-line with all the statutory requirements.
Sep-15	30-Jul-2015	GUJARAT PIPAVAV PORT LTD.	AGM	Mgmt	Appointment of Keld Pedersen as Managing Director (MD) of the company for a period of three years wef 1 May 2015 and fix his remuneration	For	For	We are fine with the appointment of the new MD and his proposed remuneration.
Sep-15	30-Jul-2015	GUJARAT PIPAVAV PORT LTD.	AGM	Mgmt	To approve related party transaction entered into or to be entered into with Maersk Line A/S (contract period: 1 October 2014 to 31 March 2017)	For	For	The company expects that the value of transaction would exceed the threshold under Clause 49 of the Listing Agreement.
Sep-15 Sep-15	30-Jul-2015 30-Jul-2015	GUJARAT PIPAVAV PORT LTD. GUJARAT PIPAVAV PORT LTD.	AGM AGM	Mgmt Mgmt	Approve borrowing limit upto ₹ 25 bn Create charge on the assets of the company upto ₹ 25 bn	For For	For For	Approved as part of routine business operations. The company would need to create a charge on its assets to raise incremental debt: secured debt usually carries a lower interest cost that unsecured debt. This resolution is linked to Resolution#13.
Sep-15	30-Jul-2015	IPCA LABORATORIES LTD.	AGM	Mgmt	a. Adoption of standalone financial statements for the year ended 31 March 2015; b. Adoption of consolidated financial statements for the year ended 31 March 2015		For	Adoption of financial statement is approved as part of routine business activity.
Sep-15	30-Jul-2015	IPCA LABORATORIES LTD.	AGM	Mgmt	Declare dividend of Re.1.0 per equity share (face value of ₹ 2.0 per share)	For	For	The total dividend (including dividend tax) amounts to ₹ 151.9 mn. The dividend payout ratio has decreased substantially to 5.9% in FY15 from 15.5% in FY14.
Sep-15	30-Jul-2015	IPCA LABORATORIES LTD.	AGM	Mgmt	Reappoint Prashant Godha as a Director	For	For	Prashant Godha, whole-time director, is one of the promoters of the company. His re-appointment is in-line with all statutory requirements.
Sep-15	30-Jul-2015	IPCA LABORATORIES LTD.	AGM	Mgmt	Reappoint Premchand Godha as a Director	For	For	Premchand Godha is one of the promoters and the company's Chairman and Managing Director. His re-appointment is in-line with all statutory requirements.
Sep-15	30-Jul-2015	IPCA LABORATORIES LTD.	AGM	Mgmt	Reappoint Natvarlal Vepari & Co. as statutory auditors for FY16	For	Against	IPCA proposes to reappoint Natvarlal Vepari & Co. As statutory auditors: Natvarlal Vepari & Co. Have been Ipca's statutory auditors for the past 23 years. The re-appointment does not follow the spirit of Section 139 of the Companies Act 2013.
Sep-15	30-Jul-2015	IPCA LABORATORIES LTD.	AGM	Mgmt	Appoint Dr. Manisha Premnath as an Independent Director for a term of five years from 21 September 2014		For	Dr. Manisha Premnath, biotechnologist, is a General Manager at Venture Center a technology business incubator hosted by the CSIR – National Chemical Laboratory. Her appointment is in-line with all statutory requirements.
Sep-15	30-Jul-2015	IPCA LABORATORIES LTD.	AGM	Mgmt	Ratify the payment of remuneration to the cost auditors for FY16	For	For	Payment to cost auditors, ABK & Associates, for FY16 aggregates ₹ 0.5 mn (excluding service tax and reimbursement of out-of-pocket expenses) which is commensurate to the size of the company.
Sep-15	30-Jul-2015	IPCA LABORATORIES LTD.	AGM	Mgmt	Adopt new Articles of Association (AoA)	For	For	The new Articles of Association of the company will be in conformity with the Companies Act, 2013.
Sep-15	31-Jul-2015	Automobile Corporation of Goa LTD.	AGM	Mgmt	To adopt and approve Accounts	For	For	Approved as part of routine business activity.
Sep-15	31-Jul-2015	Automobile Corporation of Goa LTD.	AGM	Mgmt	To note Director retiring by rotation and eligible for re-appointment.		For	We approve the re-appointment of A Gajendragadkar Director of company as it meets all statutory requirements.
Sep-15	31-Jul-2015	Automobile Corporation of Goa LTD.	AGM	Mgmt	To declare Final Dividend	For	For	Approved as part of routine business activity.
Sep-15	31-Jul-2015	Automobile Corporation of Goa LTD.	AGM	Mgmt	To Re-appoint Statutory Auditors	For	For	We approve the re-appointment of Deloitte Haskins & Sells, LLP as statutory auditors for one year.
Sep-15	31-Jul-2015	Automobile Corporation of Goa LTD.	AGM	Mgmt	To appoint Mr. Ravindra Pisharody as a Non Executive Director	For	For	We approve the appointment of Ravindra Pisharody as Non Executive director.
Sep-15	31-Jul-2015	Automobile Corporation of Goa LTD.	AGM	Mgmt	To appoint Dr. Vaijayanti Pandit as an Independent Director	For	For	We approve the appointment of Vaijayanti Pandit as an Independent director for period of five years from 10 Oct. 2014 as it is in-line with all statutory requirements.
Sep-15	31-Jul-2015	Automobile Corporation of Goa LTD.	AGM	Mgmt	To appoint Mr. O V Ajay as a Director	For	For	We approve the appointment of O V Ajay as Executive Director as it is in-line with all statutory requirements.
Sep-15	31-Jul-2015	Automobile Corporation of Goa LTD.	AGM	Mgmt	To appoint Mr. O V Ajay as CEO and Executive Director and to approve payment of remuneration to him	For	For	We approve the appointment of O V Ajay as CEO Executive Director as it is in-line with all statutory requirements.



	1			1		_	<u> </u>	
Quarter	Meeting Date	Company Name	Type of meetings (AGM/ EGM)	Proposal by Mgmt or Shareholder	Proposal's description	Investee company's Mgmt Recommendation	Vote (For/ Against/ Abstain)	Reason supporting the vote decision
Sep-15	31-Jul-2015	Automobile Corporation of Goa LTD.	AGM	Mgmt	To approve Payment of Commission to Non Executive Directors	For	For	We approve the remuneration for non-executive independent directors as it is in seems in line
Sep-15	31-Jul-2015	Automobile Corporation of Goa LTD.	AGM	Mgmt	To approve Related Party Transactions with Tata Motors Limited	For	For	We approve the related party transaction entered or to be entered into with Tata Motors as it is in the ordinary course of business. This will be valid till FY18
Sep-15	31-Jul-2015	DR. REDDYS LABORATORIES	AGM	Mgmt	Adoption of financial statements for the year ended 31 March 2015	For	For	Adoption of financial statement is approved as part of routine business activity.
Sep-15	31-Jul-2015	DR. REDDYS LABORATORIES LTD.	AGM	Mgmt	Declare dividend of ₹ 20.0 per equity share (face value of ₹ 5.0 per share)	For	For	The dividend payout ratio has increased to 24.4% in FY15 from 18.5% in FY14 on account of decrease in standalone profit after tax.
Sep-15	31-Jul-2015	DR. REDDYS LABORATORIES LTD.	AGM	Mgmt	Reappoint G V Prasad as a Director	For	For	G V Prasad is a promoter and the Co-Chairman and Managing Director of the company. His re-appointment is in-line with all statutory requirements.
Sep-15	31-Jul-2015	DR. REDDYS LABORATORIES LTD.	AGM	Mgmt	Ratify BSR & Co. LLP as statutory auditors for FY16	For	Against	Dr. Reddy's Laboratories Ltd. (DRL) proposes to ratify BSR & Co. LLP as statutory auditors: BSR & Co. LLP has been DRL's statutory auditors for the past 13 years (atleast). The re-appointment does not follows the spirit of Section 139 of the Companies Act 2013.
Sep-15	31-Jul-2015	DR. REDDYS LABORATORIES LTD.	AGM	Mgmt	Ratify the payment of remuneration to Sagar & Associates, Cost Auditors, for FY16	For	For	Payment to cost auditors, Sagar & Associates, for FY16 aggregates ₹ 0.6 mn (excluding service tax and reimbursement of out-of-pocket expenses) which is commensurate to the size of the company.
Sep-15	31-Jul-2015	CESC LTD.	AGM	Mgmt	Adoption of financial statements for the year ended 31 March 2015	For	For	Approved as part of regular business activities.
Sep-15	31-Jul-2015	CESC LTD.	AGM	Mgmt	Declaration of dividend (₹ 9 per share of face value ₹ 10) for FY15	For	For	Aggregate dividend outflow increased to ₹ 1.4 bn in FY15 from ₹ 1.2 bn in FY14. The company has maintained a dividend payout ratio in the range of 16-21% in the last three years.
Sep-15	31-Jul-2015	CESC LTD.	AGM	Mgmt	Reappointment of Aniruddha Basu as Director of the company	For	For	Aniruddha Basu is the Managing Director of the company. His reappointment is in-line with all the statutory requirements.
Sep-15	31-Jul-2015	CESC LTD.	AGM	Mgmt	Ratify Lovelock & Lewes as statutory auditors for FY16	For	For	This is in-line with statutory requirements.
Sep-15	31-Jul-2015	CESC LTD.	AGM	Mgmt	Appointment of Kalaikuruchi Jairaj as Independent Director for a period of five years	For	For	K Jairaj is retired as Additional Chief Secretary to Government of Karnataka. His appointment is in-line with all the statutory requirements.
Sep-15	31-Jul-2015	CESC LTD.	AGM	Mgmt	Appointment of Pratip Chaudhuri as Independent Director for a period of five years	For	For	Pratip Chaudhuri is a former Chairman of State Bank of India (SBI). His appointment is in-line with all the statutory requirements.
Sep-15	31-Jul-2015	CESC LTD.	AGM	Mgmt	Approve creation of mortgage on assets of the company	For	For	In the AGM held in July 2014, the shareholders had approved the borrowing limit of ₹ 45 bn. CESC seeks shareholders' approval to create charge on its assets against the financial assistance, in aggregate, of ¬Rs 15 bn provided by the lenders including CITI Bank, ICICI Bank, Punjab & Sind Bank, SBI, Punjab National Bank, Axis Bank, Union Bank etc. The terms of borrowing, interest rates etc. For secured loans tend to be better than those for unsecured loans, which is beneficial for the company.
Sep-15	31-Jul-2015	CESC LTD.	AGM	Mgmt	Payment of commission upto 3% of net profit to non-executive directors	For	For	While company's profits are going through a weak phase, we approve the proposal of 3% commission as we believe that directors are putting efforts to help turnaround the profit trajectory.
Sep-15	31-Jul-2015	CESC LTD.	AGM	Mgmt	Approve increase in remuneration of Aniruddha Basu as Managing Director of the company wef 1 April 2015 to 27 May 2018	For	For	While company's profits are going through a weak phase, we approve the proposed remuneration of MD as we believe that Mgmt is putting efforts to help turnaround the profit trajectory.
Sep-15	31-Jul-2015	CESC LTD.	AGM	Mgmt	Ratification of remuneration aggregating ₹ 550,000 payable to Shome & Banerjee as cost auditor of the company for FY16	For	For	The approval of shareholders - for payment of ₹ 550,000 as remuneration to Shome & Banerjee as cost auditors of the company - is sought in order to ensure compliance with Section 148 the Companies Act 2013.
Sep-15	31-Jul-2015	PHILLIPS CARBON BLACK LTD.	AGM	Mgmt	Adoption of financial statements for the year ended 31 March 2015	For	For	Adoption of accounts is a part of regular business operations and we are comfortable with this resolution.
Sep-15	31-Jul-2015	PHILLIPS CARBON BLACK LTD.	AGM	Mgmt	Reappointment of Paras K Chowdhary as Director of the company	For	For	We are fine with re-appointment of Paras K Chowdhary as Director of the company. His re-appointment is in-line with all the statutory requirements.
Sep-15	31-Jul-2015	PHILLIPS CARBON BLACK LTD.	AGM	Mgmt	Declaration of dividend for FY15 (Re 1 per share of face value ₹ 10)	For	For	Dividend payout @ 35% is good.
Sep-15	31-Jul-2015	PHILLIPS CARBON BLACK LTD.	AGM	Mgmt	Ratify Price Waterhouse as statutory auditors for FY16	For	For	We are fine with appointment of Price Waterhouse as statutory auditors for FY16. Its in-line with Section 139 of Companies Act 2013.
Sep-15	31-Jul-2015	PHILLIPS CARBON BLACK LTD.	AGM	Mgmt	Appointment of Shashwat Goenka as Director of the company	For	For	We are fine with appointment of Shashwat Goenka as Director of the company. He is company's chairman Mr. Sanjiv Goenka's son. This is a right step to bring in next level of Mgmt into the affairs on the company.
Sep-15	31-Jul-2015	PHILLIPS CARBON BLACK LTD.	AGM	Mgmt	Appointment of Mrs. Kusum Dadoo as Independent Director for a period of five years	For	For	We are fine with appointment of Mrs. Kusum Dadoo as Independent Director for a period of five years. Mrs. Kusum Dadoo is a Solicitor and has been associated with Khaitan & Co, Advocates for over 35 years.

	1	Т		1			1	
Quarter	Meeting Date	Company Name	Type of meetings (AGM/ EGM)	Proposal by Mgmt or Shareholder	Proposal's description	Investee company's Mgmt Recommendation		Reason supporting the vote decision
Sep-15	31-Jul-2015	PHILLIPS CARBON BLACK LTD.	AGM	Mgmt	Approve payment of minimum remuneration to Altaf Jiwani as Wholetime Director and Chief Financial Officer (Period: 1 April 2014 to 30 January 2015)		For	Altaf Jiwani was appointed as Whole-time Director and Chief Financial Officer in the AGM held in July 2014. Altaf Jiwani resigned as Whole-time Director and CFO of the company wef 30 January 2015. For his tenure of 10 months, due to inadequate profits, the company proposes to pay him a remuneration of ₹ 10.9 mn, which is broadly in-line with his approved remuneration.
Sep-15	31-Jul-2015	PHILLIPS CARBON BLACK LTD.	AGM		Ratification of remuneration aggregating ₹ 350,000 payable to Shome & Banerjee as cost auditor of the company for FY16		For	The approval of shareholders - for payment of ₹ 350,000 as remuneration to Shome & Banerjee as cost auditors of the company is sought in order to ensure compliance with Section 148 the Companies Act 2013.
Sep-15	31-Jul-2015	PHILLIPS CARBON BLACK LTD.	AGM	Mgmt	Payment of commission upto 3% of net profit to non-executive directors	For	Against	Phillips Carbon Black has become profitable in FY15, after two consecutive years of losses. The directors would be better placed in first ensuring stability of profits before increasing the commission payouts.
Sep-15	31-Jul-2015	PHILLIPS CARBON BLACK LTD.	AGM	Mgmt	Approve increase in borrowing limit from ₹ 10 bn to ₹ 15 bn	For	For	Increase in borrowing limit is a part of regular business operations and we are comfortable with this resolution.
Sep-15	31-Jul-2015	MAYUR UNIQUOTERS LTD.	AGM	Mgmt	Ratify payment of remuneration of ₹ 220,000 to Pawan Gupta & Associates, as cost auditors for FY16	For	For	Approved as part of routine business activities.
	31-Jul-2015	EXIDE INDUSTRIES LTD.	AGM		Adoption of standalone and consolidated financial statements for the year ended 31 March 2015		For	Approved as part of routine business activity.
Sep-15	31-Jul-2015	EXIDE INDUSTRIES LTD.	AGM	"	Declare dividend of ₹ 2.2 per share (FV Re.1)	For	For	Approved as part of routine business activity.
Sep-15	31-Jul-2015	EXIDE INDUSTRIES LTD.	AGM		, ,	For	For	We are comfortable with the re-appointment of Rajan B Raheja as Director. He is the promoter director.
Sep-15	31-Jul-2015	EXIDE INDUSTRIES LTD.	AGM		Ratify S. R. Batliboi & Co. LLP as auditors for FY16		For	We are comfortable with the appointment of Ratify S. R. Batliboi & Co. LLP as auditors for FY16.
Sep-15	31-Jul-2015	EXIDE INDUSTRIES LTD.	AGM		Ratify payment of remuneration to cost auditors, Shome & Banerjee for FY16		For	We approve Ratify payment of remuneration to cost auditors, Shome & Banerjee for FY16.
Sep-15	31-Jul-2015	EXIDE INDUSTRIES LTD.	AGM		director for 5 years		For	Approve the appoint Bharat D Shah as Independent director for 5 years. His appointment is in-line with all the statutory requirements.
Sep-15	31-Jul-2015	EXIDE INDUSTRIES LTD.	AGM	Mgmt	Reappoint A K Mukherjee as Whole- time Director (Director Finance and CFO) for period of 5 years with effect from 1 May 2015 and revise his remuneration	For	For	Approve the re-appointment of A K Mukherjee as Whole-time Director (Director Finance and CFO) for a period of five years and his revised remuneration. re-appointment is in-line with all the statutory requirements.
Sep-15	31-Jul-2015	EXIDE INDUSTRIES LTD.	AGM	Mgmt	Reappoint Nadeem Kazim as Whole- time Director (Director HR & Personnel) for period of 5 years with effect from 1 May 2015 and revise his remuneration	For	For	Approve the re-appointment of Nadeem Kazim as Whole-time Director (Director HR & Personnel) for a period of five years and his revised remuneration. re-appointment is in-line with all the statutory requirements.
Sep-15	31-Jul-2015	EXIDE INDUSTRIES LTD.	AGM	Mgmt	Reappoint Subir Chakraborty as Whole- time Director (Director Industrial) for period of 5 years with effect from 1 May 2015 and revise his remuneration	For	For	Approve the re-appointment of Subir Chakraborty as Whole-time Director (Director Industrial) for a period of five years and his revised remuneration. re-appointment is in-line with all the statutory requirements.
Sep-15		EXIDE INDUSTRIES LTD.	AGM		Approve payment of commission upto 1% of net profit to RG Kapadia, Chairman and Bharat Dhirajlal Shah, Non-executive Independent Director, subject to an annual cap of ₹ 10 mn per annum amongst both beginning 1 April 2015		For	We are fine with the payment of commission upto 1% of net profit to RG Kapadia, Chairman and Bharat Dhirajial Shah, Non-executive Independent Director, subject to an annual cap of ₹ 10 mn per annum amongst both beginning 1 April 2015. in-line with industry standards.
Sep-15 Sep-15	31-Jul-2015 31-Jul-2015	EXIDE INDUSTRIES LTD. MAYUR UNIQUOTERS LTD.	AGM AGM		Adopt new Articles of Association (AoA) Adoption of financial statements for the		For For	We approve it. Its in-line with provisions of companies act. Approved as part of routine business activity.
Sep-15	31-Jul-2015	MAYUR UNIQUOTERS LTD.	AGM	Mgmt	year ended 31 March 2015 Declare final dividend of ₹ 0.8 per share and to approve interim dividend of ₹ 2.25 per share (Face Value: ₹ 5.0)	For	For	MUL has declared a total dividend of ₹ 3.05 per share (of face value ₹ 5). Total dividend paid for FY15 was 18.9% higher than that in FY14 following a 16.1% increase in PAT over the previous year. The dividend payout ratio is reasonable ranging from 25.3% in FY13 to 25.6% in FY15.
Sep-15	31-Jul-2015	MAYUR UNIQUOTERS LTD.	AGM	Mgmt	Reappoint Arun Kumar Bagaria as Director	For	For	Arun Kumar Bagaria is a promoter and executive director on the Board of MUL. His appointment is in-line with all statutory requirements.
Sep-15	31-Jul-2015	MAYUR UNIQUOTERS LTD.	AGM	Mgmt	Ratify Madhukar Garg & Co., as statutory auditors for FY16	For	Against	Madhukar Garg & Co. Were appointed as the auditors for three consecutive years (till FY17) in the 2014 AGM. Madhukar Garg & Co. Have been MUL's statutory auditors for the past 18 years atleast (since 1997-98 as per available data). The ratification does not follows the spirit of Section 139 of the Companies Act 2013.
Sep-15	31-Jul-2015	ALEMBIC PHARMACEUTICALS LTD.	AGM	Mgmt	Declare dividend of ₹ 3.5 per share (FV ₹ 10)	For	For	Approved as part of routine business activities.
Sep-15	31-Jul-2015	ALEMBIC PHARMACEUTICALS LTD.	AGM	Mgmt	Reappoint R.K Baheti as Director	For	For	Approved as part of routine business activities.
Sep-15	31-Jul-2015	ALEMBIC PHARMACEUTICALS LTD.	AGM	Mgmt	Ratify re-appointment of K. S. Aiyar & Co as auditors for FY16		For	Approved as part of routine business activities.
Sep-15	31-Jul-2015	ALEMBIC PHARMACEUTICALS LTD.	AGM	Mgmt	Appoint Dr. Archana Hingorani as Independent Director for five years	For	For	Approved as part of routine business activities.



				1			r	
Quarter	Meeting Date	Company Name	Type of meetings (AGM/ EGM)	Proposal by Mgmt or Shareholder	Proposal's description	Investee company's Mgmt Recommendation	Vote (For/ Against/ Abstain)	Reason supporting the vote decision
Sep-15	31-Jul-2015	ALEMBIC PHARMACEUTICALS	AGM	Mgmt	Ratify remuneration of ₹ 150,000 for H.		For	Approved as part of routine business activities.
Sep-15	31-Jul-2015	ALEMBIC PHARMACEUTICALS	AGM	Mgmt	R. Kapadia as cost auditor for FY15 Fix remuneration of ₹ 150,000 for H. R.	For	For	Approved as part of routine business activities.
Sep-15	31-Jul-2015	LTD. ALEMBIC PHARMACEUTICALS	AGM	Mgmt	Kapadia as cost auditor for FY16 Re-designate Pranav Amin as Joint	For	For	Approved as part of routine business activities.
Sep-15	31-Jul-2015	LTD. ALEMBIC PHARMACEUTICALS	AGM	Mgmt	Managing Director Re-designate Shaunak Amin as Joint	For	For	Approved as part of routine business activities.
Sep-15	31-Jul-2015	ALEMBIC PHARMACEUTICALS	AGM	Mgmt	Managing Director Adoption of financial statements for the	For	For	It is routine business activity.
Sep-15	1-Aug-2015	SUN PHARMA ADVANCED	AGM	Mgmt	year ended 31 March 2015 Adoption of financial statements for the	For	For	Approved as part of routine business activities.
Sep-15	1-Aug-2015	RESEARCH COMPANY LTD. SUN PHARMA ADVANCED RESEARCH COMPANY LTD.	AGM	Mgmt	year ended 31 March 2015 Reappointment of Sudhir Valia as Director	For	For	Sudhir Valia is a Promoter Director of the Company. His re-
Sep-15	1-Aug-2015	SUN PHARMA ADVANCED RESEARCH COMPANY LTD.	AGM	Mgmt	Briefication of Deloitte Haskins & Sells LLP as statutory auditors	For	For	appointment is in-line with all the statutory requirements. Deloitte Haskins & Sells LLP were reappointed for a period of 3 years in the company's 2014 AGM. Under the Companies Act 2013, auditor (re)appointment must be ratified annually. The aggregate tenure of the statutory auditors is less than 10 years, which is in-line with the provisions of the Companies Act, 2013.
Sep-15	1-Aug-2015	SUN PHARMA ADVANCED RESEARCH COMPANY LTD.	AGM	Mgmt	Appointment of Ms. Bhavana Doshi as an Independent Director for a period of 5 years	For	For	Ms. Bhavna Doshi is a Fellow member of the Institute of Chartered Accountants of India. As a former partner, she served as a member of the Compliance Advisory Panel of the International Federation of Accountants headquartered in New York. She has also served on the Government Accounting Standards Advisory Board constituted by Comptroller and Auditor General of India.
Sep-15	1-Aug-2015	SUN PHARMA ADVANCED RESEARCH COMPANY LTD.	AGM	Mgmt	Appointment of Sudhir Valia as the Chief Financial Officer and a Whole-time Director of the Company	For	For	The Board, at its meeting held on 31 July 2014, appointed Sudhir Valia as the Chief Financial Officer and a Whole-time Director of the Company without any remuneration. He was a Non-Executive and Non-Independent Director of the Company upto 31 July 2014. His appointment is in-line with all the statutory requirements.
Sep-15	1-Aug-2015	SUN PHARMA ADVANCED RESEARCH COMPANY LTD.	AGM	Mgmt	To enter into related party transactions with Sun Pharma Global FZE., Sharjah in terms of the Technology Development Agreement dated 18 February 2013	For	For	Sun Pharma Advanced Research Company Limited (SPARC) has a Technology Development Agreement with Sun Pharma Global FZE. SPARC will use its technical know-how for development of Liposomal Doxorubicin Drug Delivery Technology (Product Technology), for which it receives certain mile-stone linked 'development fees' and 10% royalty on net sales of the products which are developed using the Product Technology. The company has indicated that the proposed transactions are in the ordinary course of business and are at arm's length.
Sep-15	1-Aug-2015	SUN PHARMA ADVANCED RESEARCH COMPANY LTD.	AGM	Mgmt	To enter into related party transactions with Sun Pharmaceutical Industries Limited according to Master Support Service Agreement dated 15 February 2014	For	For	SPARC had entered into a Master Support Service Agreement with Sun Pharmaceutical Industries Limited under the terms of which both companies will provide the other certain research and development services including clinical trial services, pharma company vigilance services etc. The monetary value of these transactions will be decided according to the Transfer Pricing Regulations, which shall consist of the fully absorbed internal costs incurred by performing party in providing the services plus a mark-up of upto 30%. The company has indicated that the proposed transactions are in the ordinary course of business and are at arm's length.
Sep-15	1-Aug-2015	SUN PHARMA ADVANCED RESEARCH COMPANY LTD.	AGM	Mgmt	To continue the existing material related party contract with Sun Pharma Global FZE., Sharjah according to Master License Agreement dated 20 January 2014	For	For	During FY14, as a part of its effort to commercialize its various Licenses Rights, SPARC had entered into separate Master Licensing Agreement with Sun Pharma Global FZE under which SPARC had agreed to grant to Sun Pharma Global FZE exclusive license under the License Rights. The contract being placed for approval is a Master licensing contract governing the terms of the licensing arrangement between SPARC and Sun Pharma Global FZE.
Sep-15	Š	SUN PHARMA ADVANCED RESEARCH COMPANY LTD.	AGM		To continue the existing material related party contract with Sun Pharma Laboratories Limited according to Master License Agreement dated 15 January 2014		For	During FY14, as a part of its effort to commercialize its various Licenses Rights, SPARC had entered into separate Master Licensing Agreement with Sun Pharma Laboratories Limited, under which SPARC had agreed to grant to Sun Pharma Laboratories Limited, exclusive license under the License Rights. The contract being placed for approval is a Master licensing contract governing the terms of the licensing arrangement between SPARC and Sun Pharma Laboratories Limited.
Sep-15	·	SUN PHARMA ADVANCED RESEARCH COMPANY LTD.	AGM		To continue the existing material related party contract with Sun Pharmaceutical Industries Limited according to Master License Agreement dated 20 January 2014		For	During FY14, as a part of its effort to commercialize its various Licenses Rights, SPARC had entered into separate Master Licensing Agreement with Sun Pharmaceutical Industries Limited, under which SPARC had agreed to grant to Sun Pharmaceutical Industries Limited, exclusive license under the License Rights. The contract being placed for approval is a Master licensing contract governing the terms of the licensing arrangement between SPARC and Sun Pharmaceutical Industries Limited.
Sep-15	,	JKCEMENT LTD.	AGM	_	Adoption of financial statements for the year ended 31 March 2015		For	Approved as part of routine business activities.
Sep-15	1-Aug-2015	JKCEMENT LTD.	AGM	Mgmt	Declaration of ₹ 4 per share of face value ₹ 10 for FY15	For	For	Approved as part of routine business activities.

Onarter Sep-15	Meeting Date	Company Name	MDB of meetings (AGM/	Proposal by Mgmt or Shareholder	Peappointment of K N Khandelwal as	Investee company's Mgmt Recommendation	ু Vote (For/ Against/ Abstain)	Reason supporting the vote decision Wr. Khandelwal has been associated with the company for long.
·				"	Director of the company			
Sep-15	1-Aug-2015	JKCEMENT LTD.	AGM		Reappoint P L Tandon & Company as statutory auditors for FY16		For	In-line with all statutory requirements.
Sep-15	1-Aug-2015	JKCEMENT LTD.	AGM	Mgmt	Appointment of Sushila Devi Singhania as Non-Executive Non-Independent Director of the company	For	For	In-line with all statutory requirements.
Sep-15	1-Aug-2015	JKCEMENT LTD.	AGM	Mgmt	Ratification of remuneration aggregating ₹ 430,000 payable to KG Goyal as cost auditor of the company for FY16		For	In-line with all statutory requirements.
Sep-15	1-Aug-2015	JKCEMENT LTD.	AGM	Mgmt	To issue non-convertible debentures upto ₹ 5 bn on a private placement basis	For	For	Approved for repayment of debt and future expansion of business
Sep-15	1-Aug-2015	JKCEMENT LTD.	AGM	Mgmt	To issue equity shares, GDRs, ADRs, FCCBs upto ₹ 3 bn by way of Qualified	For	For	Enabling provision for possible future expansion.
Sep-15	3-Aug-2015	NIIT TECHNOLOGIES	AGM		Institutions Placement (QIP) Adoption of financial statements for the year ended 31 March 2015		For	This is part of routine business activities.
Sep-15 Sep-15	3-Aug-2015 3-Aug-2015	NIIT TECHNOLOGIES NIIT TECHNOLOGIES	AGM AGM	Mgmt Mgmt	To declare dividend on equity shares To appoint a Director in place of Mr.	For For	For For	This is part of routine business activities. His re-appointment is in-line with all the statutory requirements.
·					Rajendra S Pawar, who retires by rotation and, being eligible, offers himself for re-appointment.			
Sep-15	3-Aug-2015	NIIT TECHNOLOGIES	AGM	Mgmt	To ratify the appointment of M/s Price Waterhouse as Statutory Auditors of the Company for a period of one year and fix their remuneration		For	We are comfortable with reappointing PwC as statutory auditors as the firm is one of the Top 4 global auditors.
Sep-15	3-Aug-2015	NIIT TECHNOLOGIES	AGM	Mgmt	To appoint Ms. Holly Jane Morris as Director	For	For	Her appointment is in-line with all the statutory requirements.
Sep-15	3-Aug-2015	REDINGTON (INDIA) LTD.	AGM	Mgmt	Adoption of financial statements for the	For	For	Part of routine business activties.
Sep-15	3-Aug-2015	REDINGTON (INDIA) LTD.	AGM	Mgmt	year ended 31 March 2015 Adoption of consolidated financial statements for the year ended 31 March 2015	For	For	Part of routine business activties.
Sep-15	3-Aug-2015	REDINGTON (INDIA) LTD.	AGM	Mgmt	Declare dividend on equity shares of ₹ 1.9 per share on a face value of ₹ 2	For	For	The company increased dividend by 112% in FY15, paying 20% of its consolidated profit as dividend. Dividend payout ratio for FY15 is 49%.
Sep-15	3-Aug-2015	REDINGTON (INDIA) LTD.	AGM	Mgmt	Reappoint N. Srinivasan as Director	For	For	N. Srinivasan was a partner with Deloitte Haskins and Sells till 1997. He has been on the board of Redington for the last 7 years. His reappointment is in-line with all the statutory requirements.
Sep-15	3-Aug-2015	REDINGTON (INDIA) LTD.	AGM	Mgmt	Reappoint R. Jayachandran as Director	For	For	R. Jayachandran is a Director with Olam International Ltd. He has been on the board of Redington for the last 22 years. His reappointment is in-line with all the statutory requirements.
Sep-15	3-Aug-2015	REDINGTON (INDIA) LTD.	AGM		Reappoint R. Srinivasan as Director	For	For	R. Srinivasan stepped down from the position of Managing Director of the Company on 17 October 2014 but continues to be on the Board of Redington as the Vice Chairman. His re-appointment is in-line with all the statutory requirements.
Sep-15	3-Aug-2015	REDINGTON (INDIA) LTD.	AGM	Mgmt	Reappoint Deloitte Haskins & Sells as statutory auditors for the period of one year		For	We are comfortable with re-appointment of Deloitte Haskins & Sells, a global top 4, as statutory auditors for a period of one year.
Sep-15	3-Aug-2015	REDINGTON (INDIA) LTD.	AGM	Mgmt		For	For	Suchitra Rajagopalan is Director - Corporate Governance with AB, Volvo. Her appointment is in-line with all the statutory requirements.
Sep-15	3-Aug-2015	REDINGTON (INDIA) LTD.	AGM	Mgmt	Reappoint M. Raghunandan as Whole- time Director for a period of one year and to fix his remuneration	For	For	The maximum proposed remuneration for FY16 is ₹ 5.6mn (not including the value of stock options), which is commensurate with the size and complexity of the business.
Sep-15	3-Aug-2015	REDINGTON (INDIA) LTD.	AGM	Mgmt	To appoint Ernst & Young LLP as auditors for the Branch Office at Singapore		For	Provisions of Companies Act, 2013 provides that the branch office should be audited either by the statutory auditor or by any other qualified person. While, the Statutory Auditors, Deloitte Haskins & Sells, can extend their audit service to the Company's Branch office at Singapore, it will not meet the local regulations at Singapore and it requires another auditor to be appointed separately. To comply with the requirements of Companies Act, 2013, Redington proposes to appoint Ernst & Young, LLP Singapore as Auditors for the Branch office at Singapore.
Sep-15	3-Aug-2015	REDINGTON (INDIA) LTD.	AGM	Mgmt	Approve payment of commission to non-executive directors upto 1% of net profits commencing 1 April 2015 for a period of five years	For	For	Redington has been paying 0.3% to 0.4% of profits as commission to its non-executive directors in the past.
Sep-15	3-Aug-2015	BHARAT FORGE LTD.	AGM	Mgmt	Adoption of financial statements for the year ended 31 March 2015	For	For	Adoption of accounts is a part of regular business operations and we are comfortable with this resolution.
Sep-15	3-Aug-2015	BHARAT FORGE LTD.	AGM	Mgmt	To confirm payment of interim dividend of ₹ 3.0 per share and declare final dividend of ₹ 4.5 per equity share of face value ₹ 2.0	For	For	The dividend payout for FY15 is fair taking into account years profit and cash flow requirements for the company for the coming year.



				1				
Quarter	Meeting Date	Company Name	Type of meetings (AGM/ EGM)	Proposal by Mgmt or Shareholder	Proposal's description	Investee company's Mgmt Recommendation	Vote (For/ Against/ Abstain)	Reason supporting the vote decision
Sep-15	3-Aug-2015	BHARAT FORGE LTD.	AGM	Mgmt	Reappoint Subodh Tandale as Executive Director	For	For	We are comfortable with Subodh Tandale's re-appointment as ED. His re-appointment is in-line with all the statutory requirements.
Sep-15	3-Aug-2015	BHARAT FORGE LTD.	AGM	Mgmt	Reappoint Gopal Krishnan Agarwal as Executive Director	For	For	We are comfortable with Gopal Krishnan Agarwal's re-appointment as ED. His re-appointment is in-line with all the statutory requirements.
Sep-15	3-Aug-2015	BHARAT FORGE LTD.	AGM	Mgmt	Ratify re-appointment of SRBC & Co LLP as auditor	For	For	The appointment of SRBC & Co LLP is in-line with the requirements of section 139 of the Companies Act 2013.
Sep-15	3-Aug-2015	BHARAT FORGE LTD.	AGM	Mgmt	Appoint Kishore Saletore as Executive Director	For	For	We are comfortable with Kishore Saletore's re-appointment as ED His appointment is in-line with all the statutory requirements.
Sep-15	3-Aug-2015	BHARAT FORGE LTD.	AGM	Mgmt	Ratify remuneration of ₹ 900,000 mn to Dhananjay Joshi & Associates, cost auditors	For	For	We are fine with the remuneration of ₹ 900,000 to Dhananjay Joshi & Associates, cost auditors.
Sep-15	3-Aug-2015	BHARAT FORGE LTD.	AGM	Mgmt	Appoint Kishore Saletore as Executive Director & CFO of the company for a period of five years from 2 February 2015 and fix his remuneration	For	For	We are comfortable with appointment of Kishore Saletore as Executive Director & CFO of the company for a period of five years from 2 February 2015 and fix his remuneration. His appointment is in-line with all the statutory requirements.
Sep-15	3-Aug-2015	BHARAT FORGE LTD.	AGM	Mgmt	Adopt new Articles of Association of the Company	For	For	With the coming into force of the Companies Act, 2013, several provisions of the existing Articles of Association (AoA) of the Company require alteration or deletion. Accordingly, the Company has proposed to replace the entire existing AoA. We are fine with the same.
Sep-15	4-Aug-2015	ATUL LTD.	AGM	Mgmt	Adoption of financial statements for the year ended 31 March 2015	For	For	Approved as part of routine business activity.
Sep-15	4-Aug-2015	ATUL LTD.	AGM	Mgmt	To declare dividend of ₹ 8.5 per equity share of face value ₹ 10.0	For	For	Dividend per share has steadily increased to ₹ 8.50 per share in FY15 from Rs6.0 per share in FY13.
Sep-15	4-Aug-2015	ATUL LTD.	AGM	Mgmt	Reappoint R A Shah as Non-Executive Director	For	For	RA Shah has been a Director of the company since 1983. RA Shah is a Senior Partner of Crawford Bayley & Co, a firm of Solicitors and Advocates. His re-appointment is in-line with all the statutory requirements.
Sep-15	4-Aug-2015	ATUL LTD.	AGM	Mgmt	Reappoint B N Mohanan as Executive Director	For	For	BN Mohanan has been a Whole-time Director of the company since 2009. He is also the Managing Director of Atul Biospace Ltd. and Atul Rajasthan Date Palms Ltd. His re-appointment is in-line with all the statutory requirements.
Sep-15	4-Aug-2015	ATUL LTD.	AGM	Mgmt	Reappoint Dalal & Shah as statutory auditors of the company for a period of one year	For	Against	Atul proposes to reappoint Dalal & Shah as statutory auditors: Dalal & Shah have been Atul's statutory auditors for the past 13 years. The re-appointment of Dalal & Shah does not follow the spirit of Section 139 of the Companies Act 2013.
Sep-15	4-Aug-2015	ATUL LTD.	AGM	Mgmt	Appoint T R Gopi Kannan as Whole- time Director for a period of five years from 17 October 2014 and fix his remuneration	For	For	TR Gopi Kannan is the CFO of the company. He is a FCA, FCMA, FCS and has 30 years of experience. He was appointed as an Additional Director on 17 October 2014. We approve the proposal.
Sep-15	4-Aug-2015	ATUL LTD.	AGM	Mgmt	Appoint Mukund M Chitale as Independent Director for a period of five years from 17 October 2014	For	For	Mukund M Chitale is the Founder of Mukund M Chitale & Co (Chartered Accountancy firm). His appointment is in-line with all statutory requirements.
Sep-15	4-Aug-2015	ATUL LTD.	AGM	Mgmt	Appoint Ms Shubhalakshmi A Panse as Independent Director for a period of five years from 27 March 2015	For	For	Ms Shubhalakshmi A Panse is the former Chairperson and Managing Director of Allahabad Bank Ltd. Her appointment is inline with all statutory requirements.
Sep-15	4-Aug-2015	ATUL LTD.	AGM	Mgmt	Appoint Baldev R Arora as Independent Director for a period of five years from 1 April 2015	For	For	Baldev R Arora is the former Chairman of Cyanamid Agro Ltd. His appointment is in-line with all statutory requirements.
Sep-15	4-Aug-2015	ATUL LTD.	AGM	Mgmt	Adopt new Articles of Association of the Company	For	For	With the coming into force of the Companies Act, 2013, several provisions of the existing Articles of Association (AoA) of the Company require alteration or deletion. Accordingly, the Company has proposed to replace the entire existing AoA. We approve the proposal.
Sep-15	4-Aug-2015	ATUL LTD.	AGM	Mgmt	Ratify remuneration of ₹ 0.22 mn to R Nanabhoy & Co, cost auditors	For	For	The board has approved the appointment and remuneration to R Nanabhoy & Co as cost auditor to conduct the cost audit of the applicable products in the category of Bulk Drugs, Chemicals, Inorganic Chemicals, Organic Chemicals and their derivatives, insecticides and Polymers for FY16. The auditors will receive a remuneration of ₹ 224,000 for FY16. We approve the proposal.
Sep-15	4-Aug-2015	BRITANNIA INDUSTRIES LTD.	AGM	Mgmt	Adoption of financial statements for the year ended 31 March 2015	For	For	Approved as part of routine business activities.
Sep-15	4-Aug-2015	BRITANNIA INDUSTRIES LTD.	AGM	Mgmt	Declaration of dividend (₹ 16 per share of face value ₹ 2) for FY15	For	For	Aggregate dividend outflow for FY15 is ₹ 2.3 bn, 37% higher than ₹ 1. 7 bn paid in the previous year. The dividend payout ratio for FY15 is ~37% (45% in FY14).
Sep-15	4-Aug-2015	BRITANNIA INDUSTRIES LTD.	AGM	Mgmt	Reappointment of Ness N Wadia as Director of the company	For	For	Ness N Wadia is the Managing Director of Bombay Burmah Trading Company Limited. He belongs to the promoter family. His reappointment is in-line with all the statutory requirements.
Sep-15	4-Aug-2015	BRITANNIA INDUSTRIES LTD.	AGM	Mgmt	Reappointment of BSR & Co LLP as statutory auditors for a period of four years	For	For	The re-appointment of BSR & Co LLP as statutory auditors is in-line with all statutory requirements.
Sep-15	4-Aug-2015	STERLITE TECHNOLOGIES LTD.	AGM	Mgmt	Approve Private placement of Non- Convertible Debentures upto ₹ 7.5 bn	For	For	Approved as part of routine business activities.
Sep-15	4-Aug-2015	STERLITE TECHNOLOGIES LTD.	AGM	Mgmt	Adoption of financial statements for the year ended 31 March 2015	For	For	Adoption of accounts is a part of regular business operations and we are comfortable with this resolution.

		T					ı	
Quarter	Meeting Date	Company Name	Type of meetings (AGM/ EGM)	Proposal by Mgmt or Shareholder	Proposal's description	Investee company's Mgmt Recommendation	Vote (For/ Against/ Abstain)	Reason supporting the vote decision
Sep-15	4-Aug-2015	STERLITE TECHNOLOGIES LTD.	AGM	Mgmt	Declare dividend of ₹ 0.6 per share (face value ₹ 2)	For	For	The dividend payout ratio is fair taking into account profit and cash requirement for next fiscal. We are fine with the same.
Sep-15	4-Aug-2015	STERLITE TECHNOLOGIES LTD.	AGM	Mgmt		For	For	Pravin Agarwal is a promoter of the company. His re-appointment is in-line with all the statutory requirements.
Sep-15	4-Aug-2015	STERLITE TECHNOLOGIES LTD.	AGM	Mgmt	Reappoint S R B C & Co. LLP as statutory auditors for the company for a period of two years	For	For	The appointment of S R B C & Co. Is in-line with the requirements of section 139 of the Companies Act 2013. We are fine with the same.
Sep-15	4-Aug-2015	STERLITE TECHNOLOGIES LTD.	AGM	Mgmt	Approve of re-opening, amendment and adoption of the Annual Accounts for the Financial Year 13-14	For	For	We are fine with the proposal. This is related to the new Companies Act 2013.
Sep-15	4-Aug-2015	STERLITE TECHNOLOGIES LTD.	AGM	Mgmt	Appoint Ms Avaantika Kakkar as Independent Director for a period of five years from 29 December 2014	For	For	Ms Avaantika Kakkar's appointment is in-line with all statutory requirements. We are fine with the same.
Sep-15	4-Aug-2015	STERLITE TECHNOLOGIES LTD.	AGM	Mgmt	Reappoint Pravin Agarwal as Vice Chairman and whole-time Director for a period of five years with effect from 30 October 2015	For	For	We are fine with Pravin Agarwal's appointment as Vice Chairman and whole-time Director for a period of five years with effect from 30 October 2015. It is in-line with all statutory requirements.
Sep-15	4-Aug-2015	STERLITE TECHNOLOGIES LTD.	AGM	Mgmt	Reappoint Anand Agarwal as whole- time Director for a period of five years with effect from 30 July 2015	For	For	We are fine with Anand Agarwal's appointment as whole-time Director for a period of five years with effect from 30 July 2015. It is in-line with all statutory requirements.
Sep-15	4-Aug-2015	STERLITE TECHNOLOGIES LTD.	AGM	Mgmt	Fix remuneration for non-executive independent directors at an amount not exceeding 1% of net profits commencing from the 1 April 2015	For	For	Sterlite Technologies has been paying commission of about 0.4% to non-executive directors in the past. We approve it as we think it is a fair percentage.
Sep-15	4-Aug-2015	STERLITE TECHNOLOGIES LTD.	AGM	Mgmt	Approve Payment of Remuneration of ₹ 225,000 to the Cost Auditors	For	For	We are fine with the resolution. Remuneration of ₹ 225,000 to the Cost Auditors is fair.
Sep-15	4-Aug-2015	STERLITE TECHNOLOGIES LTD.	AGM	Mgmt	Raising of the funds through Qualified Institutions Placement (OIP)/ External Commercial Borrowings (ECBs) with rights of conversion into Shares/ Foreign Currency Convertible Bonds (FCCBs)/ American Depository Receipts (GDRs) / Optionally or Compulsorily Convertible Redeemable Preference Shares (OCPs/ CCPs) etc. pursuant to Section 62 of Companies Act, 2013 upto ₹ 10 bn	For	For	The proposed fund raise would help the company with its future growth plan. It's an enabling resolution, we are fine with it.
Sep-15	4-Aug-2015	STERLITE TECHNOLOGIES LTD.	AGM	Mgmt	Adopt new Articles of Association of the Company	For	For	With the coming into force of the Companies Act, 2013, several provisions of the existing Articles of Association (AoA) of the Company require alteration or deletion. Accordingly, the Company has proposed to replace the entire existing AoA. Shareholders will be required to visit the company's premises to understand the proposed alterations and review the revised AoA.
Sep-15	4-Aug-2015	STERLITE TECHNOLOGIES LTD.	AGM	Mgmt	Approve related party transactions with Vedanta Limited or any of its subsidiary/ associate company/ body corporate upto ₹ 17 bn for a period of one year	For	For	The pricing of the goods will be determined as per the defined formula and which are in-line with the standard market practices. We are fine with the same.
Sep-15	4-Aug-2015	STERLITE TECHNOLOGIES LTD.	AGM	Mgmt	Approve related party transactions with Sterlite Power Grid Ventures Limited or any of its subsidiary/ associate company/ body corporate upto ₹ 5 bn for a period of one year		For	The pricing of the goods will be determined as per the defined formula and which are in-line with the standard market practices. We are fine with the same.
Sep-15	4-Aug-2015	GODREJ PROPERTIES LTD.	AGM	"	Adoption of financial statements for the year ended 31 March 2015		For	Approved as part of routine business activities.
Sep-15	4-Aug-2015	GODREJ PROPERTIES LTD.	AGM		Ratify Kalyaniwalla & Mistry as statutory auditors for FY16		For	Approved as part of routine business activities.
Sep-15	4-Aug-2015	GODREJ PROPERTIES LTD.	AGM	Mgmt	Declaration of final dividend of ₹ 2 per share (FV ₹ 5) for FY15	For	For	Aggregate dividend outflow remained constant over previous year at ₹ 0.48 bn. The dividend payout ratio for FY15 is 38% (48% in FY14).
Sep-15	4-Aug-2015	GODREJ PROPERTIES LTD.	AGM	Mgmt	Reappointment of Jamshyd N Godrej as Director of the company	For	For	Jamshyd N Godrej is the CMD of Godrej & Boyce Manufacturing Co Ltd. He belongs to the promoter family. His re-appointment is in-line with all the statutory requirements.
Sep-15	4-Aug-2015	GODREJ PROPERTIES LTD.	AGM	Mgmt	Appointment of Mohit Malhotra as Director of the Company	For	For	Mohit Malhotra joined the company as Vice President in September 2010 and currently he is Executive Vice President (Business Development) of the company. His appointment is in-line with all the statutory requirements.
Sep-15	4-Aug-2015	GODREJ PROPERTIES LTD.	AGM		Appointment of Mohit Malhotra as Executive Director for a period of three years wef 1 April 2015 and fix his remuneration		For	Mohit Malhotra's proposed remuneration of ₹ 21.8 mn is comparable to industry peers.
Sep-15	4-Aug-2015	GODREJ PROPERTIES LTD.	AGM	Mgmt	Reappointment of Pirojsha Godrej as Managing Director and Chief Executive Officer for a period of three years and fix his remuneration		For	Pirojsha Godrej is the Managing Director of the company and part of the promoter family. In FY15, his remuneration aggregated ₹ 35.3 mn, which was 41 the median employee remuneration. Proposed remuneration aggregates ₹ 42.8mn, which is comparable to industry peers and commensurate with the size and performance of the company.



			 			_	1	
Quarter	Meeting Date	Company Name	Type of meetings (AGM/ EGM)	Proposal by Mgmt or Shareholder	Proposal's description	Investee company's Mgmt Recommendation		Reason supporting the vote decision
Sep-15	4-Aug-2015	GODREJ PROPERTIES LTD.	AGM	Mgmt	Approval of revision in remuneration payable to KT Jithendran as Executive Director		For	KT Jithendran is the Whole-time Director of the company. He was paid a total remuneration of ₹ 40.6 mn in FY15. We observe that the growth in his remuneration is commensurate with the growth in revenues and profits over the past five years. Based on the disclosures, it is estimated that he will be paid a remuneration of ₹ 41 mn (proposed), broadly remains unchanged from the previous year's remuneration. The proposed remuneration is comparable to industry peers given the size and performance of the company. The approval of shareholders - for payment of ₹ 50,000 for FY15
Sep-15	4-Aug-2015	GODREJ PROPERTIES LTD.	AGM	Mgmt	Ratification of remuneration payable to R Nanabhoy & Co as cost auditor of the company for FY15 and FY16	For	For	and ₹ 100,000 for FY16 as remuneration to R Nanabhoy & Co as cost auditors of the company - is sought in order to ensure compliance with Section 148 the Companies Act 2013.
Sep-15	4-Aug-2015	GODREJ PROPERTIES LTD.	AGM	Mgmt	Amend Godrej Properties Limited Employees Stock Option Plan (GPL ESOP)	For	For	Godrej Properties' seeks approval for extension of exercise period from three years to four years. Given the current situation, employees are not able to exercise their options because the market price is much lower than the exercise price determined by the Remuneration Committee. This makes the stock options granted to employees unattractive. The proposed amendment of extension of exercise period, if the stock's value increases, will allow employees to exercise their options at a higher price.
Sep-15	4-Aug-2015	EID-PARRY (INDIA) LTD.	AGM	Mgmt	Adoption of standalone financial statements for the year ended 31 March 2015. b.Adoption of consolidated financial statements for the year ended 31 March 2015		For	Adoption of accounts is a part of regular business operations and we are comfortable with this resolution.
Sep-15	4-Aug-2015	EID-PARRY (INDIA) LTD.	AGM	Mgmt	Ratify interim dividend of ₹ 2 per share and declare final dividend of Re.1 per share (FV Re.1)	For	For	The dividend payout for FY15 is fair taking into account years profit and cash flow requirements for the company for the coming year.
Sep-15	4-Aug-2015	EID-PARRY (INDIA) LTD.	AGM	Mgmt	Reappoint V. Ravichandran as Director	For	For	V. Ravichandran is the non-executive Vice-Chairman of the company. His re-appointment is in-line with the statutory requirements.
Sep-15	4-Aug-2015	EID-PARRY (INDIA) LTD.	AGM	Mgmt	Ratify Deloitte Haskins & Sells LLP as statutory auditors for FY16	For	For	We support the resolution. Ratify Deloitte Haskins & Sells LLP are considered amongst the top statutory auditors in the country. Company still has 3 years to comply with Section 139 of the Companies Act 2013.
Sep-15	4-Aug-2015	EID-PARRY (INDIA) LTD.	AGM	Mgmt	Ratify remuneration of ₹ 1.01mn to Geeyes & Co., cost auditor	For	For	The remuneration of ₹ 1,010,000 proposed to be paid to the cost auditor in FY16 is reasonable compared to the size and scale of operations. We are fine with this.
Sep-15	4-Aug-2015	EID-PARRY (INDIA) LTD.	AGM	Mgmt	Approve private placement of non- convertible debentures (NCD) of upto ₹ 2.5 bn		For	Regular course of business. We are fine with private placement of non-convertible debentures (NCD) of upto ₹ 2.5 bn.
Sep-15	6-Aug-2015	ARVIND LTD.	AGM	Mgmt	Adoption of financial statements for the year ended 31 March 2015	For	For	Approved as part of routine business activities.
Sep-15	6-Aug-2015	ARVIND LTD.	AGM	Mgmt	Declare dividend of ₹ 2.6 per share (FV ₹ 10)	For	For	The dividend per share has increased to ₹ 2.6 in FY15 from ₹ 2.4 in FY14 with improvement in profits. Consequently, the dividend payout ratio increased to ~21% from ~20% (standalone basis).
Sep-15	6-Aug-2015	ARVIND LTD.	AGM	Mgmt	Reappoint Punit Lalbhai as Director	For	For	Punit Lalbhai is the Executive Director of the company. His reappointment is in-line with all the statutory requirements.
Sep-15	6-Aug-2015	ARVIND LTD.	AGM	Mgmt	Ratify Sorab S. Engineers & Co. as auditors for FY16	For	For	We approve the appointment of Sorab S Engineers & Co as auditors for FY16.
Sep-15	6-Aug-2015	ARVIND LTD.	AGM	Mgmt	Appoint Samir Mehta as Independent director for period of five years	For	For	Samir Mehta is the Vice Chairman of Torrent Group. His appointment is in-line with all statutory requirements and we approve the same.
Sep-15	6-Aug-2015	ARVIND LTD.	AGM	Mgmt	Appoint Nilesh Shah as Independent director for period of five years	For	For	Nilesh Shah is the Managing Director of Kotak Mahindra Asset Mgmt. His appointment is in-line with all statutory requirements and we approve the same.
Sep-15	6-Aug-2015	ARVIND LTD.	AGM	Mgmt	Ratify payment of remuneration to cost auditors, Kiran J. Mehta & Co for FY16	For	For	Remuneration of ₹ 0.4 mn to be paid to the cost auditor in FY16 is reasonable compared to the size and scale of operations and we approve the same.
Sep-15	6-Aug-2015	ARVIND LTD.	AGM	Mgmt	Approve payment of commission to non-executive directors upto 1% of net profits commencing 1 April 2015 for a period of five years		For	Arvind Ltd. has been paying commission of about 1% to non- executive directors in the past three years, which aggregates to ₹ 107.3 mn. We approve the same.
Sep-15	6-Aug-2015	ARVIND LTD.	AGM	Mgmt	Adopt new Articles of Association (AoA)	For	For	With the coming into force of the Companies Act, 2013, several regulations of the existing AoA of the Company require alteration or deletion. We approve the same.
Sep-15	6-Aug-2015	MANAPPURAM FINANCE LTD.	AGM	Mgmt	Adoption of financial statements for the year ended 31 March 2015	For	For	Adoption of financial statements is approved as part of routine business activity.
Sep-15	6-Aug-2015	MANAPPURAM FINANCE LTD.	AGM	Mgmt	Confirm first, second, third and fourth interim dividends of ₹ 0.45 each (in aggregate ₹ 1.8 per share) (face value: ₹ 2)		For	The dividend payout ratio is one of the highest in the financial sector at 66% for FY15 and hence we are comfortable with the resolution.
Sep-15	6-Aug-2015	MANAPPURAM FINANCE LTD.	AGM	Mgmt	Reappoint B.N. Raveendra Babu as Director	For	For	B. N. Raveendra Babu is an Executive Director on the board for the last 23 years. His re-appointment is in-line with all the statutory requirements.

				1		_	I	
Quarter	Meeting Date	Company Name	Type of meetings (AGM/ EGM)	Proposal by Mgmt or Shareholder	Proposal's description	Investee company's Mgmt Recommendation		Reason supporting the vote decision
Sep-15	6-Aug-2015	MANAPPURAM FINANCE LTD.	AGM	Mgmt	Ratify appointment of S R Batliboi & Associates LLP as auditors	For	For	The company proposes to reappoint S R Batliboi & Associates as statutory auditors. S R Batliboi & Associates have been auditing the company's accounts since 2007-08. The auditor's re-appointment is in-line with statutory requirements.
Sep-15	6-Aug-2015	MANAPPURAM FINANCE LTD.	AGM	Mgmt	Appoint Dr. Amla Samanta as Independent Director for a period of five years from 06 August 2015	For	For	Dr. Amla Samanta was lecturer in Saifee Hospital for MD students. She is currently the MD of Samanta Organics Pvt. Ltd. and Synermed Biologicals Pvt. Ltd. Her appointment is in-line with all the statutory requirements.
Sep-15	6-Aug-2015	MANAPPURAM FINANCE LTD.	AGM	Mgmt	Approve raising of funds through private placement of secured redeemable NCDs upto ₹ 3.0 bn	For	For	The issuance of debt securities on private placement basis will be within the overall borrowing limit of ₹ 200 bn.
Sep-15	6-Aug-2015	MANAPPURAM FINANCE LTD.	AGM	_	Approve payment of commission to non-executive directors upto 1% of net profits		For	Approved as the absolute amount is still not very high. We recommend putting a cap on the amount paid as the profits of the company grow over time.
Sep-15	6-Aug-2015	MANAPPURAM FINANCE LTD.	AGM	Mgmt	Ratify payment of commission to non- executive directors for FY14 and FY15	For	For	Approved as the absolute amount is still not very high. We recommend putting a cap on the amount paid as the profits of the company grow over time.
Sep-15	6-Aug-2015	DISA INDIA LTD.	AGM	Mgmt	Adoption of financial statements for the year ended 31 March 2015	For	For	Approved as it is in the ordinary course of business.
Sep-15	6-Aug-2015	DISA INDIA LTD.	AGM	Mgmt	Reappointment of Robert Joyce Jr as Director		For	Robert Joyce Jr is the President & CEO of Norican Group since 2008 and the Wheelabrator Group since 2003. He represents the promoter company. His re-appointment is in-line with all the statutory requirements.
Sep-15	6-Aug-2015	DISA INDIA LTD.	AGM	Mgmt	To declare final dividend of ₹ 2.5 per share (face value ₹ 10.0)	For	For	The company has proposed a dividend of ₹ 2.5 per equity share of face value ₹ 10.0 for the year ended 31 March 2015. The total dividend proposed to be paid (including dividend tax) has increased from ₹ 4.4 mn in FY14 to ₹ 4.6 mn in FY15. The company's dividend payout ratio is 2.6%.
Sep-15	6-Aug-2015	DISA INDIA LTD.	AGM	Mgmt	Reappointment of Deloitte Haskins & Sells as statutory auditors for a period of three years	For	For	The tenure of the statutory auditors is less than 10 years, which is in-line with the provisions of the Companies Act, 2013.
Sep-15	6-Aug-2015	DISA INDIA LTD.	AGM	Mgmt	Ratify remuneration of ₹ 0.13 mn to cost auditors	For	For	The board has approved the appointment and remuneration to Rao, Murthy & Associates as cost auditor for FY16. The remuneration proposed is ₹ 0.13 mn (plus applicable service tax and reimbursement of out-of-pocket expenses). We approve the same as it seems fair.
Sep-15	6-Aug-2015	DISA INDIA LTD.	AGM		Reappointment of Ms. Deepa Hingorani as an Independent Director for a period of five years		For	We approve the re-appointment as it is in-line with all the statutory requirements.
Sep-15	6-Aug-2015	DISA INDIA LTD.	AGM		Reappointment of Sanjay Arte as an Independent Director for a period of five years		For	We approve the re-appointment as it is in-line with all the statutory requirements.
Sep-15	6-Aug-2015	DISA INDIA LTD.	AGM	Mgmt	Appointment of Shyamal Sinha as an Independent Director for a period of five years	For	For	Shyamal Kumar Sinha was earlier the Deputy Managing Director and CEO of Timken India Limited. His appointment is in-line with all the statutory requirements.
Sep-15	6-Aug-2015	TRIVENI TURBINE LTD.	AGM	Mgmt	a. Adoption of financial statements for the year ended 31 March 2015; b. Adoption of consolidated financial statements for the year ended 31 March 2015		For	Approved as part of regular business activities.
Sep-15	6-Aug-2015	TRIVENI TURBINE LTD.	AGM	Mgmt		For	For	The total outgo on account of dividend in FY15 is ₹ 334.8 mn. The dividend payout for FY15 is 36.8% (36.2% in FY14).
Sep-15	6-Aug-2015	TRIVENI TURBINE LTD.	AGM	Mgmt	To reappoint Dhruv M. Sawhney as Director	For	For	Dhruv M Sawhney is the Chairman and Managing Director of the Company. His re-appointment is in-line with all statutory requirements.
Sep-15	6-Aug-2015	TRIVENI TURBINE LTD.	AGM	Mgmt	To ratify the appointment of JC Bhalla & Co as statutory auditors	For	For	This is in-line with all statutory requirements.
Sep-15	6-Aug-2015	TRIVENI TURBINE LTD.	AGM	Mgmt	To ratify the remuneration of ₹ 80,000 payable to JH & Associates, Cost Auditors	For	For	As per Section 148 of Companies Act 2013, the remuneration of ₹80,000 payable to JH & Associates for FY16 has to be ratified by shareholders of the company. Accordingly, consent of shareholders is sought through an ordinary resolution in order to ensure compliance with the said section.
Sep-15	6-Aug-2015	TRIVENI TURBINE LTD.	AGM	Mgmt	To increase the FII investment limit from 24% to 49%.	For	For	Presently FII's hold ~19.3% of paid up capital which is close to the existing limit of 24%. To make more space for FIIs to invest in the equity of the Company, the Company proposes to increase the FII shareholding in the Company from 24% to 49% of the paid-up equity share capital of the Company. This is an enabling provision, which will enable FIIs to further invest in the company.
Sep-15	6-Aug-2015	TRIVENI TURBINE LTD.	AGM	Mgmt	To pay upto 1% of net profit as commission to non-executive directors	For	For	We are fine with proposed commission to non executive.



				1				
Quarter	Meeting Date	Company Name	Type of meetings (AGM/ EGM)	Proposal by Mgmt or Shareholder	Proposal's description	Investee company's Mgmt Recommendation	Vote (For/ Against/ Abstain)	Reason supporting the vote decision
Sep-15	6-Aug-2015	TRIVENI TURBINE LTD.	AGM	Mgmt	To enter into related party transactions with Triveni Engineering and Industries Ltd. and GE Triveni LTD.	For	For	The proposed limit is significantly higher than the FY15 transactions. However, significant proportion (95%) of these comprises sales and rendering of services to GE Triveni. The proposed transactions are operational.
Sep-15	6-Aug-2015	CUMMINS INDIA LTD.	AGM	Mgmt	Adoption of financial statements for the year ended 31 March 2015	For	For	Approved as part of regular business activities.
Sep-15	6-Aug-2015	CUMMINS INDIA LTD.	AGM	Mgmt	Ratify interim dividend of ₹ 5 & declare final dividend of ₹ 9.0 per share (FV ₹ 2)	For	For	In addition to interim dividend of ₹ 5.0 per share paid in FY15, Cummins India Ltd. Proposes to pay final dividend of ₹ 9.0 per share (FV ₹ 2.0). The total dividend for the year is ₹ 14.0 per share & the payout ratio is 59.0%. This seems fair.
Sep-15	6-Aug-2015	CUMMINS INDIA LTD.	AGM	Mgmt	Reappoint Casimiro Antonio Vieira Leitao as Director	For	For	Casimiro Antonio Vieira Leitao represents the promoter company and is a non-executive director of Cummins India.
Sep-15	6-Aug-2015	CUMMINS INDIA LTD.	AGM	Mgmt	Reappoint Edward Phillip Pence as Director	For	For	Edward Phillip Pence represents the promoter company and is a non-executive director of the company, with J. M Barrowman being the alternate director to him.
Sep-15	6-Aug-2015	CUMMINS INDIA LTD.	AGM	Mgmt	Reappoint Price Waterhouse & Co as auditors for FY16	For	For	This is in-line with statutory requirements.
Sep-15	6-Aug-2015	CUMMINS INDIA LTD.	AGM		P. P	For	For	Suzanne Wells represents the promoter company and is a non-executive director of the company.
Sep-15	6-Aug-2015	CUMMINS INDIA LTD.	AGM		Ratify payment of remuneration to cost auditors, Ajay Joshi and Associates for FY16		For	Remuneration of ₹ 0.9 mn to be paid to the cost auditor in FY16 is reasonable compared to the size and scale of operations.
Sep-15	6-Aug-2015	CUMMINS INDIA LTD.	AGM	Mgmt	Approve related party transaction being entered into with Cummins Limited, UK for FY16	For	For	Cummins India proposes to sell internal combustion engines, their parts and accessories amounting to ₹ 12.5 bn to Cummins LTD., UK. The proposed transaction is ~27% of FY15 total income and 43% of FY15 networth of the company. We note that the company has sold goods (including engines and related accessories) of around ₹ 6.9 bn and ₹ 6.1 bn to Cummins LTD., UK in FY15 and FY14 respectively. As the transaction is over 20% of networth of the company, the company needs to take shareholders' approval in order to ensure compliance with Clause 49 of Listing Agreement. The transactions are in the ordinary course of business and will be at arm's length.
Sep-15	6-Aug-2015	CUMMINS INDIA LTD.	AGM	Mgmt	Approve related party transaction being entered into with Tata Cummins Pvt. Ltd. for FY16	For	For	Cummins India proposes to purchase of B and L series internal combustion engines, parts and accessories amounting to ₹ 10.1 bn from Tata Cummins Private Ltd. on arm's length basis. The proposed transaction is ~23% of revenue from operations (FY15) and 35% of networth of the company (FY15). We note that the company had purchases from TCPL of around ₹ 4.1 bn and ₹ 3.3 bn in FY15 and FY14 respectively. As the transaction is over 20% of networth of the company, the company needs to take shareholders' approval in order to ensure compliance with Clause 49 of Listing Agreement. The transactions are in the ordinary course of business and will be at arm's length.
Sep-15	7-Aug-2015	GATEWAY DISTRIPARKS LTD.	AGM	Mgmt	Adoption of financial statements for the year ended 31 March 2015	For	For	Adoption of accounts is a part of regular business operations and we are comfortable with this resolution.
Sep-15	7-Aug-2015	GATEWAY DISTRIPARKS LTD.	AGM	Mgmt	To confirm two interim dividends aggregating to ₹ 7.0 per share (FV ₹ 10)	For	For	The dividend payout ratio 111.6% for FY15 is fair taking into account cash flow requirements for the company for the coming year.
Sep-15	7-Aug-2015	GATEWAY DISTRIPARKS LTD.	AGM	Mgmt	To reappoint Price Waterhouse as statutory auditors for a period of two years		For	We support the resolution. Price Waterhouse are considered amongst the top statutory auditors in the country. Company still has 3 years to comply with Section 139 of the Companies Act 2013.
Sep-15	7-Aug-2015	GATEWAY DISTRIPARKS LTD.	AGM	Mgmt		For	For	Ishaan Gupta is the son of CMD Mr. Prem Kishan Gupta. We are fine with reappoint Ishaan Gupta as director. Ishaan Gupta has been involved in all the three verticals of Gateway Distriparks Ltd. Ever since he completed his education in 2010. This is a right move, will help him groom for future role in the company.
Sep-15	7-Aug-2015	Monsanto india Ltd.	AGM	Mgmt	Adoption of financial statements for the year ended 31 March 2015	For	For	Adoption of accounts is a part of regular business operations and we are comfortable with this resolution.
Sep-15	7-Aug-2015	MONSANTO INDIA LTD.	AGM		To declare final dividend of ₹ 18 per equity share		For	The total dividend for the year is ₹ 746.8 mn. The dividend payout is 70.3%. We are fine with the proposal.
Sep-15		Monsanto india ltd.	AGM	Mgmt	To reappoint Sekhar Natarajan as Director	For	For	Sekhar Natarajan is the Chairman of Monsanto India. His reappointment is in-line with all the statutory requirements.
Sep-15	7-Aug-2015	MONSANTO INDIA LTD.	AGM		To reappoint Deloitte Haskins & Sells as statutory auditors for a year		For	Monsanto India proposes to reappoint Deloitte Haskins & Sells as the statutory auditor: Deloitte Haskins & Sells have been Monsanto India's statutory auditors for the past 14 years. We are fine with the proposal.
Sep-15	7-Aug-2015	Monsanto India Ltd.	AGM	Mgmt	To appoint Ms. Shilpa Shrishar Divekar as the Managing Director for three years	For	For	Ms. Shilpa Shrishar Divekar was appointed as the Managing Director on 1 September 2014 for a three year term. Her proposed remuneration which includes a performance bonus/incentive (capped at ₹ 3. 7 mn per annum) is estimated at ₹ 14.9 mn. Her remuneration is in-line with her peers. We are fine with the proposal.

	T	I		1		_		
Quarter	Meeting Date	Company Name	Type of meetings (AGM/ EGM)	Proposal by Mgmt or Shareholder	Proposal's description	Investee company's Mgmt Recommendation	Vote (For/ Against/ Abstain)	Reason supporting the vote decision
Sep-15	7-Aug-2015	MONSANTO INDIA LTD.	AGM	Mgmt	To ratify the remuneration of ₹ 0.25 mn payable to ABK and Associates, Cost Auditors		For	As per Section 148 of Companies Act 2013, the remuneration of ₹ 250,000 payable to ABK and Associates for FY16 seems fine and we approve the proposal.
Sep-15	7-Aug-2015	MONSANTO INDIA LTD.	AGM	Mgmt	To enter into related party transactions with Monsanto Company, USA (ultimate holding company) and/or its subsidiaries/associates/joint venture	For	For	These transactions are at arm's length and critical for the operations of the Company. We are fine with the proposal.
Sep-15	7-Aug-2015	MONSANTO INDIA LTD.	AGM	Mgmt		For	For	The procurement of Radicle Emergence Test Imager equipment from Monsanto USA will reduce the turnaround time for the vigor testing of corn seeds from 11 days to 7 days. The proposed transaction is at arm's length and critical for the operations of the Company. We are fine with the proposal.
Sep-15	7-Aug-2015	TECHNO ELECTRIC AND ENGINEERING CO LTD.	AGM	Mgmt	Adoption of financial statements for the year ended 31 March 2015	For	For	Approved as part of regular business activities.
Sep-15	7-Aug-2015	TECHNO ELECTRIC AND ENGINEERING CO LTD.	AGM	Mgmt	To confirm interim dividend of ₹ 2.50 per share and declare final dividend of ₹ 1.50 per share	For	For	The cash outgo on account of dividend and dividend distribution tax has increased by 30.8% to ₹ 230.5 mn from ₹ 176.2 mn in the previous year. The dividend payout ratio for FY15 is 27.2% (25.2% in FY14).
Sep-15	7-Aug-2015	TECHNO ELECTRIC AND ENGINEERING CO LTD.	AGM	Mgmt	To reappoint Ankit Saraiya as Director	For	For	We believe that Ankit Saraiya, 29, has gained enough experience working closely with his father (promoter) for last few years.
Sep-15	7-Aug-2015	TECHNO ELECTRIC AND ENGINEERING CO LTD.	AGM	Mgmt	To ratify SS Kothari & Co as statutory auditors	For	For	This is in-line with statutory requirements.
Sep-15	7-Aug-2015	TECHNO ELECTRIC AND	AGM	Mgmt	To appoint Ms. Avantika Gupta as	For	For	We are fine with proposed appointment.
Sep-15	7-Aug-2015	ENGINEERING CO LTD. TECHNO ELECTRIC AND ENGINEERING CO LTD.	AGM	Mgmt	Director To alter the Memorandum of Association of the Company	For	For	Techno Electric proposes to modify its Memorandum of Association. The revised Memorandum of Association is in-line with Table A of Schedule I of the Companies Act 2013.
Sep-15	7-Aug-2015	TECHNO ELECTRIC AND ENGINEERING CO LTD.	AGM	Mgmt	To alter the Articles of Association of the Company	For	For	With the coming into force of the Companies Act, 2013, several regulations of the existing AoA of the Company require alteration or deletion. Accordingly, the Company has proposed to replace the entire existing AoA by a set of new Articles.
Sep-15	7-Aug-2015	TECHNO ELECTRIC AND ENGINEERING CO LTD.	AGM	Mgmt	To ratify the remuneration of ₹ 10,000 payable to Saibal Sekhar Kundu, Cost Auditors	For	For	As per Section 148 of Companies Act 2013, the remuneration of ₹ 10,000 payable to Saibal Sekhar Kundu for FY16 has to be ratified by shareholders of the company. Accordingly, consent of shareholders is sought through an ordinary resolution in order to ensure compliance with the said section.
Sep-15	8-Aug-2015	VRL LOGISTICS LTD.	AGM	Mgmt	Adoption of financial statements for the year ended 31 March 2015	For	For	Approved as part of routine business activities.
Sep-15	8-Aug-2015	VRL LOGISTICS LTD.	AGM	Mgmt	(FV Rs: 10) paid as final dividend for FY15	For	For	Pertains to regular business activities. VRL Logistics Ltd. (VRL) was listed in April 2015. The company has paid an interim dividend of ₹ 4 per share (face value ₹ 10) to be treated as final dividend. This is unchanged from the two interim dividends (of ₹ 2.0 each) paid in FY14 despite a 60% growth in PAT in FY15. This will lead to a total outgo of ₹ 403.6 mn including dividend tax. The payout ratio is at 44.2%
Sep-15	8-Aug-2015	VRL LOGISTICS LTD.	AGM	Mgmt	3a. Reappoint Walker Chandiok & Co. LLP as joint statutory auditors for a period of five years subject to ratification each year		For	We are comfortable with the re-appointment of Walter Chandiok & Co. LLP as statutory auditors for a period of five years subject to ratification each year. Under Section 139 of the Companies Act 2013, an audit firm's (which includes firms within the same audit network) tenure may extend to a maximum of two consecutive terms of five years each (maximum 10 years), and companies have been given a three-year window to comply with this rule.
Sep-15	8-Aug-2015	VRL LOGISTICS LTD.	AGM	Mgmt	3b. Reappoint H K Veerbhaddrappa & Co. as joint statutory auditors for a period of two years subject to ratification each year		For	We are comfortable with re-appointment of H K Veerbhaddrappa & Co. as joint statutory auditors for a period of two years subject to ratification each year. Under Section 139 of the Companies Act 2013, an audit firm's (which includes firms within the same audit network) tenure may extend to a maximum of two consecutive terms of five years each (maximum 10 years), and companies have been given a three-year window to comply with this rule.
Sep-15	8-Aug-2015	VRL LOGISTICS LTD.	AGM	Mgmt	To appoint Ashok Shivayogappa Shettar as non-executive director in place of retiring director Darius Pandole who does not wish to seek reappointment.		For	Ashok Shivayogappa Shettar was former Member, Executive Council, Visvesvaraya Technological University, Belgaum and also Higher Education Council, Government of Karnataka. Presently he is member of the Indian Society for Technical Education. He has 29 years of teaching experience at Undergraduate and Post graduate levels. Presently he is the Vice Chancellor of KLE Technological University, His appointment is in-line with all the statutory requirements.
Sep-15	8-Aug-2015	VRL LOGISTICS LTD.	AGM	Mgmt	Ratify payment of remuneration of ₹ 50,000 to Sanjay Tikare & Co., as cost auditors for the Wind Power Division for FY16		For	This is to comply with Section 148 of the Companies Act 2013 and Rule 14 of Companies (Audit and Auditors) Rules 2014.
Sep-15	8-Aug-2015	VINATI ORGANICS LTD.	AGM	Mgmt	Adoption of financial statements for the year ended 31 March 2015	For	For	Adoption of accounts is a part of regular business operations and we are comfortable with this resolution.
Sep-15	8-Aug-2015	VINATI ORGANICS LTD.	AGM	Mgmt	To declare final dividend of ₹ 3.5 per share (face value ₹ 2)	For	For	The company's dividend payout ratio for FY15 is 18.8%. We are fine with the proposal.



		<u> </u>		1				
Quarter	Meeting Date	Company Name	Type of meetings (AGM/ EGM)	Proposal by Mgmt or Shareholder	Proposal's description	Investee company's Mgmt Recommendation	Vote (For/ Against/ Abstain)	Reason supporting the vote decision
Sep-15	8-Aug-2015	VINATI ORGANICS LTD.	AGM	Mgmt	Reappointment of Sunil Saraf as Director	For	For	Sunil Saraf, 49, is the Promoter Director of the Company. His reappointment is in-line with all the statutory requirements.
Sep-15	8-Aug-2015	VINATI ORGANICS LTD.	AGM	Mgmt	Reappointment of Mohit Mutreja as Director	For	Against	Mohit Mutreja attended 40% of the board meetings held in FY15, and 71% of the board meetings held over the past three years which we feel is not adequate and we vote against his reappointment.
Sep-15	8-Aug-2015	VINATI ORGANICS LTD.	AGM	Mgmt	Reappointment of Karnavat & Company as statutory auditors for one year	For	For	Vinati proposes to reappoint Karnavat & Company as statutory auditors: Karnavat & Company have been Vinati's statutory auditors for the past 18 years. We are fine with the proposal.
Sep-15	8-Aug-2015	VINATI ORGANICS LTD.	AGM	Mgmt	Reappointment of Mrs. Viral Saraf Mittal as Director, Corporate Strategy for a period of five years and fix her remuneration	For	For	We approve the re-appointment of Mrs Viral Saraf Mittal as Director, Corporate Strategy for a period of five years and approve the remuneration.
Sep-15	8-Aug-2015	MANGALORE REFINERY PETROCHEMICALS LTD.	AGM	Mgmt	Adoption of financial statements for the year ended 31 March 2015	For	For	Approved as part of routine business activities.
Sep-15	8-Aug-2015	MANGALORE REFINERY PETROCHEMICALS LTD.	AGM	Mgmt		For	For	Vishnu Agrawal is Director (Finance) of MRPL. His re-appointment is in-line with the statutory requirements.
Sep-15	8-Aug-2015	MANGALORE REFINERY PETROCHEMICALS LTD.	AGM	Mgmt	Authorize board to fix the remuneration of joint statutory auditors for FY16	For	For	The joint statutory auditors of the company are appointed by the Comptroller and Auditor General of India. The company proposes to authorize the board to fix the remuneration for such auditors for FY16. In FY15, the total remuneration paid to the joint statutory auditors was ₹ 4. 7 mn.
Sep-15	8-Aug-2015	MANGALORE REFINERY PETROCHEMICALS LTD.	AGM	Mgmt	Appoint M Venkatesh as director	For	For	M Venkatesh is Director (Refinery) of MRPL. His appointment is in- line with the statutory requirements.
Sep-15	8-Aug-2015	MANGALORE REFINERY PETROCHEMICALS LTD.	AGM	Mgmt	Appoint Nalin Kumar Srivastava as director	For	For	Nalin Kumar Srivastava is Deputy Secretary, Ministry of Petroleum & Natural Gas (MoP&NG). His appointment is in-line with the statutory requirements.
Sep-15	8-Aug-2015	MANGALORE REFINERY PETROCHEMICALS LTD.	AGM	Mgmt	Ratify remuneration paid to Bandyopadhyaya Bhaumik & Co as cost auditor for FY15	For	For	The remuneration of ₹ 164,980 paid to the cost auditor in FY15 is reasonable compared to the size and scale of operations.
Sep-15	8-Aug-2015	MANGALORE REFINERY PETROCHEMICALS LTD.	AGM	Mgmt	Appoint Ms. Perin Devi as director	For	For	Ms. Perin Devi is Director, Ministry of Petroleum & Natural Gas. Her appointment is in-line with the statutory requirements.
Sep-15	8-Aug-2015	MANGALORE REFINERY PETROCHEMICALS LTD.	AGM	Mgmt	Increase borrowing limit from ₹ 150 bn to ₹ 250 bn	For	For	As on 31 March 2015, the company had a standalone debt of ₹ 90 bn, as against a networth of ₹ 53 bn. Given the poor financial performance and deterioration in networth, the company's credit protection measures are weak. Raising debt upto the full extent of ₹ 250 bn will push the debt-equity ratio to over 4x. The company has a credit rating of ICRA AAA/Stable/ICRA A1+, which denotes highest degree of safety regarding timely servicing of financial obligations. Further, MRPL's risk profile is significantly strengthened by the operational/financial support that it receives from its parent company – Oil and Natural Gas Corporation (ONGC).
Sep-15	8-Aug-2015	MANGALORE REFINERY PETROCHEMICALS LTD.	AGM	Mgmt	Creation of charges/mortgages on assets of the company	For	For	The resolution enables the company to provide security for its borrowings. Secured loans typically have easier repayment terms, less restrictive covenants, and lower interest rates.
Sep-15	J	ABB INDIA LIMITED	Postal Ballot		Approve private placement of non- convertible debenture (NCD) of upto ₹ 6 bn		For	As on 31 December 2014, ABB had a standalone debt of ₹ 3.7 bn and a stable leverage profile with a debt/equity of 0.1x and debt/ BBITDA of 0.7x. It has an outstanding rating of CRISIL AAA/Stable/ CRISIL A1+, which denotes highest degree of safety regarding timely servicing of financial obligations. The company now wants to issue NCDs of upto ₹ 6 bn for capex, working capital and for general corporate purposes. Based on its paid-up capital and free reserves, the company has a default borrowing limit of ₹ 27.4 bn. The proposed NCD issue will be within this limit. We recommend voting FOR the resolution.
Sep-15	10-Aug-2015		AGM		 (a) Adoption of financial statements for the year ended 31 March 2015. (b) Adoption of consolidated financial statements of the company for the year ended 31 March 2015 		For	Approved as part of routine business activities.
Sep-15	10-Aug-2015	WPIL LTD.	AGM	Mgmt	Appoint Mrs. Ritu Agarwal as Director of the company	For	For	Approved as part of routine business activities.
Sep-15	10-Aug-2015		AGM		Declaration of dividend of ₹ 2 per share (FV ₹ 10) for FY15		For	Aggregate dividend outflow for FY15 is ₹ 20.3 mn, ~28% higher than ₹ 15.9 mn in the previous year. The dividend payout ratio increased from ~9% to 12% in the last three years.
Sep-15	10-Aug-2015		AGM		Reappoint VN Agarwal as Director	For	For	VN Agarwal is the Promoter Chairman (Non-Executive) of the company. His re-appointment is in-line with all the statutory requirements.
Sep-15	10-Aug-2015		AGM	Mgmt	Reappoint V Singhi & Associates as statutory auditors for FY16	For	For	This is in-line with all the statutory requirements.
Sep-15	10-Aug-2015		AGM	Mgmt	Alteration to Articles of Association (General)		For	With the coming into force of the Companies Act, 2013, several regulations of the existing AoA of the company require alteration or deletion. Accordingly, the Company has proposed to replace the entire existing AoA by a set of new Articles.
Sep-15	10-Aug-2015	FINOLEX CABLES LTD.	AGM	Ivigmt	Adoption of financial statements for the year ended 31 March 2015	ror	For	Adoption of accounts is a part of regular business operations and we are comfortable with this resolution.

	Т		Τ .	1		_		
Quarter	Meeting Date	Company Name	Type of meetings (AGM/ EGM)	Proposal by Mgmt or Shareholder	Proposal's description	Investee company's Mgmt Recommendation		Reason supporting the vote dectsion
Sep-15	10-Aug-2015	FINOLEX CABLES LTD.	AGM	Mgmt	To declare dividend of ₹ 1.80 per equity share of ₹ 2.0 each	For	For	Finolex Cables proposes to pay final dividend of ₹ 1.80 per equity share of ₹ 2.0 each. The total dividend proposed to be paid (including dividend tax) is ₹ 331.3 mn. The dividend payout is 16. 7% (13.8% in FY14). We approve the same.
Sep-15	10-Aug-2015	FINOLEX CABLES LTD.	AGM	Mgmt	To reappoint Mahesh Viswanathan as Director	For	For	Mahesh Viswanathan is the Chief Financial Officer (CFO) of the Company. His re-appointment is in-line with all statutory requirements and we approve the same.
Sep-15	10-Aug-2015	FINOLEX CABLES LTD.	AGM	Mgmt	To reappoint BK Khare & Co as statutory auditors for one year	For	For	We approve the re-appointment of BK Khare & Co as statutory auditors for FY16.
Sep-15	10-Aug-2015	FINOLEX CABLES LTD.	AGM	Mgmt	To appoint Ms Namita Vikas Thapar as Director	For	For	Ms Namita Vikas Thapar is the CFO of Emcure Pharmaceuticals. Her appointment is in-line with all statutory requirements and we approve the same.
Sep-15	10-Aug-2015	FINOLEX CABLES LTD.	AGM	Mgmt	To ratify the remuneration of ₹ 0.45 mn payable to Joshi Apte & Associates, Cost Auditors	For	For	We approve the remuneration of ₹ 0.45 mn payable to Joshi Apte & Associates as Cost Auditors.
Sep-15	10-Aug-2015	FINOLEX CABLES LTD.	AGM	Mgmt	Issuance of non-convertible debentures upto ₹ 1.5 bn on Private Placement Basis	For	For	The Company's debt programmes are rated CRISIL AA+/Stable/CRISIL A1+, which denotes high degree of safety with regard to timely servicing of financial obligations. The proposed issuance will be within the company's overall borrowing limit of ₹ 10 bn. We approve the same.
Sep-15	10-Aug-2015	FINOLEX CABLES LTD.	AGM	Mgmt	To purchase optical fibre from Corning Finolex Optical Fibre Private Limited	For	For	The Company proposes to purchase optical fibre upto ₹ 400 mn (or 1 mn KM fibre quantity whichever higher) from Corning Finolex Optical Fibre Private Limited (CFOFPL). The proposed limit is 1.6% of Finolex Cables' total income and 4% of networth. The proposed transactions are at arm's length and critical for the operations of the Company and we approve the same.
Sep-15	11-Aug-2015	ADANI PORTS AND SPECIAL ECONOMIC ZONE LTD.	AGM	Mgmt	Adoption of financial statements for the year ended 31 March 2015	For	For	Adoption of accounts is a part of regular business operations and we are comfortable with this resolution.
Sep-15	11-Aug-2015	ADANI PORTS AND SPECIAL ECONOMIC ZONE LTD.	AGM	Mgmt	To declare dividend on Equity Shares	For	For	The dividend is fair taking into account FY15 cash flows and FY16 capex requirements.
Sep-15	11-Aug-2015	ADANI PORTS AND SPECIAL ECONOMIC ZONE LTD.	AGM	Mgmt	To declare dividend on Preference Shares	For	For	Dividend on preference shares is a regular activity.
Sep-15	11-Aug-2015	ADANI PORTS AND SPECIAL ECONOMIC ZONE LTD.	AGM	Mgmt	To reappoint A. K. Rakesh as Director	For	For	A K Rakesh is Vice Chairman & CEO of Gujarat Maritime Board. We are fine with his reappointment.
Sep-15	11-Aug-2015	Adani Ports and Special Economic Zone Ltd.	AGM	Mgmt	To appoint SRBC & Co LLP as statutory auditors for two years till AGM of FY17	For	For	The appointment of SRBC & Co LLP is in-line with the requirements of section 139 of the Companies Act 2013. The company has time to comply with the provisions.
Sep-15	11-Aug-2015	ADANI PORTS AND SPECIAL ECONOMIC ZONE LTD.	AGM	Mgmt	To appoint Radhika Haribhakti as Independent Director for five years till 31 March 2020	For	For	Her appointment is in-line with all the statutory requirements. We are fine with the same.
Sep-15	11-Aug-2015	ADANI PORTS AND SPECIAL ECONOMIC ZONE LTD.	AGM	Mgmt	To issue securities for an amount not exceeding ₹ 100 bn	For	For	This is an enabling resolution, we are fine with the same.
Sep-15	11-Aug-2015	ADANI PORTS AND SPECIAL ECONOMIC ZONE LTD.	AGM	Mgmt	To issue NCDs or any other debt securities within the overall borrowing limits of the Company	For	For	The securities issued will be within the overall borrowing limits of the company. We are fine with the same.
Sep-15	11-Aug-2015	ADANI PORTS AND SPECIAL ECONOMIC ZONE LTD.	AGM	Mgmt	To invest in body corporate upto ₹ 100 bn in excess of threshold calculated Under Section 186 of the Companies Act 2013	For	For	This is required to invest in its subsidiaries and growth capital / short term funding. We are fine with the same.
Sep-15	11-Aug-2015	ADANI PORTS AND SPECIAL ECONOMIC ZONE LTD.	AGM	Mgmt	To increase borrowing limits to ₹ 350 bn	For	For	We are fine with the same. The company is into a growth face.
Sep-15	11-Aug-2015	ADANI PORTS AND SPECIAL ECONOMIC ZONE LTD.	AGM	Mgmt	To ratify related party transactions with Adani Power, Adani Enterprises and Adani Kandla Bulk Terminal Pvt. Ltd. during FY15	For	For	The ratification is on account of the revision in Clause 49 of the listing agreement. We are fine with the same.
Sep-15	11-Aug-2015	ADANI PORTS AND SPECIAL ECONOMIC ZONE LTD.	AGM	Mgmt	To approve increase in FII / FPI investment limits upto 40% of the paid-up equity share capital of the Company	For	For	Presently FIIs / FPIs hold ~24.9 % of paid up capital. To make room for further FII investment in the Company, Adani Ports proposes to increase the FII investment in the Company from 24% to 40% of the paid-up equity share capital of the Company. This is an enabling provision. It will accommodate the post-merger holdings of FII/FPI investors and enable them to further invest in the company.
Sep-15	J	ADANI PORTS AND SPECIAL ECONOMIC ZONE LTD.	AGM		Approve payment of commission to non-executive directors upto 1% of net profits, for a period of five years commencing 1 April 2015		For	In-line with those paid by similar sized companies. We fine with the same.
Sep-15	11-Aug-2015	ASTRAL POLY TECHNIK LTD.	AGM		a) Adoption of standalone financial statements for the year ended 31 March 2015 b) Adoption of consolidated financial statements for the year ended 31 March 2015		For	Adoption of accounts is a part of regular business operations and we are comfortable with this resolution.
Sep-15	11-Aug-2015	ASTRAL POLY TECHNIK LTD.	AGM	Mgmt	Ratify interim dividend of ₹ 0.15 per share (FV Re. 1.0)	For	For	The company paid ₹ 0.15 per share as interim dividend for FY15. We approve the same.



	T			1				
Quarter	Meeting Date	Company Name	Type of meetings (AGM/ EGM)	Proposal by Mgmt or Shareholder	Proposal's description	Investee company's Mgmt Recommendation	Vote (For/ Against/ Abstain)	Reason supporting the vote decision
Sep-15	11-Aug-2015	ASTRAL POLY TECHNIK LTD.	AGM	Mgmt	Declare final dividend of ₹ 0.225 per share (FV Re. 1.0)	For	For	In addition to interim dividend of ₹ 0.15 per share paid in FY15, the company proposes to pay final dividend of ₹ 0.225 per share (FV Re. 1.0). The total dividend for the year is ₹ 0.4 per share and the pay-out ratio is ~8% (standalone basis). We approve the same.
Sep-15	11-Aug-2015	ASTRAL POLY TECHNIK LTD.	AGM	Mgmt	Reappoint Jagruti S. Engineer as Director	For	For	Jagruti S Engineer has been associated with Astral since its inception. Her appointment is in-line with all statutory requirements.
Sep-15	11-Aug-2015	ASTRAL POLY TECHNIK LTD.	AGM	Mgmt	Ratify Deloitte Haskins & Sells as statutory auditors of the company	For	For	Deloitte Haskins & Sells has been auditing the company's accounts for at least the past 8 years. Prior to Deloitte, N Gamadia & Co. Were the company's auditors. We ratify the re-appointment of Deloitte Haskins & Sells as statutory auditors for FY16.
Sep-15	11-Aug-2015	ASTRAL POLY TECHNIK LTD.	AGM	Mgmt	Appoint Anil Kumar Jani as Director	For	For	Anil Kumar Jani is Director of Advanced Adhesives LTD., a subsidiary of the company. He retired as Deputy Director of Industrial Safety and Health. His appointment is in-line with all statutory requirements and we approve the same.
Sep-15	11-Aug-2015	ASTRAL POLY TECHNIK LTD.	AGM	Mgmt	Appoint Narasinh Krishna Balgi as Independent Director for period of five years	For	For	Narasinh Krishna Balgi has over 44 years of experience in Plastic Industry. He is a Director of Ferromatik Milacron India Pvt. Ltd. And several associations including Plastics Machinery Manufacturers Association of India and Indian Machine Tool Manufacturers Association. His appointment is in-line with all statutory
Sep-15	11-Aug-2015	ASTRAL POLY TECHNIK LTD.	AGM	Mgmt	Reappoint Sandeep P. Engineer as Managing Director for a period of three years with effect from 1 February 2015 and fix his remuneration	For	For	requirements and we approve the same. Sandeep P Engineer has been associated with the company from its inception and has been Managing Director since 2006. He is a member of executive committee of Indian Plumbing Association and Chairman of Gujarat Chapter of the Association. He is also a member of the World Plumbing Council. His proposed remuneration of upto ₹ 27.8 mn is commensurate with the performance of the company and peers and we approve the same.
Sep-15	11-Aug-2015	ASTRAL POLY TECHNIK LTD.	AGM	Mgmt	Approve raising of funds through private placement of secured/unsecured redeemable NCDs upto ₹ 1.0 bn		For	The issuance of NCDs on private placement basis will be within the overall borrowing limit of ₹ 2.5 bn approved by shareholders via Postal Ballot dated 24 January 2015. The company's bank loans are rated CRISIL A+/Positive / CRISIL A1+: these ratings denote high degree of safety regarding timely servicing of financial obligations. Such instruments carry very low credit risk. We approve the same.
Sep-15	11-Aug-2015	ASTRAL POLY TECHNIK LTD.	AGM	Mgmt	Adopt new Articles of Association (AoA)	For	For	With the coming into force of the Companies Act, 2013, several regulations of the existing AoA of the Company require alteration or deletion. Accordingly, the Company has proposed to replace the entire existing AoA by a set of new Articles. We approve the same.
Sep-15	11-Aug-2015	ASTRAL POLY TECHNIK LTD.	AGM	Mgmt	Ratify payment of ₹ 125,000 to cost auditors, V.H. Savaliya & Associates for FY16		For	Remuneration of \P 125,000 to be paid to the cost auditor in FY16 is reasonable compared to the size and scale of operations and we approve the same.
Sep-15	12-Aug-2015	CADILA HEALTHCARE LTD.	AGM	Mgmt	Adoption of financial statements for the year ended 31 March 2015	For	For	Adoption of accounts is a part of regular business operations and we are comfortable with this resolution.
Sep-15	12-Aug-2015	CADILA HEALTHCARE LTD.	AGM	Mgmt	Declare dividend of ₹ 12.0 per equity share (face value ₹ 5.0 each)	For	For	Dividend payout ratio is 22.9% and we approve the same.
Sep-15	12-Aug-2015	CADILA HEALTHCARE LTD.	AGM	Mgmt	Reappoint Pankaj Patel as a Director	For	For	Pankaj Patel is the Chairman and Managing Director of Cadila Healthcare Limited (CHL). His re-appointment is in-line with all the statutory requirements and we approve the same.
Sep-15	12-Aug-2015	CADILA HEALTHCARE LTD.	AGM	Mgmt	Reappoint Mukesh M. Shah & Co. as statutory auditors for FY16	For	For	We approve the re-appointment of Mukesh M Shah & Co as statutory auditors for FY16.
Sep-15		CADILA HEALTHCARE LTD.	AGM	Mgmt	Ratify the remuneration to Dalwadi & Associates, Cost Accountants, for FY16	For	For	The remuneration payable to Dalwadi & Associates as Cost Auditors for FY16 is ₹ 1.1 mn (plus service tax and out-of-pocket expenses) which is commensurate to the size of the company. We approve the same.
Sep-15	12-Aug-2015	CEAT LTD.	AGM	Mgmt	Adoption of standalone and consolidated financial statements for the year ended 31 March 2015	For	For	Adoption of accounts is a part of regular business operations and we are comfortable with this resolution.
Sep-15	12-Aug-2015	CEAT LTD.	AGM	Mgmt	Declare dividend of ₹ 10 per share (FV ₹ 10)	For	For	The dividend payout ratio is 15.2% and we approve the same.
Sep-15	12-Aug-2015	CEAT LTD.	AGM	Mgmt		For	For	Hari L Mundra is the former CFO of the RPG group. His reappointment is in-line with the statutory requirements.
Sep-15	12-Aug-2015		AGM	Mgmt	Ratify S R B C & Co LLP as statutory auditors for FY16	For	For	S R B C & Co LLP, along with other member firms of the E&Y audit network, have been auditing the company's accounts since FY13. The tenure of the statutory auditor is less than 10 years, which is in-line with the provisions of the Companies Act, 2013 and the amended Clause 49 of Listing Agreement. We approve the same.
Sep-15	12-Aug-2015		AGM		Appoint Ranjit Pandit as an Independent Director for five years		For	Ranjit Pandit is the former Chairman and MD of McKinsey India. His appointment is in-line with the statutory requirements.
Sep-15	12-Aug-2015	CEAT LTD.	AGM	Mgmt	Ratify and fix remuneration for N.I. Mehta & Co as cost auditor	For	For	The remuneration of ₹ 220,000 proposed to be paid to the cost auditor in FY16 is reasonable compared to the size and scale of operations. We approve the resolution.
Sep-15	12-Aug-2015	CEAT LTD.	AGM	Mgmt	Amend Articles of Association of the company to align with Companies Act 2013	For	For	With the coming into force of the Companies Act, 2013, several provisions of the existing Articles of Association (AoA) of the company require alteration or deletion. Accordingly, the company has proposed to replace the entire existing AoA. We approve the resolution.

			□ ≥					
Quarter	Meeting Date	Company Name	Type of meetings (AGM/ EGM)	Proposal by Mgmt or Shareholder	Proposal's description	Investee company's Mgmt Recommendation		Reason supporting the vote decision
Sep-15	J	TATA STEEL LTD.	AGM	Mgmt	1a. Adoption of standalone financial statements for the year ended 31 March 2015. 1b.Adoption of consolidated financial statements for the year ended 31 March 2015		For	Adoption of accounts is a part of regular business operations and we are comfortable with this resolution.
Sep-15		TATA STEEL LTD.	AGM	Mgmt	To declare dividend of ₹ 8.0 per share (FV ₹ 10.0)	For	For	The dividend payout for FY15 is fair taking into account years profit and cash flow requirements for the company for the coming year.
Sep-15	12-Aug-2015	TATA STEEL LTD.	AGM	Mgmt	To reappoint Dr. Karl-Ulrich Koehler as director	For	For	Dr. Karl-Ulrich Koehler is the CEO and MD of Tata Steel UK. His reappointment is in-line with all the statutory requirements.
Sep-15		TATA STEEL LTD.	AGM	Mgmt	To reappoint DK Mehrotra as director	For	For	DK Mehrotra is the nominee of Life Insurance Corporation of India. His re-appointment is in-line with all the statutory requirements.
Sep-15		TATA STEEL LTD.	AGM	Mgmt	To ratify Deloitte Haskins & Sells LLP as statutory auditors for FY16	For	For	The appointment of Deloitte Haskins & Sells LLP as statutory auditors for FY16 is in-line with the requirements of Section 139 of the Companies Act 2013.
Sep-15	J	TATA STEEL LTD.	AGM	Mgmt	To reappoint Andrew Robb as an Independent Director for a term commencing with effect from 12 November 2014 to 2 September 2017		For	Andrew Robb is the Chairman of Tata Steel Europe. His reappointment is in-line with all the statutory requirements.
Sep-15	12-Aug-2015	TATA STEEL LTD.	AGM	Mgmt	To revise the terms of remuneration of TV Narendran, Managing Director of the Company	For	For	Remuneration is comparable to peers and is commensurate with the size of the company. We are fine with the same.
Sep-15	12-Aug-2015	TATA STEEL LTD.	AGM	Mgmt	To revise the terms of remuneration of Koushik Chatterjee, Group Executive Director (Finance & Corporate) of the Company	For	For	Remuneration is comparable to peers and is commensurate with the size of the company. We are fine with the same.
Sep-15	12-Aug-2015	TATA STEEL LTD.	AGM	Mgmt		For	For	The payment of commission up to 1% of the net profits per annum to non-executive directors of the company is fine.
Sep-15		TATA STEEL LTD.	AGM	Mgmt	To ratify the remuneration payable to Shome & Banerjee, Cost Auditors for the financial year ending 31 March 2016		For	Payment to Shome & Banerjee, Cost Auditors for FY16 aggregates ₹ 1.2 mn (excluding service tax and reimbursement of out-of-pocket expenses) which is commensurate to the size of the company.
Sep-15	J	Tata Steel Ltd.	AGM	Mgmt	To issue securities including debt, on private placement basis, up to ₹ 100.0 bn		For	This is an enabling resolution to issue convertible/non-convertible securities. The private placement will be within the overall borrowing limit (₹ 700.0 bn) of the company. We are fine with enabling resolution.
Sep-15	Š	CROMPTON GREAVES LTD. TATA MOTORS Ltd.	AGM	Mgmt	Demerger of Consumer Product business of Crompton Greaves Limited ('CGL') into Crompton Greaves Consumer Electricals Limited ('CGCEL')		For	Crompton Greaves Ltd. seeks shareholders' approval for demerger of its Consumer Products segment to its subsidiary Crompton Greaves Consumer Electricals Limited. One share of Crompton Greaves Consumer Electricals Limited will be issued for every one share of Crompton Greaves Ltd. The initial shareholding of the parent company will be cancelled, which implies that shareholding in CGCEL would mirror that of Crompton Greaves. Around 626. 7 million new equity shares of Crompton Greaves Consumer Electricals Limited will be issued, in aggregate, to the shareholders of Crompton Greaves Limited. Following the demerger, CGCEL would be listed. Promoter group, Avantha, has announced sale of their entire 34.4% stake in CGCEL to Private Equity investors, Advent International and Temasek, for ₹ 20 bn post its listing. This translates into a market capitalization of ₹ 58.2 bn and enterprise value of ~Rs. 66 bn of CGCEL. Since the shareholding pattern does not change, the deal is not detrimental to the interests of minority shareholders. It gives shareholders a choice to selectively invest in each of the two companies and create an investment portfolio which best suits their risk profiles. We are going with FOR vote.
·	J				statements for the year ended 31 March 2015. b. Adoption of consolidated financial statements for the year ended 31 March 2015			we are comfortable with this resolution.
Sep-15		TATA MOTORS Ltd.	AGM	_	To reappoint Satish Borwankar as Director		For	Satish Borwankar is the Executive Director of the Company. His reappointment is in-line with all requirements.
Sep-15		TATA MOTORS Ltd.	AGM		To ratify Deloitte Haskins & Sells as statutory auditor for FY16		For	The appointment of SRBC & Co LLP is in-line with the requirements of Section 139 of the Companies Act 2013. The company has three years to comply with the provisions.
Sep-15		TATA MOTORS Ltd.	AGM		To ratify the remuneration of ₹ 2.0 mn payable to Mani & Co, Cost Auditors for FY16		For	The remuneration of ₹ 2 mn proposed to be paid to the cost auditor in FY16 is reasonable compared to the size and scale of operations.
Sep-15	13-Aug-2015	TATA MOTORS Ltd.	AGM	Mgmt	Issuance of non-convertible debentures and/or other debt securities upto ₹ 44	For	For	The proposed issuance will be within the company's overall borrowing limit of ₹ 300 bn. Its important to ensure liquidity and
Sep-15	13-Aug-2015	TATA Motors Ltd Class 'A'	AGM	Mgmt	bn on Private Placement Basis a. Adoption of standalone financial statements for the year ended 31 March 2015. b. Adoption of consolidated financial statements for the year ended 31 March 2015	For	For	cash requirement for the company. Adoption of accounts is a part of regular business operations and we are comfortable with this resolution.



	<u> </u>	I		1			Г	
Quarter	Meeting Date	Company Name	Type of meetings (AGM/ EGM)	Proposal by Mgmt or Shareholder	Proposal's description	Investee company's Mgmt Recommendation	Vote (For/ Against/ Abstain)	Reason supporting the vote decision
Sep-15	13-Aug-2015	TATA Motors Ltd Class 'A'	AGM	Mgmt		For	For	Satish Borwankar is the Executive Director of the Company. His re-
Sep-15	13-Aug-2015	TATA Motors Ltd Class 'A'	AGM	Mgmt	Director To ratify Deloitte Haskins & Sells as statutory auditor for FY16	For	For	appointment is in-line with all requirements. The appointment of SRBC & Co LLP is in-line with the requirements of Section 139 of the Companies Act 2013. The company has three years to comply with the provisions.
Sep-15	13-Aug-2015	TATA Motors Ltd Class 'A'	AGM	Mgmt	To ratify the remuneration of ₹ 2.0 mn payable to Mani & Co, Cost Auditors for FY16	For	For	The remuneration of ₹2 mn proposed to be paid to the cost auditor in FY16 is reasonable compared to the size and scale of operations.
Sep-15	3	TATA Motors Ltd Class 'A'	AGM	Mgmt	Issuance of non-convertible debentures and/or other debt securities upto ₹ 44 bn on Private Placement Basis	For	For	The proposed issuance will be within the company's overall borrowing limit of ₹ 300 bn. Its important to ensure liquidity and cash requirement for the company.
Sep-15	13-Aug-2015	TRIVENI TURBINE Ltd.	Postal Ballot	Mgmt	To approve the borrowing limit of ₹ 5.0 bn	For	For	The Company proposes a borrowing limit of ₹ 5.0 bn. The Company's FY15 debt to networth and debt to EBIDTA is 0.05x and 0.08x respectively. Triveni turbine's debt programmes are rated ICRA AA-/Stable/ICRA A1+, which denotes high degree of safety with regard to timely servicing of financial obligations.
Sep-15	13-Aug-2015	TRIVENI TURBINE Ltd.	Postal Ballot	Mgmt	To provide charge on the Company's assets	For	For	The company proposes to secure its assets against the proposed borrowings. Secured debt tends to carry favorable terms than unsecured debt.
Sep-15	13-Aug-2015	TRIVENI TURBINE Ltd.	Postal Ballot	Mgmt	To alter the objects clause in the Memorandum of Association of the Company	For	For	The existing Memorandum of Association (MoA) of the Company was framed under the Companies Act 1956. After the introduction of Companies Act 2013, and the rules framed thereunder, it is required to alter the objects clause in the Company's Memorandum of Association.
Sep-15	13-Aug-2015	TRIVENI TURBINE Ltd.	Postal Ballot	Mgmt	To alter the liability clause in the Memorandum of Association	For	For	In order to comply with the provisions of Sections 4 (1) (d) (i) of the Companies Act, 2013, the Company needs to alter the 'Liability Clause' of the MoA. The Company proposes to alter its existing Clause IV with a new clause. The new clause IV is - "The liability of the members is limited to the extent of amount unpaid, if any, on shares held by them."
Sep-15	14-Aug-2015	AARTI DRUGS Ltd.	AGM	Mgmt	Adoption of financial statements for the year ended 31 March 2015	For	For	Adoption of accounts is a part of regular business operations and we are comfortable with this resolution.
Sep-15	14-Aug-2015	AARTI DRUGS Ltd.	AGM	Mgmt	Confirm two interim dividends aggregating ₹ 10.0 per equity share and declare final dividend of ₹ 3.0 per equity share (face value ₹ 10.0 each)	For	For	Dividend payout ratio is at 30.0 % (29.8% in FY14). We approve the same.
Sep-15	14-Aug-2015	AARTI DRUGS Ltd.	AGM	Mgmt		For	For	We approve re-appointment of Rajendra Gogri, as Director as it is in-line with all statutory requirements.
Sep-15	14-Aug-2015	AARTI DRUGS Ltd.	AGM	Mgmt	Ratify Gokhale & Sathe as statutory auditors for FY16	For	For	We approve the appointment of Gokhale & Sathe as statutory auditors.
Sep-15	14-Aug-2015	AARTI DRUGS Ltd.	AGM	Mgmt	Revise the remuneration payable to Prakash Patil, Chairman and Managing Director	For	For	The proposed remuneration for Prakash Patil sums up to ₹ 16.4 mn. His proposed remuneration is commensurate with the size and performance of the company and is in-line with remuneration paid to industry peers. We approve the same.
Sep-15	14-Aug-2015	AARTI DRUGS Ltd.	AGM	Mgmt	Ratify the remuneration to the Cost Accountants for FY16	For	For	The remuneration payable to Girikrishna S. Maniar as Cost Auditor for FY16 is ₹ 0.3 mn which is commensurate to the size of the company. We approve the same.
Sep-15	14-Aug-2015	JET AIRWAYS (INDIA) Ltd.	AGM	Mgmt	Adoption of financial statements for the year ended 31 March 2015	For	For	Adoption of accounts is a part of regular business operations and we are comfortable with this resolution.
Sep-15	14-Aug-2015	JET AIRWAYS (INDIA) Ltd.	AGM	Mgmt		For	For	James Hogan, non-executive director, is the President and Chief Executive of Etihad Airways PJSC. We are fine with his reappointment.
Sep-15	J	JET AIRWAYS (INDIA) Ltd.	AGM	Mgmt	Reappoint Chaturvedi & Shah as joint statutory auditors for a term of two years	For	For	Chaturvedi & Shah have been joint statutory auditors of Jet Airways (India) Limited (Jet) for the last 11 years. Under Section 139 of the Companies Act 2013, an audit firm's tenure may extend to a maximum of two consecutive terms of five years each (maximum of 10 years). Company has time to comply with the same. We are fine with reappoint Chaturvedi & Shah as joint statutory auditors for a term of two years.
Sep-15	14-Aug-2015	JET AIRWAYS (INDIA) Ltd.	AGM	Mgmt	Appoint BSR & Co. LLP as joint statutory auditors for a term of five years	For	For	Prior to this appointment, Deloitte Haskins & Sells LLP (Deloitte Touche Tohmatsu) was the company's joint statutory auditors for 10 years along with Chaturvedi & Shah. We are fine with appoint BSR & Co. LLP as joint statutory auditors for a term of five years.
Sep-15	14-Aug-2015	JET AIRWAYS (INDIA) Ltd.	AGM	Mgmt	Appoint Anita Naresh Goyal as a Director	For	For	Anita Naresh Goyal, non-executive director, is a promoter of the company. Her appointment is in-line with all statutory requirements.
Sep-15	14-Aug-2015	JET AIRWAYS (INDIA) Ltd.	AGM	Mgmt		For	For	We approve the reappoint of Iftikhar Kadri as an Independent Director for a term of one year.
Sep-15	14-Aug-2015	JET AIRWAYS (INDIA) Ltd.	AGM	Mgmt	Reappoint Aman Mehta as an Independent Director for a term of one year	For	For	We approve the reappoint of Aman Mehta as an Independent Director for a term of one year.
Sep-15	14-Aug-2015	Jet Airways (India) Ltd.	AGM	Mgmt		For	For	We approve the re-appointment of Javed Akhtar as an Independent Director for a term of three year.

			Τ .	1		_		
Quarter	Meeting Date	Company Name	Type of meetings (AGM/ EGM)	Proposal by Mgmt or Shareholder	Proposal's description	Investee company's Mgmt Recommendation	Vote (For/ Against/ Abstain)	Reason supporting the vote decision
Sep-15	14-Aug-2015	JET AIRWAYS (INDIA) Ltd.	AGM	Mgmt	Reappoint Dinesh Kumar Mittal as an Independent Director for a term of three years	For	For	We approve the re-appointment Dinesh Kumar Mittal as an Independent Director for a term of three year.
Sep-15	14-Aug-2015	JET AIRWAYS (INDIA) Ltd.	AGM	Mgmt	Reappoint Gaurang Shetty as whole- time director for a term of two years and fix his remuneration	For	For	The proposed remuneration for Gaurang Shetty aggregates ₹ 14.4 mn representing an increase of 23% over his FY15 remuneration. His proposed remuneration is in-line with remuneration paid to industry peers. We are fine with the same.
Sep-15	17-Aug-2015	INDUSIND BANK Ltd.	AGM	Mgmt	Adoption of financial statements for the year ended 31 March 2015	For	For	Approved as part of routine business activity.
Sep-15	17-Aug-2015	INDUSIND BANK Ltd.	AGM	Mgmt	Declare dividend of ₹ 4.0 per equity	For	For	The dividend per share has increased consistently over the last three
Sep-15	17-Aug-2015	INDUSIND BANK Ltd.	AGM	Mgmt	share (face value of ₹ 10.0 each) Appoint Price Waterhouse Chartered Accountants LLP as statutory auditors for one year	For	For	years (FY13-15). Industrial Bank Limited (Industrial) proposes to change its statutory auditors and appoint Price Waterhouse Chartered Accountants LLP. The bank's previous auditors were BSR & Co. LLP: BSR & Co. LLP have been the bank's statutory auditors since FY12. Price Waterhouse Chartered Accountants LLP's appointment is in-line with all statutory requirements.
Sep-15	17-Aug-2015	INDUSIND BANK Ltd.	AGM	Mgmt	Reappoint R. Seshasayee as Part-time Non-Executive Chairman for a term of two years with effect from 24 July 2015	For	For	R. Seshasayee is the Part-time Non-executive Chairman of IndusInd. He has been on the board for eight years. His re-appointment is in-line with all statutory requirements.
Sep-15	17-Aug-2015	INDUSIND BANK Ltd.	AGM	Mgmt	Reappoint Romesh Sobti as Managing Director and CEO for a term of three years with effect from 1 February 2015	For	For	Romesh Sobti is the Managing Director and CEO of IndusInd. He has been on the board for seven years. His re-appointment is in-line with all statutory requirements.
Sep-15	17-Aug-2015	INDUSIND BANK Ltd.	AGM	Mgmt	Reappoint Kanchan Chitale as an Independent Director for a term of four years with effect from 18 October 2015	For	For	Kanchan Chitale, 62, is a practising Chartered Accountant. She has been on the board for four years. Her re-appointment is in-line with all statutory requirements.
Sep-15	17-Aug-2015	INDUSIND BANK Ltd.	AGM	Mgmt	Reappoint Vijay Vaid as an Independent Director with effect from 18 October 2015 up to 2 February 2018	For	For	Vijay Vaid, 67, is the Founder of Vaid Group. He has been on the board for four years. His re-appointment is in-line with all statutory requirements.
Sep-15	17-Aug-2015	INDUSIND BANK Ltd.	AGM	Mgmt	Reappoint T. Anantha Narayanan as Independent Director to hold office up to 23 June 2018	For	For	T. Anantha Narayanan was appointed on IndusInd's board in 2004 as an independent director and subsequently retired in 2012 on completion of the maximum permissible tenure of eight years laid down in the Banking Regulation Act, 1949. His re-appointment is in-line with statutory requirements.
Sep-15	17-Aug-2015	INDUSIND BANK Ltd.	AGM	Mgmt	Appoint Ranbir Singh Butola as an Independent Director for a term of four years with effect from 12 January 2015	For	For	Ranbir Singh Butola, 61, is the former Chairman and Managing Director of Indian Oil Corporation Limited (IOCL). His appointment is in-line with all statutory requirements.
Sep-15	17-Aug-2015	Indusind Bank Ltd.	AGM	Mgmt	Appoint Yashodhan M. Kale as a Director	For	For	Yashodhan M. Kale, 67, is an Advisor – Corporate governance and internal audit of the Hinduja Group. The company proposes to appoint him as a non-executive non-independent director. His appointment is in-line with all statutory requirements.
Sep-15	17-Aug-2015	INDUSIND BANK Ltd.	AGM	Mgmt	Increase authorized share capital and alter Capital Clause of the Memorandum of Association (MoA)	For	For	In order to augment its capital structure, the bank may raise equity by issuing shares. Accordingly, the bank wishes to increase its share capital to ₹ 7.0 bn (comprising 700 mn shares of ₹ 10 each) from ₹ 6.0 bn (comprising 600 mn shares of ₹ 10.0 each). The bank also seeks approval to alter Clause V (Capital Clause) of the MoA to reflect the new authorized share capital.
Sep-15	17-Aug-2015	INDUSIND BANK Ltd.	AGM	Mgmt	Alter Article 4 of the Articles of Association (AoA) of the bank	For	For	The bank proposes to substitute Article 4 of the AoA, to enable the increase in authorized share capital to \mathfrak{T} 7.0 bn from \mathfrak{T} 6.0 bn.
Sep-15		Indusind Bank Ltd.	AGM	Mgmt	Approve borrowing limit of ₹ 350.0 bn		For	Till date the bank has been borrowing funds within the aggregate of the bank's paid up capital and free reserves. As a part of the bank's continuing strategy of growth and expansion, the bank needs fresh capital. Debt levels in banks are reined in by the capital adequacy requirements set by RBI. The total capital adequacy ratio of the bank, as on 31 March 2015, in accordance with RBI guidelines on Basel III was 12.1% with a Tier-1 capital adequacy ratio of 11.2%.
Sep-15	17-Aug-2015	INDUSIND BANK Ltd.	AGM	Mgmt	bonds aggregating ₹ 50.0 bn on private placement basis		For	The issuance of all debt securities on private placement basis will be within the overall borrowing limit (refer to resolution #13).
Sep-15	J	J.B. Chemicals & Pharmaceuticals Limited	AGM	Mgmt	To receive, consider and adopt the audited financial statement of the company for the financial year ended on March 31, 2015 together with the reports of the Board of directors and the Auditors thereon and also audited consolidated financial statement of the company for the financial year ended on March 31, 2015	For	For	Approved as part of routine business activity
Sep-15	19-Aug-2015	J.B. Chemicals & Pharmaceuticals Limited	AGM	Mgmt	To declare a dividend on equity shares.	For	For	Approved as part of routine business activity
Sep-15	19-Aug-2015	J.B. Chemicals & Pharmaceuticals Limited	AGM	Mgmt	To appoint a director in place of Shri Bharat P. Mehta (DIN: 00035444), who retires by rotation and, being eligible, others himself for re-appointment.	For	For	Appointment meets statutory requirements



ter	g Date	y Name	ings (AGM/	/ Mgmt or older	lescription	ompany's imendation	Against/ ain)	oorting the rtision
Quarter	Meeting Date	Company Name	Type of meetings (AGM/	Proposal by Mgmt	Proposal's description	Investee company's Mgmt Recommendation	Vote (For/ Against/ Abstain)	Reason supporting the vote decision
Sep-15	·	J.B. Chemicals & Pharmaceuticals Limited	AGM	Mgmt	To appoint auditors and to fix their remuneration, and in this regard to consider and if thought fit, to pass, with or without modfications, the following resolution as an Ordinary Resolution: "RESOLVED THAT M/s. J. K. Shah & Co., Chartered Accountants, having firm registration number 109606W, be and are hereby re-appointed as auditors of the company, to hold office from the conclusion of this annual general meeting till the conclusion of the next annual general meeting of the company. RESOLVED FURTHER THAT the board of directors be and is hereby authorized to fix remuneration of the auditors."		For	Appointment meets statutory requirements
Sep-15	3	J.B. Chemicals & Pharmaceuticals Limited	AGM		To appoint Mr. Devang R. Shah as Independent Director and to consider, and if thought fit, to pass, with or without modifications, the following resolution as an Ordinary Resolution:		For	Appointment meets statutory requirements
Sep-15	19-Aug-2015	J.B. Chemicals & Pharmaceuticals Limited	AGM	Mgmt	To approve re-appointment of Shri Jyotindra B. Mody as Managing director of the company and to consider, and if thought fit, to pass, with or without modifications, the following resolution as a Special Resolution:	For	For	Appointment meets statutory requirements
Sep-15	19-Aug-2015	J.B. Chemicals & Pharmaceuticals Limited	AGM	Mgmt	To approve re-appointment of Shri Dinesh B. Mody as Whole-time director (Administration) of the company and to consider, and if thought fit, to pass, with or without modifications, the following resolution as a Special Resolution:	For	For	Appointment meets statutory requirements
Sep-15	19-Aug-2015	J.B. Chemicals & Pharmaceuticals Limited	AGM	Mgmt	To approve re-appointment of Shri Shirish B. Mody as Whole-time director (Marketing) of the company and to consider, and if thought fit, to pass, with or without modifications, the following resolution as a Special Resolution:	For	For	Appointment meets statutory requirements
Sep-15	19-Aug-2015	J.B. Chemicals & Pharmaceuticals Limited	AGM	Mgmt	To approve re-appointment of Shri Bharat P. Mehta as Whole-time director (Planning & Development) of the company and to consider, and if thought fit, to pass, with or without modifications, the following resolution as a Special Resolution:	For	For	Appointment meets statutory requirements
Sep-15	19-Aug-2015	J.B. Chemicals & Pharmaceuticals Limited	AGM	Mgmt	To approve re-appointment of Shri Pranabh Mody as President & Whole- time director (Operations) of the company and to consider, and if thought fit, to pass, with or without modifications, the following resolution as a Special Resolution:		For	Appointment meets statutory requirements
Sep-15	19-Aug-2015	J.B. Chemicals & Pharmaceuticals Limited	AGM	Mgmt	To approve re-appointment of Shri Kamlesh L. Udani as Executive director (Technical & Production) of the company and to consider, and if thought fit, to pass, with or without modifications, the following resolution as a Special Resolution:	For	For	Appointment meets statutory requirements
Sep-15	J	J.B. Chemicals & Pharmaceuticals Limited	AGM	Mgmt	To approve payment of remuneration fixed for payment to Shri Jyotindra B. Mody, Managing director, for nancial year 2014-15 as minimum remuneration and to consider, and if thought fit, to pass, with or without modifications, the following resolution as a Special Resolution:		For	Remuneration seems in-line with peers
Sep-15	19-Aug-2015	J.B. Chemicals & Pharmaceuticals Limited	AGM	Mgmt	To approve payment of remuneration fixed for payment to Shri Dinesh B. Mody, Whole-time director (Administration), for nancial year 2014-15 as minimum remuneration and to consider, and if thought fit, to pass, with or without modifications, the following resolution as a Special Resolution:		For	Remuneration seems in-line with peers

								
Quarter	Meeting Date	Company Name	Type of meetings (AGM/ EGM)	Proposal by Mgmt or Shareholder	Proposal's description	Investee company's Mgmt Recommendation	Vote (For/ Against/ Abstain)	Reason supporting the vote decision
Sep-15	19-Aug-2015	J.B. Chemicals & Pharmaceuticals Limited	AGM	Mgmt	To approve payment of remuneration fixed for payment to Shri Shirish B. Mody, Whole-time director (Marketing), for nancial year 2014-15 as minimum remuneration and to consider, and if thought fit, to pass, with or without modifications, the following resolution as a Special Resolution:		For	Remuneration seems in-line with peers
Sep-15	19-Aug-2015	J.B. Chemicals & Pharmaceuticals Limited	AGM	Mgmt	To ratify remuneration of cost auditor and to consider, and if thought fit, to pass, with or without modifications, the following resolution as an Ordinary Resolution:	For	For	Remuneration seems in-line with peers
Sep-15	19-Aug-2015	KPIT TECHNOLOGIES LIMITED	AGM	Mgmt	Adoption of financial statements for the year ended 31 March 2015	For	For	Pertains to routine business activities.
Sep-15		KPIT TECHNOLOGIES LIMITED	AGM	Mgmt	To declare dividend of ₹ 1.10 on equity share of ₹ 2 per share	For	For	KPIT has proposed a dividend of ₹ 1.10 per equity share of face value ₹ 2.0 for the year ended 31 March 2015. The dividend payout for FY15 is 17.1% (16.9% in FY14).
Sep-15	19-Aug-2015	KPIT TECHNOLOGIES LIMITED	AGM	Mgmt	To reappoint Sachin Tikekar as Director	For	For	Sachin Tikekar is the Executive Director of the Company. His re-
Sep-15	19-Aug-2015	KPIT TECHNOLOGIES LIMITED	AGM	Mgmt	To ratify BSR & Co as statutory auditors	For	For	appointment is in-line with all the statutory requirements. KPIT seeks ratification of BSR & Co as the statutory auditor. The ratification is line with the provisions of section 139 of the Companies Act 2013.
Sep-15	19-Aug-2015	KPIT TECHNOLOGIES LIMITED	AGM	Mgmt	To reappoint Anant Talaulicar as an Independent Director for three years	For	Against	Anant Talaulicar has attended only 20% of the board meetings held in FY15 and 19% of the meetings held over the past three years.
Sep-15	19-Aug-2015	KPIT TECHNOLOGIES LIMITED	AGM	Mgmt	To pay upto 1% of net profit as commission to non-executive directors	For	For	The average commission per director in the past three years has ranged between ₹ 1.6 mn and ₹ 2.0 mn.
Sep-15	19-Aug-2015	KPIT TECHNOLOGIES LIMITED	AGM	Mgmt	7A. To approve KPIT Technologies Ltd. Employee Stock Options Plan 2015 and grant stock options to employees of the Company		For	KPIT proposes to introduce new Employee Stock Options Scheme – ESOP 2015 – under which it will grant 2.5 mn stock options, 1.3% of the paid up share capital as at 30 June 2015. The stock options will vest over a period of four years. The stock options will be issued to employees of subsidiaries as well. The stock options will be granted at market price on the date of the grant and therefore the cost of the scheme is insignificant.
Sep-15	19-Aug-2015	KPIT TECHNOLOGIES LIMITED	AGM	Mgmt	7B. To grant stock options to employees of the Company's subsidiaries	For	For	KPIT proposes to introduce new Employee Stock Options Scheme – ESOP 2015 – under which it will grant 2.5 mn stock options, 1.3% of the paid up share capital as at 30 June 2015. The stock options will vest over a period of four years. The stock options will be issued to employees of subsidiaries as well. The stock options will be granted at market price on the date of the grant and therefore the cost of the scheme is insignificant.
Sep-15	J	KPIT TECHNOLOGIES LIMITED	AGM		7C. To empower Employee Welfare Trust to acquire shares from the secondary market		For	The Company proposes to empower the Employee Welfare Trust to acquire shares upto 5% of the paid up share capital from the secondary market. The shares acquired will be transferred to employees upon exercise of stock options. If approved, the Company can acquire 9.8 mn equity shares under the 'trust' representing 5% of the paid up share capital as at 30 June 2015. Presently, the trust owns 8.6 mn equity shares. It can incrementally acquire 1.2 mn equity shares. The trust will receive the money from the employees (upon exercise of options) and repay the Company. The difference between the acquisition price and exercise price will be expensed by the Company. The trust route to employee stock options does not result in minority shareholders' stake dilution.
Sep-15		KPIT TECHNOLOGIES LIMITED	AGM	Mgmt	7D. To extend the exercise period of Employee Stock Option Plan 2004	For	For	The Company proposes to extend the exercise period of the approved stock options schemes. ESOP 2004 has an exercise period of three years from the date of vesting. The Company proposes to extend this to five years from the date of vesting. The life of stock option will increase upon extension of exercise period. All other terms of the scheme will remain unchanged. Extension of exercise period will not result in any cost to the company.
Sep-15		KPIT TECHNOLOGIES LIMITED	AGM		7E. To extend the exercise period of Employee Stock Option Plan 2006		For	The Company proposes to extend the exercise period of the approved stock options schemes. ESOP 2006 has an exercise period of three years from the date of vesting. The Company proposes to extend this to five years from the date of vesting. The life of stock option will increase upon extension of exercise period. All other terms of the scheme will remain unchanged. Extension of exercise period will not result in any cost to the company.
Sep-15	19-Aug-2015	KPIT TECHNOLOGIES LIMITED	AGM	Mgmt	7F. To extend the exercise period of Employee Stock Option Plan 2014	For	For	The Company proposes to extend the exercise period of the approved stock options schemes. ESOP 2014 has an exercise period of three years from the date of vesting. The Company proposes to extend this to five years from the date of vesting. The life of stock option will increase upon extension of exercise period. All other terms of the scheme will remain unchanged. Extension of exercise period will not result in any cost to the company.



						ء		
Quarter	Meeting Date	Company Name	Type of meetings (AGM/ EGM)	Proposal by Mgmt or Shareholder	Proposal's description	Investee company's Mgmt Recommendation	Vote (For/ Against/ Abstain)	Reason supporting the vote decision
Sep-15	19-Aug-2015	KPIT TECHNOLOGIES LIMITED	AGM	Mgmt	To grant loan upto ₹ 200 mn to the KPIT Technologies Employee Welfare Trust to	For	For	The loan will be used by the trust to acquire shares from the secondary market to issue shares upto exercise of stock options
Sep-15	19-Aug-2015	KPIT TECHNOLOGIES LIMITED	AGM	Mgmt	purchase equity shares of the Company To alter the Articles of Association of the Company	For	For	under ESOP 2004, 2006 and 2014. With the coming into force of the Companies Act, 2013, several regulations of the existing AoA of the Company require alteration or deletion. Accordingly, the Company has proposed to replace the entire existing AoA by a set of new Articles.
Sep-15	19-Aug-2015	LIC HOUSING FINANCE Ltd.	AGM	Mgmt	Adoption of financial statements for the year ended 31 March 2015; Adoption of consolidated financial statements for the year ended 31 March 2015	For	For	Approved as part of routine business activity.
Sep-15	19-Aug-2015	LIC HOUSING FINANCE Ltd.	AGM	Mgmt	To declare dividend of ₹ 5.0 per equity share (face value ₹ 2.0)	For	For	The dividend for the year is ₹ 5.0 per share and the pay-out ratio is 21.8%.
Sep-15	19-Aug-2015	LIC HOUSING FINANCE Ltd.	AGM	Mgmt		For	For	IS 21.0.76. SB Mainak is the Managing Director of LIC of India ('LIC'). His re- appointment meets all statutory requirements.
Sep-15	19-Aug-2015	LIC HOUSING FINANCE Ltd.	AGM	Mgmt	To reappoint Chokshi & Chokshi LLP and Shah Gupta & Co. as joint statutory	For	For	LIC Housing Finance Ltd. ('LICHFL') proposes to re-appoint Chokshi & Chokshi LLP and Shah Gupta & Co. As joint statutory auditors. This is in-line with statutory requirements.
Sep-15	19-Aug-2015	LIC HOUSING FINANCE Ltd.	AGM	Mgmt	auditors for a period of one year To approve related party transactions with LIC and its associates up to ₹ 40.0 bn for a period of one year from the	For	For	This is in-line with statutory requirements. The transactions are in the ordinary course of business of the company and on an arm's length basis.
Sep-15	19-Aug-2015	LIC HOUSING FINANCE Ltd.	AGM	Mgmt	date of AGM To issue redeemable Non-Convertible Debentures on private placement basis up to ₹ 430.0 bn		For	The issuance of debt securities on private placement basis will be within the overall borrowing limit of the company. These instruments carry lowest credit risk.
Sep-15	19-Aug-2015	LIC HOUSING FINANCE Ltd.	AGM	Mgmt	To appoint Dr. Dharmendra Bhandari as an Independent Director for a period of five years from 19 August 2014	For	For	Dr. Dharmendra Bhandari has served as Officer on Special Duty at Reserve Bank of India. His appointment meets all statutory requirements.
Sep-15	19-Aug-2015	LIC HOUSING FINANCE Ltd.	AGM	_	To appoint Debabrata Sarkar as an Independent Director for a period of five		For	Debabrata Sarkar served as Chairman and Managing Director at Union Bank of India. His appointment meets all statutory requirements.
Sep-15	19-Aug-2015	LIC HOUSING FINANCE Ltd.	AGM	Mgmt	years from 30 June 2015 To appoint V. K. Kukreja as an Independent Director for a period of five years from 30 June 2015	For	For	V. K. Kukreja served as Executive Director of LIC. His appointment meets all statutory requirements.
Sep-15	21-Aug-2015	EVEREADY INDUSTRIES INDIA Ltd.	AGM	Mgmt	Adoption of standalone and consolidated financial statements for the year ended 31 March 2015	For	For	Adoption of accounts is a part of regular business operations and we are comfortable with this resolution.
Sep-15	21-Aug-2015	EVEREADY INDUSTRIES INDIA Ltd.	AGM	Mgmt		For	For	Aditya Khaitan is the Vice Chairman of the company. His re- appointment is in-line with the statutory requirements and we approve the same.
Sep-15	21-Aug-2015	EVEREADY INDUSTRIES INDIA Ltd.	AGM	Mgmt	Reappoint Deloitte Haskins & Sells as statutory auditor for one year	For	For	We approve the appointment of Deloitte Haskins & Sells as statutory auditor for FY16.
Sep-15	21-Aug-2015	EVEREADY INDUSTRIES INDIA Ltd.	AGM	Mgmt	Issue securities of upto ₹ 1.5 bn through Qualified Institutional Placement (QIP)	For	For	The capital infusion will help the company augment its working capital and retire part of its high cost long term debt. By repaying its debt obligations, the company expects to lower its annual interest expenses. We approve the same.
Sep-15	21-Aug-2015	EVEREADY INDUSTRIES INDIA Ltd.	AGM	Mgmt	Increase in Foreign Institutional Investor (FII) holding limit from 24% to 49%	For	For	This is an enabling provision, which will enable Fils to further invest in the company. We approve the same.
Sep-15	21-Aug-2015	EVEREADY INDUSTRIES INDIA Ltd.	AGM	Mgmt	Fix remuneration for Mani & Company, as cost auditor for FY16	For	For	The remuneration of ₹ 350,000 proposed to be paid to the cost auditor in FY16 is reasonable compared to the size and scale of operations and we approve the same.
Sep-15	22-Aug-2015	WIM PLAST Ltd.	AGM	Mgmt	Adoption of financial statements for the year ended 31 March 2015	For	For	Approved as part of regular business activities.
Sep-15	22-Aug-2015	WIM PLAST Ltd.	AGM	Mgmt	Declare dividend of ₹ 10.0 per share (FV ₹ 10.0)	For	For	The dividend per share has increased consistently from ₹ 8.0 in FY13 to ₹ 10.0 in FY15. However, due to a sharper increase in the profits, the payout ratio has dropped marginally from 19.9% to 18.8% during this period.
Sep-15	22-Aug-2015	WIM PLAST Ltd.	AGM	Mgmt	Reappoint Pankaj G. Rathod as Director	For	For	Pankaj G. Rathod is part of the promoter group and a non-executive director of the company. His re-appointment is in-line with the statutory requirements.
Sep-15	22-Aug-2015	WIM PLAST Ltd.	AGM	Mgmt	Reappoint Fatechand M. Shah as Director	For	For	Fatechand M. Shah is part of the promoter group and a non- executive director of the company. His re-appointment is in-line with the statutory requirements.
Sep-15	22-Aug-2015	WIM PLAST Ltd.	AGM	Mgmt	Reappoint Bharat P. Shah & Co as statutory auditor for one year	For	For	It is in-line with the statutory requirements.
Sep-15	22-Aug-2015	WIM PLAST Ltd.	AGM	Mgmt	Authorize board to fix remuneration for Pradip M. Damania, as cost auditor for FY16	For	For	The company proposes to authorize the board to fix the remuneration for the cost auditor, Pradip M Damania, for FY16.
Sep-15	24-Aug-2015	CITY UNION BANK Ltd.	AGM	Mgmt	Adoption of financial statements for the year ended 31 March 2015	For	For	Approved as part of routine business acitivity.
Sep-15	24-Aug-2015	CITY UNION BANK Ltd.	AGM	Mgmt	Declare equity dividend of ₹ 1.1 per share (Face Value: ₹ 1)	For	For	The dividend payout ratio is between 17% - 20% in the last three years which is lower than that of most of the old private sector banks. The bank needs to preserve capital for growth.

	1					_		
Quarter	Meeting Date	Company Name	Type of meetings (AGM/ EGM)	Proposal by Mgmt or Shareholder	Proposal's description	Investee company's Mgmt Recommendation	Vote (For/ Against/ Abstain)	Reason supporting the vote decision
Sep-15	24-Aug-2015	CITY UNION BANK Ltd.	AGM	Mgmt	Reappoint S. R. Singharavelu as non- independent non-executive director liable to retire by rotation	For	For	Justice (Retd.) S. R. Singharavelu, B.Sc. BL., is a former Judge of High Court of Madras and High Court of Orisas. Till FY14 S. R. Singharavelu was classified as Independent Director. His reappointment is in-line with all the statutory requirements.
Sep-15	24-Aug-2015	CITY UNION BANK Ltd.	AGM	Mgmt	To reappoint P. Chandrasekar, Chartered Accountants as Statutory Auditors for one year	For	For	P. Chandrasekar, Chartered Accountants were appointed as auditors of the Bank in FY13: their re-appointment is being presented to shareholders for approval. Their re-appointment is in-line with all the statutory requirements.
Sep-15	24-Aug-2015	CITY UNION BANK Ltd.	AGM	Mgmt	To appoint branch auditors and fix their remuneration	For	For	CUB proposes to appoint a branch auditor to audit the bank's branches/offices that are not audited by the central statutory auditors.
Sep-15	24-Aug-2015	CITY UNION BANK Ltd.	AGM	Mgmt	Appoint Ms. Abarna Bhaskar as Independent Director for a period of five years from October 2014	For	For	Abarna Bhaskar, is a Chartered Accountant by profession with a practical experience in bank audits. She has held senior level positions in Bank of Muscat, National Bank of Oman, First Gulf Bank and ING Vysya Bank. Her appointment is in-line with all the statutory requirements.
Sep-15	24-Aug-2015	CITY UNION BANK Ltd.	AGM	Mgmt	Approval for raising capital through QIP for an amount not exceeding ₹ 5 bn	For	For	CUB seeks approval to raise an amount not exceeding ₹ 5.0 bn through QIP to QIBs. This is an enabling resolution which will be used judiciously at appropriate time depending upon the need and opportunity available. The funds will be used for continued growth and to facilitate the additional capital requirements under Basel III norms.
Sep-15	24-Aug-2015	NCC LIMITED	AGM	Mgmt	a. Adoption of financial statements for the year ended 31 March 2015; b. Adoption of consolidated financial statements for the year ended 31 March 2015	For	For	Adoption of accounts is a part of regular business operations and we are comfortable with this resolution.
Sep-15	24-Aug-2015	NCC LIMITED	AGM	Mgmt	Declare equity dividend of ₹ 0.4 per	For	For	The dividend is fair taking into account FY15 cash flows and FY16
Sep-15	24-Aug-2015	NCC LIMITED	AGM	Mgmt	share (Face Value: ₹ 2) Reappoint A. G. K. Raju as Director	For	For	capex requirements. A G K Raju is the one of the five executive promoter directors on the Board of NCC. His appointment is in-line with all the statutory requirements.
Sep-15	24-Aug-2015	NCC LIMITED	AGM	Mgmt	Reappoint A. S. N. Raju as Director	For	For	A S N Raju is the one of the five executive promoter directors on the Board of NCC. His appointment is in-line with all the statutory requirements.
Sep-15	24-Aug-2015	NCC LIMITED	AGM	Mgmt	Reappointment of M. Bhaskara Rao & Co and Deloitte Haskins & Sells as joint statutory auditors for a period of two years	For	For	The re-appointment of M Bhaskara Rao & Co and Deloitte Haskins & Sells is in-line with the requirements of section 139 of the Companies Act 2013. The company has time to comply with the provisions.
Sep-15	24-Aug-2015		AGM	Mgmt	Appoint Neeraj Mohan as Director not liable to retire by rotation	For	For	Neeraj Mohan is the Executive Director, Private Equity, Blackstone Group. He is the nominee of major shareholder Blackstone on the Board of NCC. We are fine with his appointment.
Sep-15	24-Aug-2015	NCC LIMITED	AGM	Mgmt	To ratify the remuneration payable to Vajralingam & Co as Cost Accountants for FY15	For	For	Remuneration is in-line with other similar companies. We are fine with the same.
Sep-15	24-Aug-2015		AGM	Mgmt	Approve cancellation in the unsubscribed portion of the issued capital	For	For	Pursuant to the approval given by the shareholders at the EGM held in November 2004. However, two of such investors could not be allocated, as they had undertaken a sale of equity shares of the Company during a period of six months prior to the relevant date, and therefore, rendered themselves ineligible for allotment of shares in the said Preferential issue, in terms of relevant provisions of the SEBI (DIP) Guidelines, 2000. We are fine with the cancellation of the same.
Sep-15	25-Aug-2015	Ashiana Housing Ltd.	AGM	Mgmt	Adoption of financial statements for the year ended 31 March 2015	For	For	Approved as part of routine business activities.
Sep-15		ASHIANA HOUSING Ltd.	AGM	Mgmt	Reappoint Vishal Gupta as a Director	For	For	Approved as part of routine business activities.
Sep-15 Sep-15		Ashiana Housing Ltd. Ashiana Housing Ltd.	AGM AGM		Appoint Narayan Anand as a Director Reappoint Vishal Gupta as Managing	For	For For	Approved as part of routine business activities. Approved as part of routine business activities.
3eh-12	J		INIDA	ivigitit	Director for a term of three years with effect from 1 April 2016 and fix his remuneration	rUI	i Ul	
Sep-15	25-Aug-2015	Ashiana Housing Ltd.	AGM	Mgmt	Revise remuneration to Vishal Gupta for FY16	For	For	Approved as part of routine business activities.
Sep-15	25-Aug-2015	Ashiana Housing Ltd.	AGM	Mgmt	Reappoint Ankur Gupta as Joint Managing Director for a term of three years with effect from 1 April 2016 and fix his remuneration		For	Approved as part of routine business activities.
Sep-15	25-Aug-2015	Ashiana Housing Ltd.	AGM	Mgmt	Revise remuneration to Ankur Gupta for FY16	For	For	Approved as part of routine business activities.
Sep-15	25-Aug-2015	Ashiana Housing Ltd.	AGM	Mgmt	Revise remuneration to Varun Gupta, Whole-time Director, with effect from 1 April 2015 to 30 June 2017	For	For	Approved as part of routine business activities.
Sep-15	25-Aug-2015	Ashiana Housing Ltd.	AGM	Mgmt	Approve commission, not exceeding ₹ 1.8 mn per annum, to Sonal Mattoo Marwah with effect from 1 April 2015	For	For	Approved as part of routine business activities.



			Τ .	1			1	1
Quarter	Meeting Date	Company Name	Type of meetings (AGM/ EGM)	Proposal by Mgmt or Shareholder	Proposal's description	Investee company's Mgmt Recommendation	Vote (For/ Against/ Abstain)	Reason supporting the vote decision
Sep-15	25-Aug-2015	ASHIANA HOUSING Ltd.	AGM	Mgmt	Ratify the remuneration to Ram Avtar Sunar as Cost Accountant for FY15	For	For	Approved as part of routine business activities.
Sep-15	25-Aug-2015	Ashiana Housing Ltd.	AGM	Mgmt	Declare dividend of ₹ 0.5 per equity share (face value of ₹ 2.0 each)	For	For	Declaration of 25% of the face value of the share.
Sep-15	25-Aug-2015	ASHIANA HOUSING Ltd.	AGM	Mgmt	Ratify B. Chhawchharia & Co. as statutory auditors for FY16	For	For	Ratification of the auditors. Normal statutory resolution.
Sep-15	25-Aug-2015	KPRMILL Ltd.	AGM	Mgmt	Adoption of financial statements for the year ended 31 March 2015	For	For	Adoption of accounts is a part of regular business operations and we are comfortable with this resolution.
Sep-15	25-Aug-2015	KPRMILL Ltd.	AGM	Mgmt	To declare dividend on 7% Redeemable Cumulative Non-convertible Preference Shares and final dividend of ₹ 5.0 on equity shares	For	For	KPR Mill proposes to pay a dividend on 150 million 7% on Redeemable Cumulative Non-convertible Preference Shares of ₹ 100 each to KPR Developers Ltd. It also proposes to pay a final dividend of ₹ 5.0 per share (face value ₹ 10) for the year ended 31 March 2015, in addition to an interim dividend of ₹ 4.0 per share paid in FY15. The company has maintained a dividend payout ratio in the range of 23-28% in the last three years. We approve the same.
Sep-15	25-Aug-2015	KPRMILL Ltd.	AGM	Mgmt	Reappointment CR Anandakrishnan as Director	For	For	CR Anandakrishnan is the Whole-time Director of the company. His re-appointment is in-line with all the statutory requirements we approve the same.
Sep-15	25-Aug-2015	KPRMILL Ltd.	AGM	Mgmt	Reappoint Deloitte Haskins & Sells as statutory auditors for one year	For	For	KPR Mill proposes to reappoint Deloitte Haskins & Sells as its
Sep-15	25-Aug-2015	KPRMILL Ltd.	AGM	Mgmt		For	For	statutory auditors for FY16. We approve the same. Dr. S Ranganayaki, 63, is a qualified Physician and is a visiting Medical Officer for Women's College for over 10 years and for workers at industrial establishments in and around Coimbatore. Her appointment is in-line with all the statutory requirements. And we approve the same.
Sep-15	25-Aug-2015	KPRMILL Ltd.	AGM	Mgmt	Reappoint CR Anandakrishnan as Executive Director for a period of five years from 1 February 2016 and revise his remuneration	For	For	CR Anandakrishnan term as Executive Director ends on 31 January 2016: he is being reappointed for another five years effective. His remuneration remains the same – at ₹ 2.4mn. Per year. The proposed remuneration is comparable to industry peers given the size and performance of the company and we approve the same.
Sep-15	25-Aug-2015	KPRMILL Ltd.	AGM	Mgmt	Ratify remuneration of ₹ 50,000 payable to B Venkateshwar as cost auditor of the company for FY16	For	For	The approval of shareholders - for payment of ₹ 50,000 as remuneration to B Venkateswar as cost auditors of the company - is sought in order to ensure compliance with Section 148 the Companies Act 2013. We approve the same.
Sep-15	25-Aug-2015	KPRMILL Ltd.	AGM	Mgmt	Appoint P Selvakumar as Director	For	For	P Selvakumar has over 20 years of experience in accounts, finance and taxation areas. He joined KPR Mill in 1996 and, currently, a Senior Executive of the company. He was appointed as an additional director wef 27 July 2015. His appointment is in-line with all the statutory requirements and we approve the same.
Sep-15	25-Aug-2015	KPRMILL Ltd.	AGM		Appoint P Selvakumar as Whole-time Director of the company for a period of five years from 27 July 2015 and fix his remuneration		For	P Selvakumar's monthly remuneration, all inclusive, has been fixed at ₹ 56,000. He will be paid a fixed remuneration of ₹ 0.67 mn per annum, which is reasonable given the size of the company and we approve the same.
Sep-15	26-Aug-2015	KSK ENERGY VENTURES Ltd.	AGM	Mgmt	Adoption of financial statements for the year ended 31 March 2015	For	For	Approved as part of routine business activities.
Sep-15	26-Aug-2015	KSK ENERGY VENTURES Ltd.	AGM	Mgmt		For	For	Tanmay Das was a former Manager at Industrial Finance Corporation of India Ltd. His re-appointment is in-line with all the statutory requirements.
Sep-15	26-Aug-2015	KSK ENERGY VENTURES Ltd.	AGM	Mgmt	Ratify Umamaheswara Rao & Co as statutory auditors	For	For	This is in-line with all the statutory requirements.
Sep-15	26-Aug-2015	KSK ENERGY VENTURES Ltd.	AGM	Mgmt	Appoint Ms. Shubhalakshmi Panse as an Independent Director for a period of five	For	For	Ms. Shubhalakshmi Panse was appointed as an Additional Director on 30 March 2015. She is the former Chairman & MD of Allahabad
Sep-15	26-Aug-2015	KSK ENERGY VENTURES Ltd.	AGM	Mgmt	years from 30 March 15 Conversion of Loan into Equity Share Capital	For	For	Bank. Her appointment is in-line with all the statutory requirements. Lenders have insisted that lending arrangements include an option for debt to be converted to equity in case of default. While this may result in high dilution, it may be good for the company in the long run.
Sep-15	27-Aug-2015	SITI CABLE NETWORK Ltd.	AGM	Mgmt	Adoption of standalone and consolidated financial statements for the year ended 31 March 2015	For	For	Approved as part of routine business activities.
Sep-15	J	SITI CABLE NETWORK Ltd.	AGM		To approve 'Siti Employee Stock Option Scheme 2015' for employees and Directors of the subsidiary/holding companies		For	Siti Cable proposes to launch 'SITI Employee Stock Option Scheme 2015' comprising 33.8 mn stock options. Additionally, the company proposes to grant an aggregate of 0.5 mn stock options to the Non-Executive directors of the company. The total dilution on account of exercise of stock options under ESOP 2015 is 4.8% of the paid up equity share capital of the Company as at 30 June 2015. As the stock options will be granted at market price, the company will not report any significant expense on account of the scheme.
Sep-15	127-Aug-2015	SITI CABLE NETWORK Ltd.	AGM	ivigint	Reappoint Subodh Kumar as Director	For	For	Subodh Kumar is a retired IAS officer and former municipal commissioner, Mumbai Municipal Corporation. His re-appointment is in-line with the statutory requirements.

			 			c		
Quarter	Meeting Date	Company Name	Type of meetings (AGM/ EGM)	Proposal by Mgmt or Shareholder	Proposal's description	Investee company's Mgmt Recommendation		Reason supporting the vote decision
Sep-15		SITI CABLE NETWORK Ltd.	AGM	Mgmt	Reappoint Walker Chandiok & Co. as statutory auditor for one year	For	For	Walker Chandiok & Co were appointed as the statutory auditors in 2012-2013. Prior to this SR Batliboi and Associates were the company's auditors. Walker Chandiok & Co have been auditing the company's financial statements for the past three years. The re-appointment of Walker Chandiok & Co as statutory auditors is in-line with the requirements of section 139 of the Companies Act 2013.
Sep-15	27-Aug-2015	SITI CABLE NETWORK Ltd.	AGM	Mgmt	Appoint Ms. Kavita Kapahi as Independent Director for a period of three years	For	For	Ms. Kavita Kapahi is a Commerce graduate and Manager (Business Operations) of APK Trading & Investment Pvt. Ltd., a company engaged in providing security and surveillance solutions. Her appointment is in-line with all the statutory requirements.
·	J	SITI CABLE NETWORK Ltd.	AGM	Mgmt	Increase in Foreign Institutional Investor/ Foreign Portfolio Investor (FII/FPI) holding limit to 49%		For	The current foreign holding in Siti Cable is ~13%. Given that the FII shareholding has seen an increasing trend in the last few years (from 3.7% as on 31 Mar'12 to 12.7% on 30 Jun'15), the company is proposing to increase the FII/FPI holding limit to 49% of its paidup equity share capital. This is an enabling provision, which will enable FIIs/FPIs to further invest in the company.
Sep-15	27-Aug-2015	SITI CABLE NETWORK Ltd.	AGM	Mgmt	Issuance of Equity Shares or Securities Convertible into Equity Shares upto USD 100 mn to be privately placed	For	For	It is an enabling resolution to augment the funding needs of the company for meeting expenditures in connection with implementation of DAS (Digital Addressable System) in phase III & IV, ongoing acquisition of Multi System Operators (MSO) / Local Cable Operators (LCOs) and Primary Points, Business expansion including Value Added Services (VAS) etc., reduction of debts, working capital requirements,.
Sep-15	27-Aug-2015	SITI CABLE NETWORK Ltd.	AGM	Mgmt	To approve 'SITI Employee Stock Option Scheme 2015'	For	For	Siti Cable proposes to launch 'SITI Employee Stock Option Scheme 2015' comprising 33.8 mn stock options. Additionally, the company proposes to grant an aggregate of 0.5 mn stock options to the Non-Executive directors of the company. The total dilution on account of exercise of stock options under ESOP 2015 is 4.8% of the paid up equity share capital of the Company as at 30 June 2015. As the stock options will be granted at market price, the company will not report any significant expense on account of the scheme.
Sep-15	27-Aug-2015	Thomas Cook (India) Ltd.	AGM	Mgmt	a. Adoption of Standalone financial statements for the year ended 31 March 2015; b. Adoption of Consolidated financial statements for the year ended 31 March 2015	For	For	Approved as part of routine business activity.
Sep-15	27-Aug-2015	THOMAS COOK (INDIA) Ltd.	AGM	Mgmt	(a.) Declare dividend of ₹ 0.0001 per share for 0.3 mn Class B Preference Shares (FV ₹ 10) for 1 Jan 14 to 25 April 14; (b.) Declare dividend of ₹ 0.0001 per share for 0.3 mn Class C Preference Shares (FV ₹ 10) for 1 Jan 14 to 25 April 14; (c.) Declare dividend for Compulsorily Convertible Preference Shares of (FY ₹ 10 each) - i) ₹ 0.0001 per share on 18.2 mn CCPS for the period 13 March 14 to 9 March 15; ii) ₹ 0.0001 on 4.4 mn CCPS for the period 13 March 14 to 31 March 15; (d.) Declare dividend of ₹ 0.5 Per share for Equity Shares (FV ₹ 1) for the year ended 31 March 2015		For	Approved as part of routine business activity.
Sep-15	27-Aug-2015	THOMAS COOK (INDIA) Ltd.	AGM	Mgmt	Reappoint Harsha Raghavan as Director	For	For	Harsha Raghavan is the MD of Fairbridge Capital Pvt. Ltd. His reappointment is in-line with the statutory requirements.
Sep-15	J	Thomas Cook (India) Ltd.	AGM		Reappoint Lovelock & Lewes as statutory auditor for one year and fix their remuneration	For	For	The company seeks approval to reappoint Lovelock & Lewes as statutory auditors: Lovelock & Lewes have been the company's statutory auditors for at least 16 years (since 1999). The company will have to comply with the new companies act over a three year window.
Sep-15	27-Aug-2015	THOMAS COOK (INDIA) Ltd.	AGM	Mgmt	Appoint Pravir Kumar Vohra as Independent Director	For	For	Pravir Kumar Vohra was the CTO, ICICI Bank Ltd. His appointment is in-line with the statutory requirements.
Sep-15	J	THOMAS COOK (INDIA) Ltd.	AGM		Re-appoint of Madhavan Menon, MD for a period of five years from 1 March 2015 and to fix his remuneration		For	Madhavan Menon has been the MD of the company since 2006. Madhavan Menon has completed his MBA for George Washington University, USA and has 33 years of professional experience. His remuneration is commensurate with the profitability of the company and in-line with similar sized peers.
Sep-15	27-Aug-2015	THOMAS COOK (INDIA) Ltd.	AGM	Mgmt	Approval/waiver of recovery of the excess remuneration paid to Madhavan Menon, MD during the period of 15 months ended 31 March 2015	For	For	Madhavan Menon is a professional with 33 years of experience and his remuneration is in-line with similar sized peers and performance of the company has improved.



			 	1	_	=		o.
Quarter	Meeting Date	Company Name	Type of meetings (AGM/ EGM)	Proposal by Mgmt or Shareholder	Proposal's description	Investee company's Mgmt Recommendation		Reason supporting the vote decision
Sep-15	27-Aug-2015	THOMAS COOK (INDIA) Ltd.	AGM	Mgmt	Amendment and implementation of the Thomas Cook Save as You Earn Scheme 2010 (SAYE Scheme), an ESOP scheme	For	For	The Company proposes to make the following modifications to the scheme to comply with SEBI Regulations, 2014 and to incorporate certain amendments: 1. Reduce the eligibility period from minimum 6 months service to 1 month service. 2. Delay the exercise period from one month from vesting to three months from vesting. 3. Enable continuation of granted benefits for transferred or employees deputed to an associate company of Thomas Cook. Under this scheme the company can grant upto 2.6 mn options which is the balance available from the original pool of 3.0 mn options.
Sep-15	27-Aug-2015	THOMAS COOK (INDIA) Ltd.	AGM	Mgmt	Extension of the amended Thomas Cook Save As You Earn Scheme, 2010 ('SAYE Scheme'), an ESOP scheme, to the employees of subsidiaries	For	For	Under this scheme the company can grant upto 2.6 mn options which is the balance available from the original pool of 3.0 mn options. The company proposes to extend the scheme to employees of the subsidiaries of Thomas Cook from the same pool of available options.
Sep-15	1	THOMAS COOK (INDIA) Ltd.	AGM	Mgmt	Amendment to the Thomas Cook Employees Stock Option Plan, 2007 ('ESOP 2007')	For	For	The Company proposes to make the following modifications to the scheme to comply with SEBI Regulations, 2014 and to incorporate certain amendments: 1. Enable continuation of granted benefits for transferred or employees deputed to an associate company of Thomas Cook. Under this scheme the company can grant upto 2.9 mn options which is the balance available from the original pool of 10.8 mn options.
Sep-15	27-Aug-2015	THOMAS COOK (INDIA) Ltd.	AGM	Mgmt	Extension of the amended Thomas Cook Employees Stock Option Plan, 2007 ('ESOP 2007') to the employees of subsidiaries	For	For	Under this scheme the company can grant upto 2.9 mn options which is the balance available from the original pool of 10.8 mn options. The company proposes to extend the scheme to employees of the subsidiaries of Thomas Cook from the same pool of available options.
Sep-15	27-Aug-2015	THOMAS COOK (INDIA) Ltd.	AGM	Mgmt	Amendment to the Thomas Cook Employees Stock Option Plan, 2013 ('ESOP 2013')	For	For	The Company proposes to make the following modifications to the scheme to comply with SEBI Regulations, 2014 and to incorporate certain amendments: 1. Enable continuation of granted benefits for transferred or employees deputed to an associate company of Thomas Cook. Under this scheme the company can grant upto 0.6 mn options which is the balance available from the original pool of 4.8 mn options.
Sep-15	27-Aug-2015	Thomas Cook (India) Ltd.	AGM	Mgmt	To authorise Board to grant ESOS to directors and employees of holding and subsidiary company	For	For	Under this scheme the company can grant upto 0.6 mn options which is the balance available from the original pool of 4.8 mn options. The company proposes to extend the scheme to employees of the subsidiaries of Thomas Cook from the same pool of available options.
Sep-15	27-Aug-2015	THOMAS COOK (INDIA) Ltd.	AGM	Mgmt	To increase the Sitting Fees payable to Non-Executive Independent Directors for attending the meeting of the Board of Directors and Audit Committee	For	For	The proposed increase is within the prescribed limit.
Sep-15	28-Aug-2015	BOSCH Ltd.	AGM	Mgmt	Adoption of Financial Statements for the fifteen month period from 01 January 2014 to 31 March 2015	For	For	Adoption of accounts is a part of regular business operations and we are comfortable with this resolution.
Sep-15	28-Aug-2015	BOSCH Ltd.	AGM	Mgmt	Declare dividend of ₹ 85.0 per share of face value ₹ 10 for fifteen months ended 31 March 2015		For	The dividend declared is in in-line with company's policy.
Sep-15	28-Aug-2015	BOSCH Ltd.	AGM	Mgmt	Reappoint Dr. Steffen Berns as Director	For	For	Dr. Steffen Berns has been the Managing Director of Bosch Ltd. Since January 2013. His re-appointment is in-line with all the statutory requirements.
Sep-15	28-Aug-2015		AGM		Reappoint Price Waterhouse & Co Bengaluru LLP as statutory auditors for a period of two years till 2017		For	Under Section 139 of the Companies Act 2013, an audit firm's tenure may extend to a maximum of two consecutive terms of five years each (maximum 10 years). The Act has given companies three-year window to comply. We are fine with Reappoint Price Waterhouse & Co Bengaluru LLP as statutory auditors for a period of two years till 2017.
Sep-15	28-Aug-2015		AGM		Appoint Dr. Andreas Wolf as Whole- time Director and to fix his remuneration		For	Bosch proposes to appoint Andreas Wolf (Executive Vice President -Manufacturing & Quality) as Alternate Director to Peter Tyroller from March 2015. We are fine with his appointment. His proposed remuneration is comparable to industry peers at the same or comparable designation.
Sep-15	28-Aug-2015		AGM		Approve revision in remuneration of Soumitra Bhattacharya as Joint Managing Director		For	His proposed remuneration is comparable to industry peers at the same or comparable designation. We are fine with the same.
Sep-15	28-Aug-2015		AGM		Ratify the remuneration of ₹ 500,000 to Rao, Murthy & Associates, as cost auditors		For	To comply with Rule 14 of Companies (Audit and Auditors) Rules 2014, the Company seeks approval from shareholders to ratify the remuneration payable to the cost auditors for FY2015-16. The company proposes a remuneration of ₹ 500,000 to Rao, Murthy & Associates, cost auditors for FY2015-16.
Sep-15	28-Aug-2015	BOSCH Ltd.	AGM	Mgmt	Approve payment of annual commission to the Non-executive Directors for a period of five years commencing 1 April 2015	For	For	Commission paid shall be less than 1% of profits. We are fine with the same.

		Г	T =	1	I	_		
Quarter	Meeting Date	Company Name	Type of meetings (AGM/ EGM)	Proposal by Mgmt or Shareholder	Proposal's description	Investee company's Mgmt Recommendation	Vote (For/ Against/ Abstain)	Reason supporting the vote decision
Sep-15	28-Aug-2015	BOSCH Ltd.	AGM	Mgmt	Approve transactions with parent		For	Bosch is the listed arm of Robert Bosch GmbH, Germany (RB
					company upto a maximum of ₹ 50 bn per annum			GmbH) India. Bosch being a part of the German conglomerate, has exclusive / sole rights to carry out the Group's business within India and has access to Group's products, solutions, technologies and the "Bosch" brand. As a part of its regular business, the Company's transactions with the parent involve purchase of raw materials, components, trade goods, assets and services, sale of products and services, royalty payments, transfer of technology and know-how letc. On an arm's length basis. We are fine with the same.
Sep-15	28-Aug-2015	APL APOLLO TUBES Ltd.	AGM	Mgmt	Reappointment of Sameer Gupta as Director	For	For	Approved as part of routine business activities.
Sep-15	28-Aug-2015	APL APOLLO TUBES Ltd.	AGM	Mgmt	Appointment of Deloitte Haskins & Sells LLP as statutory auditors for a period of five years		For	Approved as part of routine business activities.
Sep-15	28-Aug-2015	APL APOLLO TUBES Ltd.	AGM	Mgmt	Adoption of financial statements for the	For	For	Adoption of accounts is a part of regular business operations and
Sep-15	28-Aug-2015	APL APOLLO TUBES Ltd.	AGM	Mgmt	year ended 31 March 2015 To declare final dividend of ₹ 6.0 per	For	For	we are comfortable with this resolution. APL Apollo Tubes Limited (APL Apollo) has proposed a final dividend
					share (face value ₹ 10)			of ₹ 6.0 per equity share of face value ₹ 10.0 for the year ended 31 March 2015. The total dividend proposed to be paid (including dividend tax) is ₹ 168.8 mn in FY15. The company's dividend payout ratio is 53.6%. We approve the resolution.
Sep-15	28-Aug-2015	APL APOLLO TUBES Ltd.	AGM	Mgmt	Appointment of Ms. Neeru Abrol as an Independent Director for a period of five years	For	For	Ms. Neeru Abrol is a Chartered Accountant by profession and was the Chairperson and Managing Director of National Fertilizers Limited. Her appointment is in-line with all the statutory requirements and we approve the same.
Sep-15	28-Aug-2015	APL APOLLO TUBES Ltd.	AGM	Mgmt	Ratify payment of remuneration of ₹ 0.15 mn to cost auditors	For	For	The board has approved the appointment and remuneration to R J Goel & Co as cost auditor for FY16. The remuneration proposed is ₹ 0.15 mn (apart from service tax and reimbursement of out of pocket expenses and travel). We approve the resolution.
Sep-15	28-Aug-2015	APL APOLLO TUBES Ltd.	AGM	Mgmt	Creation of charges/mortgages on assets of the company	For	For	The resolution enables the company to raise secured debt. Secured loans typically have easier repayment terms, less restrictive covenants and marginally lower interest rates. We approve the resolution.
Sep-15	28-Aug-2015	APL APOLLO TUBES Ltd.	AGM	Mgmt	Increase in borrowing limit from ₹ 5 bn to ₹ 10 bn (apart from temporary loans)	For	For	On 31 March 2015, APL Apollo's current outstanding debt aggregated ₹ 4.8 bn on a consolidated level and ₹ 3.9 bn on a standalone basis. Its networth is ₹ 3.4 bn on a standalone basis. APL Apollo's leverage ratios are moderate at debt/net worth of 1.1x and debt/EBIDTA of 3.7x (on a standalone basis). APL Apollo's bank facilities are rated 'ICRA A/ Stable/ ICRA A1': these ratings denote an adequate degree of safety with respect to timely servicing of financial obligations. We approve the resolution.
Sep-15	28-Aug-2015	APL APOLLO TUBES Ltd.	AGM	Mgmt	Approve private placement of securities aggregating ₹ 2.0 bn by way of secured non-cumulative, redeemable, non-convertible debentures (NCDs)		For	The NCDs which will be issued will be within the overall borrowing limits and we approve the same.
Sep-15	28-Aug-2015	ULTRATECH CEMENT Ltd.	AGM	Mgmt	Adoption of financial statements for the year ended 31 March 2015	For	For	Approved as part of routine business activities.
Sep-15	28-Aug-2015	ULTRATECH CEMENT Ltd.	AGM	Mgmt	Reappoint GP Kapadia & Co as joint	For	For	Approved as part of routine business activities.
		ULTRATECH CEMENT Ltd. ULTRATECH CEMENT Ltd.	AGM		statutory auditors for one year Declaration of dividend on equity shares for FY15		For	Ultratech has proposed a dividend of ₹ 9.0 per share (face value ₹ 10) for FY15, same as in FY13 and FY14. Aggregate dividend outflow remained constant over at around ₹ 3.0 bn over the past three years. The company has maintained a dividend payout ratio in the range of 10-15% in the last three years.
Sep-15	3				Reappoint Kumar Mangalam Birla as Director		For	Kumar Mangalam Birla is the Promoter Chairman (Non-Executive) of the company. His re-appointment is in-line with all the statutory requirements.
Sep-15		ULTRATECH CEMENT Ltd.	AGM		Appoint BSR & Co LLP as joint statutory auditors for a period of five years		For	Ultratech proposes to appoint BSR & Co LLP as its joint statutory auditors, in place of Deloitte Haskins & Sells, the company's previous joint statutory auditors. The appointment is in-line with all the statutory requirements.
Sep-15	28-Aug-2015	ULTRATECH CEMENT Ltd.	AGM	Mgmt	Approve remuneration payable to NI Mehta & Co and ND Birla & Co as cost auditor of the company for FY16		For	The approval of shareholders - for payment of ₹ 770,000 as remuneration to NI Mehta & Co and ₹ 825,000 to ND Birla & Co as cost auditors of the company - is sought in order to ensure compliance with Section 148 the Companies Act 2013.
Sep-15	28-Aug-2015	ULTRATECH CEMENT Ltd.	AGM	Mgmt	Appoint Sukanya Kripalu as Independent Director for a period of five years	For	For	Sukanya Kripalu is a Marketing Consultant and serves as a Director at Sukanya Consulting. She was the CEO of Quadra Advisory. Her appointment is in-line with all the statutory requirements.
Sep-15		ULTRATECH CEMENT Ltd.	AGM		Independent Director for a period of five years		For	Renuka Ramnath is the founder of Multiples, an investment advisory firm. Prior to that, she was MD & CEO of ICICI Venture for a period of 10 years. Her appointment is in-line with all the statutory requirements.
Sep-15	28-Aug-2015	ULTRATECH CEMENT Ltd.	AGM	Mgmt	Re-designation of OP Puranmalka as the Managing Director of the Company	For	For	OP Puranmalka, Whole-time Director has been re-designated as Managing Director of the company with effect from 1 September 2014.



							[
Quarter	Meeting Date	Company Name	Type of meetings (AGM/ EGM)	Proposal by Mgmt or Shareholder	Proposal's description	Investee company's Mgmt Recommendation		Reason supporting the vote decision
Sep-15	3	ULTRATECH CEMENT Ltd.	AGM	Mgmt	Director for one year effective 1 April 2015 and revise his remuneration	For	For	He was paid a total remuneration of ₹ 74.2 mn (-including performance linked incentive of ₹ 18.4 mn), which is ≈149 times median remuneration of employees in FY15. OP Puranmalka's remuneration is commensurate with the size and performance of the company. His proposed remuneration is comparable to peers in similar-sized companies and in the industry.
Sep-15	28-Aug-2015	ULTRATECH CEMENT Ltd.	AGM	Mgmt	Appoint Dilip Gaur as Director	For	For	Dilip Gaur joined the Aditya Birla Group in November 2004 as the Country Head and President for the Group's Businesses in Malaysia. Prior to joining the Aditya Birla Group, he had been with Hindustan Lever for over 24 years. His appointment is in-line with all the statutory requirements.
Sep-15	28-Aug-2015	ULTRATECH CEMENT Ltd.	AGM	Mgmt	Appoint Dilip Gaur as Whole-time Director for a period of five years wef 15 October 2014 and fix his remuneration	For	For	Dilip Gaur's proposed remuneration is comparable to peers in similar-sized companies and in the industry.
Sep-15	28-Aug-2015	ULTRATECH CEMENT Ltd.	AGM	Mgmt	Issue Non-convertible debentures upto ₹ 90 bn	For	For	Ultratech's debt programmes are rated CRISIL AAA/Stable/CRISIL A1+, which denotes highest degree of safety with regard to timely servicing of financial obligations. Ultratech proposes to issue non-convertible debentures upto ₹ 90 bn to fulfill its funding requirements. The issuance of debentures on private placement basis will be a part of borrowing program of the company.
Sep-15	29-Aug-2015	FINOLEX INDUSTRIES Ltd.	AGM	Mgmt	Adoption of financial statements for the	For	For	Adoption of accounts is a part of regular business operations and
Sep-15	29-Aug-2015	FINOLEX INDUSTRIES Ltd.	AGM	Mgmt	year ended 31 March 2015 Declare dividend of ₹ 2 per share (FV ₹ 10)	For	For	we are comfortable with this resolution. The payout ratio has been maintained at ~60%. We approve the same.
Sep-15	29-Aug-2015	FINOLEX INDUSTRIES Ltd.	AGM	Mgmt	Reappoint Saurabh S Dhanorkar as Director	For	For	Saurabh S Dhanorkar is the MD of the company. His re-appointment is in-line with the statutory requirements. We approve the same.
Sep-15	29-Aug-2015	FINOLEX INDUSTRIES Ltd.	AGM	Mgmt	Ratify P.G Bhagwat as statutory auditor for FY16	For	For	P. G Bhagwat was appointed as the statutory auditor in FY13. The tenure of the statutory auditor is less than 10 years, which is in-line with the provisions of the Companies Act, 2013 and the amended Clause 49 of Listing Agreement. We approve the same.
Sep-15	29-Aug-2015	FINOLEX INDUSTRIES Ltd.	AGM	Mgmt	Fix remuneration for S.R Bhargave & Co., as cost auditor for FY16	For	For	The remuneration of ₹ 400,000 proposed to be paid to the cost auditor in FY16 is reasonable compared to the size and scale of operations. We approve the same.
Sep-15		FINOLEX INDUSTRIES Ltd.	AGM	Mgmt	Appoint Ms. Ritu P Chhabria as Director		For	Ms. Ritu Chhabria's appointment is in-line with the statutory requirements and we approve the same.
Sep-15	29-Aug-2015	FINOLEX INDUSTRIES Ltd.	AGM	Mgmt	Approve private placement of non- convertible debenture (NCD)	For	For	As on 31 March 2015, Finolex had a debt of ₹ 6.4 bn and a stable leverage profile with a debt/equity of 0.8x. It has an outstanding rating of CRISIL AA-/Stable/CRISIL A1+, which denotes high degree of safety regarding timely servicing of financial obligations. The proposed NCD issue will be within the borrowing limit of ₹ 20 bn. We approve the same.
Sep-15	31-Aug-2015	Welspun Corp Limited	AGM	Mgmt	Consider and adopt Audited Financial Statement, Report of the Board of Directors and Auditors thereon.	For	For	Approved as part of routine business activities.
Sep-15	31-Aug-2015	Welspun Corp Limited	AGM	Mgmt	Declaration of Dividend on Equity Shares.	For	For	Approved as part of routine business activities.
Sep-15	31-Aug-2015	Welspun Corp Limited	AGM	Mgmt	Re-appointment of Mr. Balkrishan Goenka as a director of the Company, liable to retire by rotation.	For	For	Approve the re-appointment of Mr. Balkrishnan Goenka.
Sep-15	31-Aug-2015	Welspun Corp Limited	AGM	Mgmt	Re-appointment of Mr. Utsav Baijal as a director of the Company, liable to retire by rotation.	For	For	Approve the re-appointment of Mr. Utsav Baijal
Sep-15	31-Aug-2015	Welspun Corp Limited	AGM	Mgmt	Appointment of Ws. Price Waterhouse Chartered Accountants LLP, Chartered Accountant as Statutory Auditors and fixing their remuneration.		For	We are comfortable with the appointment of the Auditors and their remuneration is in-line with peers.
Sep-15	31-Aug-2015	Welspun Corp Limited	AGM	Mgmt	Appointment of Mr. Atul Desai as an	For	For	Approve the appointment of Mr. Atul Desai as non-executive
Sep-15	3	Welspun Corp Limited	AGM		independent director of the company Alteration of Articles of Association of the Company.		For	director. Approve changes to the Articles of Association which is required due to the scheme of arrangement with Welspun Enterprises.
Sep-15	31-Aug-2015	Welspun Corp Limited	AGM	Mgmt	Ratification of payment of remuneration to the Cost Auditors	For	For	Approve the remuneration of Cost Accountants
Sep-15	31-Aug-2015	Welspun Corp Limited	AGM	Mgmt	Borrowing by offer of securities on a Private Placement basis	For	For	Approve the private placement of securities to fund the long term capital and growth of the company.
Sep-15	31-Aug-2015	DIVIS LABORATORIES Ltd.	AGM	Mgmt	Ratify P. V. R. K. Nageswara Rao & Co. as statutory auditors for FY16	For	For	Approved as part of routine business activities.
Sep-15	31-Aug-2015	DIVIS LABORATORIES Ltd.	AGM	Mgmt	Adoption of financial statements for the	For	For	Adoption of accounts is a part of regular business operations and
Sep-15	31-Aug-2015	DIVIS LABORATORIES Ltd.	AGM		year ended 31 March 2015 Declare dividend of ₹ 20.0 per equity share (face value ₹ 2.0 each)	For	For	we are comfortable with this resolution. The total dividend (including dividend tax) amounts to ₹ 3.2 bn. Dividend payout ratio is at 37.7% (39.2% in FY14). We approve the resolution.
Sep-15	31-Aug-2015	DIVIS LABORATORIES Ltd.	AGM	Mgmt	Reappoint N. V. Ramana as a Director	For	For	N. V. Ramana, Executive Director, has been on the board for 21 years. His re-appointment is in-line with all statutory requirements and we approve the same.

	1	Т				_		
Quarter	Meeting Date	Company Name	Type of meetings (AGM/ EGM)	Proposal by Mgmt or Shareholder	Proposal's description	Investee company's Mgmt Recommendation	Vote (For/ Against/ Abstain)	Reason supporting the vote decision
Sep-15	31-Aug-2015	SINTEX INDUSTRIES Ltd.	AGM	Mgmt	Adoption of financial statements for the year ended 31 March 2015	For	For	Approved as part of regular business activities.
Sep-15	31-Aug-2015	SINTEX INDUSTRIES Ltd.	AGM	Mgmt	To declare dividend of ₹ 0.7 per share (FV Re. 1.0)	For	For	The dividend is ₹ 0.7 per share (FV Re. 1.0) and the pay-out ratio is 8.2% for FY15.
Sep-15	31-Aug-2015	SINTEX INDUSTRIES Ltd.	AGM	Mgmt		For	For	Amit D. Patel is the Group Managing Director. His re-appointment is in-line with all the statutory requirements.
Sep-15	31-Aug-2015	SINTEX INDUSTRIES Ltd.	AGM	Mgmt	To reappoint Arun P. Patel as director	For	For	Arun P. Patel is the Vice Chairman of the company. His re- appointment is in-line with all the statutory requirements.
Sep-15	31-Aug-2015	SINTEX INDUSTRIES Ltd.	AGM	Mgmt	To ratify Shah & Shah Associates as statutory auditors for FY16	For	For	Sintex Industries ("Sintex") proposes to ratify Shah & Shah Associates as the statutory auditor. The re-appointment is line with the provisions of Section 139 of the Companies Act 2013.
Sep-15	31-Aug-2015	SINTEX INDUSTRIES Ltd.	AGM	Mgmt	To issue equity shares, including convertible bonds/debentures up to ₹ 20.0 bn	For	For	Given the current level of leverage and massive growth opportunities, company may need to raise equity.
Sep-15	31-Aug-2015	SINTEX INDUSTRIES Ltd.	AGM	"	To increase the borrowing limit to ₹ 80.0 bn from ₹ 70.0 bn		For	The current credit protection measures are healthy with debt-equity in the range of 1x and debt/EBITDA at around 4x.
Sep-15	31-Aug-2015	SINTEX INDUSTRIES Ltd.	AGM	Mgmt	Creation of mortgage/charge on the assets of the company	For	For	The resolution enables the company to provide security for its borrowings. Secured loans typically have easier repayment terms, less restrictive covenants, and marginally lower interest rates.
Sep-15	31-Aug-2015	SINTEX INDUSTRIES Ltd.	AGM		Issuance of redeemable non-convertible debentures on private placement basis up to ₹ 20.0 bn		For	This is an enabling resolution to issue convertible/non-convertible securities. The private placement will be within the overall borrowing limit of the company.
Sep-15	31-Aug-2015	SINTEX INDUSTRIES Ltd.	AGM	Mgmt	To ratify the remuneration payable to Kiran J. Mehta & Co and V. H. Shah, Cost Auditors for the financial year ending 31 March 2016	For	For	Payment to Kiran J. Mehta & Co and V. H. Shah., Cost Auditors for FY16 of ₹ 0.3 mn each (excluding service tax and reimbursement of out-of-pocket expenses) which is commensurate to the size of the company.
Sep-15	31-Aug-2015	SINTEX INDUSTRIES Ltd.	AGM	Mgmt		For	For	Satyanarayan B. Dangayach has served as an executive director since 1995. The proposed remuneration of ₹ 18.8 mn per annum is marginally higher than the remuneration paid for FY15. Over the last five years his remuneration has largely remained flat and has been in-line with the company's financial performance. The remuneration is comparable to remuneration paid to peers within the industry.
Sep-15	31-Aug-2015	HERO MOTOCORP Ltd.	AGM	Mgmt	Adoption of financial statements for the year ended 31 March 2015	For	For	Adoption of accounts is a part of regular business operations and we are comfortable with this resolution.
Sep-15	31-Aug-2015	HERO MOTOCORP Ltd.	AGM	Mgmt	To confirm interim dividend of ₹ 30 per equity share and declare final dividend of ₹ 30 per equity share of ₹ 2 each	For	For	The dividend declared is in in-line with company's policy.
Sep-15	31-Aug-2015	HERO MOTOCORP Ltd.	AGM	Mgmt	To reappoint Sumant Kant Munjal as Director	For	For	Sumant Kant Munjal is the Managing Director of Rockman Industries Ltd. His re-appointment is in-line with all the statutory requirements.
Sep-15	31-Aug-2015	HERO MOTOCORP Ltd.	AGM	Mgmt	To ratify Deloitte Haskins & Sells as statutory auditor	For	Against	Under Section 139 of the Companies Act 2013, an audit firm's tenure may extend to a maximum of two consecutive terms of five years each (maximum 10 years). The company has time to comply with this. We are fine with ratification of Deloitte Haskins & Sells as statutory auditor.
Sep-15	31-Aug-2015	HERO MOTOCORP Ltd.	AGM	Mgmt	To appoint Ms. Shobana Kamineni as an Independent Director	For	For	Ms. Shobana Kamineni is the Vice-Chairperson of Apollo Hospitals Enterprise Ltd. Her appointment is in-line with all statutory requirements.
Sep-15	31-Aug-2015	HERO MOTOCORP Ltd.	AGM	Mgmt	To modify the Memorandum of Association of the Company	For	For	The proposed modifications are essential to comply with the requirement of the new Act. We are fine with the same.
Sep-15	31-Aug-2015	HERO MOTOCORP Ltd.	AGM	Mgmt	To alter the Articles of Association of the Company	For	For	With the coming into force of the Companies Act, 2013, several regulations of the existing AoA of the Company require alteration or deletion. Accordingly, the Company has proposed to replace the entire existing AoA by a set of new Articles. The new Articles are based on 'Table F' of Schedule I of the Companies Act 2013. We are fine with the same.
Sep-15	31-Aug-2015	HERO MOTOCORP Ltd.	AGM	Mgmt	To pay upto 1% of net profit as commission to non-executive directors	For	For	The payment is in-line with those of similar sized companies.
Sep-15	31-Aug-2015	KEWAL KIRAN CLOTHING Ltd.	AGM	Mgmt	Reappoint Jain & Trivedi as statutory auditors for one year and fix their remuneration	For	For	Approved as part of routine business activities.
Sep-15	31-Aug-2015	KEWAL KIRAN CLOTHING Ltd.	AGM	Mgmt	Reappoint N.A. Shah Associates as joint statutory auditors for one year and fix their remuneration	For	For	Approved as part of routine business activities.
Sep-15	31-Aug-2015	KEWAL KIRAN CLOTHING Ltd.	AGM	Mgmt	Adoption of financial statements for the year ended 31 March 2015	For	For	Adoption of accounts is a part of regular business operations and we are comfortable with this resolution.
Sep-15	31-Aug-2015	KEWAL KIRAN CLOTHING Ltd.	AGM	Mgmt	Ratification of interim dividends of ₹ 23.5 per share and Declaration of final dividend of ₹ 5 per share (Face Value: ₹ 10)	For	For	Kewal Kiran Clothing Limited ('KKCL') proposes a final dividend of ₹ 5 per equity share for FY15. It has already paid four interim dividends of ₹ 8, ₹ 7.5, ₹ 5 and ₹ 3 per equity share. The dividend payout ratio for FY15 is 55.4%. We approve the same.
Sep-15	31-Aug-2015	KEWAL KIRAN CLOTHING Ltd.	AGM	Mgmt		For	For	Hemant Jain is an Executive Director of the company and heads the marketing function of Killer & Easies. His re-appointment is in-line with the statutory requirements and we approve the same.
Sep-15	1-Sep-2015	JUBILANT LIFE SCIENCES LIMITED	AGM	Mgmt	Declare dividend of ₹ 3 per share (FV Re. 1)	For	For	Approved as part of routine business activities.



						_		
Quarter	Meeting Date	Company Name	Type of meetings (AGM/ EGM)	Proposal by Mgmt or Shareholder	Proposal's description	Investee company's Mgmt Recommendation	Vote (For/ Against/ Abstain)	Reason supporting the vote decision
Sep-15	1-Sep-2015	JUBILANT LIFE SCIENCES LIMITED	AGM	Mgmt	Reappoint Hari S. Bhartia as Director	For	For	Approved as part of routine business activities.
Sep-15	1-Sep-2015	JUBILANT LIFE SCIENCES LIMITED	AGM	Mgmt	Ratify B S R & Co. LLP as statutory auditors of the company for FY16	For	For	Approved as part of routine business activities.
Sep-15	1-Sep-2015	JUBILANT LIFE SCIENCES LIMITED	AGM	Mgmt	Appoint Ashok Misra as independent director for a term upto 31 March 2019	For	For	Approved as part of routine business activities.
Sep-15	1-Sep-2015	JUBILANT LIFE SCIENCES	AGM	Mgmt	Ratify payment of remuneration to cost auditors, J. K. Kabra & Co. for FY16	For	For	Approved as part of routine business activities.
Sep-15	1-Sep-2015	JUBILANT LIFE SCIENCES LIMITED	AGM	Mgmt	a. Adoption of standalone financial statements for the year ended 31 March 2015; b. Adoption of consolidated financial statements for the year ended 31 March 2015	For	For	Adoption of accounts is a part of regular business operations and we are comfortable with this resolution.
Sep-15	2-Sep-2015	KAJARIA CERAMICS Ltd.	Postal Ballot	Mgmt	Alter the Objects clause of the Memorandum of Association (MoA) to authorize diversification into the power sector	For	For	The company wants to diversify into the energy sector and generate power by using various sources of renewable energy. The move is aimed towards capitalizing on the government's push towards reducing emission of greenhouse gases, the measures for which were announced in the last Union Budget. Peers like Cera Sanitaryware have already forayed into the power segment, due to which their power and fuel costs are substantially lower. Thus there is a business rationale for the diversification.
Sep-15	2-Sep-2015	Kajaria Ceramics Ltd.	Postal Ballot	Mgmt	Alter liability clause of Memorandum of Association (MoA)	For	For	Currently, the liability clause of the MoA only states that the liability of members is limited. The company now wants to amend this clause by stating that the liability of members will be limited to the amount unpaid, if any, on the shares held by them. The amendment is aimed at complying with the provisions of Companies Act 2013.
Sep-15	3-Sep-2015	BHARAT ELECTRONICS Ltd.	AGM	Mgmt	Adoption of financial statements for the year ended 31 March 2015; Adoption of consolidated financial statements for the year ended 31 March 2015	For	For	Approved as part of regular business activities.
Sep-15	3-Sep-2015	BHARAT ELECTRONICS Ltd.	AGM	Mgmt	To declare final dividend of ₹ 23.2 per share and confirm the payment of interim dividend of ₹ 6.0 per share (face value ₹ 10)	For	For	Bharat Electronics Limited (BEL) has proposed an aggregate dividend of ₹ 29.2 per equity share of face value ₹ 10.0 for the year ended 31 March 2015. The total dividend proposed to be paid (including dividend tax) is ₹ 2.8 bn in FY15. The company's dividend payout ratio is 24.1%.
Sep-15	3-Sep-2015	BHARAT ELECTRONICS Ltd.	AGM	Mgmt	Reappointment of Prabhat Acharya as a Whole-time Director	For	For	Prabhat Acharya took charge as Director (Finance) on 2 September 2013. He has nearly 29 years of work experience with the Government of India. His re-appointment is in-line with all the statutory requirements.
Sep-15	3-Sep-2015	BHARAT ELECTRONICS Ltd.	AGM	Mgmt	Reappointment of C A Krishnan as a Director	For	For	His re-appointment is in-line with all the statutory requirements.
Sep-15	3-Sep-2015	BHARAT ELECTRONICS Ltd.	AGM	Mgmt	Appointment of JR Krishna Rao as a Director	For	For	His appointment is in-line with all the statutory requirements.
Sep-15	3-Sep-2015	BHARAT ELECTRONICS Ltd.	AGM	Mgmt	Ratify payment of remuneration of ₹ 0.4 mn to cost auditors	For	For	The board has approved the appointment and remuneration to PSV & Associates as cost auditor for FY16. The remuneration proposed is ₹ 0.4 mn (apart from service tax and reimbursement of out of pocket expenses).
, The state of the		BHARAT ELECTRONICS Ltd.	AGM		Increase in Authorised Share Capital of the Company		For	The present authorized share capital of the Company is ₹ 1 bn divided into 100 mn equity shares of ₹ 10 each. The subscribed, issued and paid up capital of the Company is ₹ 800 mn divided into 80 mn shares of ₹ 10 each. As the Board has in its Meeting held on 24 July 2015, decided to capitalize its free reserves upto ₹ 1.6 bn by way of issuance of bonus shares, it is proposed to increase the present authorized share capital of the Company to ₹ 2.5 bn divided into 250 mn equity shares of ₹ 10 each by way of creation of additional 150 mn equity shares of ₹ 10 each. Thus the increase shall enable the Company to issue further capital by way of Bonus Issue.
Sep-15	<u>'</u>	BHARAT ELECTRONICS Ltd.	AGM		Memorandum of Association (MoA)	For	For	The proposed increase in authorized share capital will require alteration of existing Clause-V of the Memorandum of Association.
Sep-15	3-Sep-2015	BHARAT ELECTRONICS Ltd.	AGM		Alteration of the Capital Clause of the Articles of Association		For	The proposed increase in authorized share capital will require alteration to Article-5 of Articles of Association of the Company which is related to the authorized share capital.
		BHARAT ELECTRONICS Ltd.	AGM	3	Approval for the issue of Bonus Shares in the ratio of 2:1		For	The total reserves and surplus of the Company as per the audited financial statements as at 31 March 2015 are ₹ 78.1 mn. Considering the position of reserves and surplus of the Company and in order to improve the liquidity of the Company's shares in the stock market, the Board at their meeting held on 24 July 2015 considered it desirable to recommend issue of Bonus Shares in the ratio of 2:1.
Sep-15	4-Sep-2015	MARUTI SUZUKI INDIA Ltd.	AGM	Mgmt	Adoption of financial statements for the year ended 31 March 2015	For	For	Adoption of accounts is a part of regular business operations and we are comfortable with this resolution.
Sep-15	4-Sep-2015	MARUTI SUZUKI INDIA Ltd.	AGM	Mgmt	Declare equity dividend of ₹ 25 per share (Face Value: ₹ 5)	For	For	Dividend has been steadily increasing in-line with improving profitability. We are fine with the same.

	1	I		1		_		
Quarter	Meeting Date	Company Name	Type of meetings (AGM/ EGM)	Proposal by Mgmt or Shareholder	Proposal's description	Investee company's Mgmt Recommendation		Reason supporting the vote decision
Sep-15	4-Sep-2015	MARUTI SUZUKI INDIA Ltd.	AGM	Mgmt	Reappointment of Toshiaki Hasuike as director	For	For	Toshiaki Hasuike is the Joint Managing Director. His re-appointment is in-line with all the statutory requirements. We are fine with the same.
Sep-15	4-Sep-2015	MARUTI SUZUKI INDIA Ltd.	AGM		Reappointment of Kinji Saito as director	For	For	He is a representative of SMC on the board of MSIL. His reappointment is in-line with all the statutory requirements. We are fine with the same.
Sep-15	4-Sep-2015	Maruti Suzuki India Ltd.	AGM	Mgmt	Reappointment of Price Waterhouse, as statutory auditors for a period of one year	For	For	Under Section 139 of the Companies Act 2013, an audit firm's tenure may extend to a maximum of two consecutive terms of five years each (maximum 10 years). The Act has given companies a three-year window to comply. We are fine with re-appointment of Price Waterhouse, as statutory auditors for a period of one year.
Sep-15	4-Sep-2015	MARUTI SUZUKI INDIA Ltd.	AGM		Appointment of Toshihiro Suzuki as Director		For	Toshihiro Suzuki is Representative Director and President (COO) of SMC. He is the son of promoter Osamu Suzuki. His appointment is in-line with all the statutory requirements. We are fine with the same.
Sep-15	4-Sep-2015	MARUTI SUZUKI INDIA Ltd.	AGM	Mgmt	Appointment of Shigetoshi Torii as Director	For	For	Shigetoshi Torii is Director (Production) of MSIL. His appointment is in-line with all the statutory requirements. We are fine with the same.
Sep-15	4-Sep-2015	Maruti Suzuki India Ltd.	AGM	Mgmt	Reappointment of Kazuhiko Ayabe as Whole-time Director : Director (Supply Chain) and to fix his remuneration	For	For	The remuneration paid / proposed to be paid to Kazuhiko Ayabe is commensurate with the size and complexity of its business, and comparable to industry peers. We are fine with re-appointment and remuneration.
Sep-15	4-Sep-2015	MARUTI SUZUKI INDIA Ltd.	AGM	Mgmt	Ratify Remuneration of ₹ 200,000 to the Cost Auditors, R. J. Goel & Co.	For	For	The company proposes a remuneration of ₹ 200,000 to R. J. Goel & Co. , cost auditors for FY2015-16. If in-line considering size on company.
Sep-15	4-Sep-2015	MARUTI SUZUKI INDIA Ltd.	AGM	Mgmt	Approve increase in shareholding limit for Foreign Institutional Investors (FIIs), Foreign Portfolio Investors (FFIs) and Qualified Foreign Investors (QFIs) from 24% upto an aggregate limit of 40% of the paid-up equity share capital of the Company		For	The present holding of FIIs/FPIs/QFIs in MSIL is about 22% of the paid up capital and this has been increasing. To allow further investments by FIIs/FPIs/QFIs in the equity of the Company, MSIL proposes to increase the present limit from 24% upto 40% of paid up equity share capital of the Company. We are fine with the same.
Sep-15	4-Sep-2015	SOMANY CERAMICS Ltd.	AGM	Mgmt	To ratify Lodha & Co as statutory auditors	For	For	Approved as part of routine business activities.
Sep-15	4-Sep-2015	SOMANY CERAMICS Ltd.	AGM	Mgmt	Adoption of standalone financial statements for the year ended 31 March 2015. Adoption of consolidated financial statements for the year ended 31 March 2015		For	Adoption of accounts is a part of regular business operations and we are comfortable with this resolution.
Sep-15	4-Sep-2015	SOMANY CERAMICS Ltd.	AGM	Mgmt	To declare dividend of ₹ 2.0 on equity share of ₹ 2.0 each	For	For	The FY15 dividend payout is 21.1% (24.3% in FY14).
Sep-15	4-Sep-2015	SOMANY CERAMICS Ltd.	AGM	Mgmt	To reappoint Narayan Anand as Director	For	For	Narayan Anand is a nominee of Latinia LTD., Private Equity firm holding 11.2% stake in the Company. His re-appointment is in-line with all statutory requirements and we approve the same.
Sep-15	4-Sep-2015	SOMANY CERAMICS Ltd.	AGM	Mgmt	To appoint Ms Anjana Somany as Director	For	For	Ms Anjana Somany has 30 years' experience in textile and crafts. Her appointment is in-line with all statutory requirements and we approve the same.
Sep-15	4-Sep-2015	SOMANY CERAMICS Ltd.	AGM	Mgmt	To ratify the remuneration of M/s GL Sultania – firm of which a non-executive director – Girdhari Lal Sultania is a proprietor	For	For	Girdhari Lal Sultania, a non-executive non-independent director of the Company since September 1997, is a Chartered Accountant and a Company Secretary. He is a proprietor of M/s GL Sultania with knowledge on financial restructuring, corporate laws and legal compliance. We approve the resolution.
Sep-15	4-Sep-2015	SOMANY CERAMICS Ltd.	AGM	Mgmt	Modification to the Articles of Association	For	For	The new AoA to be substituted in place of existing AoA are based on 'Table F' of Schedule I of the Companies Act, 2013 and we approve the same.
Sep-15	4-Sep-2015	CONTAINER CORPORATION OF INDIA Ltd.	AGM	Mgmt	Adoption of financial statements for the year ended 31 March 2015	For	For	Adoption of accounts is a part of regular business operations and we are comfortable with this resolution.
Sep-15	4-Sep-2015	CONTAINER CORPORATION OF INDIA Ltd.			To declare final dividend of ₹ 5.4 per share and confirm the payment of interim dividend of ₹ 8.0 per share (face value ₹ 10)		For	The dividend declared is in in-line with company's policy.
Sep-15	4-Sep-2015	CONTAINER CORPORATION OF INDIA Ltd.		Mgmt	Whole-time Director		For	Anil Gupta is the Chairman and Managing Director of the Company. We are fine with the re-appointment of Anil Gupta as a Whole-time Director. His re-appointment is in-line with all the statutory requirements.
Sep-15	4-Sep-2015	INDIA Ltd.	AGM	Mgmt	Reappointment of P Alli Rani as a Whole-time Director		For	P Alli Rani, is Director (Finance). We are fine with the re-appointment of P Alli Rani as a Whole-time Director. Her re-appointment is inline with all the statutory requirements.
Sep-15	4-Sep-2015	CONTAINER CORPORATION OF INDIA Ltd.		Mgmt	To reappoint Kumar Vijay Gupta & Co as statutory auditors for FY15		For	We are fine with the re-appointment of Kumar Vijay Gupta & Co as statutory auditors for FY15. Their re-appointment is in-line with all the statutory requirements. The tenure of the statutory auditors is less than 10 years, which is in-line with the provisions of the Companies Act, 2013.
Sep-15	4-Sep-2015	CONTAINER CORPORATION OF INDIA Ltd.	AGM	Mgmt	Appointment of N Madhusudana Rao as a Director	For	For	We are fine with the appointment of N Madhusudana Rao as a Director. His re-appointment is in-line with all the statutory requirements.



			>		_	=		a
Quarter	Meeting Date	Company Name	Type of meetings (AGM/ EGM)	Proposal by Mgmt or Shareholder	Proposal's description	Investee company's Mgmt Recommendation		Reason supporting the vote decision
Sep-15	4-Sep-2015	CONTAINER CORPORATION OF INDIA Ltd.	AGM	Mgmt	Appointment of V Kalyana Rama as a Whole-time Director	For	For	We are fine with the re-appointment of V Kalyana Rama as a Whole-time Director. His re-appointment is in-line with all the statutory requirements.
	7-Sep-2015	Ashapura Intimates Fashion Ltd.			Financials	For	For	Approved as part of routine business activities.
	7-Sep-2015 7-Sep-2015	Ashapura Intimates Fashion Ltd. Ashapura Intimates Fashion Ltd.			Dividend Re-Appointment of Director	For For	For For	Approved as part of routine business activities. Approved as part of routine business activities.
Sep-15	7-Sep-2015	Ashapura Intimates Fashion Ltd.			Re-Appointment of Director	For	For	Approved as part of routine business activities. Approved as part of routine business activities.
Sep-15	7-Sep-2015	Ashapura Intimates Fashion Ltd.	AGM	Mgmt	Rectification of the Appointment of Statutory Auditors	For	For	Approved as part of routine business activities.
Sep-15	7-Sep-2015	Ashapura Intimates Fashion Ltd. KAJARIA CERAMICS Ltd.	AGM		Preferential Issue of Warrents	For	For For	Approved as part of routine business activities.
Sep-15	7-Sep-2015	NAJARIA CERAIVIICS LIU.	AGM	ivigini	(a) Adoption of standalone financial statements for the year ended 31 March 2015; (b) Adoption of consolidated financial statements for the year ended 31 March 2015		roi	Approved as part of routine business activities.
Sep-15	7-Sep-2015	KAJARIA CERAMICS Ltd.	AGM	Mgmt	Approve ESOP Scheme 2015 for employees of the company's subsidiaries	For	For	The company seeks shareholder approval to grant upto 531,000 stock options to its employees (including employees of subsidiaries). The Nomination and Remuneration Committee will decide the exercise price. The ESOP cost will be spread over the grant period and hence, the impact on net profits per year is expected to be spread across 3-5 years. There will be a nominal dilution of 0.66% for equity shareholders due to the scheme.
Sep-15	7-Sep-2015	KAJARIA CERAMICS Ltd.	AGM	Mgmt	Declare dividend of ₹ 4 per share (FV ₹ 2)	For	For	The dividend per share has increased from ₹ 3.5 to ₹ 4.0 in FY15. However due to a sharp surge in profits, the payout ratio has declined from 26.4% to 22.7%.
Sep-15	7-Sep-2015	KAJARIA CERAMICS Ltd.	AGM	Mgmt	Reappoint Chetan Kajaria as Director	For	For	Chetan Kajaria is part of the promoter group and the joint MD of the company. His re-appointment is in-line with the statutory requirements.
Sep-15	7-Sep-2015	KAJARIA CERAMICS Ltd.	AGM	Mgmt	Reappoint Rishi Kajaria as Director	For	For	Rishi Kajaria is part of the promoter group and the joint MD of the company. His re-appointment is in-line with the statutory requirements.
Sep-15	7-Sep-2015	KAJARIA CERAMICS Ltd.	AGM	_	Reappoint O.P Bagla as statutory auditor for one year		For	This re-appointment is in-line with the statutory requirements.
Sep-15	7-Sep-2015	KAJARIA CERAMICS Ltd.	AGM	Mgmt	Reappoint Chetan Kajaria as Joint MD and fix his remuneration	For	For	The proposed remuneration is in-line with industry peers. Further, a large portion of the remuneration is variable, which helps establish the link between pay and performance.
Sep-15	7-Sep-2015	KAJARIA CERAMICS Ltd.	AGM	Mgmt	Reappoint Rishi Kajaria as Joint MD and fix his remuneration	For	For	The proposed remuneration is in-line with industry peers. Further, a large portion of the remuneration is variable, which helps establish the link between pay and performance.
Sep-15	7-Sep-2015	Kajaria Ceramics Ltd.	AGM	_	Appoint Dev Datt Rishi as Director	For	For	Dev Datt Rishi is Director (Technical) of the company. His appointment is in-line with the statutory requirements.
Sep-15	7-Sep-2015	KAJARIA CERAMICS Ltd.	AGM	Mgmt	Appoint Dev Datt Rishi as Director (Technical) and fix his remuneration	For	For	The proposed remuneration of \P 7.2 mn for Dev Datt Rishi is in-line with industry peers and commensurate with the size and scale of operations.
Sep-15	7-Sep-2015	KAJARIA CERAMICS Ltd.	AGM	Mgmt	Reappoint H Rathnakar Hegde as an Independent Director for five years	For	For	Harady Rathnakar Hegde is a former Executive Director of Oriental Bank of Commerce. His re-appointment is in-line with the statutory requirements.
Sep-15	7-Sep-2015	KAJARIA CERAMICS Ltd.	AGM	Mgmt	Reappoint Ram Ratan Bagri as an Independent Director for five years	For	For	Ram Ratan Bagri is the MD of Clear Water Limited. His re- appointment is in-line with the statutory requirements.
Sep-15		KAJARIA CERAMICS Ltd.	AGM		Appoint Ms. Sushmita Shekhar as an Independent Director for five years		For	Ms. Sushmita Shekhar is a former Secretary General of the PHD Chamber of Commerce and Industry. Her appointment is in-line with the statutory requirements.
Sep-15	7-Sep-2015	KAJARIA CERAMICS Ltd.	AGM	Mgmt	Approve related party transactions of upto ₹ 9 bn with subsidiaries	For	For	The company proposes to enter into related party transactions of upto ₹ 9 bn with two of its subsidiaries, Cosa Ceramics Private Limited (51%) & Jaxx Vitrified Private Limited (61%), for the purchase of polished vitrified tiles. In FY15, such transactions amounted to ₹ 4.1 bn. None of the promoters or their relatives directly or indirectly hold equity in any of the two subsidiaries. The company has clarified that all the transactions are in the ordinary course of business and will be executed on an arms-length basis.
Sep-15	7-Sep-2015	KAJARIA CERAMICS Ltd.	AGM		Approve ESOP Scheme 2015 of the company		For	The company seeks shareholder approval to grant upto 531,000 stock options to its employees (including employees of subsidiaries). The Nomination and Remuneration Committee will decide the exercise price. The ESOP cost will be spread over the grant period and hence, the impact on net profits per year is expected to be spread across 3-5 years. There will be a nominal dilution of 0.66% for equity shareholders due to the scheme.
Sep-15	8-Sep-2015	PRISM CEMENT Ltd.	AGM	Mgmt	Adoption of financial statements for the year ended 31 March 2015	For	For	Approved as part of routine business activities.
Sep-15	8-Sep-2015	PRISM CEMENT Ltd.	AGM	Mgmt	Reappoint Rajesh G Kapadia as Director	For	For	Approved as part of routine business activities.

Quarter	Meeting Date	Company Name	Type of meetings (AGM/	Proposal by Mgmt or Shareholder	Proposal's description	Investee company's Mgmt Recommendation		Reason supporting the vote decision
Sep-15	8-Sep-2015	PRISM CEMENT Ltd.	AGM	Mgmt	Ratify re-appointment of GM Kapadia & Co as statutory auditors for FY16	For	For	Prism Cement proposes to ratify the appointment of GM Kapadia & Co as statutory auditors for FY16. In the AGM held in July 2014, the company appointed GM Kapadia & Co, in place of NM Raijii & Co, as its statutory auditors for a period of four years subject to ratification every year. Under Companies Act 2013, auditor (re)appointments need annual ratification by shareholders. The ratification of GM Kapadia as statutory auditors is in-line with all statutory requirements.
Sep-15	8-Sep-2015	PRISM CEMENT Ltd.	AGM	Mgmt	Adopt a new set of Articles of Association (AoA) of the company	For	For	With the coming into force of the Companies Act, 2013, several provisions of the existing Articles of Association (AoA) of the company require alteration or deletion. Accordingly, the company has proposed to replace the entire existing AoA. The draft AoA is available at the company's registered office at Hyderabad and on its website.
Sep-15	8-Sep-2015	PRISM CEMENT Ltd.	AGM	Mgmt	Reclassification of authorized share capital of the company and consequent alteration in the Memorandum of Association (MoA) of the company	For	For	Prism Cement's existing authorized share capital comprises preference shares. The company has no plans to issue any preference shares in the future and therefore, it seeks to reclassify the unissued preference shares into equity shares. The company's total authorized share capital will remain unchanged. In order to accommodate the same, the Capital Clause of the MoA must be modified.
Sep-15	8-Sep-2015	PRISM CEMENT Ltd.	AGM	Mgmt	Ratify remuneration aggregating ₹ 825,000 payable to NI Mehta & Co as cost auditor of the company for FY16	For	For	The approval of shareholders - for payment of ₹ 825,000 as remuneration to NI Mehta & Co as cost auditors of the company - is sought in order to ensure compliance with Section 148 of the Companies Act 2013.
Sep-15	8-Sep-2015	PRISM CEMENT Ltd.	AGM	Mgmt	To issue non-convertible debentures upto ₹ 12.5 bn on a private placement basis		For	In July 2014, the shareholders had approved the company's proposal to borrow upto ₹ 25 bn (for details click here). The company has borrowed ₹ 8.0 by way of NCDs. The issuance of these ₹ 12.5 bn debentures, including the existing borrowing, will be carved out of the borrowing limits of the company.
Sep-15	8-Sep-2015	NIIT Ltd.	AGM	Mgmt	(a) Adoption of standalone financial statements for the year ended 31 March 2015; (b) Adoption of consolidated financial statements for the year ended 31 March 2015		For	Approved as part of routine business activities.
Sep-15	8-Sep-2015	NIIT LTD.	AGM	Mgmt	Reappoint P. Rajendran as a director	For	For	P. Rajendran is the Joint Managing Director of NIIT Limited (NIIT). He has been on the board for 25 years. His re-appointment is in-line with all statutory requirements.
Sep-15	8-Sep-2015	NIIT LTD.	AGM	Mgmt	Ratify Price Waterhouse as statutory auditors for FY16	For	For	The ratification in-line with Section 139 of the Companies Act 2013.
Sep-15	8-Sep-2015	NIIT LTD.	AGM	Mgmt	Alter the authorised share capital and amend the Memorandum of Association (MoA) of the company	For	For	The present authorised share capital comprises of equity shares of face value Re. 1.0, ₹ 2.0, and ₹ 10.0. The company proposes to rearrange the authorized share capital so that the equity shares are of the same face value. Accordingly, the authorised share capital will comprise of 393.0 mn equity shares of ₹ 2.0 each, 350.0 mn 8.5% cumulative redeemable preference shares of Re. 1.0 each, and 2.5 mn redeemable preference shares of ₹ 100.0 each. Further, the MoA will be amended to reflect the new authorised share capital.
Sep-15	8-Sep-2015	NIIT LTD.	AGM	Mgmt	Ratify payment of remuneration to cost auditors, Ramanath Iyer & Co., for FY15	For	For	Payment to cost auditors for FY15 aggregated ₹ 0.3 mn (excluding service tax and reimbursement of out-of-pocket expenses) which is commensurate to the size of the company.
Sep-15	8-Sep-2015	NIIT LTD.	AGM	Mgmt	Re-designate Vijay K. Thadani as Managing Director from CEO & Whole- time Director	For	For	At the last AGM, Vijay K. Thadani was reappointed as CEO and Whole-time Director for a period of five years with effect from 1 April 2014. The Board of Directors recently approved certain changes in the roles of the directors. Accordingly, the company seeks approval to re-designate Vijay K. Thadani as Managing Director from CEO and Whole-time Director.
Sep-15	9-Sep-2015	BHARAT PETROLEUM CORPORATION LTD.	AGM	Mgmt	(a) Adoption of standalone financial statements for the year ended 31 March 2015; (b) Adoption of consolidated financial statements for the year ended 31 March 2015		For	Approved as part of routine business activities.
Sep-15	9-Sep-2015	BHARAT PETROLEUM CORPORATION LTD.	AGM	Mgmt	Declare dividend of ₹ 22.5 per share (FV ₹ 10)	For	For	The company proposes to pay dividend of ₹ 22.5 per share (FV ₹ 10.0) up from ₹ 17.0 per share with improving margins. Consequently, the dividend payout ratio stands at ~38%. The company has maintained a high dividend payout ratio in the range of 30% to 40% over last three years.
Sep-15	9-Sep-2015	BHARAT PETROLEUM CORPORATION LTD.	AGM		Reappoint K. K. Gupta as Director		For	K. K. Gupta joined BPCL in 1979 and was the head for three business units viz. Lubes, LPG and Retail. His re-appointment is in- line with all statutory requirements.
Sep-15	9-Sep-2015	BHARAT PETROLEUM CORPORATION LTD.	AGM	Mgmt	Reappoint B. K. Datta as Director	For	For	B. K. Datta joined BPCL in 1979. He was the head of Mumbai refinery and has also headed the Supply Chain Optimisation Function. He was also associated with the Oil Industry and Safety Directorate and Centre for High Technology. His re-appointment is in-line with all statutory requirements.



	1		1 -	1	T	_		
Quarter	Meeting Date	Company Name	Type of meetings (AGM/ EGM)	Proposal by Mgmt or Shareholder	Proposal's description	Investee company's Mgmt Recommendation		Reason supporting the vote decision
Sep-15	9-Sep-2015	BHARAT PETROLEUM CORPORATION LTD.	AGM	Mgmt	To fix remuneration of statutory auditor	For	For	CNK & Associates, LLP and Haribhakti & Co, LLP were appointed as statutory auditors for FY15 by the Comptroller & Auditor General of India (C&AG). The auditors for FY16 will be appointed or reappointed by C&AG. As per Section 142 of the Companies Act, 2013 shareholder approval is required to authorize the board to fix the remuneration of statutory auditors at ₹ 3.6 mn, to be shared in case of joint auditors.
Sep-15	9-Sep-2015	BHARAT PETROLEUM CORPORATION LTD.	AGM	Mgmt	Issuance of non-convertible bonds/ debentures and/or other debt securities on Private Placement Basis		For	The securities issued will be within the overall borrowing limits of the company.
Sep-15	9-Sep-2015	BHARAT PETROLEUM CORPORATION LTD.	AGM	Mgmt	Approve related party transaction being entered into with Bharat Oman Refineries Limited (BORL) for FY16	For	For	BPCL proposes to enter into transactions with BORL for purchase of goods (petroleum products for resale), sale of goods (BPCL imports crude oil for BORL) and rendering of services (interest on loans provided to BORL) amounting to ₹ 335.2 bn in FY16. The proposed transaction is ~14% of FY15 total income and more than 100% of FY15. Networth of the company. We note that the company has sold goods of around ₹ 6.6 bn and ₹ 11.6 bn to BORL in FY15 and FY14 respectively and made purchases of ₹ 296.1 bn and ₹ 309.7 bn from the said entity in FY15 and FY14 respectively. As the transaction is over 10% of consolidated turnover, the company needs to take shareholders' approval in order to ensure compliance with Clause 49 of listing agreement. The transactions are in the ordinary course of business and at arm's length.
Sep-15	9-Sep-2015	BHARAT PETROLEUM CORPORATION LTD.	AGM	Mgmt	Appoint Sushma Taishete as Director	For	For	Sushma Taishete is currently Director in Ministry of Petroleum and Natural Gas. She belongs to civil service batch of 1989. Her appointment is in-line with all statutory requirements.
Sep-15	9-Sep-2015	BHARAT PETROLEUM CORPORATION LTD.	AGM	Mgmt	Ratify payment of remuneration to cost auditors, Rohit & Associates and Musib & Company, for FY16		For	The board has approved the appointment of Rohit & Associates (for Refineries, product pipelines etc) and Musib & Company (for Lube oil blending plants etc.) as Cost Auditors for the year ended 31 March 2016 on a total remuneration of ₹ 320,000 plus applicable taxes and reimbursement of out of pocket expenses.
Sep-15	9-Sep-2015	SHIVAM AUTOTECH LTD.	AGM	Mgmt	Declaration of Dividend on paid-up Equity Share Capital for the financial year ended on March 31, 2015.		For	Approved as part of routine business activities.
Sep-15	9-Sep-2015	SHIVAM AUTOTECH LTD.	AGM	Mgmt	To appoint a director in place of Dr. Anil Kumar Gupta (DIN 02643623), who retires by rotation and being eligible has offered himself for re- appointment.		For	Approved as part of routine business activities.
Sep-15	9-Sep-2015	SHIVAM AUTOTECH LTD.	AGM	Mgmt			For	Approved as part of routine business activities.
Sep-15	9-Sep-2015	SHIVAM AUTOTECH LTD.	AGM	Mgmt	To appoint M/s S.S. Kothari Mehta & Co., Chartered Accountants, New Delhi, the retiring auditors to hold office as Statutory Auditors for Financial Year 2015-16 from the conclusion of this meeting until the conclusion of the next Annual General Meeting and to authorize the Audit Committee to fix their remuneration.		For	Approved as part of routine business activities.
Sep-15	9-Sep-2015	SHIVAM AUTOTECH LTD.	AGM	Mgmt	Revision in the remuneration of Mr. Neeraj Munjal (DIN 00037792), Managing Director of the Company.		For	Approved as part of routine business activities.
Sep-15	9-Sep-2015	SHIVAM AUTOTECH LTD.	AGM	Mgmt	Revision in the remuneration of Mrs. Charu Munjal (DIN 03094545), Whole- time Director of the Company.		For	Approved as part of routine business activities.
Sep-15	9-Sep-2015	SHIVAM AUTOTECH LTD.	AGM	Mgmt	Revision in the remuneration of Dr. Anil Kumar Gupta (DIN 02643623), Whole- time Director of the Company.		For	Approved as part of routine business activities.
Sep-15	9-Sep-2015	SHIVAM AUTOTECH LTD.	AGM	Mgmt		For	For	Approved as part of routine business activities.
Sep-15	9-Sep-2015	SHIVAM AUTOTECH LTD.	AGM		Deletion of other object clause of Memorandum of Association of the Company.	For	For	Approved as part of routine business activities.
Sep-15	9-Sep-2015	SHIVAM AUTOTECH LTD.	AGM		Amendment in liability clause IV of Memorandum of Association of the Company.	For	For	Approved as part of routine business activities.
Sep-15	9-Sep-2015	SHIVAM AUTOTECH LTD.	AGM		Increase in Authorised Share Capital and alteration of Memorandum of Association of the Company.	For	For	Approved as part of routine business activities.
Sep-15	9-Sep-2015	SHIVAM AUTOTECH LTD.	AGM	Mgmt	Adoption of new set of Articles of Association of the Company	For	For	Approved as part of routine business activities.

				1				
Quarter	Meeting Date	Company Name	Type of meetings (AGM/ EGM)	Proposal by Mgmt or Shareholder	Proposal's description	Investee company's Mgmt Recommendation	Vote (For/ Against/ Abstain)	Reason supporting the vote decision
Sep-15	9-Sep-2015	SHIVAM AUTOTECH LTD.	AGM	Mgmt	Approval for Issuance of Bonus Equity Shares.	For	For	Approved as part of routine business activities.
Sep-15	9-Sep-2015	SHIVAM AUTOTECH LTD.	AGM	Mgmt	Adoption of the Balance Sheet, Statement of Profit and Loss, Reports of the Board of Directors and Auditors for the financial year ended March 31, 2015.	For	For	It is part of routine business activity.
Sep-15	9-Sep-2015	ASHOKA BUILDCON LTD.	AGM	Mgmt	Adoption of financial statements for the year ended 31 March 2015	For	For	Approved as part of routine business activity.
Sep-15	9-Sep-2015	ASHOKA BUILDCON LTD.	AGM		Confirm interim dividend of ₹ 0.7 and final dividend of ₹ 0.7 per equity share of face value ₹ 5.0 each	For	For	Approved as part of routine business activity.
Sep-15	9-Sep-2015	ASHOKA BUILDCON LTD.	AGM		Reappoint Ashok Katariya as a Director	For	For	Ashok Katariya is the Chairman of Ashoka Buildcon Limited (Ashoka Buildcon). He is a founder of the company. His re-appointment is inline with all statutory requirements. We approve the same.
Sep-15	9-Sep-2015	ASHOKA BUILDCON LTD.	AGM	Mgmt	Ratify M. P. Chitale & Co. as statutory auditors or FY16	For	For	We are comfortable with the ratification of the statutory auditors.
Sep-15	9-Sep-2015	ASHOKA BUILDCON LTD.	AGM	Mgmt	Reappoint Ashok Katariya as Chairman for a term of five years and fix his remuneration	For	For	His proposed remuneration is in-line with remuneration paid to industry peers and commensurate to the size of the company and complexity of the business. We are fine with the same.
Sep-15	9-Sep-2015	ASHOKA BUILDCON LTD.	AGM	Mgmt	Reappoint Satish Parakh as Managing Director for a term of five years and fix his remuneration	For	For	His proposed remuneration is in-line with remuneration paid to industry peers and commensurate to the size of the company and complexity of the business. We are fine with both.
Sep-15	9-Sep-2015	ASHOKA BUILDCON LTD.	AGM	Mgmt	Reappoint Sanjay Londhe as Whole-time Director for a term of five years and fix his remuneration	For	For	His proposed remuneration is in-line with remuneration paid to industry peers and commensurate to the size of the company and complexity of the business. We are fine with both.
Sep-15	9-Sep-2015	ASHOKA BUILDCON LTD.	AGM	Mgmt	Revise the remuneration to Milapraj Bhansali, Whole-time Director, for FY16	For	For	His proposed remuneration is in-line with remuneration paid to industry peers and commensurate to the size of the company and complexity of the business. We are fine with the same.
Sep-15	9-Sep-2015	ASHOKA BUILDCON LTD.	AGM	Mgmt	Ratify remuneration to cost auditors, C. Y. Associates, for FY16	For	For	Payment to cost auditors for FY16 aggregates ₹ 0.5 mn (excluding service tax and reimbursement of out-of-pocket expenses) which is commensurate to the size of the company.
Sep-15	9-Sep-2015	ASHOKA BUILDCON LTD.	AGM	Mgmt	Approve related party transactions aggregating ₹ 14.1 bn	For	For	These transactions pertain to road maintenance contracts, guarantees given on behalf of the related parties, and loans given to the related parties. The transactions are in the ordinary course of business and at arm's length. We are fine with the same.
Sep-15	9-Sep-2015	SOLAR INDUSTRIES INDIA LTD.	AGM	Mgmt	Ratify Gandhi Rathi & Co as statutory auditors	For	For	Approved as part of routine business activities.
Sep-15	9-Sep-2015	SOLAR INDUSTRIES INDIA LTD.	AGM	Mgmt	Appoint Dr. (Ms.) Madhu Vij as Independent Director for a period of five years	For	For	Approved as part of routine business activities.
Sep-15	9-Sep-2015	SOLAR INDUSTRIES INDIA LTD.	AGM	Mgmt	Adoption of standalone and consolidated financial statements for the year ended 31 March 2015	For	For	Adoption of accounts is a part of regular business operations and we are comfortable with this resolution.
Sep-15	9-Sep-2015	SOLAR INDUSTRIES INDIA LTD.	AGM	Mgmt	Ratification of interim dividend of ₹ 8 per share and declaration of final dividend of ₹ 9 per share (Face Value: ₹ 10)	For	For	The dividend payout ratio for FY15 is 31.6% and we approve the resolution.
Sep-15	9-Sep-2015	SOLAR INDUSTRIES INDIA LTD.	AGM	Mgmt	Reappoint Manish Nuwal as Director	For	For	Manish Nuwal's re-appointment is in-line with the statutory requirements and we approve the resolution.
Sep-15	9-Sep-2015	SOLAR INDUSTRIES INDIA LTD.	AGM	Mgmt	Appoint Anil Kumar Jain as Executive Director in casual vacancy	For	For	Anil Kumar Jain appointment is in-line with the statutory requirements and we approve the resolution.
Sep-15	9-Sep-2015	SOLAR INDUSTRIES INDIA LTD.	AGM	Mgmt	Confirm Dr. (Ms.) Madhu Vij's appointment as an Additional Director from 23 March 2015 till the date of the AGM	For	For	Dr. (Ms.) Madhu Vijs appointment is in-line with the statutory requirements and we approve the resolution.
Sep-15	9-Sep-2015	SOLAR INDUSTRIES INDIA LTD.	AGM	Mgmt	Approve remuneration for Khanuja Patra & Associates, as cost auditor for FY16	For	For	The remuneration of ₹ 100,000 proposed to be paid to the cost auditor in FY16 is reasonable compared to the size and scale of operations and we approve the resolution.
Sep-15	9-Sep-2015	LARSEN TOUBRO LTD.	AGM	Mgmt	Adoption of standalone and consolidated financial statements for the year ended 31 March 2015	For	For	Approved as part of routine business activities.
Sep-15	9-Sep-2015	LARSEN TOUBRO LTD.	AGM	Mgmt	Pay commission of upto 1% of net profits to Non-Executive Directors	For	For	Approved as part of routine business activities.
Sep-15	9-Sep-2015	LARSEN TOUBRO LTD.	AGM	Mgmt	Declare dividend of ₹ 16.25 per share (FV ₹ 2)	For	For	Despite a fall in standalone profits, the dividend per share has increased from ₹ 14.25 to ₹ 16.25 in FY15. Consequently, the payout ratio has improved from 25.5% to 32.5%.
Sep-15	9-Sep-2015	LARSEN TOUBRO LTD.	AGM	Mgmt	Reappoint Sushobhan Sarker as Director	For	For	Sushobhan Sarker is the nominee of Life Insurance Company of India (LIC) on the board. His re-appointment is in-line with the statutory requirements.
Sep-15	9-Sep-2015	LARSEN TOUBRO LTD.	AGM	Mgmt	Not fill casual vacancy caused by the retirement of M.V. Kotwal	For	For	In this case, the board already comprises 18 directors, which is above the normal threshold of 15. Appointing further directors may make it difficult to achieve consensus on critical issues. It is therefore in the best interests of the company to not fill the ensuing vacancy.



			T >					, a
Quarter	Meeting Date	Company Name	Type of meetings (AGM/ EGM)	Proposal by Mgmt or Shareholder	Proposal's description	Investee company's Mgmt Recommendation	Vote (For/ Against/ Abstain)	Reason supporting the vote decision
Sep-15	9-Sep-2015	LARSEN TOUBRO LTD.	AGM	Mgmt	Reappoint Shailendra N Roy as Director	For	For	Shailendra N Roy is Whole-time Director & Senior Executive Vice President (Power, Minerals & Metals) of the company. His re- appointment is in-line with the statutory requirements.
Sep-15	9-Sep-2015	Larsen Toubro Ltd.	AGM	Mgmt	Reappoint R. Shankar Raman as Director	For	For	R. Shankar Raman is Whole-time Director & Chief Financial Officer of the company. His re-appointment is in-line with the statutory requirements.
Sep-15	9-Sep-2015	LARSEN TOUBRO LTD.	AGM	Mgmt	Appoint Akhilesh K Gupta as an Independent Director for five years	For	For	Akhilesh K Gupta is the Executive Chairman of Blackstone Advisors India Pvt. Ltd. His appointment is in-line with the statutory requirements.
Sep-15	9-Sep-2015	LARSEN TOUBRO LTD.	AGM	Mgmt	Appoint Bahram N Vakil as an Independent Director for five years	For	For	Bahram N Vakil is the Founder Partner, AZB & Partners. His appointment is in-line with the statutory requirements.
Sep-15	9-Sep-2015	LARSEN TOUBRO LTD.	AGM	Mgmt	Appoint Thomas Mathew T as an	For	For	Thomas Mathew T is the former Chairman of LIC. His appointment
Sep-15	9-Sep-2015	LARSEN TOUBRO LTD.	AGM	Mgmt	Independent Director for five years Appoint Ajay Shankar as an Independent Director for five years	For	For	is in-line with the statutory requirements. Ajay Shankar is the former Secretary, Department of Industrial Policy & Promotion (DIPP). His appointment is in-line with the statutory requirements.
Sep-15	9-Sep-2015	LARSEN TOUBRO LTD.	AGM	Mgmt	Appoint Subramanian Sarma as Director	For	For	Subramanian Sarma is the CEO and MD of L&T Hydrocarbon Engineering Limited. His appointment is in-line with the statutory requirements.
Sep-15	9-Sep-2015	LARSEN TOUBRO LTD.	AGM	Mgmt	Authorization to issue securities through QIP upto ₹ 36 bn or \$600 mn, whichever is higher	For	For	Based on current market price, the issuance will result in a marginal dilution of 2.1% for existing shareholders. The capital infusion will help L&T fund its growth and expansion plans.
Sep-15	9-Sep-2015	LARSEN TOUBRO LTD.	AGM	Mgmt	Approve private placement of non- convertible debenture (NCD) of upto ₹ 60 bn	For	For	As on 31 March 2015, L&T had a standalone debt of ₹ 129.4 bn and a stable leverage profile with a debt/equity of 0.3x. At a consolidated level, it has a debt of ₹ 905.7 bn, with a debt/equity of 2.2x. It has an outstanding rating of CRISIL AAA/Stable/CRISIL A1+, which denotes highest degree of safety regarding timely servicing of financial obligations. The proposed NCD issue will be within the loverall borrowing limit.
Sep-15	9-Sep-2015	LARSEN TOUBRO LTD.	AGM	Mgmt	Reappoint Sharp & Tannan as joint statutory auditors for two years	For	For	This year, the company is proposing to appoint Deloitte Haskins & Sells LLP as a joint auditor, who will take over the audit responsibilities once the current term of the existing auditor is over in the next AGM. This is in-line with prudent Policy on auditor appointments, wherein a carve-out provision is provided for companies (with vintage auditors) which appoint joint auditors to manage a smooth transition. We recommend voting FOR the resolution, on the understanding that such a transition is in progress.
Sep-15	9-Sep-2015	LARSEN TOUBRO LTD.	AGM	Mgmt	Appoint Deloitte Haskins & Sells LLP as statutory auditors for five years	For	For	The appointment of Deloitte Haskins & Sells LLP is in-line with the statutory requirements.
Sep-15	9-Sep-2015	LARSEN TOUBRO LTD.	AGM	Mgmt	Ratify remuneration for R. Nanabhoy &	For	For	The remuneration of ₹ 800,000 paid to the cost auditor in FY15 is
Sep-15	9-Sep-2015	LARSEN TOUBRO LTD.	AGM	Mgmt	Co, as cost auditor for FY15 Fix remuneration for R. Nanabhoy & Co, as cost auditor for FY16	For	For	reasonable compared to the size and scale of operations. The remuneration of $\overline{\varsigma}$ 1,100,000 proposed to be paid to the cost auditor in FY16 is reasonable compared to the size and scale of operations.
Sep-15	10-Sep-2015	HINDUSTAN PETROLEUM	AGM	Mgmt	Adoption of financial statements for the	For	For	Approved as part of regular business activities.
Sep-15	10-Sep-2015	CORPORATION LTD. HINDUSTAN PETROLEUM CORPORATION LTD.	AGM	Mgmt	year ended 31 March 2015 Declare dividend of ₹ 24.50 per equity share (face value ₹ 10) for FY15	For	For	HPCL proposes to pay a dividend of ₹ 24.50 per share for FY15 (₹ 15.50 per share in FY14). Aggregate dividend outflow for FY15 is ₹ 10 bn, 63.6% higher than the dividend of ₹ 6.1 bn paid in FY14. The dividend payout ratio remains the same at around ~35% in the past two years.
Sep-15	10-Sep-2015	HINDUSTAN PETROLEUM CORPORATION LTD.	AGM	Mgmt	Reappoint KV Rao as Director	For	For	KV Rao is the Whole-time Director (Director–Finance) of HPCL. His re-appointment is in-line with all the statutory requirements.
Sep-15	10-Sep-2015	HINDUSTAN PETROLEUM CORPORATION LTD.	AGM	Mgmt	Reappoint Balraj K Namdeo as Director	For	For	Balraj K Namdeo is the Whole-time Director (Director–Refineries) of HPCL. His re-appointment is in-line with all the statutory requirements.
Sep-15	10-Sep-2015	HINDUSTAN PETROLEUM CORPORATION LTD.	AGM	Mgmt	Fix remuneration for Joint Statutory Auditors for FY16	For	For	CVK Associates and GM Kapadia & Co were appointed as statutory auditors for FY15 by the Comptroller & Auditor General of India (C&AG). Pursuant to Section 139(5) of Companies Act, 2013, the Auditors of a Government Company are to be appointed or reappointed by the Comptroller and Auditor General of India and in terms of Section 142(1) of the Companies Act, 2013, their remuneration has to be fixed by the Company in General Meeting. We observe that the auditors were paid total audit fees of ₹ 2.5 mn in FY15 (excluding tax and reimbursements), compared to ₹ 2.1 mn in FY14, which is commensurate with the size and complexity of the company.
Sep-15	10-Sep-2015	HINDUSTAN PETROLEUM CORPORATION LTD.	AGM	Mgmt	Appoint Yogesh K Gawali as Director	For	For	Yogesh K Gawali is the former executive director, LPG, HPCL. He has over 32 years of experience in Operations, Engineering & Projects, Logistics, Terminals, and LPG. He was appointed as an additional director w.e.f 10 October 2014 and designated as Director-Marketing of HPCL. His appointment is in-line with all the statutory requirements.
Sep-15	10-Sep-2015	HINDUSTAN PETROLEUM CORPORATION LTD.	AGM	Mgmt	Appoint Sandeep Poundrik as Director	For	For	Sandeep Poundrik is the Joint Secretary, Ministry of Refineries. He is a nominee director of the Government of India. His appointment is in-line with all the statutory requirements.

				1				
Quarter	Meeting Date	Company Name	Type of meetings (AGM/ EGM)	Proposal by Mgmt or Shareholder	Proposal's description	Investee company's Mgmt Recommendation	Vote (For/ Against/ Abstain)	Reason supporting the vote decision
Sep-15	10-Sep-2015	HINDUSTAN PETROLEUM CORPORATION LTD.	AGM	Mgmt	Ratify remuneration payable to R Nanabhoy & Co and Rohit J Vora as cost auditors of the company for FY16	For	For	The approval of shareholders - for payment of ₹ 295,000 as remuneration to R Nanabhoy & Co and Rohit J Vora as cost auditors of the company - is sought in order to ensure compliance with Section 148 the Companies Act 2013.
Sep-15	10-Sep-2015	HINDUSTAN PETROLEUM CORPORATION LTD.	AGM	Mgmt	Approve related party transactions with HPCL Mittal Energy Limited (HMEL) of ₹ 241.0 bn for FY15 and ₹ 504.7 bn for FY16	For	For	HMEL is a joint venture of HPCL and Mittal Energy Investments Pte. Ltd. (MEI), Singapore a wholly-owned subsidiary of Mittal Investments S. A. R. L. HPCL holds 48.9% equity in HMEL. HPCL has carried out various transactions with HMEL worth ₹ 241.0 bn in FY15, including purchase of petroleum products of ₹ 240.5 bn. The company now proposes to carry out such transactions with HMEL in FY16. The value of transactions would be ₹ 504.7 bn. HPCL confirms that the transactions carried out/to be carried out with HMEL are at arm's length and in the ordinary course of business.
Sep-15	11-Sep-2015	ORACLE FINANCIAL SERVICES SOFTWARE LTD.	AGM	Mgmt	Adoption of financial statements for the year ended 31 March 2015	For	For	Pertains to regular business activity.
Sep-15	11-Sep-2015	ORACLE FINANCIAL SERVICES SOFTWARE LTD.	AGM	Mgmt	Reappoint Derek H Williams as Director	For	For	Derek H Williams is Executive Vice President of Oracle Corporation. He is non-executive non-independent director of Oracle and represents the promoter group. His re-appointment is in-line with all the statutory requirements.
Sep-15	11-Sep-2015	ORACLE FINANCIAL SERVICES SOFTWARE LTD.	AGM	Mgmt	Reappoint Chaitanya Kamat as Director	For	For	Chaitanya Kamat is MD & CEO of the company. His re-appointment is in-line with all the statutory requirements.
Sep-15	11-Sep-2015	ORACLE FINANCIAL SERVICES SOFTWARE LTD.	AGM	Mgmt	Reappoint Ms. Samantha Wellington as Director	For	For	Ms. Samantha Wellington is Managing Counsel for Oracle Corporation. She is non-executive non-independent director of Oracle and represents the promoter group. Her re-appointment is lin-line with all the statutory requirements.
Sep-15	11-Sep-2015	ORACLE FINANCIAL SERVICES SOFTWARE LTD.	AGM	Mgmt	Confirm the payment of interim dividend and declare final dividend on equity shares for FY15	For	For	Oracle proposes a final dividend of ₹ 180 per share of face value ₹ 5 for the year ended 31 March 2015, in addition to an interim dividend of ₹ 485 per share paid during the year. The dividend, first time in the past nine years, is being paid out of the company's accumulated reserves. Aggregate dividend outflow for FY15 is ₹ 166.3 bn, which is ~6.3 times the net profit of the company.
Sep-15	11-Sep-2015	ORACLE FINANCIAL SERVICES SOFTWARE LTD.	AGM	Mgmt	Ratify SR Batliboi & Associates LLP as statutory auditors for FY16	For	For	Under Section 139 of the Companies Act 2013, an audit firm's tenure may extend to a maximum of two consecutive terms of five years each (maximum 10 years). The Act has given companies a three-year window to comply (before 1 April 2017).
Sep-15	11-Sep-2015	ORACLE FINANCIAL SERVICES SOFTWARE LTD.	AGM	Mgmt	Ratify SR Batliboi & Associates LLP as branch auditors for FY16	For	For	Under Section 139 of the Companies Act 2013, an audit firm's tenure may extend to a maximum of two consecutive terms of five years each (maximum 10 years). The Act has given companies a three-year window to comply (before 1 April 2017).
Sep-15	11-Sep-2015	ORACLE FINANCIAL SERVICES SOFTWARE LTD.	AGM	Mgmt	Appoint Ms. Maria Smith as Director	For	For	Ms. Maria Smith is Vice President, Assistant Corporate Controller and Vice President, Mergers & Acquisitions Integration for Oracle Corporation. She was appointed as an additional director in July 2015. She represents the promoter group. Her appointment is inline with all the statutory requirements.
Sep-15	11-Sep-2015	ORACLE FINANCIAL SERVICES SOFTWARE LTD.	AGM	Mgmt	Appoint Sridhar Srinivasan as Independent Director for a period of five years	For	For	Sridhar Srinivasan is a Senior Advisor with Oliver Wyman, a global Mgmt consulting firm. He is former Managing Director of Citigroup, London. He has over 30 years of experience in the financial services industry. He was appointed as an additional director in July 2015. His appointment is in-line with all the statutory requirements.
Sep-15	12-Sep-2015	REPCO HOME FINANCE LTD.	AGM	Mgmt	Adoption of financial statements for the year ended 31 March 2015	For	For	Approved as part of routine business activity.
Sep-15	,	REPCO HOME FINANCE LTD.	AGM		To declare dividend of ₹ 1.5 per equity share (face value ₹ 10)	For	For	The dividend for the year is ₹ 1.5 per share (face value ₹ 10) and the pay-out ratio is 9.2%.
Sep-15	,	REPCO HOME FINANCE LTD.	AGM		To reappoint B. Anand as director	For	For	B. Anand's re-appointment as director is in-line with all statutory requirements.
Sep-15	12-Sep-2015	REPCO HOME FINANCE LTD.	AGM		To reappoint R Subramanian and Company as statutory auditors for a period of one year		For	Approve the re-appointment of R Subramanian and Co. as Repco's statutory auditors.
Sep-15	·	REPCO HOME FINANCE LTD.	AGM	Mgmt	To appoint (Ms.) Sanjeevanee Kutty as director	For	For	(Ms.) Sanjeevanee Kutty holds the position of Additional Secretary and Financial Advisor - Ministry of Home Affairs, Government of India. Her appointment as director is in-line with all statutory requirements.
Sep-15	·	REPCO HOME FINANCE LTD.	AGM		To appoint L. Munishwar Ganesan as director		For	L. Munishwar Ganesan is a business professional. His appointment as director is in-line with all statutory requirements.
Sep-15	12-Sep-2015	REPCO HOME FINANCE LTD.	AGM	Mgmt	To appoint Dilip Kumar as director	For	For	Dilip Kumar holds the position of Joint Secretary (Rehabilitation Division) - Ministry of Home Affairs, Government of India. His appointment as director is in-line with all statutory requirements.
Sep-15	·	REPCO HOME FINANCE LTD.	AGM		To mortgage, create charge on all or any of the assets of the Company and further issue covenants for negative pledges/lien		For	The resolution enables the company to provide security for its borrowings. Secured loans typically have easier repayment terms, less restrictive covenants, and marginally lower interest rates.
Sep-15	12-Sep-2015	REPCO HOME FINANCE LTD.	AGM	Mgmt	To issue Non-Convertible Debentures (NCD) and Commercial Paper aggregating to ₹ 15.0 bn and ₹ 5.0 bn respectively on private placement basis	For	For	Approved to fund the growth of the company.



				1		_		
Quarter	Meeting Date	Company Name	Type of meetings (AGM/ EGM)	Proposal by Mgmt or Shareholder	Proposal's description	Investee company's Mgmt Recommendation	Vote (For/ Against/ Abstain)	Reason supporting the vote decision
Sep-15	12-Sep-2015	REPCO HOME FINANCE LTD.	AGM	Mgmt	To approve related party transactions with Repco Bank up to ₹ 30.0 bn	For	For	Repco has been entering into contracts and arrangements with its promoter. The transactions are in the nature of availing term loans, overdraft facilities, interest payments, placing short term/long term deposits, receiving interest, paying rent for occupying the Bank's premises.
Sep-15	12-Sep-2015	DIVIS LABORATORIES LTD.	Postal Ballot	Mgmt	Increase in authorised share capital and consequent alteration of Capital Clause of the Memorandum of Association (MoA)	For	For	Approved as part of routine business activities.
Sep-15	12-Sep-2015	DIVIS LABORATORIES LTD.	Postal Ballot	Mgmt	lissue of bonus shares in the ratio of 1:1 through capitalization of securities premium account and/or general reserves	For	For	Approved as part of routine business activities.
Sep-15	12-Sep-2015	JYOTHY LABORATORIES LTD.	Postal Ballot	Mgmt	To amend the Memorandum of Association of the Company	For	For	Jyothy Laboratories Limited ('Jyothy Lab' or 'the Company') purchases raw material "Labsa" for manufacture of soaps and detergents. The price of Labsa is closely linked with the price of crude oil. In order to manage the price risk, the company proposes to hedge/ trade in futures, options and derivatives. Therefore the Company proposes to amend Clause III B of its Memorandum of Association, by inserting new sub clause 5A after the existing sub clause 5 in the Memorandum of Association of the Company.
Sep-15	15-Sep-2015	OIL AND NATURAL GAS CORPORATION LTD.	AGM		Adoption of standalone and consolidated financial statements for the year ended 31 March 2015		For	Approved as part of routine business activities.
Sep-15	15-Sep-2015	OIL AND NATURAL GAS CORPORATION LTD.	AGM	Mgmt	Ratification of interim dividend of ₹ 9 per share and declaration of final dividend of ₹ 0.5 per share (Face Value: ₹ 5)	For	For	ONGC proposes a final dividend of ₹ 0.5 per equity share for FY15. It has already paid two interim dividends of ₹ 4 and ₹ 5 per equity share. The dividend payout ratio for FY15 is 55.0%.
Sep-15	15-Sep-2015	OIL AND NATURAL GAS CORPORATION LTD.	AGM	Mgmt		For	For	Shashi Shanker is the Director (Technology and Field Services) of ONGC Ltd. His re-appointment is in-line with the statutory requirements.
Sep-15	15-Sep-2015	OIL AND NATURAL GAS CORPORATION LTD.	AGM	Mgmt	Fix remuneration for Joint Statutory Auditors for FY16	For	For	Varma & Varma, Khandelwal Jain & Co, Lodha & Co, Mehra Goel & Co and GD Apte & Co were appointed as joint statutory auditors for FY15 by the Comptroller & Auditor General of India (C&AG). As per Section 142 of the Companies Act, 2013, shareholder approval is required to authorize the board to fix the remuneration of statutory auditors at appropriate level. We observe that the auditors were paid total audit fees of ₹ 25.0 mn in FY15 (excluding tax and reimbursements), compared to ₹ 22.9 mn in FY14, which is commensurate with the size and complexity of the company.
Sep-15	15-Sep-2015	OIL AND NATURAL GAS CORPORATION LTD.	AGM	Mgmt	Appoint U. P. Singh as Director	For	For	U. P. Singh is an IAS Officer and is the Additional Secretary (Exploration), Ministry of Petroleum & Natural Gas. He is a Government Nominee Director. His appointment is in-line with the
Sep-15	15-Sep-2015	OIL AND NATURAL GAS	AGM	Mgmt	Appoint Ajay Kumar Dwivedi as Director	For	For	statutory requirements. Ajay Kumar Dwivedi is Director (Exploration) of ONGC Ltd. His
Sep-15	15-Sep-2015	CORPORATION LTD. OIL AND NATURAL GAS CORPORATION LTD.	AGM	Mgmt	Appoint Ms. Atreyee Das as Director	For	For	appointment is in-line with the statutory requirements. Ms. Atreyee Das is from the 1989 batch of Indian Audit and Accounts Service under the C&AG. She is a Government Nominee Director. Her appointment is in-line with the statutory requirements.
Sep-15	15-Sep-2015	OIL AND NATURAL GAS CORPORATION LTD.	AGM	Mgmt	Appoint V. P. Mahawar as Director	For	For	V. P. Mahawar is Director (Offshore) of ONGC Ltd. His appointment is in-line with the statutory requirements.
Sep-15	15-Sep-2015	CORPORATION LID. OIL AND NATURAL GAS CORPORATION LTD.	AGM	Mgmt	Ratify remuneration for six Joint Cost Auditors for FY16	For	For	The board has approved the appointment of Rao Murthy & Associates (Bangalore), R Nanabhoy & Co (Mumbai), R J Goel & Co (Delhi), Shome & Banerjee (Kolkata), Rohit & Associates (Mumbai), and Dhananjay V Joshi & Associates (Pune) as Cost Auditors for the year ended 31 March 2016 on a total remuneration of ₹ 1.9 mn plus applicable taxes and out-of-pocket expenses. The total remuneration proposed to be paid to the cost auditors in FY16 (unchanged from FY15) is reasonable compared to the size and scale of operations.
Sep-15	15-Sep-2015	CHAMBAL FERTILISERS CHEMICALS LTD.	AGM	Mgmt	Ratify S.R. Batliboi & Co. LLP as statutory auditors and to fix their remuneration	For	For	Approved as part of routine business activities.
Sep-15	15-Sep-2015	CHAMBAL FERTILISERS CHEMICALS LTD.	AGM	Mgmt	Ratify appointment of Singhi & Co., as Branch Auditors for Shipping Business	For	For	Approved as part of routine business activities.
Sep-15	15-Sep-2015	CHAMBAL FERTILISERS CHEMICALS LTD.	AGM	Mgmt	Approve payment of commission upto 1% of profits or ₹ 5.0 mn, whichever is lower to Independent Directors for a period of 5 years beginning 2015-16	For	For	Approved as part of routine business activities.
Sep-15	15-Sep-2015	CHAMBAL FERTILISERS CHEMICALS LTD.	AGM	Mgmt	Reappoint Anil Kapoor as Managing Director for two years from 16 February 2015 and to fix his remuneration	For	For	Approved as part of routine business activities.
Sep-15	15-Sep-2015	CHAMBAL FERTILISERS CHEMICALS LTD.	AGM	Mgmt	Ratify remuneration of ₹ 0.1 mn payable to cost auditors, K. G. Goyal & Associates	For	For	Approved as part of routine business activities.

	1	T	T =	1	Т	_	1	
Quarter	Meeting Date	Company Name	Type of meetings (AGM/ EGM)	Proposal by Mgmt or Shareholder	Proposal's description	Investee company's Mgmt Recommendation	Vote (For/ Against/ Abstain)	Reason supporting the vote decision
Sep-15	15-Sep-2015	CHAMBAL FERTILISERS CHEMICALS LTD.	AGM	Mgmt	Approve slump sale and transfer of textile business, Birla Textiles Mills (BTM) to Sutlej Textiles and Industries Ltd. (STIL) at an enterprise value of ₹ 2.3 bn		For	Approved as part of routine business activities.
Sep-15	15-Sep-2015	CHAMBAL FERTILISERS CHEMICALS LTD.	AGM	Mgmt	Approve revised CFCL Employees Stock Option Scheme 2010 ("ESOS 2010") and implementation of ESOS 2010 through CFCL Employees Welfare Trust		For	Approved as part of routine business activities.
Sep-15	15-Sep-2015	CHAMBAL FERTILISERS CHEMICALS LTD.	AGM	Mgmt	Approve acquisition of equity shares of the Company by CFCL Employees Welfare Trust ("Trust") from secondary market and grant of loan to the Trust		For	Approved as part of routine business activities.
Sep-15	15-Sep-2015	CHAMBAL FERTILISERS CHEMICALS LTD.	AGM	Mgmt	Approve Private placement of Non- Convertible Debentures upto ₹ 10 bn	For	For	Approved as part of routine business activities.
Sep-15	15-Sep-2015	CHAMBAL FERTILISERS CHEMICALS LTD.	AGM	Mgmt	a. Adoption of financial statements for the year ended 31 March 2015; b. Adoption of consolidated financial statements for the year ended 31 March 2015		For	Adoption of accounts is a part of regular business operations and we are comfortable with this resolution.
Sep-15	,	CHAMBAL FERTILISERS CHEMICALS LTD.	AGM		Declare equity dividend of ₹ 1.9 per share (Face Value: ₹ 10)		For	Despite a 30% fall in profits from FY14, Chambal Fertilizers and Chemicals Ltd. (CFCL) has maintained its dividend payout at ₹ 1.9 per share for FY15; same as that in FY13 and FY14. Dividend payment has been constant with falling profitability over the last three years. Dividend payout ratio is ranges from 30% in FY13 to 40% in FY15; due to falling profits. We approve the same.
Sep-15	,	CHAMBAL FERTILISERS CHEMICALS LTD.	AGM		Reappoint Saroj Kumar Poddar as Director		For	Saroj Kumar Poddar's re-appointment is in-line with all the statutory requirements and we approve the same.
Sep-15	15-Sep-2015	CHAMBAL FERTILISERS CHEMICALS LTD.	AGM		Appoint Aditya Narayan as Independent Director for a period of three years till the 2018 AGM		For	Aditya Narayan's appointment is in-line with all the statutory requirements and we approve the same.
Sep-15	15-Sep-2015	CHAMBAL FERTILISERS CHEMICALS LTD.	AGM	Mgmt	Adoption of new Articles of Association in-line with Companies Act 2013	For	For	With the coming into force of the Companies Act, 2013, several regulations of the existing AoA of the Company require alteration or deletion. Accordingly, the Company has proposed to replace the lentire existing AoA by a set of new Articles. We approve the same.
Sep-15	15-Sep-2015	JKUMAR INFRAPROJECTS LTD.	AGM	Mgmt	Adoption of financial statements for the year ended 31 March 2015	For	For	Approved as part of routine business activities.
Sep-15	15-Sep-2015	JKUMAR INFRAPROJECTS LTD.	AGM	Mgmt	Declare dividend of ₹ 4 per share (FV ₹ 10)	For	For	Approved as part of routine business activities.
Sep-15	15-Sep-2015	JKUMAR INFRAPROJECTS LTD.	AGM	Mgmt	Reappoint Kamal J. Gupta as Director	For	For	Kamal J. Gupta is part of the promoter group and the Managing Director of the company. His re-appointment is in-line with the statutory requirements. Approved.
Sep-15	15-Sep-2015	JKUMAR INFRAPROJECTS LTD.	AGM	Mgmt	Reappoint Gupta Saharia & Co as statutory auditor for one year	For	For	Under the Companies Act 2013, an audit firm/network's tenure may extend to a maximum of two consecutive terms of five years each (maximum 10 years). We approve to reappoint Gupta Saharia & Co as statutory auditor for one year.
Sep-15	15-Sep-2015	JKUMAR INFRAPROJECTS LTD.	AGM	Mgmt	Fix remuneration for Kirit Mehta & Co, as cost auditor for FY16	For	For	The remuneration proposed to be paid to the cost auditor in FY16 is reasonable compared to the size and scale of operations.
Sep-15	15-Sep-2015	JKUMAR INFRAPROJECTS LTD.	AGM	Mgmt	Sub-division of one equity share of face value ₹ 10.0 each into two equity shares of ₹ 5.0 each		For	The sub-division of equity shares will increase the liquidity of the company's stock. We approve the same.
Sep-15	15-Sep-2015	JKUMAR INFRAPROJECTS LTD.	AGM	Mgmt	Alteration of Capital Clause of the Memorandum of Association (MoA)	For	For	The capital clause of the MoA needs to be altered to facilitate the sub-division of equity shares. We approve the same.
Sep-15	15-Sep-2015	JKUMAR INFRAPROJECTS LTD.	AGM	Mgmt	Authorization to issue equity linked securities of upto ₹ 6.5 bn	For	For	Nature of the business requires compnay to take enabling resolution to raise equity. We are fine with the same.
Sep-15	15-Sep-2015	POWER GRID CORPORATION OF INDIA LTD.	AGM	Mgmt	Adoption of financial statements for the year ended 31 Mar 2015	For	For	Approved as part of regular business activities.
Sep-15		POWER GRID CORPORATION OF INDIA LTD.	AGM	Mgmt	Confirm interim dividend of ₹ 0.7 per share and declare final dividend of ₹ 1.3 per equity share (FV ₹ 10)		For	Despite a 10.7% increase in profits over FY14, Power Grid Corporation Ltd. (PGCL) has reduced its dividend payout to ₹ 2.0 per share for FY15; 22.5% down from ₹ 2.6 per share in FY14. Dividend payout ratio ranges from 35% in FY13 and FY14 to 25% in FY15 despite improving profitability.
Sep-15	15-Sep-2015	POWER GRID CORPORATION OF INDIA LTD.	AGM	Mgmt	Reappoint Ravi P. Singh as Director	For	For	Ravi P. Singh is Director (Personnel) of PGCL. His re-appointment is in-line with all the statutory requirements.
Sep-15	15-Sep-2015	POWER GRID CORPORATION OF INDIA LTD.	AGM	Mgmt	Reappoint R. P. Sasmal as Director	For	For	R. P. Sasmal is Director (Operations) of PGCL. His re-appointment is in-line with all the statutory requirements.
Sep-15	,	POWER GRID CORPORATION OF INDIA LTD.	AGM		To fix remuneration for S. K. Mittal & Co., R. G. N. Price & Co., Kothari & Co. and Parakh & Co. as statutory auditors for FY16		For	The auditors in the company are appointed by the Comptroller & Auditor General of India (CAG). The remuneration for these auditors will be fixed by the board. In FY15, the auditors were paid an aggregate remuneration of ₹ 17.2 mn, which is reasonable given the size and scale of operations of PGCL.
Sep-15	15-Sep-2015	POWER GRID CORPORATION OF INDIA LTD.	AGM	Mgmt	Ratify remuneration of ₹ 110,000 to K. G. Goyal & Associates and ₹ 100,000 to R. M. Bansal & Co. as joint cost auditors for FY15-16		For	To comply with Rule 14 of Companies (Audit and Auditors) Rules 2014, the Company seeks approval from shareholders to ratify the remuneration payable to the cost auditors for 2015-16. The company proposes a remuneration of ₹ 110,000 to K. G. Goyal & Associates and ₹ 100,000 to R. M. Bansal & Co. as joint cost auditors for FY15-16. The aggregate remuneration of ₹ 210,000 is reasonable compared to the size and scale of operations of PGCL.



			 	1			[a)
Quarter	Meeting Date	Company Name	Type of meetings (AGM/ EGM)	Proposal by Mgmt or Shareholder	Proposal's description	Investee company's Mgmt Recommendation		Reason supporting the vote decision
Sep-15	·	POWER GRID CORPORATION OF INDIA LTD.	AGM	Mgmt	Approve enhancement in borrowing limits from ₹ 1300 bn to ₹ 1500 bn		For	The total amount of loans drawn and tied up to be drawn along with those to be tied up, will exceed the existing borrowing limit of ₹ 1,300 bn and would be around ₹ 1,500 bn. The funds will be used for capex and to extend loans to its project SPVs. The company currently has a debt of ₹ 950 bn, as against a networth of ₹ 381. 7 bn. Debt-equity is at 2.5x and debt/EBIDTA at 6.2x. While the leverage ratios are on the higher side, PGCL's bank facilities are rated CRISIL AAA / Stable/ CRISIL A1+, ICRA AAA/ICRA A1+, which denotes highest degree of safety regarding timely servicing of financial obligations. The rating also reflects Government's equity support and financial guarantees towards the company.
Sep-15	·	POWER GRID CORPORATION OF INDIA LTD.	AGM		To raise funds upto ₹ 140 bn in INR or foreign currency through issue of bonds by way of private placement during the FY2016-17, in upto eight tranches with each tranche upto ₹ 20 bn with / without Green Shoe Option		For	PGCL proposes to enhance its borrowing limit to ₹ 1500 bn in Resolution #7. Of this ₹ 151. 7 bn is earmarked towards raising secured / unsecured, non-convertible, noncumulative, redeemable, taxable/tax-free Bonds under private placement / Term Loans / Term loan in the form of Line of Credit / ECB / FCB / Multilateral funding / Suppliers credit in one or more tranches depending upon the requirement of funds during FY16-17. Of this the company proposes to raise ₹ 140 bn through issue of Bonds on a private placement basis. We view this as an operational decision and recommends approval for the resolution.
Sep-15 Sep-15		BAYER CROPSCIENCE LTD. BAYER CROPSCIENCE LTD.	AGM AGM		Reappoint Kaikobad B Mistry as Director Reappoint Price Waterhouse as statutory		For For	Approved as part of routine business activities. Approved as part of routine business activities.
ı '	· ·				auditors for FY16			
Sep-15		BAYER CROPSCIENCE LTD.	AGM		Payment of commission upto 1% of net profit to non-executive directors		For	Approved as part of routine business activities.
Sep-15	15-Sep-2015	BAYER CROPSCIENCE LTD.	AGM	Mgmt	Approve remuneration aggregating ₹ 0.53 mn payable to NI Mehta & Co as	For	For	Approved as part of routine business activities.
Sep-15	15-Sep-2015	BAYER CROPSCIENCE LTD.	AGM	Mgmt	cost auditor of the company for FY16 Revise remuneration of Dr. Thomas Hoffmann as Executive Director and Chief Financial Officer (ED&CFO) with	For	For	Approved as part of routine business activities.
Sep-15	15-Sep-2015	BAYER CROPSCIENCE LTD.	AGM	Mgmt	effect from 1 April 2015 Adoption of financial statements for the year ended 31 March 2015	For	For	Adoption of accounts is a part of regular business operations and we are comfortable with this resolution.
Sep-15	15-Sep-2015	BAYER CROPSCIENCE LTD.	AGM	Mgmt	Declare dividend of ₹ 17 per equity share (FV ₹ 10) for FY15	For	For	The dividend payout ratio for FY15 is 24% (8% in FY14). We approve the resolution.
Sep-15	15-Sep-2015	BAYER CROPSCIENCE LTD.	AGM	Mgmt	Appoint Dr. Regine Juergens as Director	For	For	Dr. Regine Juergens appointment is in-line with all the statutory requirements and we approve the same.
Sep-15	15-Sep-2015	BAYER CROPSCIENCE LTD.	AGM	Mgmt	Approve transaction of upto ₹ 18 bn each year with Bayer CropScience AG, Germany	For	For	The company confirms that the proposed transaction is at arm's length and in the ordinary course of business and we approve the resolution.
Sep-15	15-Sep-2015	BAYER CROPSCIENCE LTD.	AGM	Mgmt	Approve transaction of upto ₹ 5.5 bn each year with Bayer BioScience Private Limited (BBPL)		For	The company confirms that the proposed transaction is at arm's length and in the ordinary course of business and we approve the resolution.
Sep-15 Sep-15		GAIL (INDIA) LTD. GAIL (INDIA) LTD.	AGM AGM		To reappoint M Ravindran as Director To reappoint Dr. Ashutosk Karnatak as	For For	For For	Approved as part of routine business activities. Approved as part of routine business activities.
<u>'</u>	,	GAIL (INDIA) LTD.	AGM		Director To approve the remuneration of joint		For	Approved as part of routine business activities.
Зер-13			Adivi		statutory auditors – GS Mathur & Co and OP Bagla & Co			
Sep-15	16-Sep-2015	GAIL (INDIA) LTD.	AGM	Mgmt	To appoint Subir Purkayastha as a Whole-time Director (Finance) and Chief	For	For	Approved as part of routine business activities.
Sep-15	16-Sep-2015	GAIL (INDIA) LTD.	AGM	Mgmt	Financial Officer of the Company Adoption of Financial Statements for the period ended 31 March 2015	For	For	Approved as part of regular business activities.
Sep-15	16-Sep-2015	GAIL (INDIA) LTD.	AGM	Mgmt	To confirm the payment of interim dividend of ₹ 3 & declare final dividend of ₹ 3 per equity share of ₹ 10 each	For	For	Dividend payout is fine given the current earnings trajectory.
Sep-15	16-Sep-2015	GAIL (INDIA) LTD.	AGM	Mgmt	To ratify the remuneration of ₹ 0.9 mn to Cost Auditors	For	For	The proposed compensation is reasonable.
Sep-15	16-Sep-2015	GAIL (INDIA) LTD.	AGM	Mgmt	To ratify related party transaction of ₹ 215 bn and enter into new transactions	For	For	These are part of ordinary business activities.
Sep-15	16-Sep-2015	GAIL (INDIA) LTD.	AGM	Mgmt	upto ₹ 250 bn with Petronet LNG LTD. Issuance of non-convertible bonds upto ₹ 25.0 bn and Foreign Currency Bonds		For	This is within their borrowing limit.
Sep-15	16-Sep-2015	SUPREME INDUSTRIES LTD.	AGM	Mgmt	upto USD750 mn (Rs.45.0 bn) Reappoint Chhogmal & Co as statutory	For	For	Approved as part of routine business activities.
Sep-15	16-Sep-2015	SUPREME INDUSTRIES LTD.	AGM	Mgmt	auditor for one year Ratify M.P Taparia as MD for a further	For	For	Approved as part of routine business activities.
Sep-15	16-Sep-2015	SUPREME INDUSTRIES LTD.	AGM	Mgmt	period of five years Ratify S.J Taparia as Executive Director	For	For	Approved as part of routine business activities.
					for a further period of five years			

Quarter	Meeting Date	Company Name	Type of meetings (AGM/ EGM)	Proposal by Mgmt or Shareholder	Proposal's description	Investee company's Mgmt Recommendation	Vote (For/ Against/ Abstain)	Reason supporting the vote decision
Sep-15	16-Sep-2015	SUPREME INDUSTRIES LTD.	AGM	Mgmt	Increase in Foreign Institutional Investor (FII) holding limit from 24% to 30%	For	For	Approved as part of routine business activities.
Sep-15	16-Sep-2015	SUPREME INDUSTRIES LTD.	AGM	Mgmt	Authorize board to fix remuneration for Kishore Bhatia & Associates, as cost auditor for FY16		For	Approved as part of routine business activities.
Sep-15	16-Sep-2015	SUPREME INDUSTRIES LTD.	AGM	Mgmt	Adoption of financial statements for the year ended 30 June 2015		For	Adoption of accounts is a part of regular business operations and we are comfortable with this resolution.
Sep-15	16-Sep-2015	SUPREME INDUSTRIES LTD.	AGM	Mgmt	Ratify interim dividend of \ref{thmos} 2 per share and declare final dividend of \ref{thmos} 7 per share (FV \ref{thmos} 2)	For	For	The total dividend per share has increased from \mathfrak{T} 8 to \mathfrak{T} 9 in FY15. The payout ratio has been maintained at ~42%. We approve the same.
Sep-15	16-Sep-2015	SUPREME INDUSTRIES LTD.	AGM	Mgmt	Reappoint V. K. Taparia as Director	For	For	V. K. Taparia is part of the promoter group and an executive director of the company. His re-appointment is in-line with the statutory requirements and we approve the same.
Sep-15	16-Sep-2015	SUPREME INDUSTRIES LTD.	AGM	Mgmt	Appoint Rajeev M. Pandia as an Independent Director for five years	For	For	Rajeev M. Pandia is the Director – Global Markets of SI Group, USA. His appointment is in-line with the statutory requirements and we approve the same.
Sep-15	16-Sep-2015	SUPREME INDUSTRIES LTD.	AGM	Mgmt	Appoint Ramanathan Kannan as an Independent Director for five years	For	For	Ramanathan Kannan is the Director of IFMR, Chennai. His appointment is in-line with the statutory requirements and we approve the same.
Sep-15	17-Sep-2015	DR. REDDYS LABORATORIES LTD.	Postal Ballot	Mgmt	Adopt new Articles of Association (AoA)	For	For	Approved as part of routine business activities.
Sep-15	18-Sep-2015	Sharda Cropchem Limited	AGM	Mgmt	Appoint SRBC & Co. LLP as auditors for three years and fix their remuneration	For	For	Approved as part of routine business activities.
Sep-15	18-Sep-2015	Union Bank of India	EGM	Mgmt	Approve fund raising upto ₹ 10.8 bn through preferential allotment of shares to Government of India (GoI)	For	For	Union Bank had a capital adequacy ratio of 10.2% (Tier 1 capital of 7.5%) as on 31 March 2015. This had dipped further to 10.14% (Tier 1 capital of 7.46%) as on 30 June 2015. The Basel III regulations require that the bank should maintain a minimum Tier 1 ratio of 7.625% & overall capital adequacy ratio of 9.625% by 31 March 2016. Therefore, in order to maintain its capital adequacy and support balance sheet growth, the bank proposes to raise upto ₹ 10.8 bn by issuing 51.8 mn shares at ₹ 208.5 per share (CMP = ₹ 175) to Gol. Post issue, government holding will increase from 60.47% to 63.45%, resulting in a dilution of 7.5% for existing shareholders.
Sep-15	18-Sep-2015	Sharda Cropchem Limited	AGM	Mgmt	Adoption of financial statements for the year ended 31 March 2015	For	For	Adoption of accounts is a part of regular business operations and we are comfortable with this resolution.
Sep-15	18-Sep-2015	Sharda Cropchem Limited	AGM	Mgmt	Adoption of Consolidated financial statements for the year ended 31 March 2015	For	For	Adoption of accounts is a part of regular business operations and we are comfortable with this resolution.
Sep-15	18-Sep-2015	Sharda Cropchem Limited	AGM	Mgmt	To declare dividend of ₹ 2.5 per equity share of face value ₹ 10.0	For	For	The dividend outflow on account of dividend distribution tax will be ₹ 271.4 mn. The payout ratio for the year is 27.8%. We approve the same.
Sep-15	18-Sep-2015	Sharda Cropchem Limited	AGM	Mgmt	Reappoint Manish R Bubna as Director	For	For	Manish Bubna is a promoter director. His re-appointment is in-line with all the statutory requirements and we approve the same.
Sep-15	18-Sep-2015	JINDAL SAW LTD.	AGM	Mgmt	Adoption of financial statements for the year ended 31 March 2015	For	For	Approved as part of routine business activities.
Sep-15	18-Sep-2015	JINDAL SAW LTD.	AGM	Mgmt	Declare equity dividend of ₹ 1 per share (Face Value: ₹ 2)	For	For	Approved as part of routine business activities.
Sep-15	18-Sep-2015	JINDAL SAW LTD.	AGM	Mgmt	Approval and Adoption of New Articles of Association of the Company	For	For	Approved as part of routine business activities.
Sep-15	·	JINDAL SAW LTD.	AGM		Reappoint Sminu Jindal as Director	For	For	Sminu Jindal is the Managing Director of JSL. She is the daughter of promoter Prithvi Raj Jindal. Her re-appointment is in-line with all the statutory requirements. We are fine with the same.
Sep-15	,	JINDAL SAW LTD.	AGM		Reappoint Neeraj Kumar as Director	For	For	Neeraj Kumar is the Group CEO & Whole-time Director of JSL. His re-appointment is in-line with all the statutory requirements. We are fine with the same.
Sep-15	,	JINDAL SAW LTD.	AGM	Mgmt	Reappointment of N. C. Aggarwal & Co as statutory auditors		For	Under Section 139 of the Companies Act 2013; an audit firm's tenure may extend to a maximum of two consecutive terms of five years each (maximum 10 years). We are fine with re-appointment of N. C. Aggarwal & Co as statutory auditors.
Sep-15	18-Sep-2015	JINDAL SAW LTD.	AGM	Mgmt	Appoint Abhiram Tayal as Independent Director for a period of five years upto the AGM of FY2020		For	His re-appointment is in-line with all the statutory requirements. We are fine with the same.
Sep-15	·	JINDAL SAW LTD.	AGM	Mgmt	Reappoint Hawa Singh Chaudhary as a Whole-time Director for a period of 2 years from 01 November 2015 and to fix his remuneration		Against	H. S. Chaudhary's attendance levels still continue to remain low. Based on the remuneration paid to him in the past, we believe the proposed remuneration is commensurate with the size and complexity of the business. However since both resolutions are clubbed, we vote against H. S. Chaudhry's remuneration.
Sep-15		JINDAL SAW LTD.	AGM		Ratify remuneration of ₹ 1.0 mn payable to R. J. Goel & Co., Cost Accountants		For	Approved as regular business activity.
Sep-15	18-Sep-2015	JINDAL SAW LTD.	AGM	Mgmt	To issue NCDs or bonds upto ₹ 10.0 bn within the overall borrowing limits of the Company		For	The NCDs / Bonds issued on a private placement basis will be within the overall borrowing limits of the company. We are fine with the same.
Sep-15	18-Sep-2015	JINDAL SAW LTD.	AGM	Mgmt	To issue securities for an amount not exceeding ₹ 10 bn by way of QIP to QIBs	FOr	For	While the proposed dilution is very high, JSL needs the funds for its ongoing capex and also needs funds to reduce is huge debt burden. The holdings of all shareholders including the promoters will be diluted equally. We are fine with the same.



Quarter	Meeting Date	Company Name	Type of meetings (AGM/ EGM)	Proposal by Mgmt or Shareholder	Proposal's description	Investee company's Mgmt Recommendation		Reason supporting the vote decision
Sep-15	·	JINDAL SAW LTD.	AGM	Mgmt	To issue securities for an amount not exceeding US\$ 150 mn by way of ADR / GDR / FCCBs		For	JSL needs the funds for its ongoing capex and also needs funds to reduce is huge debt burden. We are fine with the same.
Sep-15	18-Sep-2015	8K MILES SOFTWARE SERVICES LTD.	AGM	Mgmt	Reappoint GHG Associates as statutory auditors for six years	For	For	Approved as part of routine business activities.
Sep-15	18-Sep-2015	8K MILES SOFTWARE SERVICES LTD.	AGM	Mgmt	Increase authorized share capital and alter charter documents	For	For	Approved as part of routine business activities.
Sep-15	18-Sep-2015	8K MILES SOFTWARE SERVICES LTD.	AGM	Mgmt	Amend Articles of Association of the company to align with Companies Act 2013	For	For	Approved as part of routine business activities.
Sep-15	18-Sep-2015	8K MILES SOFTWARE SERVICES LTD.	AGM	Mgmt	Issue securities of upto ₹ 5 bn	For	For	Approved as part of routine business activities.
Sep-15	18-Sep-2015	8K MILES SOFTWARE SERVICES LTD.	AGM	Mgmt	Adoption of financial statements for the year ended 31 March 2015	For	For	Adoption of accounts is a part of regular business operations and we are comfortable with this resolution.
Sep-15	18-Sep-2015	BK MILES SOFTWARE SERVICES LTD. 8K MILES SOFTWARE SERVICES LTD.		Mgmt	Reappoint Ms. Padmini Ravichandran as Independent Director		Against Against	J. Gurumurthi, 61, was appointed on the board as an Independent Director on 21 February 2014. His re-appointment is not inline with the statutory requirements on the following counts: □ Under Section 102(2) of Companies Act 2013, appointment of independent directors must be categorized under 'Special Business'. However, the company has put up the resolution under 'Ordinary Business'. Under Section 149(13) of the Companies Act 2013, independent directors must be appointed for a specific term. However, the company has not specified the duration of his proposed term. □ As per the Act, independent directors are not liable to retire by rotation. In the last AGM, the company appointed him as an independent director is retiring by rotation. In this AGM, given that no other director is retiring by rotation (which is a statutory requirement under section 152 of Companies Act 2013), it is not clear whether he will be liable to retire by rotation. □ Apart from his educational qualifications, the company has not provided details on his background and work experience in the explanatory statement. Ms. Padmini Ravichandran, 50, was appointed on the board as an Independent Director on 31 August 2010. Her re-appointment is not in-line with the statutory requirements on the following counts: □ Under Section 102(2) of Companies Act 2013, appointment of independent directors must be categorized under 'Special
Sep-15	18-Sep-2015	8K MILES SOFTWARE SERVICES LTD.	AGM	Mgmt	Appoint Lakshmanan Kannappan as Director	For	For	Business'. However, the company has put up the resolution under "Ordinary Business'. □ Under Section 149(13) of the Companies Act 2013, independent directors must be appointed for a specific term. However, the company has not specified the duration of her proposed term. □ As per the Act, independent directors are not liable to retire by rotation. In the last AGM, the company reappointed her as an independent director retiring by rotation. In this AGM, given that no other director is retiring by rotation (which is a statutory requirement under section 152 of Companies Act 2013), it is not clear whether she will be liable to retire by rotation. □ Apart from his educational qualifications, the company has not provided details on her background and work experience in the explanatory statement. Lakshmanan Kannappan is the COO and Head of the Cloud business for 8K Miles. His appointment is in-line with the statutory
Sep-15	19-Sep-2015	SUPRAJIT ENGINEERING LTD.	AGM	Mgmt	Reappointment of Varma & Varma as	For	For	requirements and we approve the same. Approved as part of routine business activities.
Sep-15	·	Suprajit Engineering Ltd.	AGM	Mgmt	statutory auditors for two years Ratify remuneration of ₹ 85,000 mn payable to G N V and Associates, Cost		For	Approved as part of routine business activities.
Sep-15	19-Sep-2015	Suprajit Engineering Ltd.	AGM	Mgmt	Accountants for FY2015-16 Reappoint B. S. Patil as Independent Director for a period of five years upto 2 February 2020	For	For	Approved as part of routine business activities.
Sep-15	19-Sep-2015	Suprajit Engineering Ltd.	AGM	Mgmt		For	For	Approved as part of routine business activities.
Sep-15	19-Sep-2015	SUPRAJIT ENGINEERING LTD.	AGM	Mgmt	Approve payment of commission to non-executive directors upto 1% of net profits commencing 1 April 2015	For	For	Approved as part of routine business activities.
Sep-15	19-Sep-2015	SUPRAJIT ENGINEERING LTD.	AGM	Mgmt	Adoption of financial statements for the year ended 31 March 2015	For	For	Adoption of accounts is a part of regular business operations and we are comfortable with this resolution.
Sep-15	19-Sep-2015	SUPRAJIT ENGINEERING LTD.	AGM	Mgmt	Reappoint Dr. Supriya A. Rai as Director	For	For	Dr. Supriya A. Rai's re-appointment is in-line with all the statutory requirements and we approve the same.
Sep-15	19-Sep-2015	SUPRAJIT ENGINEERING LTD.	AGM	Mgmt	Confirm payment of interim dividend of ₹ 0.45 per share and declare final dividend of ₹ 0.50 per share (Face Value: ₹ 1)	For	For	Despite a 6.4% drop in profits from FY14, Suprajit Engineering Ltd. (SEL) has maintained its dividend payout at ₹ 0.95 per share (of face value ₹ 1). Total dividend outgo is ₹ 135.0 mn for FY15. Dividend payout ratio has improved from 28% in FY14 to 30.3% due to falling profitability. We approve the resolution.

	1	T		ı				
Quarter	Meeting Date	Company Name	Type of meetings (AGM/ EGM)	Proposal by Mgmt or Shareholder	Proposal's description	Investee company's Mgmt Recommendation	Vote (For/ Against/ Abstain)	Reason supporting the vote decision
Sep-15	19-Sep-2015	SUPRAJIT ENGINEERING LTD.	AGM	Mgmt	Reappoint Suresh Shetty as Independent Director for a period of five years upto 2 February 2020	For	For	Suresh Shetty's re-appointment is in-line with all the statutory requirements and we approve the same.
Sep-15	19-Sep-2015	GRASIM INDUSTRIES LTD.	AGM	Mgmt	Ratify part remuneration to Thomas Varghese, Whole-time Director of Grasim Bhiwani Textiles Limited (GBTL), a wholly owned subsidiary	For	For	Thomas Varghese is the Business Head for the Aditya Birla Group's textiles, acrylic fibre, and overseas spinning businesses. He is an engineering graduate from IIT Delhi and an AMP Harvard Alumni. GBTL had appointed Thomas Varghese as its Whole-time Director (WTD) with effect from 1 April 2014 for a period of three years. He tendered his resignation as a WTD of GBTL with effect from 30 June 2015. However, he continues as a senior Mgmt employee of Grasim. Due to inadequate profits in GBTL, the company seeks shareholder approval to pay Thomas Varghese a sum not exceeding ₹ 37.5 mn through Grasim for the period 1 April 2014 to 30 June 2015. The effective total remuneration to Thomas Varghese for FY15 is ₹ 42.0 mn. This is 11.3x Grasim's median employee remuneration.
Sep-15	19-Sep-2015	GRASIM INDUSTRIES LTD.	AGM	Mgmt	Appoint Sushil Agarwal as Whole-time Director and Chief Financial Officer and fix his remuneration	For	For	Sushil Agarwal's FY15 remuneration from ABNL was ₹ 29.9 mn (including performance bonus of ₹ 12.5 mn). The proposed remuneration to Sushil Agarwal sums up to ₹ 46.1 mn (assuming the upper limit of performance bonus). The fixed component of the proposed remuneration represents an increase of 9% over that paid by ABNL in FY15. A large proportion of Sushil Agarwal's remuneration is linked to performance.
Sep-15	19-Sep-2015	GRASIM INDUSTRIES LTD.	AGM	Mgmt	Approval to keep registers and records in the office of the Registrar and Share Transfer Agent of the company	For	For	The company has recently appointed Sharepro Services (India) Private Limited as its Registrar and Transfer Agent (RTA), effective from 1 October 2015. The company proposes to keep the registers, documents, and other records of the company at the RTA office instead of its registered office in Ujjain, Madhya Pradesh. The RTA's office is situated at 13AB, Samhita Warehousing Complex, 2nd Floor, Sakinaka Telephone Exchange Lane, Off Andheri-Kurla Road, Sakinaka, Andheri (East), Mumbai – 400 072.
Sep-15	19-Sep-2015	Grasim industries Ltd.	AGM		 a) Adoption of standalone financial statements for the year ended 31 March 2015. b) Adoption of consolidated financial statements for the year ended 31 March 2015 		For	We approve the resolution for adoption of financial statement as it is a part of regular business activity.
Sep-15	19-Sep-2015	Grasim industries Ltd.	AGM	Mgmt	Declare dividend of ₹ 18.0 per equity share of face value ₹ 10.0 each	For	For	The total dividend (including dividend tax) decreased to ₹ 1. 7 bn in FY15 from ₹ 2.2 bn in FY13. The dividend payout ratio increased substantially to 31.8% in FY15 from 22.4% in FY14 on account of decrease in profits.
Sep-15	19-Sep-2015	Grasim industries Ltd.	AGM	Mgmt	Reappoint Kumar Mangalam Birla as a Director	For	For	Kumar Mangalam Birla is the Chairman of the Aditya Birla Group. His reappointment is in-line with all statutory requirements.
Sep-15	19-Sep-2015	GRASIM INDUSTRIES LTD.	AGM	Mgmt	Reappoint N. Mohan Raj as a Director	For	For	N. MohanRaj, Nominee Director, is an Executive Director of Life Insurance Corporation of India. His re-appointment is in-line with all statutory requirements.
Sep-15	19-Sep-2015	GRASIM INDUSTRIES LTD.	AGM	Mgmt	Reappoint G. P. Kapadia & Co. and Deloitte Haskins & Sells LLP as joint statutory auditors for one year		For	Approved as part of routine business activity
Sep-15	19-Sep-2015	Grasim industries Ltd.	AGM	Mgmt	Appoint O. P. Rungta as an Independent Director for a term of five years	For	For	O. P. Rungta, 73, is currently a consultant. He was a Senior Executive Vice President of Grasim (retired in 2009). His appointment is in-line with all statutory requirements.
Sep-15	19-Sep-2015	GRASIM INDUSTRIES LTD.	AGM	Mgmt	Issue non-convertible debentures of up to ₹ 20.0 bn (subject to the overall borrowing limit) on private placement basis		For	Grasim seeks shareholder approval to issue unsecured/secured redeemable non-convertible debentures for an amount not exceeding ₹ 20.0 bn on private placement basis. The funds will be used to meet the liabilities, if any, of Aditya Birla Chemicals (India) Limited (ABCIL) post the merger of ABCIL with the company, capital expenditure, prepayment of high cost debts and/or general corporate purposes. The company has a borrowing limit of ₹ 121.4 bn (₹ 10.0 bn in excess of the aggregate of the paid up share capital and free reserves). The proposed issuance of non-convertible debentures will form a part of the company's overall borrowing program. Grasim's debt programs are rated CRISIL AAA/Stable/ CRISIL A1+ which denotes highest degree of safety regarding timely servicing of financial obligations. These instruments carry very low credit risk.
Sep-15	19-Sep-2015	Grasim industries Ltd.	AGM	Mgmt	Ratify payment of remuneration to cost auditors, R. Nanabhoy & Co., for FY16	For	For	Payment to cost auditors for FY16 aggregates ₹ 265,000 (excluding service tax and reimbursement of out-of-pocket expenses) which is commensurate to the size of the company.
Sep-15	19-Sep-2015	Grasim industries LTD.	AGM	Mgmt	Appoint Sushil Agarwal as a Director	For	For	Sushil Aganwal, 52, is the Whole-time Director and Chief Financial Officer of Grasim with effect from 1 July 2015. He is an Associate Chartered Accountant and the Former Whole-time Director and Chief Financial Officer of Aditya Birla Nuvo Limited (ABNL). His appointment is in-line with all statutory requirements. Also refer to resolution #11.



			□ ≥	ĺ		_		a
Quarter	Meeting Date	Company Name	Type of meetings (AGM/ EGM)	Proposal by Mgmt or Shareholder	Proposal's description	Investee company's Mgmt Recommendation		Reason supporting the vote decision
Sep-15	20-Sep-2015	CADILA HEALTHCARE LTD.	Postal Ballot	Mgmt	Sub-division of one equity share of face value ₹ 5.0 each into five equity shares of Re.1.0 each	For	For	The sub-division of equity shares will increase the liquidity of the company's stock and encourage greater participation of retail investors. We approve the proposal.
Sep-15	20-Sep-2015	CADILA HEALTHCARE LTD.	Postal Ballot	Mgmt	Alteration of Capital Clause of the Memorandum of Association (MoA)	For	For	The proposed sub-division of equity shares requires amendment to the existing Clause V of the MoA of the company. We approve the proposal.
Sep-15	21-Sep-2015	Thomas Cook (India) Limited	Postal Ballot	Mgmt	Approval to give loans, make investments and to provide guarantee of ₹ 5.35 bn under Section 186 of the Companies Act, 2013		For	Thomas Cook India announced the acquisition of Kuoni Group's Travel Operations in India and Hong Kong on 8 August 2015 for a consideration of ₹ 5.35 bn, subject to regulatory approvals. As Thomas Cook India's intercorporate transactions have exhausted the prescribed limit, it seeks shareholder approval Under Section 186 for intercorporate transactions with Kuoni's businesses in India and China upto ₹ 5.35 bn.
Sep-15	21-Sep-2015	Thomas Cook (India) Limited	Postal Ballot	Mgmt	Approve Private placement of Non- Convertible Debentures upto ₹ 3.0 bn	For	For	The NCDs will be carved out of the company's overall borrowing limits. Thomas Cook India's existing NCD facility is rated ICRA ASStable. This resolution has a one year validity. At the 2014 EGM, the company had taken an approval to increase the borrowing limit to upto ₹ 5.0 bn over and above the paid-up share capital and free reserves. At a networth of ₹ 13.3 bn on 31 March 2015, the limit would be \sim ₹ 18.3 bn.
Sep-15	22-Sep-2015	BALMER LAWRIE COLTD	AGM	Mgmt	Adoption of financial statements for the year ended 31 March 2015	For	For	Approved as part of routine business activities.
Sep-15	22-Sep-2015	BALMER LAWRIE COLTD	AGM	Mgmt	To declare dividend of ₹ 18.0 per equity share of ₹ 10.0 each	For	For	Approved as part of routine business activities.
Sep-15	22-Sep-2015	BALMER LAWRIE COLTD	AGM	Mgmt	To reappoint Prabal Basu as a Director	For	For	Prabal Basu is the Chairman and Managing Director of the Company. His re-appointment is in-line with all statutory requirements. We are fine with the same.
Sep-15	22-Sep-2015	Balmer Lawrie Coltd	AGM	Mgmt	To reappoint Alok Chandra as a Director	For	For	Alok Chandra is the Adviser (Finance) in the Ministry of Petroleum & Natural Gas. His re-appointment in in-line with all statutory requirements. We are fine with the same.
Sep-15	22-Sep-2015	Balmer Lawrie Coltd	AGM	Mgmt	To approve the remuneration of statutory auditors - Dutta Sarkar & Co – for FY16	For	For	The statutory auditors are appointed and rotated by the Comptroller and Auditor General of India (C&AG). We are fine with the same.
Sep-15	22-Sep-2015	BALMER LAWRIE COLTD	AGM	Mgmt	To appoint Ms. Manjusha Bhatnagar as a Whole-time Director (Director - HR & CA) for five years and fix her remuneration	For	For	The appointment, tenure, and remuneration of Directors are fixed by the President of India, acting through the parent ministry. We are fine with the same.
Sep-15	22-Sep-2015	Balmer Lawrie Coltd	AGM	Mgmt	To appoint Dhandapani Sothi Selvam as a Whole-time Director (Director – Manufacturing Business) for five years and fix his remuneration		For	The appointment, tenure, and remuneration of Directors are fixed by the President of India, acting through the parent ministry. We are fine with the same.
Sep-15	22-Sep-2015	Balmer Lawrie Coltd	AGM	Mgmt	To appoint Kalyan Swaminathan as a Whole-time Director (Director – Service Business) for five years and fix his remuneration		For	The appointment, tenure, and remuneration of Directors are fixed by the President of India, acting through the parent ministry. We are fine with the same.
Sep-15	22-Sep-2015	BALMER LAWRIE COLTD	AGM	Mgmt	To appoint Prashant Sitaram Lokhande as a Director (Government nominee)	For	For	Prashant Sitaram Lokhande is the former Secretary to the Governor and Secretary (Planning), Arunachal Pradesh. His appointment is in-line with all statutory requirements. We are fine with the same.
Sep-15	22-Sep-2015	Balmer Lawrie Coltd	AGM	Mgmt	To appoint Prabal Basu as the Chairman and Managing Director for five years and fix his remuneration		For	The appointment, tenure, and remuneration of Directors are fixed by the President of India, acting through the parent ministry. We are fine with the same.
Sep-15	·	BALMER LAWRIE COLTD	AGM		To ratify the remuneration of ₹ 225,000 payable to Musib & Co, Cost Auditors		For	As per Section 148 of Companies Act 2013, the remuneration of ₹ 225,000 payable to Musib & Co for FY16 has to be ratified by shareholders of the company. Accordingly, consent of shareholders is sought through an ordinary resolution in order to ensure compliance with the section. We fine with the same.
Sep-15		GLENMARK PHARMACEUTICALS LTD.	AGM	Mgmt	Adoption of financial statements for the year ended 31 March 2015	For	For	Adoption of accounts is a part of regular business operations and we are comfortable with this resolution.
Sep-15	22-Sep-2015	GLENMARK PHARMACEUTICALS LTD.	AGM	Mgmt	Declare dividend of ₹ 2.0 per equity share (face value of Re.1.0 each)	For	For	Approved as part of routine business activity
Sep-15	22-Sep-2015	GLENMARK PHARMACEUTICALS LTD.	AGM	Mgmt	Reappoint Mrs. Cherylann Pinto as a Director		For	Mrs. Cherylann Pinto, promoter, is the Director – Corporate Affairs of GPL. She has been on the board for 15 years. Her re-appointment is in-line with all statutory requirements and we approve the same.
Sep-15	22-Sep-2015	GLENMARK PHARMACEUTICALS LTD.	AGM	Mgmt	as statutory auditors for a term of five years		For	Walker, Chandiok & Co. LLP, have been auditing the company's accounts for five years. We approve the resolution.
Sep-15	22-Sep-2015	GLENMARK PHARMACEUTICALS LTD.	AGM	Mgmt	Ratify remuneration to Sevekari, Khare & Associates, Cost Accountants, for FY16		For	Payment to cost auditors for FY16 aggregates ₹ 1.2 mn (excluding service tax and reimbursement of out-of-pocket expenses) which is commensurate to the size of the company and we approve the same.
Sep-15	22-Sep-2015	INDRAPRASTHA GAS LTD.	AGM	Mgmt	Adoption of financial statements for the year ended 31 March 2015	For	For	Approved as part of regular business activities.
Sep-15	22-Sep-2015	Indraprastha gas Ltd.	AGM	Mgmt	To declare dividend of ₹ 6.0 per share (FV ₹ 10.0)	For	For	The dividend is $\stackrel{?}{\underset{\sim}{\sim}} 6.0$ per share (FV $\stackrel{?}{\underset{\sim}{\sim}} 10.0$) and the pay-out ratio is 23.1% for FY15.

	T	<u> </u>	>	Τ	_	=	1	o.
Quarter	Meeting Date	Company Name	Type of meetings (AGM/ EGM)	Proposal by Mgmt or Shareholder	Proposal's description	Investee company's Mgmt Recommendation	Vote (For/ Against/ Abstain)	Reason supporting the vote decision
Sep-15	22-Sep-2015	Indraprastha Gas Ltd.	AGM	Mgmt	To reappoint Deloitte Haskins & Sells as statutory auditors for a period of one year	For	For	Deloitte Haskins & Sells has been auditing the company's accounts since FYO8 (8 years). The tenure of the statutory auditor is less than 10 years, which is in-line with the provisions of the Companies Act, 2013 and the amended Clause 40 of the Listing Agreement.
Sep-15	22-Sep-2015	INDRAPRASTHA GAS LTD.	AGM	Mgmt	To appoint M. Ravindran as director	For	For	2013 and the amended Clause 49 of the Listing Agreement. M. Ravindran is the Chairman of the Board and is an Executive Director on board of GAIL (India) Ltd. His appointment is in-line with all the statutory requirements.
Sep-15	22-Sep-2015	INDRAPRASTHA GAS LTD.	AGM	Mgmt	To appoint I.S. Rao as director	For	For	S. Rao is Executive Director (Gas) in BPCL. His appointment is in- line with all the statutory requirements.
Sep-15	22-Sep-2015	INDRAPRASTHA GAS LTD.	AGM	Mgmt	To appoint Gitanjali Gupta Kundra as director	For	For	Gitanjali Gupta Kundra is Secretary and Commissioner (Transport), Government of NCT of Delhi. Her appointment is in-line with all the statutory requirements.
Sep-15	22-Sep-2015	INDRAPRASTHA GAS LTD.	AGM	Mgmt	To appoint Raghu Nayyar as an Independent Director with effect from 20 March 2015 up to 19 March 2018	For	For	Raghu Nayyar is an advocate and legal consultant. His appointment is in-line with all the statutory requirements.
Sep-15	22-Sep-2015	INDRAPRASTHA GAS LTD.	AGM	Mgmt	To appoint Sudha Sharma as an Independent Director with effect from 20 March 2015 up to 19 March 2018		For	Sudha Sharma is retired, Chairperson of CBDT. Her appointment is in-line with all the statutory requirements.
Sep-15	22-Sep-2015	INDRAPRASTHA GAS LTD.	AGM	Mgmt	To appoint V. Nagarajan as Director	For	For	V. Nagarajan is Director (Commercial) of the company. His appointment is in-line with all the statutory requirements.
Sep-15	22-Sep-2015	INDRAPRASTHA GAS LTD.	AGM	Mgmt	To appoint V. Nagarajan as Director (Commercial) for a period of five years and approve the terms of remuneration	For	For	V. Nagarajan proposed remuneration is ₹ 2.9 mn per annum, which is commensurate with the size and performance of the company.
Sep-15	22-Sep-2015	INDRAPRASTHA GAS LTD.	AGM	Mgmt	To ratify the payment of remuneration of ₹ 180,000 for Chandra Wadhwa & Co. as cost auditor	For	For	Their appointment is in-line with all the statutory requirements. The proposed remuneration of ₹ 180,000 is reasonable compared to the size and scale of operations.
Sep-15	22-Sep-2015	Indraprastha gas Ltd.	AGM	Mgmt	Ratify related party transactions of ₹ 9.8 bn with GAIL (India) Limited in FY15	For	For	For NCT of Delhi, IGL purchased gas amounting to ₹ 9.8 bn in FY15 from GAIL (under a contract), at a price determined by Government of India. The purchases under this contract exceeded 10% of the annual turnover of the Company as per the FY15 audited financial statement. The transaction is a material related party transaction as per Listing Agreement. The transactions are in the ordinary course of business.
Sep-15	23-Sep-2015	Ratnamani Metal & Tubes LTD.	AGM	Mgmt	Appointment Mehta Lodha & Co for a period of two years and SRBC & Co. LLP for a period of five years, as joint statutory auditors	For	For	Approved as part of routine business activities.
Sep-15	23-Sep-2015	Ratnamani Metal & Tubes LTD.	AGM	Mgmt		For	For	Approved as part of routine business activities.
Sep-15	23-Sep-2015	Ratnamani Metal & Tubes LTD.	AGM		Ratify remuneration of ₹ 100,000 mn payable to N. D. Birla & Co., Cost Accountants for FY2015-16		For	Approved as part of routine business activities.
Sep-15	23-Sep-2015	Excel Crop Care LTD.	AGM	Mgmt	Ratify appointment of SRBC & Co LLP as auditor for one year	For	For	Approved as part of routine business activities.
Sep-15	23-Sep-2015	Excel Crop Care LTD.	AGM	Mgmt	Adopt the new set of Articles of Association in-line with Companies Act 2013	For	For	Approved as part of routine business activities.
Sep-15	23-Sep-2015	Excel Crop Care LTD.	AGM	Mgmt	Appoint Mohit Bhuteria as an Independent Director for a period of 5 years till 28 October 2019	For	For	Approved as part of routine business activities.
Sep-15	23-Sep-2015	Excel Crop Care LTD.	AGM	Mgmt	Appoint Dr. Meena A Galliara as an Independent Director for a period of 5 years till 24 March 2020		For	Approved as part of routine business activities.
Sep-15	23-Sep-2015	Excel Crop Care LTD.	AGM	Mgmt	Appoint Hrishit Shroff as Executive Director for five years and fix his remuneration		For	Approved as part of routine business activities.
Sep-15	23-Sep-2015	Excel Crop Care LTD.	AGM	Mgmt	Ratify remuneration of ₹ 220000 payable to Kishore Ajitshi Bhatia, Cost Accountant for FY2015-16	For	For	Approved as part of routine business activities.
Sep-15	23-Sep-2015	Ratnamani Metal & Tubes LTD.	AGM	Mgmt	Adoption of financial statements for the year ended 31 March 2015; b. Adoption of consolidated financial statements for the year ended 31 March 2015		For	Adoption of accounts is a part of regular business operations and we are comfortable with this resolution.
Sep-15	23-Sep-2015	Ratnamani Metal & Tubes LTD.	AGM	Mgmt	Declare equity dividend of ₹ 5.5 per share (Face Value: ₹ 2)		For	Approved as part of routine business activity
Sep-15	23-Sep-2015	Ratnamani Metal & Tubes LTD.	AGM	Mgmt	Reappoint Jayanti M Sanghvi as Director	For	For	Jayanti Sanghvi is an executive promoter on the board of RMTL along with his two brothers Prakash and Shanti Sanghvi. His reappointment is in-line with all the statutory requirements and we approve the resolution.
Sep-15	23-Sep-2015	SKS Microfinance Limited	AGM	Mgmt	Adoption of financial statements for the year ended 31 March 2015	For	For	Approved as part of routine business activity.
Sep-15	23-Sep-2015	SKS Microfinance Limited	AGM	Mgmt	Reappoint Paresh D. Patel as director	For	For	Paresh D. Patel is the Managing Director of Sandstone Capital Advisors Pvt. Ltd. He is a representative of Sandstone Capital on the board of SKS Microfinance Ltd. (SKS).



			T >	T .		_		
Quarter	Meeting Date	Company Name	Type of meetings (AGM/ EGM)	Proposal by Mgmt or Shareholder	Proposal's description	Investee company's Mgmt Recommendation		Reason supporting the vote decision
Sep-15	23-Sep-2015	SKS Microfinance Limited	AGM	Mgmt	Reappointment of S. R. Batliboi & Co. LLP as statutory auditors for one year	For	For	S. R. Batliboi & Co. LLP have been SKS' statutory auditors for the past 8 years (since FY06-07). The re-appointment is in-line with Section 139 of the Companies Act 2013.
Sep-15	·	SKS Microfinance Limited	AGM	J	Appointment of Dr. Punita Kumar-Sinha as an Independent Director for a period of 5 years till 23 March 2020		For	Dr. Punita Kumar-Sinha, is the Founder and Managing Partner, Pacific Paradigm Advisors, an independent investment advisory and Mgmt firm. Prior to founding Pacific Paradigm Advisors in 2012, Dr. Kumar-Sinha was Head of Blackstone Asia Advisors (BAA) L. L. C. And its Chief Investment Officer, and was a Senior Managing Director of The Blackstone Group L. P.
Sep-15	23-Sep-2015	SKS Microfinance Limited	AGM	Mgmt	Approve payment of commission to non-executive directors upto 1% of net profits commencing 1 April 2016	For	For	SKS seeks approval to remove the cap of ₹ 2.5 mn on commission to be paid to the Independent Directors and maintain it at 1% of the profits of the Company (without a limit), for a period of 5 years starting FY16. The company paid ₹ 0.3 mn or 0.2% of the net profits as commission to the Independent directors in FY15. We are for the resolution since the absolute amount of commission paid is not relatively high. However, as the company grows in size and profits, we recommend it set a cap on the absolute amount of commission payable to non-executive directors.
Sep-15	23-Sep-2015	SKS Microfinance Limited	AGM	Mgmt	To issue non-convertible debentures	For	For	The issuance of debt securities on private placement basis will be
Sep-15	23-Sep-2015	Max India Limited	AGM	Mgmt	under private placement Adoption of standalone financial statements for the year ended 31 March 2015	For	For	within the overall borrowing limit of the company. Approved as part of routine business activity.
Sep-15	23-Sep-2015	Max India Limited	AGM	Mgmt	Adoption of consolidated financial statements for the year ended 31 March 2015	For	For	Approved as part of routine business activity.
Sep-15	23-Sep-2015	Max India Limited	AGM	Mgmt	Ratify interim dividend of ₹ 4 per share and declare final dividend of Re.1 per share (FV ₹ 2)	For	For	The total dividend per share has increased from $\stackrel{?}{\scriptstyle{\sim}} 3.6$ to $\stackrel{?}{\scriptstyle{\sim}} 5$ in FY15. However due to a surge in standalone profits from $\stackrel{?}{\scriptstyle{\sim}} 1.9$ bn to $\stackrel{?}{\scriptstyle{\sim}} 3.9$ bn, the payout ratio has declined from 52.6% to 34.1%.
Sep-15	23-Sep-2015	Max India Limited	AGM	Mgmt	Reappoint Ashwani Windlass as Director	For	For	Ashwani Windlass is the Former Vice Chairman of Max Ventures and a non-executive director on the board. His re-appointment is in-line with the statutory requirements.
Sep-15	23-Sep-2015	Max India Limited	AGM	Mgmt	Reappoint Sanjeev Mehra as Director	For	For	Sanjeev Mehra is MD of Goldman Sachs & Co and its nominee on the board of Max. His re-appointment is in-line with the statutory requirements.
Sep-15	23-Sep-2015	Max India Limited	AGM	Mgmt	Reappoint Mohit Talwar as Director	For	For	Mohit Talwar is Deputy MD of the company. His re-appointment is in-line with the statutory requirements.
Sep-15	23-Sep-2015	Max India Limited	AGM	Mgmt	Appoint Deloitte, Haskins & Sells LLP as statutory auditor for five years	For	For	Deloitte, Haskins & Sells LLP will replace the outgoing auditor S. R. Batliboi & Co. LLP from 2016. Their appointment is in-line with the statutory requirements.
Sep-15	23-Sep-2015	Max India Limited	AGM	Mgmt	Appoint Dinesh Kumar Mittal as an Independent Director for five years	For	For	Dinesh Kumar Mittal is the former Secretary, Department of Financial Services. His appointment is in-line with the statutory requirements.
Sep-15	·	Max India Limited	AGM		Appoint Ms. Nirupama Rao as an Independent Director for five years		For	Ms. Nirupama Rao is the former Indian Ambassador to USA. Her appointment is in-line with the statutory requirements.
Sep-15	23-Sep-2015	Max India Limited	AGM	Mgmt	Amend Max Employee Stock Option Plan - 2003 (ESOP 2003) to align with the provisions of SEBI (Share Based Employee Benefits) Regulations 2014	For	For	The company proposes to align the existing scheme with the SEBI regulations, which came into effect from 28 October 2014. The amendments will provide more power to the nomination and remuneration committee to implement the scheme and makes provisions for treatment of stock options in cases of corporate restructurings and employee termination/deputation. There will be no major implications for minority shareholders.
Sep-15	·	Excel Crop Care LTD.	AGM	Mgmt	Adoption of standalone and consolidated financial statements for the year ended 31 March 2015	For	For	This is in regular course of business and we approve the same.
Sep-15 Sep-15		Excel Crop Care LTD. Excel Crop Care LTD.	AGM AGM			For For	For For	Approved as part of routine business activity Ashwin Shroff's appointment is in-line with all statutory
·	·	•						requirements and we approve the same.
Sep-15	23-Sep-2015	COAL INDIA LTD.	AGM		(a) Adoption of standalone financial statements for the year ended 31 March 2015; (b) Adoption of consolidated financial statements for the year ended 31 March 2015		For	Approved as part of routine business activity.
Sep-15	23-Sep-2015	COAL INDIA LTD.	AGM	Mgmt	To confirm interim dividend of ₹ 20.7 per equity share of ₹ 10.0 each	For	For	Approved as part of routine business activity.
Sep-15	23-Sep-2015	COAL INDIA LTD.	AGM	Mgmt		For	For	His re-appointment is in-line with all statutory requirements. We approve the same.
Sep-15	23-Sep-2015	COAL INDIA LTD.	AGM	Mgmt	To reappoint N Kumar as Director	For	For	His re-appointment is in-line with all statutory requirements. We approve the same.
Sep-15	23-Sep-2015	COAL INDIA LTD.	AGM	Mgmt	To appoint Sutirtha Bhattacharya as the Chairman and Managing Director from 5 January 2015 to 31 August 2017	For	For	Subtritha Bhattacharya is an IAS Officer. His re-appointment is in-line with all statutory requirements. We approve the same.
Sep-15	23-Sep-2015	Coal India Ltd.	AGM	Mgmt	To appoint Chandan Kumar Dey as a Whole-time Director (Finance) from 1 March 2015 to 30 September 2018	For	For	He is a Chartered Accountant and Cost Accountant. His reappointment is in-line with all statutory requirements. We approve the same.

	1	I				_	1	
Quarter	Meeting Date	Company Name	Type of meetings (AGM/ EGM)	Proposal by Mgmt or Shareholder	Proposal's description	Investee company's Mgmt Recommendation	Vote (For/ Against/ Abstain)	Reason supporting the vote decision
Sep-15	23-Sep-2015	Coal india ltd.	AGM	Mgmt	To ratify the remuneration of ₹ 201,094 payable to Musib & Co, Cost Auditors	For	For	The remuneration of ₹ 201,094 payable to Musib & Co for FY16 has to be ratified by shareholders of the company. Accordingly, consent of shareholders is sought through an ordinary resolution in order to ensure compliance with the said section. We approve the same.
Sep-15 Sep-15	24-Sep-2015 24-Sep-2015	Kaya LTD. Kaya LTD.	AGM AGM		Adoption of Accounts Appointment of Mr. Rajen Mariwala, Director retiring by rotation and seeking	For For	For For	We are fine with the same. Regular Activity We are fine to re-appointment of Mr. Rajen Mariwala as Director
Sep-15	24-Sep-2015	Kaya LTD.	AGM	Mgmt	re-appointment Appointment of M/s Price Waterhouse Chartered Accountants as the Statutory Auditors and fixing their remuneration	For	For	We are fine to appointment of M/s Price Waterhouse as Statutory Auditors and fixing their remuneration.
Sep-15	24-Sep-2015	Kaya LTD.	AGM	Mgmt	Appointment of Mr. Nikhil Khattau as an Independent Director	For	For	We are fine to appointment of Mr. Nikhil Khattau as an Independent Director
Sep-15	24-Sep-2015	Kaya LTD.	AGM	Mgmt	Appointment of Mr. B.S Nagesh as an Independent Director		For	We are fine to appointment of Mr. B.S Nagesh as an Independent Director.
Sep-15	24-Sep-2015	Kaya LTD.	AGM	Mgmt	Appointment of Mr. Irfan Mustafa as an Independent Director		For	We are fine to Appointment of Mr. Irfan Mustafa as an Independent Director
Sep-15	24-Sep-2015	Kaya LTD.	AGM		Alteration of AOA	For	For	We are fine with the proposal
Sep-15	24-Sep-2015	STATE BANK OF INDIA	EGM		Approve fund raising upto ₹ 53.93 bn through preferential allotment of shares to Government of India (GoI)	For	For	State Bank of India's (SBI) capital adequacy ratio of 12.0% (Tier 1 capital of 9.6%) on 30 June 2015 is well within the requirements of the Basel III regulations. In order to plan for growth and an increase in its balance sheet size, the bank plans to raise equity. In order to raise ₹ 53.93 bn, assuming current market prices, the bank will need to issue about 218mn shares. This is expected to increase Gol's stake in the bank to 60.29% from the 59.15%, and result in a 2.8% dilution for minority shareholders on the expanded equity base.
Sep-15	24-Sep-2015	AARTI INDUSTRIES LTD.	AGM		Reappoint Renil R. Gogri as Director	For	For	Approved as part of routine business activities.
Sep-15	24-Sep-2015	AARTI INDUSTRIES LTD.	AGM	ivigmt	Ratify re-appointment of Gokhale & Sathe as auditors for FY16	For	For	Approved as part of routine business activities.
Sep-15	24-Sep-2015	AARTI INDUSTRIES LTD.	AGM	Mgmt	Approve remuneration terms of Kirit R. Mehta, who is being reappointed as Executive Director for a period of five years	For	For	Approved as part of routine business activities.
Sep-15	24-Sep-2015	AARTI INDUSTRIES LTD.	AGM	Mgmt	Approve remuneration terms of Parimal H. Desai, who is being reappointed as Executive Director for a period of five years	For	For	Approved as part of routine business activities.
Sep-15	24-Sep-2015	AARTI INDUSTRIES LTD.	AGM	Mgmt	Increase borrowing limit from ₹ 20 bn to ₹ 25 bn	For	For	Approved as part of routine business activities.
Sep-15	24-Sep-2015	AARTI INDUSTRIES LTD.	AGM	Mgmt	Adoption of financial statements for the year ended 31 March 2015		For	It is part of routine business activity.
Sep-15	24-Sep-2015	AARTI INDUSTRIES LTD.	AGM	Mgmt	Ratify interim dividend of ₹ 3.75 per share and declare final dividend of ₹ 1.75 per share (FV ₹ 5)	For	For	The total dividend per share has increased from ₹ 4.5 in FY14 to ₹ 5.5 in FY15. The company has maintained a healthy payout ratio of greater than 30% in the last three years.
Sep-15	24-Sep-2015	AARTI INDUSTRIES LTD.	AGM	Mgmt	Reappoint Shantilal T. Shah as Director	For	For	Shantilal T. Shah is the Non-Executive Vice Chairman of the company. His re-appointment is in-line with the statutory requirements.
Sep-15	24-Sep-2015	AARTI INDUSTRIES LTD.	AGM	Mgmt	Appoint Ganapati D. Yadav as an Independent Director for a period of three years	For	For	Ganapati D. Yadav is the Vice Chancellor of Institute of Chemical Technology (ICT). His appointment is in-line with the statutory requirements.
Sep-15	24-Sep-2015	AARTI INDUSTRIES LTD.	AGM	Mgmt	Appoint Ms. Priti Paras Savla as an Independent Director for a period of three years	For	For	Ms. Priti Paras Savla is a partner with KPB & Associates, a chartered accountancy firm. Her appointment is in-line with the statutory requirements.
Sep-15	24-Sep-2015	AARTI INDUSTRIES LTD.	AGM	Mgmt	Ratify remuneration of ₹ 150,000 for Ketki D. Visariya as cost auditor	For	For	The appointment is in-line with the statutory requirements. The proposed remuneration of ₹ 150,000 is reasonable compared to the size and scale of operations.
Sep-15	24-Sep-2015	AARTI INDUSTRIES LTD.	AGM	Mgmt	Approve private placement of non- convertible debentures (NCD) of upto ₹3 bn	For	For	This is an enabling resolution. The issuance of non-convertible debentures on private placement basis will be within the overall borrowing limit of the company.
Sep-15	24-Sep-2015	GUJARAT STATE PETRONET LTD.	AGM	Mgmt	Adoption of standalone and consolidated financial statements for the year ended 31 March 2015	For	For	Approved as part of regular business activities.
Sep-15	·	GUJARAT STATE PETRONET LTD.		J	Declaration of dividend of ₹ 1.2 per share (Face Value: ₹ 10)		For	The company has proposed a dividend of ₹ 1.2 per equity share of face value ₹ 10 for the year ended 31 March 2015. The total dividend outflow including dividend tax for FY15 is ₹ 0.8 bn. This represents an increase of 24% over FY14. The dividend payout ratio for FY15 was ~20%.
Sep-15	24-Sep-2015	GUJARAT STATE PETRONET LTD.	AGM	Mgmt	Re-appoint M. M. Srivastava as Director	For	For	M. M. Srivastava is the Non-Executive Chairman of Gujarat State Petronet Limited. His appointment is in-line with the statutory requirements.



	1	I		1		_		T
Quarter	Meeting Date	Company Name	Type of meetings (AGM/ EGM)	Proposal by Mgmt or Shareholder	Proposal's description	Investee company's Mgmt Recommendation		Reason supporting the vote decision
Sep-15	24-Sep-2015		AGM		Fix remuneration for RMA & Associates as statutory auditors for FY16		For	RMA & Associates were appointed as joint statutory auditors for FY15 by the Comptroller & Auditor General of India (C&AG). As per Section 142 of the Companies Act, 2013, shareholder approval is required to authorize the board to fix the remuneration of statutory auditors at appropriate level. We observe that the auditors were paid total audit fees of ₹ 0.2 mn in FY15, compared to ₹ 0.15 mn in FY14, which is commensurate with the size and complexity of the company.
Sep-15	24-Sep-2015	GUJARAT STATE PETRONET LTD.	AGM	Mgmt	Appoint Dr. J. N. Singh as Director	For	For	Dr. J. N. Singh is a nominee director of Gujarat State Petroleum Corporation. His appointment is in-line with the statutory requirements.
Sep-15	24-Sep-2015	GUJARAT STATE PETRONET LTD.	AGM	Mgmt	Appoint L. Chuaungo as Director	For	For	L. Chuaungo is Chairman of Gujarat Industries Power Co. Ltd. , the holding company. His appointment is in-line with the statutory requirements.
Sep-15	24-Sep-2015	GUJARAT STATE PETRONET LTD.	AGM	Mgmt	Appoint Ms. Shridevi Shukla as Director	For	For	Ms. Shridevi Shukla is the Former State Information Commissioner of
Sep-15	24-Sep-2015	GUJARAT STATE PETRONET LTD.	AGM	Mgmt	Ratify remuneration for R K Patel & Co., as cost auditor for FY16	For	For	Gujarat. Her appointment is in-line with the statutory requirements. The board has approved R K Patel & Co. 's appointment as cost auditor for FY16 on a total remuneration of ₹ 0.1 mn plus applicable taxes and out-of-pocket expenses. The proposed remuneration remains unchanged from FY15, and is reasonable compared to the size and scale of operations.
Sep-15	'	GUJARAT STATE PETRONET LTD.			M. M. Srivastava's remuneration of ₹ 1.6mn for FY16		For	The company proposes to pay a monthly remuneration to M. M. Srivastava, Non-Executive Chairman, on the basis of 'last drawn salary less pension' for a period of one year from 28 August 2015 to 27 August 2016, or till it receives further orders from the Government of Gujarat. The proposed annual remuneration is commensurate with the size and financial performance of the company.
Sep-15		Fiem Industries Limited Fiem Industries Limited	AGM AGM	Mgmt	Adopt new Articles of Association (AoA) Reappoint Jagjeevan Jain as Chairman	For	For	Approved as part of routine business activities.
Sep-15	·				and Managing Director for a period of five years with effect from 7 August 2015 and fix his remuneration		For	Approved as part of routine business activities.
Sep-15	25-Sep-2015	Fiem Industries Limited	AGM	Mgmt	Reappoint Rahul Jain as Whole-time Director for a period of five years with effect from 1 October 2015 and fix his remuneration	For	For	Approved as part of routine business activities.
Sep-15	25-Sep-2015	Fiem Industries Limited	AGM	Mgmt	Revise remuneration to Seema Jain, Whole-time Director, with effect from 1 April 2015	For	For	Approved as part of routine business activities.
Sep-15	25-Sep-2015	Fiem Industries Limited	AGM	Mgmt	Revise remuneration to Aanchal Jain, Whole-time Director, with effect from 1 April 2015	For	For	Approved as part of routine business activities.
Sep-15	25-Sep-2015	Fiem Industries Limited	AGM	Mgmt	Revise remuneration to Joga Shyam Rao, Whole-time Director, with effect from 1 April 2015	For	For	Approved as part of routine business activities.
Sep-15	25-Sep-2015	Fiem Industries Limited	AGM	Mgmt	Revise remuneration to Kashi Ram Yadav, Whole-time Director, with effect from 1 April 2015	For	For	Approved as part of routine business activities.
		Indian Terrain Fashions Ltd.	AGM		Adoption of Accounts		For	Approved as part of routine business activities. Approved as part of routine business activities.
Sep-15 Sep-15	·	Indian Terrain Fashions Ltd. Indian Terrain Fashions Ltd.	AGM AGM		Re-appointment of Mrs Rama Rajagopal as Director Appointment of M/s CNGSN & Associates LLP, Chartered Accountants		For	Approved as part of routine business activities. Approved as part of routine business activities.
C 45	25.6 2045	Indian Tennia Fe I ' I I I	A C M	May 1	and M/s Anil Nair & Associates, Chartered Accountants as Auditors	F	F	Annual Control of the
Sep-15	25-Sep-2015	Indian Terrain Fashions Ltd.	AGM		Re-appointment of Mr. V Rajagopal as Managing Director		For	Approved as part of routine business activities.
Sep-15	25-Sep-2015	Fiem Industries Limited	AGM		(a) Adoption of standalone financial statements for the year ended 31 March 2015; (b) Adoption of consolidated financial statements for the year ended 31 March 2015		For	This is part of regular business activity and we approve the same.
Sep-15	25-Sep-2015	Fiem Industries Limited	AGM	Mgmt	Declare dividend of ₹ 7.0 per equity share (face value ₹ 10.0 each)	For	For	The dividend pay-out ratio increased to 23.8% in FY15 from 22.5% in FY14. We approve the resolution.
Sep-15	·	Fiem Industries Limited	AGM		Reappoint Seema Jain as a Director	For	For	Seema Jain's re-appointment is in-line with all statutory requirements and we approve the same.
Sep-15	25-Sep-2015	Fiem Industries Limited	AGM	Mgmt	Reappoint Aanchal Jain as a Director	For	For	Aanchal Jain's re-appointment is in-line with all statutory requirements and we approve the same.
Sep-15	·	Fiem Industries Limited	AGM		Ratify Anil S. Gupta & Associates as statutory auditors for FY16		For	Approved as part of routine business activity
Sep-15	25-Sep-2015	Fiem Industries Limited	AGM	Mgmt	Ratify remuneration to Krishan Singh Berk, Cost Accountant, for FY16	ror	For	Payment to cost auditors for FY16 aggregates ₹ 250,000 (excluding service tax and reimbursement of out-of-pocket expenses) which is commensurate to the size of the company and we approve the same.

	1	1	1					
Quarter	Meeting Date	Company Name	Type of meetings (AGM/ EGM)	Proposal by Mgmt or Shareholder	Proposal's description	Investee company's Mgmt Recommendation	Vote (For/ Against/ Abstain)	Reason supporting the vote decision
Sep-15		Jk Lakshmi Cement Limited	AGM		Adoption of Accounts	For	For	Approved as part of routine business activities.
Sep-15 Sep-15		Jk Lakshmi Cement Limited Jk Lakshmi Cement Limited	AGM AGM		Declaration of Dividend Re-appointment of Shri Sushil Kumar	For	For For	Approved as part of routine business activities. Approved as part of routine business activities.
3ep-13	,			"	Wali as Director		101	Approved as part of routine business activities.
Sep-15	,	Jk Lakshmi Cement Limited	AGM	_	Appointment of M/s Lodha & Company, Chartered Accountants as Auditors		For	Approved as part of routine business activities.
Sep-15	26-Sep-2015	Jk Lakshmi Cement Limited	AGM	Mgmt	Payment of remuneration to Cost Auditors M/s R J Goel, Cost Accountant	For	For	Approved as part of routine business activities.
Sep-15	26-Sep-2015	Jk Lakshmi Cement Limited	AGM		Creation of charge	For	For	Approved as part of routine business activity
Sep-15	26-Sep-2015	Jk Lakshmi Cement Limited	AGM	Mgmt	Issue Non-Convertible Debentures upto ₹ 1,000 crores on private placement basis	For	For	Approved as part of routine business activities.
Sep-15	26-Sep-2015	National Aluminium Company Limited	AGM		Adoption of financial statements for the year ended 31 March 2015		For	Apporved as regular course of business.
Sep-15	26-Sep-2015	National Aluminium Company Limited	AGM	Mgmt	Declare Dividend of ₹ 1.75 per share (FV ₹ 5; Final Dividend: ₹ 0.5 per share; Interim Dividend: ₹ 1.25 per share)	For	For	Apporved as regular course of business.
Sep-15	26-Sep-2015	National Aluminium Company	AGM	Mgmt	Reappoint N.R. Mohanty as Director	For	For	His re-appointment is in-line with all statutory requirements. We are
Sep-15	26-Sep-2015	Limited National Aluminium Company Limited	AGM	Mgmt	Reappoint S.C. Padhy as Director	For	For	fine with the same. His re-appointment is in-line with all statutory requirements. We are fine with the same.
Sep-15	26-Sep-2015	National Aluminium Company Limited	AGM	Mgmt	Appoint N. K. Singh as Director	For	For	His re-appointment is in-line with all statutory requirements. We are fine with the same.
Sep-15	26-Sep-2015	National Aluminium Company Limited	AGM	Mgmt	Appoint V. Balasubramanyam as Director (Production) for period of five years with effect from 1 January 2015 and fix his remuneration	For	For	His appointment is in-line with all statutory requirements. We are fine with the same. His remuneration is determined by the Government.
Sep-15	26-Sep-2015	National Aluminium Company Limited	AGM	Mgmt	Appoint Tapan Kumar Chand as Chairman and Managing Director for period of five years with effect from 27 July 2015 and fix his remuneration	For	For	His appointment is in-line with all statutory requirements. We are fine with the same. His remuneration is determined by the Government.
Sep-15	26-Sep-2015	National Aluminium Company Limited	AGM	Mgmt	To fix the remuneration of statutory auditor	For	For	Apporved as regular course of business.
Sep-15	26-Sep-2015	National Aluminium Company Limited	AGM	Mgmt	Ratify remuneration payable to cost auditors for FY16	For	For	Apporved as regular course of business.
Sep-15	26-Sep-2015	Career Point Ltd.	AGM	Mgmt	Adoption of standalone and consolidated financial statements for the year ended 31 March 2015	For	For	This is in regular course of business. We approve the resolution.
Sep-15	26-Sep-2015	Career Point Ltd.	AGM	Mgmt	Ratify interim dividend of Re.1 per share (FV ₹ 10)	For	For	The company has paid a dividend for the first time since FY07. The
Sep-15	26-Sep-2015	Career Point Ltd.	AGM	Mgmt	Reappoint Om Prakash Maheshwari as Director	For	For	payout ratio for the year is 18.7%. We approve the resolution. Om Prakash Maheshwari is part of the promoter group and CFO of the company. His re-appointment is in-line with the statutory requirements and we approve the resolution.
Sep-15	26-Sep-2015	Career Point Ltd.	AGM	Mgmt	Reappoint Nawal Kishore Maheshwari as Director	For	For	Nawal Kishore Maheshwari is part of the promoter group and an executive director of the company. His re-appointment is in-line with the statutory requirements and we approve the resolution.
Sep-15	26-Sep-2015	Career Point Ltd.	AGM	Mgmt	Ratify Sharp & Tannan as statutory auditor for one year	For	For	Approved as part of routine business activity
	·	Career Point Ltd.	AGM		Make intercorporate transactions of upto ₹ 3.5 bn		For	The company's existing intercorporate transactions amounts to ₹ 2.2 bn, which primarily comprises of investments in subsidiary companies. The company is therefore seeking shareholder approval to ratify a limit of ₹ 3.5 bn, which will give it headroom to make further investments and provide financial support to group companies. We approve the resolution.
Sep-15 Sep-15	26-Sep-2015 26-Sep-2015	Career Point Ltd. Career Point Ltd.	AGM AGM		Approve borrowing limit of ₹ 3.5 bn Create charges/mortgages on assets of	For	For For	Approved for repayment of debt and future expansion of business Approved as part of routine business activity
·	·				the company			, ,
Sep-15	26-Sep-2015	Career Point Ltd.	AGM	Mgmt	Amend Articles of Association of the company to align with Companies Act 2013	For	For	Approved as this is required to comply with Companies Act 2013
Sep-15	26-Sep-2015	Career Point Ltd.	AGM	Mgmt	Fix remuneration payable to R. Natani & Co as cost auditor for FY16	For	For	The proposed remuneration of ₹ 20000 payable to the cost auditor in FY16 is reasonable, compared to the size and scale of the company and we approve the same.
Sep-15	26-Sep-2015	Career Point Ltd.	AGM	Mgmt	Ratify and approve related party transactions	For	For	Approved as part of routine business activity and these transactions are expected to be at arm's length
Sep-15	26-Sep-2015	OIL INDIA LTD.	AGM	Mgmt	Adoption of financial statements for the year ended 31 March 2015	For	For	This resolution is approved as part of regular business activities.
Sep-15	26-Sep-2015	OIL INDIA LTD.	AGM	Mgmt	To confirm interim dividend of ₹ 10 per equity share and propose final dividend of ₹ 10 per equity share (FV ₹ 10 each)		For	Oil India paid an interim dividend of ₹ 10 per equity share and proposes a final dividend of ₹ 10.0 each resulting in an aggregate cash outflow of ₹ 14.4 bn. The dividend payout ratio for FY15 is 57.6% (50. 7% in FY14).
Sep-15	26-Sep-2015	OIL INDIA LTD.	AGM	Mgmt	To reappoint Nalin Kumar Srivastava as a Director	For	For	Nalin Kumar Srivastava is the Deputy Secretary at Ministry of Petroleum and Natural Gas. His re-appointment is in-line with all statutory requirements.



	1	T		1	Г	_		
Quarter	Meeting Date	Company Name	Type of meetings (AGM/ EGM)	Proposal by Mgmt or Shareholder	Proposal's description	Investee company's Mgmt Recommendation		Reason supporting the vote decision
Sep-15	26-Sep-2015	OIL INDIA LTD.	AGM	Mgmt	To approve the remuneration of statutory auditors - Saha Ganguli and Associates and B M Chatrath & Co	For	For	The statutory auditors are appointed and rotated by the Comptroller and Auditor General of India (C&AG) as per Section 139(5) of the Companies Act, 2013. Saha Ganguli & Associates and B M Chatrath & Co. Have jointly audited the financial statements of the Company since FY14.
Sep-15	26-Sep-2015	OIL INDIA LTD.	AGM	Mgmt	To appoint Biswajit Roy as a Whole-time Director (Human Resource & Business Development) on terms fixed by the Government of India	For	For	Biswajit Roy is a graduate in Chemical Engineering from IIT Roorkee. He has also done a Mgmt programme from Mgmt Development Institute (MDI), Gurgaon. He has over 32 years of rich experience in the Oil Industry, spanning across a spectrum of diverse functions such as Marketing, Operations, Business Development, Human Resources, besides a stint at the Overseas Office of Indian at Dubai. He was appointed as a Director (Human Resource & Business Development) on 8 May 2015. His appointment is in-line with all statutory requirements.
Sep-15	·	OIL INDIA LTD.	AGM	Mgmt	To appoint Pramod Kumar Sharma as Whole-time Director (Operations) on terms fixed by the Government of India	For	For	Pramod Kumar Sharma is a post graduate in Geophysics from Banaras Hindu University, Varanasi. He also holds a Post-graduate Diploma in Mgmt from All India Mgmt Association (AIMA), New Delhi. He has an experience of more than three decades in the Exploration and Production industry in India and abroad. He has worked at various senior positions in the Fields Head Quarters of the Company at Duliajan, Assam. He was appointed as a Director (Operations) on 1 June 2015.
Sep-15	26-Sep-2015	OIL INDIA LTD.	AGM	Mgmt	To ratify the remuneration of ₹ 145,000 to be paid to Chandra Wadhwa & Co, Cost Accountants	For	For	As per Section 148 of Companies Act 2013, the remuneration of ₹ 145,000 payable to Chandra Wadhwa & Co for FY16 has to be ratified by shareholders of the company. Accordingly, consent of shareholders is sought through an ordinary resolution in order to ensure compliance with the said Section.
Sep-15	27-Sep-2015	MAJESCO LTD.	Postal Ballot		To appoint Farid Kazani as Managing Director for three years and fix his remuneration		For	Mr. Farid Kazani was Group CFO and Director of Finance of Mastek since 2009, before being appointed as MD of Majesco Ltd. He has 23 years of professional experience.
Sep-15	27-Sep-2015	MAJESCO LTD.	Postal Ballot		To appoint Radhakrishnan Sundar as Whole-time Director for three years and fix his remuneration		For	Mr. Radhakrishnan Sundar is co-founder of Mastek Ltd. and was Executive Director of Mastek Ltd.
Sep-15	28-Sep-2015	Maharashtra Seamless Limited	AGM	Mgmt	Reappoint S. P. Raj as Whole-time Director for five years from 1 October 2015 and to fix his remuneration	For	For	Approved as part of routine business activities.
Sep-15	28-Sep-2015	Maharashtra Seamless Limited	AGM	Mgmt	Ratify remuneration of ₹ 100,000 payable to R. J. Goel & Co., Cost Auditors		For	Approved as part of routine business activities.
Sep-15	28-Sep-2015	Sarla Performance Fibers Ltd.	AGM	Mgmt	Reappointment of Sundarlal, Desai & Kanodia, as statutory auditors for two years	For	For	Approved as part of routine business activities.
Sep-15	28-Sep-2015	Sarla Performance Fibers Ltd.	AGM	Mgmt		For	For	Approved as part of routine business activities.
Sep-15	28-Sep-2015	Sarla Performance Fibers Ltd.	AGM	Mgmt			For	Approved as part of routine business activities.
Sep-15	28-Sep-2015	Sarla Performance Fibers Ltd.	AGM	Mgmt	Appoint Neha K. Jhunjhunwala as Director liable to retire by rotation	For	For	Approved as part of routine business activities.
Sep-15	28-Sep-2015	Sarla Performance Fibers Ltd.	AGM	Mgmt	Approve Sub-division / Stock Split of Equity Shares from ₹ 10 each to Re 1 each	For	For	Approved as part of routine business activities.
Sep-15	28-Sep-2015	Sarla Performance Fibers Ltd.	AGM	Mgmt	Approve alteration of Memorandum of Association	For	For	Approved as part of routine business activities.
Sep-15	28-Sep-2015	Sarla Performance Fibers Ltd.	AGM	Mgmt	Approve alteration of Articles of Association	For	For	Approved as part of routine business activities.
Sep-15	28-Sep-2015	Sarla Performance Fibers Ltd.	AGM	Mgmt	Approve adoption of new set of Articles of Association in-line with Companies Act 2013	For	For	Approved as part of routine business activities.
Sep-15	28-Sep-2015	Mold-Tek Packaging	AGM	Mgmt	Ratify appointment of M/s. Praturi & Sriram as auditor for one year	For	For	Approved as part of routine business activities.
Sep-15	28-Sep-2015	Mold-Tek Packaging	AGM	Mgmt	Ratify increase/revision of remuneration to J. Lakshmana Rao, Chairman & Managing Director	For	For	Approved as part of routine business activities.
Sep-15	28-Sep-2015	Mold-Tek Packaging	AGM	Mgmt	Ratify increase/revision of remuneration to A. Subramanyam, Deputy Managing Director	For	For	Approved as part of routine business activities.
Sep-15	28-Sep-2015	Mold-Tek Packaging	AGM	Mgmt	Ratify increase/revision of remuneration to P. Venkateswara Rao, Deputy Managing Director	For	For	Approved as part of routine business activities.
Sep-15	28-Sep-2015	Mold-Tek Packaging	AGM	Mgmt	Approve the amended Article of Association	For	For	Approved as part of routine business activities.
Sep-15	28-Sep-2015	Polyplex Corporation	AGM	Mgmt	Declare dividend	For	For	Approved as part of routine business activities.

	ı	<u> </u>		1				
Quarter	Meeting Date	Company Name	Type of meetings (AGM/ EGM)	Proposal by Mgmt or Shareholder	Proposal's description	Investee company's Mgmt Recommendation	Vote (For/ Against/ Abstain)	Reason supporting the vote decision
Sep-15 Sep-15	28-Sep-2015 28-Sep-2015	Polyplex Corporation Polyplex Corporation	AGM AGM	Mgmt Mgmt	Ratify appointment of M/s. Lodha & Co	For For	For For	Approved as part of routine business activities. Approved as part of routine business activities.
Sep-15	28-Sep-2015	Polyplex Corporation	AGM	Mgmt	as auditor for one year Appoint Ms. Pooja Haldea as Independent Director	For	For	Approved as part of routine business activities.
Sep-15	28-Sep-2015	Polyplex Corporation	AGM	Mgmt	Waiver of excess remuneration to Mr. Pranay Kothari, whole-time Director	For	For	Approved as part of routine business activities.
Sep-15	28-Sep-2015	Polyplex Corporation	AGM	Mgmt	Ratify remuneration to Mr. Pranay Kothari, whole-time Director		For	Approved as part of routine business activities.
Sep-15	28-Sep-2015	Polyplex Corporation	AGM	Mgmt	Ratify re-appointment and remuneration to Mr. Pranay Kothari, whole-time Director		For	Approved as part of routine business activities.
Sep-15	28-Sep-2015	Polyplex Corporation	AGM	Mgmt	Approve appointment of Mr. Sanjiv Saraf Director	For	For	Approved as part of routine business activities.
Sep-15	28-Sep-2015	Polyplex Corporation	AGM	Mgmt	Approve remuneration to cost auditors M/s Sanjay Gupta and Associates	For	For	Approved as part of routine business activities.
Sep-15	28-Sep-2015	Polyplex Corporation	AGM	Mgmt	Approve remuneration to Mr. Sanjiv Saraf	For	For	Approved as part of routine business activities.
Sep-15	28-Sep-2015	Bank of Baroda	EGM	Mgmt	Approve fund raising upto ₹ 17.86 bn through preferential allotment of shares to Government of India (GoI)		For	Bank of Baroda's (BoB) capital adequacy ratio of 12.0% (Tier 1 capital of 9.4%) on 30 June 2015 is well within the requirements of the Basel III regulations. In order to plan for growth and an increase in its balance sheet size, the bank plans to raise equity. In order to raise ₹ 17.86 bn, the bank plans to issue −92.66 mn shares at ₹ 192. 74 per share (CMP = ₹ 175.2) to GoI. This is expected to increase GoI's stake in the bank to 59.24% from 57.53%, and result in a 4.0% dilution on the expanded equity base. The equity infusion will help support the bank's capital adequacy requirements and help it grow.
Sep-15	28-Sep-2015	Bank of India	EGM	Mgmt	To create, offer, issue, and allot 127 mn equity shares of ₹ 10.0 each for cash at an issue price of ₹ 193.30 per share, aggregating up to ₹ 24.55 bn to Government of India (GoI) on preferential basis	For	For	Bank of India seeks shareholder approval in the ensuing EGM, to create, offer, issue, and allot 127 mn equity shares of ₹ 10.0 each for cash at an issue price of ₹ 193.30 per share, aggregating up to ₹ 24.55 bn to Gol on preferential basis. Gol has been periodically infusing capital into the public sector banks with an intention of maintaining the banks' capital adequacy ratios. Bank of India's capital adequacy ratio as of 31 March 2015 is 10. 75% as per the Basel III guidelines. The proposed equity infusion is to shore up the capital adequacy of the bank and to fund the general business needs of the bank.
Sep-15	28-Sep-2015	Maharashtra Seamless Limited	AGM	Mgmt	Adoption of standalone financial statements for the year ended 31 March 2015; b. Adoption of consolidated financial statements for the year ended 31 March 2015		For	Approved as regular business activity.
Sep-15	28-Sep-2015	Maharashtra Seamless Limited	AGM	Mgmt	Declare equity dividend of ₹ 5.0 per share (Face Value: ₹ 5)	For	For	Approved as regular business activity.
Sep-15	28-Sep-2015	Maharashtra Seamless Limited	AGM	Mgmt	Reappoint D. P. Jindal as Director	For	For	D. P. Jindal is the promoter chairman of MSL. His appointment is in-line with all statutory requirements. We are fine with the same.
Sep-15	28-Sep-2015	Maharashtra Seamless Limited	AGM	Mgmt	Reappointment of Kanodia Sanyal & Associates, as statutory auditors for one year		For	We are fine with re-appointment of Kanodia Sanyal & Associates, as statutory auditors for one year.
Sep-15	28-Sep-2015	Maharashtra Seamless Limited	AGM	Mgmt	Appoint Dr. Roma Kumar as Independent Director for five years till 27 September 2020	For	For	Dr. Roma Kumar appointment is in-line with all statutory requirements. We are fine with the same.
Sep-15	28-Sep-2015	Maharashtra Seamless Limited	AGM	Mgmt	Appoint D. P. Jindal as Executive Chairman for five years from 1 April 2015 and to fix his remuneration	For	For	We are fine with D P Jindal's appointment as Exe Chairman and fixing of his remuneration.
Sep-15	28-Sep-2015	Maharashtra Seamless Limited	AGM	Mgmt	Reappoint Saket Jindal as Managing Director for five years from 1 April 2015 and to fix his remuneration	For	For	We are fine with Saket Jindal's appointment as MD and fixing of his remuneration.
Sep-15	·	Maharashtra Seamless Limited	AGM		Approve related party transactions with Star Drilling Pte. Ltd., Singapore (an Associate) for giving Corporate Guarantees of USD 150 mn		Against	Subsidiaries and other group ventures have not added significant value to the Company's operations in FY15. Additionally, MSL's financial profile has reported a secular decline between since FY12, with a marginal improvement in FY15. Given this, we believe the company would be better placed in containing its exposure to group companies.
Sep-15	28-Sep-2015	Maharashtra Seamless Limited	AGM	Mgmt	Approve related party transactions with Dev Drilling Pte. Ltd., Singapore (a Joint Venture) for giving Corporate Guarantees and providing securities of USD 182.25 mn	For	Against	Subsidiaries and other group ventures have not added significant value to the Company's operations in FY15. Additionally, MSL's financial profile has reported a secular decline between since FY12, with a marginal improvement in FY15. Given this, we believe the company would be better placed in containing its exposure to group companies.



	T	I						
Quarter	Meeting Date	Company Name	Type of meetings (AGM/ EGM)	Proposal by Mgmt or Shareholder	Proposal's description	Investee company's Mgmt Recommendation	Vote (For/ Against/ Abstain)	Reason supporting the vote decision
Sep-15	·	Maharashtra Seamless Limited	AGM	Mgmt	Approve related party transactions with Internovia Natural Resources FZ LLC, UAE (a subsidiary) for giving loans and Corporate Guarantees of USD 83.98 mn		Against	Subsidiaries and other group ventures have not added significant value to the Company's operations in FY15. Additionally, MSLs financial profile has reported a secular decline between since FY12, with a marginal improvement in FY15. Given this, we believe the company would be better placed in containing its exposure to group companies.
Sep-15	28-Sep-2015	Sarla Performance Fibers Ltd.	AGM	ivigmt	Adoption of standalone and consolidated financial statements for the year ended 31 March 2015	For	For	This is in regular course of business and we approve the same.
Sep-15	·	Sarla Performance Fibers Ltd.	AGM	Mgmt	Declare dividend of ₹ 8.0 per share of face value ₹ 10		For	Despite a flat PAT from FY14, Sarla Performance Fibers Ltd. (SPFL) has declared a dividend of ₹ 8 per share up 6. 7% from ₹ 7.5 per share in FY14. The dividend payout ratio improved to 23.9% from 18.8% in FY14. We approve the same.
Sep-15	28-Sep-2015	Sarla Performance Fibers Ltd.	AGM	Mgmt	Reappoint Madhusudan S. Jhunjhunwala as Director	For	For	Madhusudan S. Jhunjhunwala's appointment is in-line with all statutory requirements and we approve the same.
Sep-15	28-Sep-2015	PNC Infratech Limited	AGM	Mgmt	Adoption of standalone and consolidated financial statements for the year ended 31 March 2015	For	For	Approved as regular business activity.
Sep-15	28-Sep-2015	PNC Infratech Limited	AGM		Declare dividend of ₹ 1.5 per share (FV ₹ 10)		For	Approved as regular business activity.
Sep-15	28-Sep-2015	PNC Infratech Limited	AGM	Mgmt	Reappoint Naveen Kumar Jain as Director	For	For	Naveen Kumar Jain, is part of the promoter group and a whole- time director on the board. His re-appointment is in-line with the statutory requirements. We are fine with the same.
Sep-15	28-Sep-2015	PNC Infratech Limited	AGM	Mgmt	Reappoint Anil Kumar Rao as Director	For	For	Anil Kumar Rao is a whole-time director on the board. His reappointment is in-line with the statutory requirements. We are fine with the same.
Sep-15	28-Sep-2015	PNC Infratech Limited	AGM	Mgmt	Ratify Purushottam Agrawal & Company and S.S. Kothari Mehta & Co. as joint statutory auditors for one year	For	For	Under the Companies Act 2013, an audit firm/network's tenure may extend to a maximum of two consecutive terms of five years each (maximum 10 years). The company has time to comply. We are fine with the same.
Sep-15	28-Sep-2015	PNC Infratech Limited	AGM	Mgmt	Keep company documents at the new Delhi office of the Registrar & Share Transfer Agent (RTA)	For	For	The move will not impact the accessibility of documents by minority shareholders. We are fine with the same.
Sep-15	28-Sep-2015	PNC Infratech Limited	AGM	Mgmt	Fix remuneration payable to R K G & Associates as cost auditor for FY16	For	For	The proposed remuneration of $\overline{\epsilon}$ 40,000 payable to the cost auditor in FY16 is reasonable, compared to the size and scale of the company. We are fine with the same.
Sep-15	28-Sep-2015	Mold-Tek Packaging	AGM	Mgmt	Adoption of standalone and consolidated financial statements for the year ended 31 March 2015	For	For	This is in regular course of business and we approve the same.
Sep-15 Sep-15		Mold-Tek Packaging Mold-Tek Packaging	AGM AGM		Declare dividend Reappoint J Mytraeyi as Director	For For	For For	Approved as part of routine business activity J Mytraeyi appointment is in-line with all statutory requirements and we approve the same.
Sep-15	28-Sep-2015	Polyplex Corporation	AGM	Mgmt	Adoption of standalone and consolidated financial statements for the year ended 31 March 2015	For	For	This is in regular course of business and we approve the same.
Sep-15	28-Sep-2015	City Online Services Ltd.	AGM	Mgmt	Adoption of statement of P & L, Balance sheet, report of Directors and Auditors for the financial year 31st March 2015.	For	For	Pertains to regular business activities.
Sep-15	28-Sep-2015	City Online Services Ltd.	AGM	Mgmt	Reappointment of Shri S Raghava Rao, Director who retires by rotation and being eligible offers himself for reappointment.	For	For	S Raghava Rao's appointment is in-line with all statutory requirements.
Sep-15	28-Sep-2015	City Online Services Ltd.	AGM	Mgmt	Reappointment of Shri R Krishna Mohan, Director who retires by rotation and being eligible offers himself for reappointment.	For	For	R Krishna Mohan's appointment is in-line with all statutory requirements.
Sep-15	28-Sep-2015	City Online Services Ltd.	AGM	Mgmt	Reappointment of M/s Seshachalam & Co, Chartered accountants as Statutory Auditors & fixing their remuneration.	For	For	The appointment of M/s Seshachalam & Co as Statutory Auditors is in-line with the provisions of Section 139 of the Companies Act 2013.
Sep-15	28-Sep-2015	City Online Services Ltd.	AGM	Mgmt	Increase of remuneration of Shri S Raghava Rao, Chairman cum Managing Director.	For	For	The proposed remuneration is commensurate with the size and profitability of the company
Sep-15	28-Sep-2015	City Online Services Ltd.	AGM	Mgmt	Increase of remuneration of Shri Ch Harinath, Executive Director.	For	For	The proposed remuneration is commensurate with the size and profitability of the company
Sep-15	28-Sep-2015	City Online Services Ltd.	AGM	Mgmt	Increase of remuneration of Shri R Krishna Mohan, Director (Finance & Administration)	For	For	The proposed remuneration is commensurate with the size and profitability of the company
Sep-15	28-Sep-2015	City Online Services Ltd.	AGM	Mgmt	Replacement of Articles with new set of Articles of Association.	For	For	The new AoA is required to comply with the changes in the Companies Act 2013
Sep-15	29-Sep-2015	Kalpataru Power Transmission Limited	AGM	Mgmt	To reappoint Manish Mohnot as a Joint Managing Director with effect from 1 April 2015 upto 31 May 2015 and to appoint as a Managing Director with effect from 1 June 2015 upto 31st March, 2020 and fix the terms of remuneration		For	Approved as part of routine business activities.

Quarter	Meeting Date	Company Name	Type of meetings (AGM/ EGM)	Proposal by Mgmt or Shareholder	Proposal's description	Investee company's Mgmt Recommendation	Vote (For/ Against/ Abstain)	Reason supporting the vote decision
Sep-15	29-Sep-2015	Kalpataru Power Transmission Limited	AGM	Mgmt	To issue secured/unsecured redeemable non-convertible debentures upto ₹ 3.0 bn	For	For	Approved as part of routine business activities.
Sep-15	29-Sep-2015	Kalpataru Power Transmission Limited	AGM	Mgmt	To ratify the payment of ₹ 0.1 mn as remuneration to KG Goyal & Associates, Cost Auditors for the year ending 31 March 2016	For	For	Approved as part of routine business activities.
Sep-15	29-Sep-2015	Credit Analysis and Research Ltd.	AGM	Mgmt	Adoption of standalone and consolidated financial statements for	For	For	Approved as part of routine business activity.
Sep-15	29-Sep-2015	Credit Analysis and Research Ltd.	AGM	Mgmt	the year ended 31 March 2015 Ratify interim dividend of ₹ 6 per share, special dividend of ₹ 65 per share and declare final dividend of ₹ 8 per share (FV ₹ 10)	For	For	The total dividend per share has increased from ₹ 28 to ₹ 79 in FY15. Consequently, the payout ratio has surged from 73.4% to 192.0%.
Sep-15	29-Sep-2015	Credit Analysis and Research Ltd.	AGM	Mgmt	Ratify Khimji Kunverji & Co as statutory auditor for one year	For	For	Khimji Kunverji & Co. has been the statutory auditor since FY12. Prior to them, Om Prakash S. Chaplot & Co were auditing the company's accounts. The tenure of the statutory auditor is less than 10 years, which is in-line with the statutory norms.
Sep-15	29-Sep-2015	Credit Analysis and Research Ltd.	AGM	Mgmt	Reappoint Rajesh Mokashi as Director	For	For	Rajesh Mokashi is the deputy MD of the company. His reappointment is in-line with the statutory requirements.
Sep-15	29-Sep-2015	Credit Analysis and Research Ltd.	AGM	Mgmt	Appoint S. B. Mainak as Director	For	For	S. B. Mainak is Executive Director (Investment Operations) in LIC. His appointment is in-line with the statutory requirements.
Sep-15	29-Sep-2015	Credit Analysis and Research Ltd.	AGM	Mgmt	Reappoint D.R. Dogra as MD & CEO and fix his remuneration for a period of one year	For	For	D. R. Dogra has been associated with the company since 1993 and has been its MD & CEO since August 2009. His term was extended by one year in the previous AGM and is being further extended by another year in the upcoming AGM. His proposed pay comprises ₹ 17.3 mn as fixed pay (including perquisites), ₹ 1.8 mn as performance linked incentive, and commission of upto 1% of net profits.
Sep-15	29-Sep-2015	Multi Commodity Exchange of India Ltd.	AGM	Mgmt	Adoption of financial statements for the year ended 31 March 2015	For	For	Approved as part of routine business activity.
Sep-15	29-Sep-2015	Multi Commodity Exchange of India Ltd.	AGM	Mgmt	Declare dividend of ₹ 10 per share (FV ₹ 10)	For	For	The dividend per share has remained unchanged at ₹ 10 in FY15. However due to a decline in profits, the payout ratio has increased from 39.0% to 48.8%.
Sep-15	29-Sep-2015	Multi Commodity Exchange of India Ltd.	AGM	Mgmt	Reappoint Shah Gupta & Co. as statutory auditor for five years	For	For	Shah Gupta & Co replaced Deloitte, Haskins & Sells as the statutory auditor in FY14. Their re-appointment is in-line with the statutory requirements.
Sep-15	29-Sep-2015	Multi Commodity Exchange of India Ltd.	AGM	Mgmt	Appoint Ms. Padma Raghunathan as Shareholder Director	For	For	Ms. Padma Raghunathan is CGM (Finance) at NABARD. She replaces R Amalorpavanathan as NABARD's nominee on the board. Her appointment is in-line with the statutory requirements.
Sep-15	29-Sep-2015	Multi Commodity Exchange of India Ltd.	AGM	Mgmt	Appoint Hemang Raja as Shareholder Director	For	For	Hemang Raja is the former MD & CEO of IL&FS Investmart Limited. His appointment is in-line with the statutory requirements.
Sep-15	29-Sep-2015	Multi Commodity Exchange of India Ltd.	AGM	Mgmt	Appoint Ms. Madhu Vadera Jayakumar as Shareholder Director	For	For	Ms. Madhu Vadera Jayakumar is the founder CEO of E-commodities Limited. Her appointment has been proposed by Radhakishan S. Damani, who holds 1.3% stake in the company. Her appointment is in-line with the statutory requirements.
,	29-Sep-2015	Multi Commodity Exchange of India Ltd.	AGM	Mgmt	Appoint Amit Goela as Shareholder Director		For	Amit Goela is a Partner at Rare Enterprises. His appointment has been proposed by Rakesh Jhunjhunwala, who holds 3.9% stake in the company. His appointment is in-line with the statutory requirements.
Sep-15	29-Sep-2015	Multi Commodity Exchange of India Ltd.	AGM	Mgmt	Appoint Dr. Govinda Rao Marapalli as an Independent Director for five years	For	For	Dr. Govinda Rao Marapalli is the former Director, National Institute of Public Finance and Policy, New Delhi. His appointment is in-line with the statutory requirements.
Sep-15	29-Sep-2015	Multi Commodity Exchange of India Ltd.	AGM	Mgmt	Amend ESOP - 2008 Scheme of the company	For	For	In order to make the ESOP scheme attractive for its employees, the company proposes to reduce the vesting period from four years to three years and offer a 10% discount on the exercise price. The amendments will be effective for all stock options granted on and after November 2014. The company had granted 172,600 stock options in November 2014 at an exercise price of ₹ 851. An additional 10% discount implies that the revised exercise price will be ₹ 765.9. This will lead to an incremental cost of ₹ 14. 7 mn.
Sep-15	29-Sep-2015	Multi Commodity Exchange of India Ltd.	AGM	Mgmt	Approve revision in sitting fees to ₹ 75000 per meeting for non-executive directors	For	For	The company is seeking to increase the sitting fees per board meeting from ₹ 40000 to ₹ 75000. The Companies Act 2013 allows companies to pay sitting fees upto ₹ 100,000 per board/committee meeting. The proposed amounts are below this limit.
Sep-15	29-Sep-2015	Multi Commodity Exchange of India Ltd.	AGM	Mgmt	Amend Articles of Association (AoA) to revise maximum board size to 15 members	For	For	The current AoA of the company allows a maximum board size of 18 members. The company wants to amend the AoA to limit the board size to 15 members. This is an operational decision and within the limits stipulated under Companies Act 2013.
Sep-15	29-Sep-2015	Sadbhav Engineering Ltd.	AGM	Mgmt	Adoption of standalone financial statements for the year ended 31 March 2015. b. Adoption of consolidated financial statements for the year ended 31 March 2015		For	Approved as regular business activity.



Quarter	Meeting Date	Company Name	Type of meetings (AGM/ EGM)	Proposal by Mgmt or Shareholder	Proposal's description	Investee company's Mgmt Recommendation	Vote (For/ Against/ Abstain)	Reason supporting the vote decision
Sep-15	29-Sep-2015	Sadbhav Engineering Ltd.	AGM	Mgmt	Declaration of dividend of ₹ 0.7 per		For	Approved as regular business activity.
Sep-15	29-Sep-2015	Sadbhav Engineering Ltd.	AGM	_	share (Face Value: ₹ 1) Re-appoint Shashin Patel as Director	For	For	Shashin Patel is part of the promoter family and Joint Managing Director of Sadbhav Engineering. His re-appointment is in-line with
Sep-15	29-Sep-2015	Sadbhav Engineering Ltd.	AGM	Mgmt	Re-appoint Nitin Patel as Director	For	For	statutory requirements. We are fine with the same. Nitin Patel is part of the promoter family and is CEO of Sadbhav Engineering. His re-appointment is in-line with statutory
Sep-15	29-Sep-2015	Sadbhav Engineering Ltd.	AGM	Mgmt	Ratify Surana Maloo & Co. as statutory auditors for one year	For	For	requirements. We are fine with the same. Surana Maloo & Co. have been the company's auditors for the last three years. Their appointment as statutory auditors complies with the requirements of Section 139 of the Companies Act 2013. We are fine with the same.
Sep-15	29-Sep-2015	Sadbhav Engineering Ltd.	AGM	Mgmt	Appoint Ms. Purvi Parikh as Independent Director for five years	For	For	Her appointment is in-line with statutory requirements. We are fine with the same.
Sep-15	29-Sep-2015	Sadbhav Engineering Ltd.	AGM	Mgmt			For	The total remuneration proposed to be paid to the cost auditors in FY15 and FY16 is reasonable compared to the size and scale of operations. We are fine with the same.
Sep-15	29-Sep-2015	Sadbhav Engineering Ltd.	AGM	Mgmt	Approve issue of Secured/Unsecured Non-Convertible Securities to be privately placed		For	We are fine with the same. Will help in funding requirement.
Sep-15	29-Sep-2015	Sadbhav Engineering Ltd.	AGM	Mgmt	Approve investments in body corporate upto ₹ 3.0 bn in excess of threshold calculated under section 186 of the Companies Act 2013		For	The proposed resolution will enable Sadbhav Engineering to invest in its subsidiaries. The transactions are required for the growth and operations of the consolidated entity. We are fine with the same.
Sep-15	29-Sep-2015	Sadbhav Engineering Ltd.	AGM	Mgmt	Ratify related party transactions with subsidiary companies aggregating ₹ 51.8 bn for FY15 and beyond	For	For	These transactions are in the ordinary course of business and are at arm's length pricing. We are fine with the same
Sep-15	29-Sep-2015	Kalpataru Power Transmission Limited	AGM	Mgmt			For	This is in regular course of business and we approve the same.
Sep-15	29-Sep-2015	Kalpataru Power Transmission Limited	AGM	Mgmt	To declare dividend of ₹ 1.5 per share (FV ₹ 2.0)	For	For	The dividend is ₹ 1.5 per share (FV ₹ 2.0) and the pay-out ratio is 16.4% for FY15. We approve the same.
Sep-15	29-Sep-2015	Kalpataru Power Transmission Limited	AGM	Mgmt	To reappoint Manish Mohnot as director	For	For	Manish Mohnot is the Managing Director of the company. His re-appointment is in-line with all the statutory requirements. We approve the same.
Sep-15	29-Sep-2015	Kalpataru Power Transmission Limited	AGM	Mgmt	To ratify Deloitte Haskins & Sells as statutory auditors	For	For	Approved as part of routine business activity
Sep-15	29-Sep-2015	Kalpataru Power Transmission Limited	AGM	Mgmt	To appoint (Ms.) Anjali Seth as director	For	For	Anjali Seth is the former Legal Head of Standard Chartered Bank, India. Her appointment is in-line with all the statutory requirements and we approve the resolution.
Sep-15	30-Sep-2015	KNR construtions Limited	AGM	Mgmt	a) Adoption of standalone financial statements for the year ended 31 March 2015. b) Adoption of consolidated financial statements for the year ended 31 March 2015		For	Approved as part of routine business activities.
Sep-15	30-Sep-2015	KNR construtions Limited	AGM	Mgmt	Declare dividend of Re.1.0 per equity share of face value ₹ 10.0 each	For	For	Approved as part of routine business activities.
Sep-15	30-Sep-2015	Prestige Estates Projects Limited	AGM	Mgmt	Approve private placement of securities of upto ₹ 10 bn by way of redeemable non-convertible debentures		For	The board proposes to raise ₹ 10.0 bn through issue of redeemable non-convertible debentures on private placement basis. Prestige's NCDs are rated 'ICRA A+/Stable', which denotes adequate degree of safety regarding timely servicing of financial obligations.
Sep-15	30-Sep-2015	KNR construtions Limited	AGM	Mgmt	Reappoint K. Jalandhar Reddy as a Director	For	For	K. Jalandhar Reddy belongs to the promoter family and has been on the board for 20 years. His re-appointment is in-line with all the statutory requirements. We are fine with the same.
Sep-15	30-Sep-2015	KNR construtions Limited	AGM	Mgmt	Reappoint Sukumar Babu & Co. as statutory auditors for one year	For	For	We are fine with the re-appointment of Sukumar Babu & Co. As statutory auditors for one year. As per companies act, they still have time to apopint new auditors.
Sep-15	30-Sep-2015	KNR construtions Limited	AGM	Mgmt	Ratify remuneration to K. K. Rao & Associates, Cost Accountants, for FY16	For	For	Payment is commensurate to the size of the company. We are fine with the same.
Sep-15	30-Sep-2015	Prestige Estates Projects Limited	AGM	Mgmt	Adoption of financial statements for the year ended 31 March 2015	For	For	Approved as part of routine business activity
Sep-15	30-Sep-2015	Prestige Estates Projects Limited		Mgmt	To declare final dividend of ₹ 1.5 per share (face value ₹ 10.0)		For	Prestige Estates Projects Limited (Prestige) has proposed a final dividend of ₹ 1.5 per equity share of face value ₹ 10.0 for the year ended 31 March 2015. The total dividend proposed to be paid (including dividend tax) is ₹ 719.3 mn in FY15. The company's dividend payout ratio is 17.4%.
Sep-15	·	Prestige Estates Projects Limited		Mgmt	Reappointment of Rezwan Razack as Whole-time Director		For	Rezwan Razack is the Joint Managing Director of the Company. His re-appointment is in-line with all the statutory requirements.
Sep-15	30-Sep-2015	Prestige Estates Projects Limited	AGM	Mgmt	Ratification of Deloitte Haskins & Sells as statutory auditors	For	For	Deloitte Haskins & Sells were reappointed for a period of 3 years in the company's 2014 AGM. Under the Companies Act 2013, auditor (re)appointment must be ratified annually. The aggregate tenure of the statutory auditors is less than 10 years, which is in-line with the provisions of the Companies Act, 2013.

	1	I		ı		_	1	
Quarter	Meeting Date	Company Name	Type of meetings (AGM/ EGM)	Proposal by Mgmt or Shareholder	Proposal's description	Investee company's Mgmt Recommendation	Vote (For/ Against/ Abstain)	Reason supporting the vote decision
Sep-15	30-Sep-2015	Prestige Estates Projects Limited	AGM	Mgmt	Appointment of Ms. Uzma Irfan as Whole-time Director	For	For	Ms. Uzma Irfan is responsible for marketing communication, corporate communication, branding and all image related initiatives for the Prestige Group. Her appointment is in-line with all the statutory requirements.
Sep-15	30-Sep-2015	Prestige Estates Projects Limited	AGM	Mgmt	Ratify payment of remuneration to cost auditor	For	For	The board has approved the appointment of Pranabandhu Dwibedy as cost auditor for FY16 with the remuneration as recommended by the Audit Committee and as may be mutually agreed to by the auditor and the Board of Directors. This resolution has been flagged for transparency risk since the amount to be paid is not specified.
Sep-15	30-Sep-2015	Just Dial Limited	AGM	Mgmt	Adoption of standalone and consolidated financial statements for the year ended 31 March 2015	For	For	Approved as part of routine business activity.
Sep-15	30-Sep-2015	Just Dial Limited	AGM	Mgmt	Declare dividend of ₹ 2 per equity share (face value of ₹ 10.0 each)	For	For	Just Dial has maintained the same dividend of ₹ 2 per share as the previous year. For FY15, the total dividend (including dividend tax) amounts to ₹ 169. 7 mn. Dividend payout for FY15 is 12.2%.
Sep-15	30-Sep-2015	Just Dial Limited	AGM	Mgmt	Reappoint V. Krishnan as a Director	For	For	V. Krishnan is the COO and a co-founder of Just Dial Limited. He attended 66. 7% of the board meetings held in FY15, and 84.6% of the board meetings held in FY14.
Sep-15	30-Sep-2015	Just Dial Limited	AGM	Mgmt	Ratify S.R. Batliboi & Associates LLP as statutory auditors for FY16	For	For	S. R. Batliboi & Associates LLP have been the company's auditors for five years (since 2010).
Sep-15	30-Sep-2015	Just Dial Limited	AGM	Mgmt	Adopt new Articles of Association	For	For	With the coming into force of the Companies Act, 2013, several provisions of the existing Articles of Association (AoA) of the Company require alteration or deletion. Accordingly, the Company has proposed to replace the entire existing AoA. Shareholders will be required to visit the company's premises to understand the proposed alterations and review the revised AoA.
Sep-15	30-Sep-2015	Just Dial Limited	AGM	Mgmt	Approval to give loans, make investments and to provide guarantee of ₹ 20.0 bn under Section 186 of the Companies Act, 2013	For	For	The limit of ₹ 20.0 bn is significantly higher than the outstanding intercorporate transactions of ₹ 7. 7 bn. Nevertheless, we are FOR this resolution because we believe the company will continue to remain judicious with respect to its investment decisions, as it has in the past.
Sep-15	30-Sep-2015	ACCELYA KALE SOLUTIONS LIMITD	AGM	Mgmt	Adoption of standalone and consolidated financial statements for the year ended 31 March 2015	For	For	Pertains to regular business activities.
Sep-15	30-Sep-2015	ACCELYA KALE SOLUTIONS LIMITD	AGM	Mgmt	To confirm interim dividend of ₹ 11.0 per share and declare final dividend of ₹ 25.0 per share (Face value ₹ 10.0)	For	For	The total dividend for the year aggregates to ₹ 36.0 per share and the payout ratio is 81.4%.
Sep-15	30-Sep-2015	ACCELYA KALE SOLUTIONS LIMITD	AGM	Mgmt	To reappoint Philippe Lesueur as director	For	For	Philippe Lesueur is the Chairman of the company. His reappointment is in-line with all the statutory requirements.
Sep-15	30-Sep-2015	ACCELYA KALE SOLUTIONS LIMITD	AGM	Mgmt	To ratify BSR and Co. LLP as statutory auditors	For	For	BSR and Co. LLP has been the auditor of the company for the past five years. The ratification is in-line with the provisions of Section 139 of the Companies Act 2013.
Sep-15	30-Sep-2015	ACCELYA KALE SOLUTIONS LIMITD	AGM	Mgmt	To approve payment of one time special bonus to Vipul Jain, Managing Director of the company	For	For	Vipul Jain will be stepping down as Managing Director effective 30 September 2015. The company proposes to pay him one-time special bonus of ₹ 10.0 mn as a token gesture. For FY15 he was paid ₹ 25.3 mn. Over the last five years, his remuneration has moved in-line with the company's financial performance.
Sep-15		ACCELYA KALE SOLUTIONS LIMITD	AGM	Mgmt	To appoint Ms. Neela Bhattacherjee as director	For	For	Neela Bhattacherjee has worked with Accelya for the past 15 years and is currently responsible for product strategy, sales and customer relationships. Her appointment is in-line with all the statutory requirements.
Sep-15	·	ACCELYA KALE SOLUTIONS LIMITD	AGM	3	To appoint Ms. Neela Bhattacherjee as a Whole-Time Director from 5 August 2015 to 30 September 2015 and as Managing Director from 1 October 2015 to 30 June 2018 and fix the terms of remuneration		For	The maximum proposed remuneration payable to Neela Bhattacherjee is ₹ 14. 75 mn per annum. She will entitled for an annual increment up to 20%. The proposed remuneration is reasonable in absolute terms and commensurate with the size and financial performance of the company.
Sep-15	30-Sep-2015	ACCELYA KALE SOLUTIONS LIMITD	AGM	Mgmt	To reappoint Vipul Jain as director	For	For	Vipul Jain has served as Managing Director of the company for more than 20 years. He will be stepping down as Managing Director effective 30 September 2015 and shall serve on board as non-executive director. His re-appointment is in-line with all the statutory requirements.
Sep-15	30-Sep-2015	ACCELYA KALE SOLUTIONS	AGM	Mgmt	To appoint John Johnston as director	For	For	John Johnston is the CEO of Accelya Group. His appointment is in-line with all the statutory requirements.
Sep-15	30-Sep-2015	ACCELYA KALE SOLUTIONS LIMITD	AGM	Mgmt	To approve payment of commission up to 1% of net profit to non-executive directors for a period of five years	For	For	In the last three years the commission paid to independent directors has ranged between 0.03% and 0.05% of net profit.
Dec-15	1-Oct-15	SOLAR INDUSTRIES INDIA LIMITED	Postal Ballot	Mgmt	Alteration of MoA	For	For	These changes are being introduced to comply with the provisions of Companies Act 2013
Dec-15	1-Oct-15	SOLAR INDUSTRIES INDIA LIMITED	Postal Ballot	Mgmt	Adoption of new set of AoA	For	For	These changes are being introduced to comply with the provisions of Companies Act 2013
Dec-15	14-Oct-15	JYOTHY LABORATORIES LIMITED	Postal Ballot	Mgmt	Re-appointment and payment of remuneration to Mr. Raghunandan Sathyanarayan Rao	For	For	Normal business resolution.
Dec-15	21-Oct-15	ASTRAL POLY TECHNIK LIMITED	Postal Ballot	Mgmt	To approve Preferential Issue of Equity Shares	For	For	This is the consideration paid for increasing the stake to 100% in a company. The valuation seems fair and we are fine with it.



		I				_	1	
Quarter	Meeting Date	Company Name	Type of meetings (AGM/ EGM)	Proposal by Mgmt or Shareholder	Proposal's description	Investee company's Mgmt Recommendation	Vote (For/ Against/ Abstain)	Reason supporting the vote decision
Dec-15	21-Oct-15	ASTRAL POLY TECHNIK LIMITED	Postal	Mgmt	To approve Employee Stock Option		For	This is important to maintain good talent across verticles. We are
Dec-15	27-Oct-15	SYMPHONY LIMITED	Ballot AGM	Mamt	Scheme Adoption of Accounts	For	For	fine with the same Voted as a part of routine business activity
	27-Oct-15	SYMPHONY LIMITED	AGM		Confirmation of Interim Dividend and declaration of Final Dividend		For	Voted as a part of routine business activity
Dec-15	27-Oct-15	SYMPHONY LIMITED	AGM	Mgmt	Re-appointment of Ms Jonaki Bakeri as Director	For	For	Voted as a part of routine business activity
Dec-15	27-Oct-15	SYMPHONY LIMITED	AGM	Mgmt	Appointment of M/s Deloitte Haskins & Sells, Chartered Accountants as Auditors	For	For	Voted as a part of routine business activity
Dec-15	27-Oct-15	SYMPHONY LIMITED	AGM	Mgmt	Appointment of Mr. Naishadh Parikh as an Independent director	For	For	Voted as a part of routine business activity
Dec-15	27-Oct-15	SYMPHONY LIMITED	AGM	Mgmt	Appointment of Mr. Darshan Patel as an	For	For	Voted as a part of routine business activity
Dec-15	4-Nov-15	Sun Pharmaceutical Industries Limited	Postal Ballot	Mgmt	Independent Director Give loan(s)/guarantee(s), make investments upto ₹ 500 Billion		For	Sun Pharmaceutical Industries Limited (Sun Pharma) proposed to validate its existing ₹ 500 bn limit for inter-corporate transactions: this limit was last approved by shareholders in its 2014 AGM. Because the Companies Act has changed, it needs this revalidation through a postal ballot. Automatic limit Under Section 186 of the Companies Act, 2013 aggregates to ₹ 224.4 bn (based on the 31 March 2015 balance sheet). Existing exposure under inter-corporate transactions, after the merger with Ranbaxy, aggregates around ₹ 284.1 bn. Therefore, the company needs to revalidate its limit and we approve the same
	9-Nov-15 9-Nov-15	KENNAMETAL INDIA LIMITED KENNAMETAL INDIA LIMITED	AGM AGM			For For	For For	Voted as a part of routine business activity Voted as a part of routine business activity
	9-Nov-15	KENNAMETAL INDIA LIMITED	AGM		Appointment of M/s Price Waterhouse		For	Voted as a part of routine business activity Voted as a part of routine business activity
Dec-15	9-Nov-15	KENNAMETAL INDIA LIMITED	AGM	Mgmt	& Co Bangalore LLP, Chartered Accountants as Auditors Appointment of Mr. John H Jacko Jr as	For	For	Voted as a part of routine business activity
Dec-15	9-Nov-15	KENNAMETAL INDIA LIMITED	AGM	Mamt	Director Appointment of Mr. Prakash M Telang	For	For	Voted as a part of routine business activity
				_	as Independent Director			, , , , , , , , , , , , , , , , , , ,
	9-Nov-15	KENNAMETAL INDIA LIMITED	AGM		Payment of remuneration to Cost Auditors M/s K S Kamalakara & Co, Cost Accountant		For	Voted as a part of routine business activity
Dec-15	9-Nov-15	KENNAMETAL INDIA LIMITED	AGM	Mgmt	Payment of Commission to Non- Executive Director	For	For	Voted as a part of routine business activity
Dec-15	9-Nov-15	KENNAMETAL INDIA LIMITED	AGM		Revised Clause 49 (VII) of the listing Agreement following material related party transaction by the Company with Kennametal Inc		For	The company has specified that the transactions will be in the ordinary course of business and at arm's length and we vote for it as a part of routine business activity
	9-Nov-15	KENNAMETAL INDIA LIMITED	AGM		Revised Clause 49 (VII) of the listing Agreement following material related party transaction by the Company with Kennametal Europe GmbH	For	For	The company has specified that the transactions will be in the ordinary course of business and at arm's length and we vote for it as a part of routine business activity
Dec-15 Dec-15	24-Nov-15 24-Nov-15	UNITED SPIRITS LIMITED UNITED SPIRITS LIMITED	AGM AGM	Mgmt Mamt	Adoption of Accounts Re-appointment of Mr. Ravi Rajagopal	For For	For For	Voted as a part of routine business activity. Voted as a part of routine business activity.
	24-Nov-15	UNITED SPIRITS LIMITED	AGM	_	as Director Appointment of M/s B S R & Co,		For	Voted as a part of routine business activity.
					Chartered Accountants as Auditors			, , ,
Dec-15	24-Nov-15	UNITED SPIRITS LIMITED	AGM		Appointment of Dr. Nicholas Bodo Blazquez as Director		For	Voted as a part of routine business activity.
	24-Nov-15	UNITED SPIRITS LIMITED	AGM		Appointment of Mr. Rajeev Gupta as Independent Director		For	Voted as a part of routine business activity.
Dec-15	24-Nov-15	UNITED SPIRITS LIMITED	AGM	Mgmt	Appointment of Mr. Mahendra Kumar Sharma as Independent Director	For	For	Voted as a part of routine business activity.
Dec-15	24-Nov-15	UNITED SPIRITS LIMITED	AGM	Mgmt	Revision in the terms of remuneration payable to Mr. Anand Kripalu as Managing Director	For	For	Voted as a part of routine business activity.
Dec-15	27-Nov-15	MANAPPURAM FINANCE LIMITED	Postal Ballot	Mgmt	Amendment to Main Object Clause of the Memorandum of Association	For	For	MFL proposes to diversify/ broaden its business with the addition of certain financial and other services to its customers. We are comfortable with the changes proposed and the resultant amendment to the main object clause of the memorandum of association.
	27-Nov-15	MANAPPURAM FINANCE LIMITED	Postal Ballot		Re-appointment & Revision of the remuneration of Mr. B N Raveendra Babu, Executive Director		For	Based on the past remuneration policy followed by the Manappuram group, we believe B. N. Raveendra Babu's proposed remuneration will be commensurate with the size and complexity of the business, and comparable to industry peers.
Dec-15	27-Nov-15	MANAPPURAM FINANCE LIMITED	Postal Ballot	Mgmt	Raising of Fund through Private Placement of Secured Redeemable Non- Convertible Debentures	For	For	Manappuram is required to maintain its capital adequacy ratio at levels prescribed by the RBI. Therefore, we believe that Manappuram's debt levels will be maintained at prudential levels at all times. The issuance of debt securities on private placement basis will be within the overall borrowing limit of ₹ 200 bn.

		T				_		
Quarter	Meeting Date	Company Name	Type of meetings (AGM/ EGM)	Proposal by Mgmt or Shareholder	Proposal's description	Investee company's Mgmt Recommendation		Reason supporting the vote decision
Dec-15	1-Dec-15	INDIAN TERRAIN FASHIONS LIMITED	Postal Ballot		Sub-division of 1 (one) equity shares of face value of ₹ 10 each into 5 (five) equity shares of ₹ 2 each and consequently, to alter the capital clause of the Memorandum of Association and Articles of Association of the Company.		For	Indian Terrain proposes to sub-divide the face value of equity share from ₹ 10 each to ₹ 2 each in order to make the equity shares of the company more affordable for the retail investors and enhance the liquidity of the stock.
Dec-15	1-Dec-15	INDIAN TERRAIN FASHIONS LIMITED	Postal Ballot		Alteration of the Capital Clause in the Memorandum of Association		For	The sub-division of equity shares would require amendment to Capital Clause of the MoA of the company.
Dec-15	1-Dec-15	INDIAN TERRAIN FASHIONS LIMITED	Postal Ballot		Alteration of the Capital Clause of the Articles of Association	For	For	The sub-division of equity shares would require amendment to AoA of the company.
Dec-15	1-Dec-15	Indian Terrain Fashions Limited	Postal Ballot	Mgmt	Alteration of Articles of Association	For	For	With the coming into force of the Companies Act, 2013, several provisions of the existing Articles of Association (AoA) of the company require alteration or deletion. Accordingly, the company has proposed to replace the entire existing AoA.
Dec-15	1-Dec-15	INDIAN TERRAIN FASHIONS LIMITED	Postal Ballot		Related Party Transaction	For	For	Celebrity Fashions Limited (CFL) is a promoter entity. Currently, the company has an existing lease agreement with CFL, as per which the company uses a property (in Thiruvanchery, Chennai) owned by CFL for its warehousing operations and pays an annual rent of ₹ 12 mn. The area has a built up area of 45000 sq feet, of which 35000 sq feet is occupied by Indian Terrain. The company now estimates that it will require an additional 10000 sq feet of warehousing space in the short run. The incremental space, along with rental escalations, will raise the annual lease to ₹ 18 mn. Accordingly, instead of paying the annual lease of ₹ 18 mn, the company is now proposing to buy the entire property outright from CFL for ₹ 160 mn. The implied price of ₹ 3555 per square feet has been certified to be fair by independent valuers, including the company's lenders. The company has significantly grown in size in the last two years. Given its nature of business, warehousing capacity play a critical role in its operating structure and it will need further storage headroom to expand further. The purchase cost per square feet is in-line with market rates.
Dec-15	10-Dec-15	ASHOKA BUILDCON LIMITED	Postal Ballot	Mgmt	Adoption of new set of AoA	For	For	After the introduction of Companies Act 2013, and the rules framed there under, it is required to alter the existing AoA
Dec-15	10-Dec-15	ASHOKA BUILDCON LIMITED	Postal Ballot	Mgmt	Alteration of MoA	For	For	In order to capitalize on the opportunities in other sectors of infrastructure the Company seeks to modify its 'objects clause' in MoA. The alteration will enable the company to diversify its presence within the infrastructure sector
Dec-15	10-Dec-15	ASHOKA BUILDCON LIMITED	Postal Ballot	Mgmt	Amendment of MoA	For	For	After the introduction of Companies Act 2013, and the rules framed there under, it is required to alter the existing AoA
Dec-15	21-Dec-15	APL APOLLO TUBES LIMITED	Postal Ballot	Mgmt	Issue of Equity Shares	For	For	Voted as a part of routine business activity.
Dec-15	28-Oct-15	Procter & Gamble Hygiene And Health Care Limited	AGM	Mgmt	Adoption of Accounts	For	For	Pertains to normal business activity
Dec-15	28-Oct-15	Procter & Gamble Hygiene And Health Care Limited	AGM	Mgmt	Declaration of Dividend	For	For	Pertains to normal business activity
Dec-15	28-Oct-15	Procter & Gamble Hygiene And Health Care Limited	AGM	Mgmt	Re-appointment of Mr. Shailyamanyu Singh as Director	For	For	Pertains to normal business activity
Dec-15	28-Oct-15	Procter & Gamble Hygiene And Health Care Limited	AGM	Mgmt	Appointment of M/s Deloitte Haskins & Sells LLP, Chartered Accountants as Auditors		For	Pertains to normal business activity
Dec-15	28-Oct-15	Procter & Gamble Hygiene And Health Care Limited	AGM	Mgmt	Appointment of Mr. Karthik Natarajan as Non-Executive Director	For	For	Pertains to normal business activity
Dec-15	28-Oct-15	Procter & Gamble Hygiene And Health Care Limited	AGM	Mgmt	Appointment of Mr. Pramod Agarwal as Non-Executive Director	For	For	Pertains to normal business activity
Dec-15	28-Oct-15	Procter & Gamble Hygiene And Health Care Limited	AGM	Mgmt	Appointment of Mr. Al Rajwani as Managing Director for 5 years effective 28.8.2015		For	Pertains to normal business activity
Dec-15	28-Oct-15	Procter & Gamble Hygiene And Health Care Limited	AGM	Mgmt	Payment of remuneration to Cost Auditors M/s Ashwin Solanki & Associates, Cost Accountant	For	For	Pertains to normal business activity
Dec-15	28-Oct-15	Procter & Gamble Hygiene And Health Care Limited	AGM	Mgmt	Payment of commission to Non- Executive Independent Directors	For	For	Pertains to normal business activity
Dec-15	5-Nov-15	STRIDES ARCOLAB LIMITED	Postal Ballot		Change of the name of the company from "Strides Arcolab Ltd." to "Strides Shasun Ltd." and consequent Alteration to MOA and AOA		For	In April 2015, the scheme of amalgamation between the Company and Shasun Pharmaceuticals Ltd. was approved by the respective shareholders. It is therefore proposed to change the name of the Company from 'Strides Arcolab Ltd.' to 'Strides Shasun Ltd.'. This change requires modification to Memorandum of Association and Articles of Association of the Company through a special resolution.
Dec-15	5-Nov-15	STRIDES ARCOLAB LIMITED	Postal Ballot	Mgmt	Approval of "Strides Arcolab Employee Stock Option Plan 2015" and grant of Employee Stock Option to the eligible Employees		For	As per the merger terms between Shasun and Strides, the employees of Shasun will be eligible for stock options of Strides. Strides therefore proposes to launch – 'Strides Arcolab Employee Stock Option Plan 2015', (ESOP 2015) - to grant upto 70,000 stock options to the employees of Shasun who are holding its stock options. The stock options of Strides will be granted to Shasun employees at an exercise price based on the approved share exchange ratio.



	Ι	T	T >	ſ		_	1	
Quarter	Meeting Date	Company Name	Type of meetings (AGM/ EGM)	Proposal by Mgmt or Shareholder	Proposal's description	Investee company's Mgmt Recommendation		Reason supporting the vote decision
Dec-15	5-Nov-15	STRIDES ARCOLAB LIMITED	Postal Ballot	Mgmt	Grant of Employee Stock Option to the eligible Employees of the company subsidiaries / associate companies under the "Strides Arcolab Employee Stock Option Plan 2015"	For	For	Strides proposes to extend the benefits of ESOP 2015 to the employees of Shasun's subsidiaries and associate companies. The potential dilution on account of the scheme is 0.1% on the postmerger share capital of Strides.
Dec-15	5-Nov-15	STRIDES ARCOLAB LIMITED	Postal Ballot	Mgmt	Borrowing Limits for an aggregate amount not exceeding ₹ 2,500 crores	For	For	As on 31 March 2015, Strides' consolidated borrowings were ₹ 8.9 bn and its networth was ₹ 11.5 bn. The Company's FY15 debt to networth and debt to EBIDTA is 0.8x and 8.9x respectively. Postmerger, Strides' FY15 standalone debt will increase to ₹ 10 bn (Strides debt of ₹ 4.1 bn + Shasun's debt of ₹ 5.9 bn outstanding as at 31 March 2015). The acquisition of Aspen could further increase the outstanding debt of the Company.
Dec-15	5-Nov-15	STRIDES ARCOLAB LIMITED	Postal Ballot		Raise long term funds upto ₹ 1,500 crores		For	Strides seeks to raise upto ₹ 15 bn through the issuance of securities including equity shares, non-convertible debentures with warrants and/or any other securities convertible into equity shares. The proceeds from the issuance will be utilized to fund capital expenditure, long-term working capital, investments, expansion of the existing business, debt repayment and other corporate purposes.
Dec-15	14-Nov-15	JUST DIAL LIMITED	Postal Ballot		Buy back of the equity shares of the Company	For	Against	We do not believe that this is the appropriate utilisation of excess cash. With the imminent launch of search plus and growing competition, this cash is better utilised for the growth of the business.
Dec-15 Dec-15	14-Nov-15 14-Nov-15	SHREE CEMENT LIMITED SHREE CEMENT LIMITED	AGM AGM		Adoption of Accounts Declaration of Interim Dividend on	For	For	Normal business activity Normal business activity
Dec-15	14-Nov-15	SHREE CEMENT LIMITED	AGM		Equity Shares Declaration of Final Dividend on Equity		For	Normal business activity
Dec-15	14-Nov-15	SHREE CEMENT LIMITED	AGM	_	Shares Re-appointment of Shri H M Bangur as		For	Normal business activity
Dec-15	14-Nov-15	SHREE CEMENT LIMITED	AGM	Mamt	Director Appointment of M/s B R Maheshwari		For	Normal business activity
Dec 15	14110113	STINEE CEMENT LIMITES	/ tolvi	Ivigini	& Company Chartered Accountants as Auditors		101	Toma bosiness deality
Dec-15	14-Nov-15	SHREE CEMENT LIMITED	AGM	Mgmt	Appointment of Shri Sanjiv Krishnaji Shelgikar as Independent Director		For	Normal business activity
Dec-15	14-Nov-15	SHREE CEMENT LIMITED	AGM	Mgmt	Payment of remuneration to Cost Auditors M/s K G Goyal and Associates, Cost Accountant	For	For	Normal business activity
Dec-15	14-Nov-15	SHREE CEMENT LIMITED	AGM	Mgmt	Offer or invitation to subscribe to Debentures on Private Placement basis	For	For	Normal business activity
Dec-15	27-Nov-15	Thomas Cook (India) Limited	EGM	Mgmt	Re-classification of Authorised Share Capital		For	The present share capital of the company is ₹ 3.8 bn comprises i. 1.4 bn equity shares of Re. 1 each, ii. 114.8 mn Class A 4.65% cumulative non-convertible redeemable preference shares of ₹ 10 each, iii. 0.4 mn Class B 0.001% cumulative convertible redeemable preference shares of ₹ 10 each, iv. 0.3 mn Class C 0.001% cumulative convertible redeemable preference shares of ₹ 10 each, and v. 125 mn preference shares of ₹ 10 each. The company proposes to re-classify the authorized share capital to consist of i. 1.3 bn equity shares of Re. 1 each and ii. 250 mn preference shares of ₹ 10 each. The Articles of Association (AoA) and Memorandum of Association (MoA) will be modified accordingly.
Dec-15	27-Nov-15	Thomas Cook (India) Limited	EGM		Issue of Cumulative Redeemable Non- Convertible Preference Shares		For	Thomas Cook will issue non-convertible redeemable cumulative preference shares (Pref Cap) of ₹ 125 bn to overseas entities of the Fairfax group, its parent entity. The dividend rate of preference shares has not been disclosed as it is yet to be finalized: it will be decided by the Board and will be upto 9.0% per annum. The proposed preference shares will be redeemed at par within seven years from the date of allotment. The issuance of preference shares will raise funds to meet part of the funds required for the acquisition of the Kuoni Group's Travel Operations in India (Kuoni Travel India Private Limited) of ₹ 3.2 bn.
Dec-15	2-Dec-15	HAVELLS INDIA LIMITED	Postal Ballot	Mgmt	Havells Employees Stock purchase Scheme 2015 and its implementation through Trust	For	For	The company seeks shareholder approval to grant upto 6.2 mn equity shares to its employees (including employees of subsidiaries). The Nomination and Remuneration Committee will decide the exercise price. The board of the company proposes to use Havells Employee Welfare Trust to implement the ESPS 2015. This is a positive step to motivate employees.
Dec-15	2-Dec-15	HAVELLS INDIA LIMITED	Postal Ballot	Mgmt	Authorizing Havells Employees Welfare Trust to subscribe to share for under the Havells Employees Stock purchase Scheme 2015	For	For	The board of the company has proposed to set-up an Employee Welfare Trust to implement the ESPS 2015. Through this route, Havells will provide a loan to the trust, which will then subscribe to equity shares of the company. in-line with the requirements of SEBI ESOP regulations, neither the ESOP Trust nor any of its trustees shall exercise voting rights in respect of shares of the company held by the ESOP Trust.

			\ \ \ \		_	Ę		υ
Quarter	Meeting Date	Company Name	Type of meetings (AGM/ EGM)	Proposal by Mgmt or Shareholder	Proposal's description	Investee company's Mgmt Recommendation		Reason supporting the vote decision
Dec-15	2-Dec-15	HAVELLS INDIA LIMITED	Postal Ballot	Mgmt	Provisioning of money by the Company to the Havells Employees Welfare Trust / Trustees for subscription of share under the Havells Employees Stock purchase Scheme 2015.		For	The board of the company has proposed to set-up an Employee Welfare Trust to implement the ESPS Scheme 2015. Through this route, Havells will provide a loan to the trust, which will then subscribe to equity shares of the company, in-line with the requirements of SEBI ESOP regulations, neither the ESOP Trust nor any of its trustees shall exercise voting rights in respect of shares of the company held by the ESOP Trust. Based on the current market price, the company shall lend to Havells Employee Welfare Trust —Rs. 1.6 bn. This will not impact the company's financials.
Dec-15	10-Dec-15	SIYARAM SILK MILLS LIMITED	Postal Ballot	Mgmt	Approving Related Party Transaction with Nirvikara Paper Mills Limited for acquiring 100% stake in the Equity Share Capital of Balkrishna Synthetics Limited		For	Siyaram Silk Mills Limited (Siyaram) seeks shareholder approval to acquire 100% stake in Balkrishna Synthetics Limited (BSL) for ₹ 447.0 mn from Nirvikara Paper Mills Limited (NPML), a related party. BSL is a textile processing unit and Siyaram manufactures and sells textile products. Siyaram does not have a processing facility and is dependent of BSL for its processing requirements. In FY15, BSL's job work services for Siyaram amounted to ₹ 568.4 mn. Siyaram expects the acquisition to help in achieving greater efficiency and optimum utilization of resources. Further, it will enable Siyaram to make necessary investments for upgrading machineries. The independent valuation of BSL was done by BSR and Associates LLP. The consideration of ₹ 447.0 mn is the average of the valuation by discounted cash flow method and comparable companies' method. Moreover, the company has clarified that the proposed transaction is at arm's length. The consideration for BSL is ~0. 7x its sales, ~4.4x its net worth, and ~17.5x its net profit for FY15. The consideration is comparable to industry peers.
Dec-15	10-Dec-15	Thomas Cook (India) Limited	Postal Ballot	Mgmt	To not subscribe to and renounce the entitlement of shares to be issued by Quess Corp Ltd. on rights basis	For	For	We understand that Ajit has done a great job over the last few years and it is important to retain him for the growth of the company. Quess contributes a large proportion of the value of the consolidated Thomas Cook entity and the proportion will only increase in the future. Keeping about 50% of the shares in escrow for 8 years gives us comfort on the commitment being shown by Ajit for the long term.
Dec-15	12-Dec-15	STRIDES SHASUN LIMITED	EGM	Mgmt	Approval to raise long term funds upto ₹ 1,500 crores	For	For	Voted as a part of routine business activity.
Dec-15	15-Dec-15	MARUTI SUZUKI INDIA LIMITED	Postal Ballot	Mgmt	Related party transaction with Suzuki Motor Gujarat Private Limited		For	Based on our discussions with Maruti Suzuki Mgmt and the new Contract Manufacturing Agreement of theirs with SMG we have got our earlier concerns have been addressed. Like 1. As per new structure, entire capex for the Gujarat subsidiary would be funded by equity brought in by Suzuki and the depreciation. Earlier, they had stated that there would also be a certain mark-up charged to MSIL's cost. But now, entire SMG production will be supplied exclusively to MSIL on 'No Profit No Loss' basis. 2. In the event that both parties mutually agree to terminate the contract manufacturing agreement, the facilities of the Gujarat subsidiary would be transferred to MSIL at 'book value' vs 'fair value' as stated earlier. Given that the plant won't retain any free cash flow, the book value should only comprise Suzuki's equity contribution 3. The Gujarat subsidiary would function on the basis that it would neither generate surpluses nor make losses. This is in-line with what was stated earlier as well. We approve related party transactions with Suzuki Motor Gujarat Private Limited
Dec-15	15-Dec-15	STERLITE TECHNOLOGIES LIMITED	Court Convened	Mgmt	Scheme of Arrangement between Sterlite Technologies Ltd. and Sterlite Power Transmission Ltd. and their respective shareholders and creditors.		For	We approve the resolution as the demerger is expected to improve the performance of Telecom cable business
Dec-15	18-Dec-15	AXIS BANK LIMITED	Postal Ballot	,	Re-appointment of Mr. Prasad R Menon as an Independent Director		For	Prasad Menon was the former Managing Director of Tata Chemicals Limited and Tata Power Limited. He is Director on Board of other Tata Group Companies.
Dec-15	21-Dec-15	PENNAR ENGINEERED BUILDING SYSTEMS LIMITED	Postal Ballot	Mgmt	Ratification of PRE-IPO ESOP Plan 2014	For	For	Voted as a part of routine business activity.
Dec-15	21-Dec-15	PENNAR ENGINEERED BUILDING SYSTEMS LIMITED	Postal Ballot	Mgmt	Approve variation in Vesting Period	For	For	Voted as a part of routine business activity.
Dec-15	21-Dec-15	PENNAR ENGINEERED BUILDING SYSTEMS LIMITED	Postal Ballot	Mgmt	Approve variation in Maximum number of options to be issued per employee and in aggregate		For	Voted as a part of routine business activity.
Dec-15 Dec-15	22-Dec-15 22-Dec-15	HCL TECHNOLOGIES LIMITED HCL TECHNOLOGIES LIMITED	AGM AGM		Adoption of Accounts Re-appointment of Mr. Sudhindar	For	For For	Approved as part of routine business activity. Sudhindar Krishnan Khanna, 62, is Chairman & MD of India Equity
					Krishan Khanna as Director			Partners, Mumbai – a private equity firm and is being reappointed as Non-executive Director of the company. His re-appointment is in-line with statutory requirements.
Dec-15	22-Dec-15	HCL TECHNOLOGIES LIMITED	AGM	Mgmt	Appointment of M/s S R Batliboi & Co, LLP, Chartered Accountants as Auditors	For	For	The ratification of S R Batliboi & Co. as statutory auditors is in-line Section 139 of the Companies Act 2013.



				,				
Quarter	Meeting Date	Company Name	Type of meetings (AGM/ EGM)	Proposal by Mgmt or Shareholder	Proposal's description	Investee company's Mgmt Recommendation	Vote (For/ Against/ Abstain)	Reason supporting the vote decision
Dec-15	22-Dec-15	HCL TECHNOLOGIES LIMITED	AGM	Mgmt	Appointment of Mr. Thomas Sieber as Independent Director	For	For	Thomas Sieber, 53, is Former CEO, Salt Mobile SA and is being appointed as an Independent Director of the company. His
Dec-15	22-Dec-15	HCL TECHNOLOGIES LIMITED	AGM	Mgmt	Implementation of 2004-ESOP through Trust Mechanism	For	For	appointment is in-line with statutory requirements. At the time of the launch, the 2004 Stock Option Plan contained an option to implement the scheme via the trust mechanism. The provision was deleted in April 2013 following a change in SEBI regulations in January 2013. In October 2014, SEBI lifted its restrictions on trust acquiring equity shares from the secondary market – the company is now seeking approval to implement the 2004 ESOP plan via trust mechanism. The trust route does not result in minority shareholders' stake dilution.
Dec-15	22-Dec-15	HCL TECHNOLOGIES LIMITED	AGM		Authorization for secondary acquisition of shares under 2004-ESOP		For	The ESOP trust will be provided financial assistance by the company. The trust will acquire shares from the secondary market and issue these as options to employees. The secondary market acquisitions by the Trust will not exceed 1% of the paid-up equity share capital as at June 30, 2015 as per the provisions of the Companies Act, 2013.
Dec-15	26-Dec-15	REPCO HOME FINANCE LIMITED	Postal Ballot	Mgmt	Authorisation to the Board of Directors to mortgage, create charge on all or any of the assets of the Company and further issue covenants for negative pledges/lien etc.		For	For the purpose of business operations, the company raises funds by way of borrowings, which are secured. This is to comply with the provisions of Companies Act, 2013.
Dec-15	26-Dec-15	REPCO HOME FINANCE LIMITED	Postal Ballot	Mgmt	Approval for Related Party Transactions	For	For	Repco Home Finance Ltd. ('Repco') has been entering into contracts and arrangements with its promoter. Repco Bank is Repco Home Finance Ltd's ('Repco') promoter. The transactions are in the nature of availing term loans, overdraft facilities, interest payments, placing short term/long term deposits, receiving interest, paying rent for occupying the Bank's premises. The transactions are operational in nature and are at arms-length.
Dec-15	27-Dec-15	EICHER MOTORS LIMITED	Postal Ballot	Mgmt	Alteration of the Objects Clause of the MoA	For	For	The changes are in-line with the company's strategy. Global brands already sell sporting gear and other related accessories through online and offline stores. Creating a similar ecosystem around its strongest brands will help Eicher generate greater shareholder value.
Dec-15	27-Dec-15	EICHER MOTORS LIMITED	Postal Ballot	"	Alteration of the Liability Clause of the MoA		For	The amendment is aimed at complying with the provisions of Companies Act 2013.
Dec-15	28-Dec-15	GUJARAT GAS LIMITED	AGM	Mgmt			For	Approved as part of regular business activities.
Dec-15	28-Dec-15	GUJARAT GAS LIMITED	AGM	Mgmt	To receive, consider and adopt the Audited Financial Statements of the Company for the financial year ended on 31st March, 2015, together with the Board's Report, the Report of Auditors' thereon and Nil Comments of the Comptroller & Auditor General of India, in terms of Section 143(6) of the Companies Act, 2013.	For	For	Approved as part of regular business activities.
Dec-15	28-Dec-15	GUJARAT GAS LIMITED	AGM	Mgmt	To declare Dividend on equity shares for the year 2014-15.	For	For	The company proposes to pay dividend of ₹ 5.0 per share (FV ₹ 10.0). Total cash outgo including dividend corporate tax stood at ₹ 0.9 be translating into a pay out ratio at 10% (standlang basis).
Dec-15	28-Dec-15	GUJARAT GAS LIMITED	AGM		To authorise the Board of Directors of the Company to fix the remuneration of Statutory Auditors of the Company for the F.Y. 2015-2016 in terms of the provisions of Section 142 of Companies Act, 2013.		For	0.8 bn, translating into a pay-out ratio at −19% (standalone basis). The Comptroller and Auditor General (CAG) of India had appointed J. S. Maheshwari & Co as statutory auditors for FY14 and Manu Bhai & Shah for FY15. As per Section 142 of the Companies Act, 2013 shareholder approval is required to authorize the board to fix the remuneration of statutory auditors. The auditors were paid remuneration of ₹ 6.8 mn in FY15.
Dec-15	28-Dec-15	GUJARAT GAS LIMITED	AGM	Mgmt	Appointment of Mr. G.R. Aloria, IAS as Director, not liable to retire by rotation	For	For	G. R. Aloria is currently Chief Secretary, Government of Gujarat. His appointment is in-line with all statutory requirements.
Dec-15	28-Dec-15	GUJARAT GAS LIMITED	AGM	Mgmt	Appointment of Mr. Atanu Chakraborty, IAS as Director, not liable to retire by rotation.	For	For	Atanu Chakraborty is the Managing Director of Gujarat State Petroleum Corporation Ltd. His appointment is in-line with all statutory requirements.
Dec-15	28-Dec-15	GUJARAT GAS LIMITED	AGM	Mgmt	Appointment of Mr. Lalnunmawia Chuaungo, IAS as Director, liable to retire by rotation.	For	For	L Chuaungo is currently Principal Secretary, Energy and Petrochemicals Department and Managing Director of Gujarat Urja Vikas Nigam Limited (GUVNL) and Chairman of Gujarat Industries Power Company Ltd. (GIPCL). His appointment is in-line with all statutory requirements.

				T		_	1	
Quarter	Meeting Date	Company Name	Type of meetings (AGM/ EGM)	Proposal by Mgmt or Shareholder	Proposal's description	Investee company's Mgmt Recommendation	Vote (For/ Against/ Abstain)	Reason supporting the vote decision
Dec-15	28-Dec-15	GUJARAT GAS LIMITED	AGM	Mgmt	Appointment of Mr. Sanjeev Kumar, IAS as Director, liable to retire by rotation.	For	For	Sanjeev Kumar is currently Secretary to Government of Gujarat, Finance Department. His appointment is in-line with all statutory requirements.
Dec-15	28-Dec-15	GUJARAT GAS LIMITED	AGM	Mgmt	Appointment of Mr. Mukesh Kumar, IAS as Director, liable to retire by rotation.	For	For	Mukesh Kumar is currently State Project Director, Sarva Shiksha Abhiyan and Ex-officio Commissioner of Primary Education and Mid-day meals, Education Dept. Govt. of Gujarat. His appointment is in-line with all statutory requirements.
Dec-15	28-Dec-15	GUJARAT GAS LIMITED	AGM	Mgmt	Appointment of Ms. Manjula Devi Shroff as Independent Woman Director.	For	For	Ms. Manjula Devi Shroff is a social entrepreneur and founder of Calorx. Her appointment is in-line with all statutory requirements.
Dec-15	28-Dec-15	GUJARAT GAS LIMITED	AGM	Mgmt	Appointment of Mr. Ajit Kapadia as Independent Director.	For	For	Ajit Kapadia was appointed as the head of the Gas Task Force, a group formed by the Petroleum Ministry to review the entire country's natural gas availability and utilization pattern in 1982. He was also appointed as the first Director (Planning) with Gas Authority of India Limited (GAIL). After three years at GAIL, he joined Hindustan Oil and Exploration Company Limited (HOEC) as the first employee and joined the Board as the Managing Director. His appointment is in-line with all statutory requirements.
Dec-15	28-Dec-15	GUJARAT GAS LIMITED	AGM	Mgmt	Appointment of Mr. Jal Patel as Independent Director.	For	For	Jal Patel retired as the Vice Chairman and Managing Director of FAG Group of bearing companies. His appointment is in-line with
					'			all statutory requirements.
Dec-15	28-Dec-15	GUJARAT GAS LIMITED	AGM	Mgmt	Appointment of Mr. Krishna Das Chatterjee as Independent Director.	For	For	K. D. Chatterjee is the Former Executive Director (Finance) of Gujarat Narmada Valley Fertilizers Company Limited. His appointment is in- line with all statutory requirements.
Dec-15	28-Dec-15	GUJARAT GAS LIMITED	AGM	Mgmt	Appointment of Prof. Pradip Khandwalla as Independent Director.	For	For	Pradip Khandwalla was L&T Chair Professor of Organizational Behavior at IIM-Ahmedabad from 1985 to 1991 and then the Director of IIM- Ahmedabad till 1996. His appointment is in-line with all statutory requirements.
Dec-15	28-Dec-15	GUJARAT GAS LIMITED	AGM	Mgmt	Ratification of remuneration of Cost Auditors for F.Y. 2014-15.	For	For	Remuneration of ₹ 200,000 to be paid to the cost auditor for FY15
Dec-15	28-Dec-15	GUJARAT GAS LIMITED	AGM	Mgmt	Ratification of remuneration of Cost Auditors for F.Y. 2014-15.	For	For	is reasonable compared to the size and scale of operations. Remuneration of ₹ 200,000 to be paid to the cost auditor in FY16 is reasonable compared to the size and scale of operations.
Dec-15	28-Dec-15	GUJARAT GAS LIMITED	AGM	Mgmt	Approval of amendment of the Articles of Association of the Company.	For	For	On account of completion of Merger/Amalgamation of erstwhile GSPC Gas Company Limited, erstwhile Gujarat Gas Company Limited, erstwhile Gujarat Gas Financial Services Limited, erstwhile Gujarat Gas Trading Company Limited (Transferor Companies) into Gujarat Gas Limited (Formerly known as GSPC Distribution Networks Limited) (Transferee Company) and consequent listing of Equity Shares of the Company on BSE Limited, National Stock Exchange of India Limited, Ahmedabad Stock Exchange Limited and Vadodara Stock Exchange Limited, the Company is required to amend its Articles of Associations to comply with the provisions/ requirements of the Listing Agreements.
Dec-15	30-Dec-15	JINDAL SAW LIMITED	Postal Ballot	Mgmt	Alteration of MoA	For	For	Jindal Saw plans to begin a shipping and logistics business to cater to their internal transpotation needs. We are fine with the same
Mar-16	7-Jan-16	United Spirits Limited	Postal Ballot	Mgmt	Give guarantee and / or provide security in connection with a loan to be availed by Pioneer Distilleries Ltd., a Subsidiary.		For	Pioneer Distilleries Ltd. (*PDL*), a 75% owned subsidiary of United Spirits Ltd., is seeking ₹ 1.0 bn loan from a bank and therefore a corporate guarantee from USL. The loan is to fund its capital expenditure and working capital requirements. PDL supplies Extra Neutral Alcohol (*ENA') only to USL and provides bottling facilities for USL. The corporate guarantee to PDL, will ensure security of supply. The benefits accrued on the funding facility will pass on to USL by way of its 75% ownership. As per Section 185 of Companies Act, 2013 USL cannot extend a loan to PDL. Therefore providing corporate guarantee is the only alternative for PDL to avail a loan. USL shall charge commission @ 0.5% per annum from PDL for the guarantee to be extended for three years for the loan.
Mar-16	8-Jan-16	ESSEL PROPACK LIMITED	Postal Ballot	Mgmt	Payment of Managerial Remuneration to Mr. Ashok Goel, Vice Chairman and Managing Director.		For	Ashok Goel has been associated with Essel Propack since i inception and is responsible for the overall Mgmt of the compan The companys total income and PAT has consistently increased each of the past five years under Ashok Goel's leadership. Eve though his remuneration is high as a percentage of profit, the absolute amount of remuneration paid is adequate relative to the size of the company and in-line with peers in industry. We approve the resolution.
Mar-16	17-Jan-16	HAVELLS INDIA LIMITED	Postal Ballot	Mgmt	Special resolution approving disinvestment upto 100% stake in Havells Malta Limited by Havells Holdings Limited, a wholly-owned subsidiary of the company		For	Havells India wishes to divest its stake in its European lighting operations, Sylvania, which is housed in Havells Malta Limited (HML). Havells India will use the proceeds to strengthen its domestic operations. HML and its subsidiaries design, manufacture, and distribute lighting products. The divestment will exclude HML's subsidiaries based in United States, Brazil, Thailand, and Chile. Shanghai Feilo Acoustics Co. Limited (Feilo) manufactures and distributes lighting equipment. HML has been valued at ₹ 12.6 bn. We recognize that the intent to sell the European lighting business is strategic and observe that the valuation of the business is in-line with its peers in the Indian market.



Mar-16	Meeting Date	Company Name	Lostal Ballot EGM)	Momt or Shareholder	Special resolution approving disinvestment upto 100% stake in Havells Exim Limited a wholly-owned subsidiary of the company	의 Investee company's Mgmt Recommendation	ਂ Vote (For/ Against/ Abstain)	Havells Exim Limited (HEL) is a wholly owned subsidiary of Havells India based in Hong Kong. HEL serves as a central procurement company to procure various electrical products for Havells and Sylvania Trading operations. HEL has been valued at ₹ 1.0 bn. We recognize that this is linked to the sale of the European
Mar-16	20-Jan-16	GLENMARK PHARMACEUTICALS LIMITED	Postal Ballot	Mgmt	Consent pursuant to the provisions of Section 23, 41, 42, 62 and other applicable provisions, if any, of the Companies Act, 2013 for issue of shares or convertible instruments by the	For	For	lighting business, which is a strategic decision, and observe that the valuation of the business is in-line with its peers in the Indian market. We vote in favour of the resolution as it is part of the business activity
Mar-16	20-Jan-16	GLENMARK PHARMACEUTICALS LIMITED	Postal Ballot	Mgmt	Company. Consent for creation of charge or mortgage over assets of the Company Under Section 180(1)(a) of the Companies Act, 2013	For	For	The resolution enables the company to provide security for its borrowings. Secured loans typically have easier repayment terms, less restrictive covenants, and marginally lower interest rates. Hence we vote in favour of the resolution
Mar-16	22-Jan-16	UNITED SPIRITS LIMITED	EGM	Mgmt	Considering erosion of net worth of the Company as per Section 23 of the Sick Industrial Companies Act, 1985	For	For	We vote in favour of the resolution as it is part of the business activity
Mar-16	27-Jan-16	POWER MECH PROJECTS LIMITED	Postal Ballot	Mgmt	Payment of remuneration to Non- Executive Directors not exceeding 1% of the net profit.	For	For	Power Mech Projects Ltd.'s board comprises eight directors of which six are non-executive. The company has not paid any commission to its non-executive directors in the past. The resolution seeks to pay upto 1% of net profit to non-executive directors as commission.
Mar-16 Mar-16	29-Jan-16 29-Jan-16	SIEMENS LIMITED SIEMENS LIMITED	AGM AGM		Adoption of Accounts Declaration of Dividend	For For	For For	Approved as part of regular business activities. Siemens' performance in FY15 has improved after a three year dip in profitability, but it yet has to reach its highs of FY11. PAT for FY14 and FY15 have been up on account on extraordinary gains on sale of property, sale of businesses and reversal of impairment losses. For FY15 the company has recommended a dividend of ₹ 6 per equity share and a special dividend of ₹ 4 per equity share (in view of the large exceptional income during FY15). This has increased dividend payment by 67% to ₹ 10 per share from ₹ 6 per share in FY14. Dividend payout ratio is at 36.3%.
Mar-16	29-Jan-16	SIEMENS LIMITED	AGM	Mgmt	Re-appointment of Mr. Johannes Apitzsch as Director	For	For	Johannes Apitzsch is a representative of the parent company Siemens AG. He has held various senior executive Mgmt positions with Siemens Group in Germany and abroad since last 24 years including various CFO functions in the business fields of Industry, Automation and Energy within Siemens. Currently, he is the Head of Global Services of Siemens AG. Till November 2013 he was alternate to Dr. Roland Busch and thereafter he was appointed as a Director on the Board of Siemens Ltd. His re-appointment is in-line with all the Statutory requirements.
Mar-16	29-Jan-16	SIEMENS LIMITED	AGM	Mgmt	Appointment of Messrs S R B C & Co LLP, Chartered Accountants as Auditors	For	For	The appointment of SRBC & Co. LLP is in-line with statutory requirements.
Mar-16	29-Jan-16	SIEMENS LIMITED	AGM		Payment of remuneration to Cost Auditors Messrs R Nanabhoy & Co, Cost Accountant		For	To comply with Rule 14 of Companies (Audit and Auditors) Rules 2014 and Section 148 of Companies Act 2013, the Company seeks approval from shareholders to ratify the remuneration payable to the cost auditors for 2015-16. The company proposes a remuneration of ₹ 1,768,000 to R. Nanabhoy & Co. , cost auditors for 2015-16. This seems reasonable.
	29-Jan-16	SIEMENS LIMITED	AGM		Approval of transactions with Siemens Aktiengesellschaft, Germany, Holding company.		For	Siemens seeks shareholder approval for material related party transactions with Siemens AG for a period of 5 years from 1 October 2015 till 30 September 2020, under provisions of Clause 49 of the Listing Agreement. The Company seeks a limit of twice the aggregate value of RPTs with Siemens AG in the preceding financial year. (i. E. If the value of RPTs contracted is ₹ 100 in FY15 then the ceiling for the RPTs for FY16 would be ₹ 200). The approximate value of transactions of Siemens India with Siemens AG was ~Rs 27. 7 bn or ~26% of the turnover for FY15. Given the contract based nature of Siemens' business and volatility in foreign exchange rates, Siemens seeks shareholder approval for the enabling resolution.
Mar-16	2-Feb-16	KNR CONSTRUCTIONS LIMITED	Ballot		Reappointment of Shri K Narasimha Reddy as Managing Director of the Company		For	The proposed remuneration of ₹ 24 mn for K Narasimha Reddy is in-line with peers. The overall remuneration is commensurate with the size and scale of operations.
Mar-16	2-Feb-16	KNR CONSTRUCTIONS LIMITED	Postal Ballot	Mgmt	Reappointment of Shri K Jalandhar Reddy as Executive Director of the Company	For	For	The proposed remuneration of ₹ 12 mn for K Jalandhar Reddy is in-line with peers. The overall remuneration is commensurate with the size and scale of operations

		-	/WD	ō	u Oj	/s tion	÷	the
Quarter	Meeting Date	Сотрапу Мате	Type of meetings (AGM/ EGM)	Proposal by Mgmt or Shareholder	Proposal's description	Investee company's Mgmt Recommendation	Vote (For/ Against/ Abstain)	Reason supporting the vote decision
Mar-16	2-Feb-16	HDB FINANCIAL SERVICES LIMITED **	Court	Mgmt	The Scheme of Amalgamation between HBL Global Private Limited (Transferor Company No. 1), Atlas Documentary Facilitators Company Private Limited (Transferor Company No. 2) with HDB Financial Services Limited (Transferee Company) and their respective shareholders and creditors		For	Rationale for the recommendation: The credit profile of HDBFS benefits from the expectation of support from HDFC Bank. The proposed amalgamation is not expected to materially alter the shareholding pattern or financial profile of HDBFS. The rationale for the amalgamation has been provided as follows: 1) HBL is a subsidiary of ADFC and provides specialized services relating to marketing and promotion of the various financial products of HDFC Bank Ltd., which includes credit cards, vehicle loans, personal loans, merchant establishments, loan against shares, home loans and various retail asset products of HDFC Bank Ltd. ADFC primarily provides processing support to HDFC Bank Ltd. and few other customers in the areas of retail liabilities, retail assets, credit cards processing, cheque clearing, cash Mgmt services and depository services. 2) HDBFS is a subsidiary of HDFC Bank Ltd. and a non-deposit taking Non-Banking Finance Company (NBFC) engaged in the business of financing the requirements of mainly individual borrowers and medium, small and micro business enterprises. HDBFS also carries on a BPO business and provides services to HDFC Bank Ltd., to run collections call centers and collects overdues from borrowers. HDBFS has set up such call centers across the country, which provides collection services for the entire gamut of retail lending products of HDFC Bank Ltd. HDBFS offers end to end collection services in over 400 locations through its BPO business. 3) The proposed Scheme would simplify and consolidate the various services offered by the HBL & ADFC and HDBFS into a single entity and enable the merged entity to offer a comprehensive bouquet of services, including BPO services, to its customers. The amalgamation will also help HDBFS provide end-to-end services in the financial services arena covering inter alia sales, document processing, back-office support services and collections to banks, finance companies and financial institutions.
Mar-16	2-Feb-16	HDB FINANCIAL SERVICES LIMITED **	Court		The Scheme of Amalgamation between HBL Global Private Limited (Transferor Company No. 1), Atlas Documentary Facilitators Company Private Limited (Transferor Company No. 2) with HDB Financial Services Limited (Transferee Company) and their respective shareholders and creditors		For	Rationale for the recommendation: The credit profile of HDBFS benefits from the expectation of support from HDFC Bank. The proposed amalgamation is not expected to materially alter the shareholding pattern or financial profile of HDBFS. The rationale for the amalgamation has been provided as follows: 1) HBL is a subsidiary of ADFC and provides specialized services relating to marketing and promotion of the various financial products of HDFC Bank Ltd., which includes credit cards, vehicle loans, personal loans, merchant establishments, loan against shares, home loans and various retail asset products of HDFC Bank Ltd. ADFC primarily provides processing support to HDFC Bank Ltd. and few other customers in the areas of retail liabilities, retail assets, credit cards processing, cheque clearing, cash Mgmt services and depository services. 2) HDBFS is a subsidiary of HDFC Bank Ltd. and a non-deposit taking Non-Banking Finance Company (NBFC) engaged in the business of financing the requirements of mainly individual borrowers and medium, small and micro business enterprises. HDBFS also carries on a BPO business and provides services to HDFC Bank Ltd., to run collections call centers and collects overdues from borrowers. HDBFS has set up such call centers across the country, which provides collection services for the entire gamut of retail lending products of HDFC Bank Ltd. HDBFS offers end to end collection services in over 400 locations through its BPO business. 3) The proposed Scheme would simplify and consolidate the various services offered by the HBL & ADFC and HDBFS into a single entity and enable the merged entity to offer a comprehensive bouquet of services, including BPO services, to its customers. The amalgamation will also help HDBFS provide end-to-end services in the financial services arena covering inter alia sales, document processing, back-office support services and collections to banks, finance companies and financial institutions.
	3-Feb-16	MOLDTEK PACKAGING LIMITED			Sub-Division of Share Capital of the Company		For	Voted as a part of routine business activity.
Mar-16	3-Feb-16	MOLDTEK PACKAGING LIMITED			Alteration of Capital Clause in the Memorandum of Association		For	Voted as a part of routine business activity.
Mar-16	4-Feb-16	SITI CABLE NETWORK LIMITED	EGM	Mgmt	Increase in Authorised Share Capital of the Company and consequential change in Clause V(a) of the MOA		For	The present authorized share capital of the company is ₹ 1.0 bn divided into 990.0 mn equity shares of Re. 1 each and 10.0 mn preference shares of Re. 1 each. The company proposes to increase the present authorized share capital of the company to ₹ 1.3 bn divided into 1.29 bn equity shares of Re. 1 each and 10.0 mn preference shares of Re. 1 each by way of creation of additional 300.0 mn equity shares.



Quarter	Meeting Date	Company Name	Type of meetings (AGM/ EGM)	Proposal by Mgmt or Shareholder	Proposal's description	Investee company's Mgmt Recommendation		Reason supporting the vote decision
Mar-16	4-Feb-16	SITI CABLE NETWORK LIMITED	EGM	Mgmt	Issuance of convertible Warrants and Optionally Fully Convertible Debentures to Promoter/promoter group entities		For	The company proposes to raise upto ₹ 5.0 bn by allotting 142.85 mn convertible warrants and raise upto ₹ 1.8 bn by allotting 51.42 mn optionally convertible debentures (OFCDs) to promoter group entities. The securities have an exercise price of ₹ 35.0 and will be convertible into an equivalent number of equity shares of face value ₹ 1 each. The post issuance dilution on issue of these securities will be 22.3%. The company has clarified that the money raised will primarily be used to pare down debt and to acquire substantial stakes in Multi System Operators (MSOs).
Mar-16	6-Feb-16	CHAMBAL FERTILISERS AND CHEMICALS LIMITED	Postal Ballot	Mgmt	To sell / dispose-off one or more or all vessels/ships or the entire shipping business/undertaking of the Company.	For	For	The outlook for shipping business is not very positive over medium to long term. Additionally it will increase focus on the urea business and will release funds to meet the expansion plan in the urea segment. We approve the resolution
Mar-16	11-Feb-16	PETRONET LNG LIMITED	Postal Ballot	Mgmt	Alteration of Object Clause in Memorandum of Association	For	For	The company proposes to set up a LNG Training Centre at Kochi, to create human capital for operation and maintenance of LNG storage and re-gassification terminal. The centre is being set-up on the company's surplus space, and would not require any major capital investment. Hence, we approve this resolution.
Mar-16	24-Feb-16	ZEE ENTERTAINMENT ENTERPRISES LIMITED	Postal Ballot	Mgmt	Ordinary resolution for consideration by unrelated equity shareholders for appointment of Mr. Amit Goenka - a Related Party to an Office of Place of Profit in an overseas subsidiary of the Company	For	For	Amit Goenka, 39, belongs to the promoter family. He is currently the Non-Executive Chairman of Shirpur Gold Refinery Limited. Zee Entertainment Enterprises Limited (Zee) proposes to appoint him as the CEO of Asia Today Limited and the International business of Zee. His proposed remuneration is ~₹ 20.2 mn (converted to INR and adjusted for purchasing power parity). His proposed remuneration is in-line with that of peers in similar sized businesses in the same industry and other industries.
Mar-16	24-Feb-16	ZEE ENTERTAINMENT ENTERPRISES LIMITED	Postal Ballot	Mgmt	Special Resolution for consideration by the equity shareholders of the Company to authorise the Board Under Section 180(1)(a) of the Companies Act, 2013, to facilitate creation of charge of any assets/undertakings of the Company to secure any current and/or future borrowings	For	For	The resolution enables the company to provide security for its borrowings. Secured loans typically have easier repayment terms, less restrictive covenants, and marginally lower interest rates.
Mar-16	26-Feb-16	STATE BANK OF INDIA	EGM	Mgmt	Create, offer, issue and allot, such number of Equity Shares of Re 1 each, not exceeding ₹ 15,000 crores or such amount as may be approved by Gol & RBI, by way of public issue or Rights issue or Private Placement, including Qualified Institutions Placement (QIP) / Global Depository Receipt (GDRs)/ American Depository Receipt (ADRs) and/or any other mode or a combination thereof.	For	For	The equity issuance is expected to decrease Gol's stake in the bank to 55.5% from the current 61.4%, and result in a 9.6% dilution for all shareholders on the expanded equity base (if current shareholders do not subscribe to the issue). Although State Bank of India's (SBI) is well capitalized (capital adequacy ratio of 12.17% on 30 September 2015), we believe the additional capital will support the bank's growth requirements.
Mar-16	27-Feb-16	MINDTREE LIMITED	Postal Ballot	Mgmt	lssue of Bonus Shares	For	For	The company proposes to issue bonus shares to each shareholder in the ratio of 1 bonus share for every 1 share held by the shareholder. The objective of the issuance is to increase the liquidity of the equity shares traded in the secondary market.
	27-Feb-16	MINDTREE LIMITED	Postal Ballot		Appointment of Rostow Ravanan as CEO & Managing Director		For	Rostow Ravanan is a promoter and an Executive Director of the company. In FY15, his remuneration was ₹ 20.2 mn. The company seeks approval to appoint Rostow Ravanan as MD & CEO for five years from 1 April 2016. His proposed remuneration is in-line with that of peers and commensurate with the size and complexity of the business.
Mar-16	27-Feb-16	MINDTREE LIMITED	Postal Ballot	Mgmt	Appointment of Krishnakumar Natarajan as Executive Chairman	For	For	Krishnakumar Natarajan is a promoter and the current MD & CEO of the company. The company seeks approval to appoint Krishnakumar Natarajan as Executive Chairman from 1 April 2016 to 30 June 2017. His proposed remuneration is broadly in-line with that of peers.
Mar-16	3-Mar-16	LIC HOUSING FINANCE LIMITED	Postal Ballot	Mgmt	Adoption of new set of AOA	For	For	With the coming into force of the Companies Act, 2013, several regulations of the existing AoA of the Company require alteration or deletion.
Mar-16	5-Mar-16	HCL TECHNOLOGIES LIMITED	Court Convened		Scheme of Arrangement between HCL Technologies Ltd. and HCL Comnet Ltd. and their respective shareholders and creditors		For	The India SI business is being transferred to HCL Comnet with the view that it will make for a more efficient operating structure. Since HCL Comnet is a wholly-owned subsidiary, there will be no impact on HCL Tech at a consolidated level.
Mar-16	15-Mar-16	PERSISTENT SYSTEMS LIMITED	Postal Ballot	Mgmt	Persistent Systems Limited Employee Stock Option Plan 2016 ('ESOP 2016')	For	For	ESOPs align Mgmt and shareholder interests, it aids shareholder value in the long run.
Mar-16	15-Mar-16	PERSISTENT SYSTEMS LIMITED	Postal Ballot	Mgmt	Grant of options to the Employees / Directors of the Company and its Subsidiary Company/ies under ESOP 2016	For	For	This is required to extend the ESOP 2016 plan to the employees of subsidiaries. ESOPs align Mgmt and shareholder interests, it aids shareholder value in the long run.

	1			1	T	_	1	
Quarter	Meeting Date	Company Name	Type of meetings (AGM/ EGM)	Proposal by Mgmt or Shareholder	Proposal's description	Investee company's Mgmt Recommendation		Reason supporting the vote decision
Mar-16	15-Mar-16	PERSISTENT SYSTEMS LIMITED	Postal Ballot	Mgmt	Use of the trust route for the implementation of Persistent Systems Limited Employee Stock Option Plan 2016 ("ESOP 2016") and Secondary acquisition of the Company shares by the trust		For	The board of the company proposes to use PSPL ESOP Mgmt Trust to implement ESOP 2016. ESOPs align Mgmt and shareholder interests, it aids shareholder value in the long run.
Mar-16	17-Mar-16	ZENSAR TECHNOLOGIES LIMITED	Postal Ballot	Mgmt	Appointment of Mr. Sudip Nandy as Independent Director	For	For	Sudip Nandy was appointed as an Additional Director on 15 July 2015. He is the former Chairman of Aricent India. His appointment is in-line with all the statutory requirements.
Mar-16	17-Mar-16	ZENSAR TECHNOLOGIES LIMITED	Postal Ballot	Mgmt	Alteration of AOA	For	For	Marina Holdco (FPI) Limited has acquired 23.2% stake in the company. The company is proposing to grant special rights (to be incorporated in the AoA) to Marina Holdco (FPI) Limited. This includes the right to nominate one director, which is a standard market practice. As part of the agreement, Zensar will also require the approval of Marina Holdco (FPI) Limited before any modifications are made to the AoA articles 192-194 which refer to Marina Holdco's shareholder rights.
Mar-16	17-Mar-16	ZENSAR TECHNOLOGIES LIMITED	Postal Ballot	Mgmt	Appointment of Mr. Shashank singh as Non-Independent Director and Non- Executive Director	For	For	Shashank Singh was appointed as an Additional Director on 20 October 2015. Shashank Singh is Partner and Head of the India office of Apax Partners. His appointment is in-line with all the statutory requirements.
Mar-16	17-Mar-16	ZENSAR TECHNOLOGIES LIMITED	Postal Ballot	Mgmt	Appointment of Mr. Sandeep Kishore as Managing Director and Chief Executive officer	For	For	Sandeep Kishore has been identified as Ganesh Natrajan's successor. He is being appointed as MD & CEO. Sandeep Kishore comes in with 25 years of global experience in the IT industry across US, Europe and Asia. The appointment of Sandeep Kishore is a strategic investment in professional leadership made by Zensar Technologies Limited and should be beneficial to the company and its shareholders in the long run.
Mar-16	17-Mar-16	ZENSAR TECHNOLOGIES LIMITED	Postal Ballot	Mgmt	Approval of ESOP 2016	For	For	Zensar Technologies Limited seeks shareholder approval to introduce EPAP 2016. The issue will result in a dilution of around 1.8% for existing shareholders. The stock options scheme has limited implications on profitability but will likely help retain talent.
Mar-16	17-Mar-16	ZENSAR TECHNOLOGIES LIMITED	Postal Ballot		Approval for grant of Performance Award Units to the employees of the Subsidiary Company (ies) of the Company under Zensar Technologies Limited - Employee Performance Award units Plan 2016		For	The company requires shareholder approval in a separate resolution to extend the EPAP 2016 plan to the employees of subsidiaries.
Mar-16	21-Mar-16	DCB BANK LIMITED	Postal Ballot	Mgmt	Raising of Funds by issue of bonds/ debentures/securities on private placement basis	For	For	These long term bonds / NCDs will be within the Bank's overall borrowing limits.
Mar-16	21-Mar-16	DCB BANK LIMITED	Postal Ballot	Mgmt	Increase in borrowing powers	For	For	DCB Bank needs fresh long term funds for business growth. The bank's total capital adequacy ratio on 31 December 2015 was 13.04% with a Tier-1 capital adequacy ratio of 12.33%.
Mar-16	21-Mar-16	REPCO HOME FINANCE LIMITED	Postal Ballot		Approval of related party transactions under Regulation 23 of SEBI (Listing Obligations and Disclosure Requirements) Regulations, 2015		For	The transactions are in the nature of availing term loans, overdraft facilities, interest payments, placing short term/long term deposits, receiving interest, paying rent for occupying the Bank's premises. On 31 December 2015 the aggregate value of outstanding transactions was around ₹ 5.6 bn, of which ₹ 5.0 bn pertained to cash credit facilities. The transactions are operational in nature and are at arms-length.
Mar-16	22-Mar-16	ASHOKA BUILDCON LIMITED	Postal Ballot		Increase the Borrowing Power of the Company		For	The company has a standalone debt of ₹ 2.2 bn (and bank guarantees of ₹ 8.5 bn), as against a total borrowing limit of ₹ 50 bn. While there is sufficient headroom to raise debt, we recognize that the company regularly needs to bid for EPC and BOT projects, for which it needs to furnish bank guarantees (which are included as part of the limit). The company has clarified that, due to high competition, the success rates for bids are extremely low and it therefore need to place bids for a large number of projects simultaneously. In order to grow its order book (₹ 43 bn), the company will require extra headroom as the aggregate value of the bids and outstanding debt may exceed the stipulated limit. The company's debt programs are rated CRISIL AA-/Stable/CRISIL A1+. In the past, the company has been prudent in managing its leverage profile. The company has clarified that the proposed increase in limit is targeted primarily towards facilitating the bidding process and not towards raising significant debt. We believe that there will be no material impact for minority shareholders.
Mar-16	22-Mar-16	ASHOKA BUILDCON LIMITED	Postal Ballot	Mgmt	or Encumbrance on the assets of the Company		For	Secured loans generally have easier repayment terms, less restrictive covenants, and lower interest rates.
Mar-16	22-Mar-16	ASHOKA BUILDCON LIMITED	Postal Ballot	Mgmt	Appointment of Mrs Astha Kataria to the office or place of profit Under Section 188 of the Companies Act 2013	For	For	She currently looks after the treasury operations and oversees the accounting function of the company. We believe that the proposed remuneration terms are reasonable and is not prejudicial to the interests of minority shareholders.



			>		_	5		υ ·
Quarter	Meeting Date	Company Name	Type of meetings (AGM/ EGM)	Proposal by Mgmt or Shareholder	Proposal's description	Investee company's Mgmt Recommendation	Vote (For/ Against/ Abstain)	Reason supporting the vote decision
Mar-16	22-Mar-16	ASHOKA BUILDCON LIMITED	Postal Ballot	Mgmt	Appointment of Mr. Aditya Parakh to the office or place of profit Under Section 188 of the Companies Act 2013		For	He currently looks after the Maldives EPC project (estimated cost of ₹ 2.5 bn) and monitors the functioning of various project sites of the company. We believe that the proposed remuneration terms are reasonable.
Mar-16	22-Mar-16	ASHOKA BUILDCON LIMITED	Postal Ballot	Mgmt	Revise the remuneration payable to Mr. Ashok Katariya Chairman	For	For	Ashok Katariya is the promoter of the company. In absolute terms, the overall pay is in-line with industry peers. The revised remuneration is applicable only for a period of one year and shareholders will get a chance to revisit the terms if the performance does not improve going forward.
Mar-16	22-Mar-16	ASHOKA BUILDCON LIMITED	Postal Ballot	Mgmt	Revise the remuneration payable to Mr. Satish Parakh Managing Director	For	For	Satish Parakh is the promoter of the company. In absolute terms, the overall pay is in-line with industry peers. The revised remuneration is applicable only for a period of one year and shareholders will get a chance to revisit the terms if the performance does not improve going forward.
Mar-16	22-Mar-16	ASHOKA BUILDCON LIMITED	Postal Ballot	Mgmt	Revise the remuneration payable to Mr. Sanjay Londhe Whole-time Director	For	For	Sanjay Londhe is the promoter of the company. In absolute terms, the overall pay is in-line with industry peers. The revised remuneration is applicable only for a period of one year and shareholders will get a chance to revisit the terms if the performance does not improve oping forward.
Mar-16	22-Mar-16	ASHOKA BUILDCON LIMITED	Postal Ballot	Mgmt	Revise the remuneration payable to Mr. Milapraj Bhansali Whole-time Director	For	For	Milapraj Bhansali is a professional and has more than four decades of experience in the chemicals, steel wires, foundry, railway wagons, sugar, tyres and real estate businesses. We observe that his overall pay is in-line with industry peers. The revised remuneration is applicable only for a period of one year and shareholders will get a chance to revisit the terms if the performance does not improve going forward.
Mar-16	23-Mar-16	NIIT LIMITED	Postal Ballot	Mgmt	Give loan(s)/guarantee(s), make investments	For	For	MIIT Limited proposes inter-corporate transactions upto ₹ 2.0 bn over and above the limits already utilized as on 31 December 2015 which amounts to ₹ 1.2.9 bn. The company has stated that it has exhausted this limit and may be required to enter into inter-corporate transactions with non-wholly owned subsidiaries namely NIIT Institute of Finance Banking and Insurance Training Limited, NIIT Yuva Jyoti Limited and NIIT Institute of Process Excellence Limited. These investments, guarantees and securities will be made as a measure of achieving greater financial flexibility.
Mar-16	23-Mar-16	JSW ENERGY LIMITED	Postal Ballot	Mgmt	Approval of JSWEL Employees Stock Ownership Plan 2016 and the grant of stock options to Eligible Employees		For	Assuming a 20% discount to the current market, the company will expense ₹ 0.2 bn over a four-year vesting period. This will result in an annual expense of about ₹ 52.6 mn, or less than 1% of consolidated net profit. We believe the stock option scheme will be beneficial for talent retention.
Mar-16	23-Mar-16	JSW ENERGY LIMITED	Postal Ballot		Approval of grant of stock options to Eligible Employees of the Company's subsidiary companies under the plan		For	We believe the stock option scheme will be beneficial for talent retention.
Mar-16	23-Mar-16	JSW ENERGY LIMITED	Postal Ballot	Mgmt	Authorization to the Trust to undertake Secondary Acquisition of Equity Shares of the Company for implementation of the plan	For	For	The company will provide interest free loan of upto ₹ 0.9 bn to the ESOP Trust for acquiring 6.0 mn equity shares. The assistance will be extended if the need arises. As the equity shares acquired from the secondary market will be transferred to the employees upon exercise of stock options, there will be no dilution to the minority shareholders.
Mar-16	23-Mar-16	JSW ENERGY LIMITED	Postal Ballot	Mgmt	Approval for provision of money by the Company for purchase of its own Share by the trust / trustees for the benefit of eligible employees under the plan		For	The company will provide interest free loan of upto ₹ 0.9 bn to the ESOP Trust for acquiring 6.0 mn equity shares. The assistance will be extended if the need arises. As the equity shares acquired from the secondary market will be transferred to the employees upon exercise of stock options, there will be no dilution to the minority shareholders.
Mar-16	23-Mar-16	JSW ENERGY LIMITED	Postal Ballot	Mgmt	Appointment of Mr. Rakesh Nath as Independent Director	For	For	Rakesh Nath has around 37 years of experience in Power Sector planning, operation and maintenance of Thermal and Hydro Power Stations and Transmission Systems, regulation of water supply from multi-purpose hydro projects including operation and maintenance of irrigation canal system, Power System Operations and Power Trading. His appointment is in-line with all statutory
Mar-16	24-Mar-16	THE RAMCO CEMENTS LIMITED	Postal Ballot	Mgmt	Issue of Debentures up to a maximum amount of ₹ 500 crores	For	For	Approved as a part of routine business activity.
Mar-16	25-Mar-16	MOTHERSON SUMI SYSTEMS LIMITED	Postal Ballot		Shifting of Registered Office of the Company		For	Currently, the company's registered office is based out of Delhi. Majority of public shareholders of the company are from Maharashtra and institutional investors (FII, Mutual Funds, and Financial Investors) are based out of Mumbai. Therefore, as a measure of rationalization, the company seeks shareholders approval to shift the Registered Office to the State of Maharashtra. The company has clarified that the registered office would be based out of Mumbai.
Mar-16	25-Mar-16	DISH TV INDIA LIMITED	Postal Ballot		Amendments to Objects Clause of the MoA		For	The company proposes to alter its MoA in order to streamline its objects clause, enable it to spend for CSR activities and to comply with the Companies Act 2013.
Mar-16	25-Mar-16	DISH TV INDIA LIMITED	Postal Ballot	Mgmt	Amendments to Clause IV of the MoA	For	For	In order to comply with the Companies Act, 2013, the Company needs to alter the 'Liability Clause' of the MoA

Quarter	Meeting Date	Company Name	Type of meetings (AGM/ EGM)	Proposal by Mgmt or Shareholder	Proposal's description	Investee company's Mgmt Recommendation	Vote (For/ Against/ Abstain)	Reason supporting the vote decision
Mar-16	26-Mar-16	BALRAMPUR CHINI MILLS LIMITED	Postal Ballot		Obtaining shareholders approval for keeping the Register of Members etc at a place other than the Registered Office of the Company		For	The company seeks to outsource share transfer facility facility to Karvy Computershare Private Limited (Karvy Computershare) - a specialized SEBI registered Category I registrar and share transfer agent.
Mar-16	27-Mar-16	ASHIANA HOUSING LIMITED	Postal Ballot	Mgmt	To consider, discuss and approve the issue of secured non convertible debentures/bonds on private placement basis	For	For	The NCDs which are proposed to be issued will be within the overall borrowing limits which is ₹ 5.2 bn (paid-up share capital and free reserves). It is approved as a part of routine business activity.
Mar-16	27-Mar-16	ASHIANA HOUSING LIMITED	Postal Ballot	Mgmt	To provide security in connection with the issue of non convertible debentures/ bonds	For	For	Approved as part of routine business activity.
Mar-16	28-Mar-16	STERLITE TECHNOLOGIES LIMITED	Postal Ballot	Mgmt	Sterlite Technologies Limited Employee Stock Appreciation Rights 2016 and grant of Stock Appreciation Rights (SARs) to the employees of the Company thereunder		For	Voted as part of routine business activity
Mar-16	28-Mar-16	STERLITE TECHNOLOGIES LIMITED	Postal Ballot	Mgmt	Approval of grant of Stock Appreciation Rights (SARs) to the employees of Subsidiary Company(ies) of the Company		For	Voted as part of routine business activity
Mar-16	28-Mar-16	STERLITE TECHNOLOGIES LIMITED	Postal Ballot	Mgmt	Approval of Sterlite Technologies Limited Employee Stock Option Plan 2016 ("ESOP 2016")	For	For	Voted as part of routine business activity
Mar-16	28-Mar-16	STERLITE TECHNOLOGIES LIMITED	Postal Ballot	Mgmt	Approval of Grant of options to the Employees/Directors of the Subsidiary Company (ies) of the Company under ESOP 2016.	For	For	Voted as part of routine business activity
Mar-16	31-Mar-16	INFOSYS LIMITED	Postal Ballot	Mgmt	Approval of 2015 Stock Incentive Compensation plan and grant of stock incentives to the eligible employees of the Company under the Plan.	For	For	Under this plan, a maximum of 24.03 mn stock options will be granted (including the 11.2 mn RSUs already held in trust). Restricted Stock Units (RSU) will be granted at par value and stock options at market value on the date of the grant. The company will follow the fair value method to value the options. The dilution will be 1.0% of the expanded capital base.
Mar-16	31-Mar-16	INFOSYS LIMITED	Postal Ballot	Mgmt	Approval of 2015 Stock Incentive Compensation plan and grant of stock incentives to the eligible employees of the Company's subsidiaries under the plan		For	The company requires shareholder approval in a separate resolution to extend the 2015 Stock Incentive Compensation Plan to the employees of subsidiaries.
Mar-16	31-Mar-16	INFOSYS LIMITED	Postal Ballot	Mgmt		For	For	Prof. Jeffrey S. Lehman's re-appointment is in-line with all statutory requirements.
Mar-16	31-Mar-16	INFOSYS LIMITED	Postal Ballot	Mgmt	Appointment of Dr. Punita Kumar Sinha as an Independent Director	For	For	Dr. Punita Kumar Sinha is the Founder and Managing Partner of Pacific Paradigm Advisors - independent investment advisory and Mgmt firm focused on Asia. Her appointment is in-line with all statutory requirements.
Mar-16	31-Mar-16	INFOSYS LIMITED	Postal Ballot	Mgmt	Re-appointment of Dr. Vishal Sikka Chief Executive Office and Managing Director	For	For	Dr. Vishal Sikka's employment contract is being extended from June 2019 to March 2021, aligned with the future plans laid out for Infosys. The company also proposes to revise his remuneration which is more focused on equity compensation and less on cash compensation to motivate and retain him. While the remuneration is high compared to some of its peers in the Indian IT industry, it is comparable to global counterparts. In addition, 73-77% of his salary is variable, which helps establish the link between pay and company performance.

Note:

- 1. The Company missed to vote on AGM of SRF Ltd. scheduled to be held on August 6, 2015 because the AGM notice of SRF LIMITED was not shared by the Custodian on time.
- 2. Details of HDB Financial Services Limited-Debenture/Bond holders meeting**

Meeting Date	Meeting Type	ISIN
2-Feb-16	HDB Financial Services Limited-	INE756I07449
	Debenture/Bond holders	INE756I07670



INDEPENDENT AUDITOR'S REPORT

To the Trustees of DSP BlackRock Mutual Fund

Report on the Financial Statements

We have audited the accompanying financial statements of the Schemes of DSP BlackRock Mutual Fund mentioned below (collectively the 'Schemes'), which comprise the Balance Sheet as at 31 March 2016/date of maturity, and the Revenue Account and the Cash Flow Statement for the period 01 April 2015 or date of launch of the respective Schemes to 31 March 2016 or maturity date ('the year/the period'), and a summary of significant accounting policies and other explanatory information. Presentation of these separate Balance Sheets, Revenue Accounts and Cash Flow Statements in a columnar form is not intended to indicate that they bear any relation to each other, or are interdependent or comparable in any way:

- DSP BlackRock Dual Advantage Fund Series 2 36M
- DSP BlackRock Dual Advantage Fund Series 3 36M
- DSP BlackRock Dual Advantage Fund Series 4 36M
- DSP BlackRock Dual Advantage Fund Series 5 36M
- DSP BlackRock Dual Advantage Fund Series 11 36M (Maturity Date 4-Apr-2016)
- DSP BlackRock Dual Advantage Fund Series 13 35M (Maturity Date 4-Apr-
- DSP BlackRock RGESS Fund Series 1
- DSP BlackRock Dual Advantage Fund Series 14 33M (Maturity Date 3-May-
- DSP BlackRock Dual Advantage Fund Series 15 36M
- DSP BlackRock Dual Advantage Fund Series 16 36M
- DSP BlackRock Dual Advantage Fund Series 17 35M
- DSP BlackRock Dual Advantage Fund Series 18 34M
- DSP BlackRock Dual Advantage Fund Series 19 36M
- DSP BlackRock Dual Advantage Fund Series 29 40M
- DSP BlackRock 3 Years Close Ended Equity Fund
- DSP BlackRock Dual Advantage Fund Series 34 36M
- DSP BlackRock Dual Advantage Fund Series 35 36M
- DSP BlackRock Dual Advantage Fund Series 36 36M
- DSP BlackRock Dual Advantage Fund Series 39 36M

Management's Responsibility for the Financial Statements

Management of DSP BlackRock Investment Managers Private Limited (the 'Management'), the scheme's asset manager, is responsible for the preparation of the financial statements that give a true and fair view of the financial position, financial performance and cash flows of the Schemes in accordance with accounting principles generally accepted in India, including the accounting policies and standards specified in the Ninth Schedule to the Securities and Exchange Board of India (Mutual Funds) Regulations, 1996 and amendments thereto (the 'Regulations'). This responsibility includes the design, implementation and maintenance of internal control relevant to the preparation and presentation of the financial statements that give a true and fair view and are free from material misstatement, whether due to fraud or error.

Auditors' Responsibility

Our responsibility is to express an opinion on the financial statements based on our audit. We conducted our audit in accordance with the Standards on Auditing issued by the Institute of Chartered Accountants of India. Those Standards require that we comply with ethical requirements and plan and perform the audit to obtain

reasonable assurance about whether the financial statements are free from material misstatement.

An audit involves performing procedures to obtain audit evidence about the amounts and disclosures in the financial statements. The procedures selected depend on the auditor's judgment, including the assessment of the risks of material misstatement of the financial statements, whether due to fraud or error. In making those risk assessments, the auditor considers internal control relevant to the Scheme's preparation and fair presentation of the financial statements in order to design audit procedures that are appropriate in the circumstances but not for the purpose of expressing an opinion on the effectiveness of the entity's internal control. An audit also includes evaluating the appropriateness of accounting policies used and the reasonableness of the accounting estimates made by management, as well as evaluating the overall presentation of the financial statements. We believe that the audit evidence we have obtained is sufficient and appropriate to provide a basis for our audit opinion.

Opinion

In our opinion and to the best of our information and according to the explanations given to us, the financial statements give the information required by the Regulations in the manner so required and give a true and fair view in conformity with the accounting principles generally accepted in India:

- (a) in the case of the Balance Sheet, of the state of affairs of the Schemes as at 31 March 2016/date of maturity;
- (b) in the case of the Revenue Account, of the surplus/deficit (as applicable) for the period 01 April 2015/date of launch till 31 March 2016/date of maturity; and
- in the case of the Cash Flow Statement, of the cash flows for the period 01 April 2015/date of launch till 31 March 2016/date of maturity.

Report on Other Legal and Regulatory Requirements

As required by regulation 55(4) and clause 5(ii)(2) of the Eleventh Schedule of the Regulations, we report that:

- We have obtained all the information and explanations, which to the best of our knowledge and belief were necessary for the purposes of our audit.
- b) In our opinion, the balance sheet, revenue account and cash flow statement dealt with by this report have been prepared in conformity with the accounting policies and standards specified in the Ninth Schedule to the Regulations.
- The balance sheet, revenue account and cash flow statement dealt with by this report are in agreement with the books of account of the Schemes.
- In our opinion, and on the basis of information and explanations given to us, the methods used to value non traded securities as at 31 March 2016 are in accordance with the Regulations and other guidelines issued by the Securities and Exchange Board of India, as applicable, and approved by the Board of Trustees, and are fair and reasonable.

For S.R. BATLIBOI & CO. LLP

Chartered Accountants

ICAI Firm Registration Number: 301003E / E300005

per Shrawan Jalan

Partner

Membership Number: 102102

Mumbai

Date: 13th July, 2016

DSP BlackRock Dual Advantage

Fund - Series 4 - 36M

DSP BlackRock Dual Advantage

Fund - Series 3 - 36M



DSP BLACKROCK MUTUAL FUND BALANCE SHEET AS AT MARCH 31, 2016 / MATURITY DATE

DSP BlackRock Dual Advantage

Fund - Series 2 - 36M

	61.11	(DSPBRDAF		(DSPBRDAF		(DSPBRDAF - S4 - 36M)		
	Schedule	As at	As at	As at	As at	As at	As at	
		06.04.15	31.03.15	19.05.15	31.03.15	29.06.15	31.03.15	
LIABULTIES		₹	₹	₹	₹	₹	₹	
LIABILITIES	4	747.042.442	747.043.443	F 40 003 0 40	F 40 003 0 40	062 460 057	062.460.057	
Unit Capital	1	747,913,113	747,913,113	548,983,048	548,983,048	862,168,857	862,168,857	
Reserves & Surplus	2	357,373,207	358,166,350	191,566,916	190,298,756	459,369,687	482,825,373	
Current Liabilities & Provisions	3	3,138,135	666,409	2,521,071	3,050,231	5,815,897	2,947,071	
ASSETS		1,108,424,455	1,106,745,872	743,071,035	742,332,035	1,327,354,441	1,347,941,301	
Investments	4	_	1,048,841,200		693.101.040	_	750,468,965	
Deposits	5	_	1,040,041,200	_	055,101,040	_	7 50,400,505	
Other Current Assets	6	1,108,424,455	57,904,672	743,071,035	49,230,995	1,327,354,441	597,472,336	
Net Deficit	2	1,100,424,433	37,304,072	-	49,230,999	1,527,554,441	-	
Tet Benefit	-	1,108,424,455	1,106,745,872	743,071,035	742,332,035	1,327,354,441	1,347,941,301	
Notes to Accounts	8							
	Schedule	DSP BlackRock D Fund - Seri (DSPBRDAF	es 5 - 36M	DSP BlackRock I Fund - Serie (Maturity Dat (DSPBRDAF	es 11 - 36M e 4-Apr-2016)	DSP BlackRock I Fund - Serie (Maturity Dat (DSPBRDAF	es 13 - 35M e 4-Apr-2016)	
		As at 22.07.15	As at 31.03.15	As at 31.03.16	As at 31.03.15	As at 31.03.16	As at 31.03.15	
		₹	₹	₹	₹	₹	₹	
LIABILITIES			·	·			,	
Unit Capital	1	1,036,241,586	1,036,241,586	590,905,510	1,053,107,956	407,848,679	655,454,488	
Reserves & Surplus	2	538,108,785	560,057,443	159,954,090	404,514,129	119,731,819	265,095,270	
Current Liabilities & Provisions	3	4,152,497	3,464,501	998,223	2,511,346	913,539	1,802,059	
	_	1,578,502,868	1,599,763,530	751,857,823	1,460,133,431	528,494,037	922,351,817	
ASSETS		1,010,010,000,000	.,,,	101,001,000	1,100,100,10	020,101,001		
Investments	4	-	907,750,930	329,683,940	959,666,465	249,759,000	578,362,035	
Deposits	5	-	-	12,883,214	-	9,151,325	-	
Other Current Assets	6	1,578,502,868	692,012,600	409,290,669	500,466,966	269,583,712	343,989,782	
Net Deficit	2	' ' -	-	· · · -				
		1,578,502,868	1,599,763,530	751,857,823	1,460,133,431	528,494,037	922,351,817	
Notes to Accounts	8							
	Schedule	DSP BlackRock Serie (DSPBRRGES	es 1	DSP BlackRock I Fund - Series 14 Date 3-M (DSPBRDAF	- 33M (Maturity ay-2016)	DSP BlackRock Dual Advantage Fund - Series 15 - 36M (DSPBRDAF - S15 - 36M)		
		As at 23.03.16	As at 31.03.15	As at 31.03.16	As at 31.03.15	As at 31.03.16	As at 31.03.15	
		₹	₹	₹	₹	₹	₹	
LIABILITIES								
Unit Capital	1	420,239,414	420,239,414	416,347,286	649,011,400	704,721,201	704,721,201	
Reserves & Surplus	2	135,651,089	217,703,237	123,375,890	264,010,819	161,047,191	249,427,250	
Current Liabilities & Provisions	3	1,711,920	4,711,761	923,893	1,670,972	1,279,908	1,736,885	
ACCETC		557,602,423	642,654,412	540,647,069	914,693,191	867,048,300	955,885,336	
ASSETS	4		626 402 620	200 470 000	F73 470 70C	CEO E11 000	601 142 020	
Investments	4	-	626,482,628	209,479,890	572,478,796	658,511,990	601,142,928	
Deposits	5		10,000	9,778,880	242 244 205	200 526 240	254 742 400	
Other Current Assets	6 2	557,602,423	16,161,784	321,388,299	342,214,395	208,536,310	354,742,408	
Net Deficit	۷	557,602,423	642,654,412	540,647,069	914,693,191	867,048,300	955,885,336	
Notes to Accounts	8	337,002,423	042,034,412	340,047,069	3 14,033,191	007,040,300	323,000,550	
Notes to Accounts	U							

The schedules referred to the above and the notes to accounts form an integral part of the accounts. As per our attached report of even date

For S.R. BATLIBOI & CO. LLP Chartered Accountants ICAI Firm Registration No.: 301003E/E300005

*Sd/*per **Shrawan Jalan**

Partner Membership No.: 102102 For and on behalf of Board of DSP Black-Rock Trustee Company Private Limited

Sd/Shitin D. Desai
Chairman
Sd/S. S. Thakur
Director

For and on behalf of Board of DSP BlackRock Investment Managers Private Limited

Sd/-**Hemendra Kothari** *Chairman* Sd/-**Uday Khanna** *Director*

Sd/-

Sd/-Vinit Sambre* Fund Manager

Sd/-**Laukik Bagwe** Fund Manager

Naganath Sundaresan President & Chief Investment Officer

Mumbai, 12th July, 2016

Harish Zaveri Fund Manager Sd/-**Dhawal Dalal** Fund Manager

Mumbai, 13th July, 2016 Mumbai, 13th July, 2016

*Signed on 08th July, 2016



DSP BLACKROCK MUTUAL FUND BALANCE SHEET AS AT MARCH 31, 2016 / MATURITY DATE

	Schedule	DSP BlackRock D Fund - Serie (DSPBRDAF -	s 16 - 36M	DSP BlackRock D Fund - Serie (DSPBRDAF -	es 17 - 35M	DSP BlackRock Dual Advantage Fund - Series 18 - 34M (DSPBRDAF - S18 - 34M)		
	Schedule	As at 31.03.16	As at 31.03.15	As at 31.03.16	As at 31.03.15	As at 31.03.16	As at 31.03.15	
		₹	₹	₹	₹	₹	₹	
LIABILITIES								
Unit Capital	1	742,805,019	742,805,019	419,898,444	419,898,444	569,414,712	569,414,712	
Reserves & Surplus	2	199,427,608	289,004,555	141,989,834	193,813,344	129,031,258	196,459,908	
Current Liabilities & Provisions	3	1,392,527	1,866,350	842,822	1,108,493	1,193,282	1,564,030	
		943,625,154	1,033,675,924	562,731,100	614,820,281	699,639,252	767,438,650	
ASSETS								
Investments	4	693,352,725	634,076,180	394,414,395	358,868,178	526,864,240	482,872,870	
Deposits	5	-	-	-	-	-	-	
Other Current Assets	6	250,272,429	399,599,744	168,316,705	255,952,103	172,775,012	284,565,780	
Net Deficit	2	-	-	-	-	-	-	
		943,625,154	1,033,675,924	562,731,100	614,820,281	699,639,252	767,438,650	
Notes to Accounts	8							

	Schedule	DSP BlackRock D Fund - Serie (DSPBRDAF -	s 19 - 36M	DSP BlackRock I Fund - Serie (DSPBRDAF	es 29 - 40M	DSP BlackRock 3 Years Close Ended Equity Fund (DSPBR3YCEEF)		
	Schedule	As at 31.03.16	As at 31.03.15	As at 31.03.16	As at 31.03.15	As at 31.03.16	As at 31.03.15	
		₹	₹	₹	31.03.15	₹	₹	
LIABILITIES		`	`	,	`	,	`	
Unit Capital	1	577,569,202	577,569,202	980,038,887	980,038,887	6,639,829,973	6,639,829,973	
Reserves & Surplus	2	140,434,210	118,458,832	45,296,755	74,601,525	-	146,460,039	
Current Liabilities & Provisions	3	1,225,878	1,388,521	50,922,544	4,257,635	13,488,023	39,246,766	
		719,229,290	697,416,555	1,076,258,186	1,058,898,047	6,653,317,996	6,825,536,778	
ASSETS								
Investments	4	691,168,902	669,777,504	838,175,730	776,707,250	6,459,020,385	6,042,931,873	
Deposits	5	-	-	-	-	2,000,000	2,000,000	
Other Current Assets	6	28,060,388	27,639,051	238,082,456	282,190,797	127,780,161	780,604,905	
Net Deficit	2	-	-	-	-	64,517,450	-	
		719,229,290	697,416,555	1,076,258,186	1,058,898,047	6,653,317,996	6,825,536,778	
Notes to Accounts	8							

	Schedule	DSP Blackl Advantag Series 3 (DSPBRDAF	ge Fund - 4 - 36M	DSP Black Advanta Series 3 (DSPBRDAF	ge Fund - 5 - 36M	DSP Black Advantag Series 3 (DSPBRDAF	ge Fund - 6 - 36M	DSP BlackRock Dual Advantage Fund - Series 39 - 36M (DSPBRDAF - S39 - 36M)	
	Scriedule	As at 31.03.16	As at As at		As at 31.03.15	As at 31.03.16	As at 31.03.15	As at 31.03.16	
		₹	₹	₹	₹	₹	₹	Rupees	
LIABILITIES									
Unit Capital	1 1	812,002,831	812,002,831	1,371,268,763	1,371,268,763	971,635,028	971,635,028	238,844,904	
Reserves & Surplus	2	-	-	-	-	-	-	4,245,424	
Current Liabilities & Provisions	3	77,115,777	17,348,431	133,213,200	13,467,947	88,925,156	33,456,358	680,831	
		889,118,608	829,351,262	1,504,481,963	1,384,736,710	1,060,560,184	1,005,091,386	243,771,159	
ASSETS	[[
Investments	4	665,463,890	658,161,460	1,118,370,172	1,119,367,808	799,093,520	797,710,740	227,112,226	
Deposits	5	-	-	-	-	-	-	-	
Other Current Assets	6	199,716,525	162,967,174	338,294,536	264,317,844	229,719,367	178,709,827	16,658,933	
Net Deficit	2	23,938,193			1,051,058	31,747,297	28,670,819	-	
		889,118,608	829,351,262	1,504,481,963	1,384,736,710	1,060,560,184	1,005,091,386	243,771,159	
Notes to Accounts	8								

The schedules referred to the above and the notes to accounts form an integral part of the accounts. As per our attached report of even date

Mumbai, 13th July, 2016

For S.R. BATLIBOI & CO. LLP Chartered Accountants ICAI Firm Registration No.: 301003E/E300005 Sd/-

per Shrawan Jalan

Membership No.: 102102

Mumbai, 13th July, 2016

For and on behalf of Board of DSP Black-**Rock Trustee Company Private Limited**

Sd/-Sd/-Shitin D. Desai S. S. Thakur Chairman Director

For and on behalf of Board of DSP BlackRock Investment Managers **Private Limited**

Sd/-Hemendra Kothari Chairman

Sd/-**Uday Khanna** Director


Sd/-Vinit Sambre* Fund Manager

Sd/-Laukik Bagwe Fund Manager

Sd/-Harish Zaveri Naganath Sundaresan **Dhawal Dalal** Fund Manager Fund Manager

President & Chief Investment Officer Mumbai, 12th July, 2016

*Signed on 08th July, 2016



DSP BLACKROCK MUTUAL FUND REVENUE ACCOUNT FOR THE YEAR/PERIOD APRIL 01, 2015/LAUNCH DATE OF THE SCHEME TO MARCH 31, 2016/Maturity Date

		DSP Black		DSP Black		DSP Black	
		Advantag Series 2	2 - 36M	Advantag Series 3	3 - 36M	Advantag Series 4	i - 36M
	Schedule	(DSPBRDAF Period ended	- S2 - 36M) Year ended	(DSPBRDAF Period ended	- S3 - 36M) Year ended	(DSPBRDAF Period ended	- S4 - 36M) Year ended
		06.04.15	31.03.15	19.05.15	31.03.15	29.06.15	31.03.15
		₹	₹	₹	₹	₹	₹
INCOME & GAINS				0.640	2 570 562		
Dividend Interest	7	1 470 124	- 69,735,279	8,640	2,579,563	17 546 252	72 052 022
Profit on sale/redemption of investments (net)	/	1,478,124	7,902,836	6,334,790 40,827,390	47,912,248 24,626,650	17,546,353	72,852,923
Profit on inter-scheme sale of Investments (net)		-	7,902,836	40,827,390	24,020,030	-	366
Profit on derivatives transactions (net)			210,995,192	_	_	324,404,725	300
Miscellaneous income			210,333,132			324,404,723	
Write back of provision for unrealised loss in the value							
of investments		34	1,576,984	460,708	907,590	2,973,965	72,915
Change in net unrealised gain in the value of		(200)	(00 200 427)	(42.045.502)	24 656 252	(255 502 020)	407 503 005
investments		(300)	(99,389,137)	(43,015,583)	31,656,252	(355,582,829)	197,593,005
		1,477,858	190,821,160	4,615,945	107,682,303	(10,657,786)	270,519,209
EXPENSES & LOSSES							
Management fees		3,567	13,623,801	1,442,319	9,044,829	4,179,117	16,531,458
Service tax on management fees		441	1,683,906	178,271	1,117,944	539,875	2,043,295
Transfer agents fees and expenses		2,040	122,101	11,158	78,928	36,672	143,225
Custodian fees and transaction charges		161	43,312	6,636	71,325	8,694	48,035
Trusteeship fees		-	26,964	2,248	13,488	10,260	34,832
Commission to agents		-	5,357,741	496,518	3,512,301	1,624,419	6,373,485
Payment to auditor's			60.674	10 113	60.674	15 577	60.674
Audit fees (including Service Tax) Other operating expenses		347	60,674 53,150	10,112	60,674	15,577	60,674
Investor Education and Awareness expenses		3,631	217,339	5,122 19,860	9,223 140,492	21,384 64,976	3,996 254,939
Loss on sale/redemption of investments (net)		3,031	217,339	19,000	140,492	3,820,000	254,959
Loss on inter-scheme sale of Investments (net)		_	_	_	371,341	3,020,000	_
Loss on derivatives transactions (net)		_	_	_	5, 1,511	_	_
Change in net unrealised loss in the value of							
investments		-	34	-	27,013	-	-
Marked to market loss on derivative trade		-	-	-	-	-	-
		10,187	21,189,022	2,172,244	14,447,558	10,320,974	25,493,939
Net income as per Revenue Account		1,467,671	169,632,138	2,443,701	93,234,745	(20,978,760)	245,025,270
Retained surplus brought forward		358,166,050	89,144,775	147,283,173	85,704,680	127,242,544	79,810,279
Less :Transfer to unrealised appreciation reserve							
- Balance unrealised appreciation reserve, end of year/		-	300	-	43,015,583	-	355,582,829
- Balance unrealised appreciation reserve, beginning of							
year/period		300	99,389,437	43,015,583	11,359,331	355,582,829	157,989,824
Net change in unrealised appreciation in value							
of investments transferred (to)/from unrealised		300	99,389,137	43,015,583	(31,656,252)	355,582,829	(197,593,005)
appreciation reserve							
Income available for appropriation		359,634,021	358,166,050	192,742,457	147,283,173	461,846,613	127,242,544
Appropriation							
Income distributed during the year / period		1,629,323	-	847,305	-	1,780,574	-
(refer note 3 of schedule 8) Tax on income distributed during the year / period		621 401		328,236		696,352	
Retained Surplus / (Deficit) carried forward to		631,491			_		
Balance sheet		357,373,207	358,166,050	191,566,916	147,283,173	459,369,687	127,242,544
Daiance sneet							

The schedules referred to the above and the notes to accounts form an integral part of the accounts. As per our attached report of even date

For S.R. BATLIBOI & CO. LLP Chartered Accountants ICAI Firm Registration No.: 301003E/E300005 Sd/-

per **Shrawan Jalan**

Membership No.: 102102

For and on behalf of Board of DSP Black-Rock Trustee Company Private Limited

Sd/Shitin D. Desai
Chairman

Sd/S. S. Thakur
Director

For and on behalf of Board of DSP BlackRock Investment Managers Private Limited

Sd/-**Hemendra Kothari** *Chairman* Sd/-**Uday Khanna** *Director*

Sd/-

Sd/-Vinit Sambre* Fund Manager

Sd/bre* Laukik Bagwe ager Fund Manager

Naganath Sundaresan President & Chief Investment Officer

Harish Zaveri Fund Manager Sd/-**Dhawal Dalal** Fund Manager

Mumbai, 13th July, 2016 Mumbai, 13th July, 2016 Mumbai, 12th July, 2016 *Signed on 08th July, 2016



DSP BLACKROCK MUTUAL FUND REVENUE ACCOUNT FOR THE YEAR/PERIOD APRIL 01, 2015/LAUNCH DATE OF THE SCHEME TO MARCH 31, 2016/Maturity Date

	Schedule	DSP BlackRock Dual Advantage Fund - Series 5 - 36M (DSPBRDAF - S5 - 36M)		DSP BlackRock Dual Advantage Fund - Series 11 - 36M (Maturity Date 4-Apr-2016) (DSPBRDAF - S11 - 36M)		DSP BlackRock Dual Advantage Fund - Series 13 - 35M (Maturity Date 4-Apr-2016) (DSPBRDAF - S13 - 35M)	
		Period ended 22.07.15	Year ended 31.03.15	Year ended 31.03.16	Year ended 31.03.15	Year ended 31.03.16	Year ended 31.03.15
		₹	₹	₹	₹	₹	₹
INCOME & GAINS							
Dividend		-	-	-	-	-	-
Interest	7	28,273,887	88,623,837	81,256,916	87,699,201	51,891,265	55,374,772
Profit on sale/redemption of investments (net)		-			459,490	-	215,840
Profit on inter-scheme sale of Investments (net)		-	90,930	4,171	32,396	-	-
Profit on derivatives transactions (net)		370,279,628	-	89,987,695	-	77,313,401	-
Miscellaneous income		-	-	4,091	-	1,079	-
Write back of provision for unrealised loss in the value		3,066,490	-	-	7,462,960	-	3,365,470
of investments		, , , , , ,			, , , , , ,		,,,,,,,
Change in net unrealised gain in the value of		(408,139,294)	263,556,108	(262,386,868)	197,654,247	(182,806,003)	138,864,636
investments		(6,519,289)	352,270,875	(91,133,995)	293,308,294	(53,600,258)	197,820,718
EXPENSES & LOSSES		(0,515,205)	332,210,013	(31,133,333)	233,300,234	(33,000,230)	137,020,710
Management fees		6,218,388	19,613,387	11,712,652	12,957,383	9,287,737	10,104,074
Service tax on management fees		816,933	2,424,222	1,621,266	1,601,527	1,287,220	1,248,861
Transfer agents fees and expenses		54,791	169,821	191,585	154,741	109,831	97,786
Custodian fees and transaction charges		14,711	57,693	47,546	57,746	28,766	36,055
Trusteeship fees		13,680	38,204	41,130	37,080	25,130	24,718
Commission to agents		2,422,110	7,556,983	5,839,764	6,817,282	3,763,166	4,343,932
Payment to auditor's							
Audit fees (including Service Tax)		15,697	60,674	62,137	60,674	62,137	60,674
Other operating expenses		31,449	4,669	50,878	4,494	37,136	2,717
Investor Education and Awareness expenses		96,883	302,279	248,379	275,438	159,651	174,058
Loss on sale/redemption of investments (net)		3,733,310	-	1,869,795	-	492,775	-
Loss on inter-scheme sale of Investments (net)		-	-	-	-	-	3,667
Loss on derivatives transactions (net)		-	-	-	-	-	-
Change in net unrealised loss in the value of		_	358,174	69,837	-	53,698	_
investments			,			,	
Marked to market loss on derivative trade		42 447 052	- 20 506 406	- 24 754 000	- 24 000 205	45 207 247	46 006 543
Not income as you Devenue Assessed		13,417,952	30,586,106	21,754,969	21,966,365	15,307,247	16,096,542
Net income as per Revenue Account Retained surplus brought forward		(19,937,241) 151,918,149	321,684,769 93,789,488	(112,888,964) 142,127,261	271,341,929 68,439,579	(68,907,505) 82,289,267	181,724,176 39,429,727
Less :Transfer to unrealised appreciation reserve		151,910,149	93,709,400	142,127,201	00,439,379	02,209,207	39,429,727
- Balance unrealised appreciation reserve, end of year/							
period		-	408,139,294	-	262,386,868	-	182,806,003
- Balance unrealised appreciation reserve, beginning of							
vear/period		408,139,294	144,583,186	262,386,868	64,732,621	182,806,003	43,941,367
Net change in unrealised appreciation in value							
of investments transferred (to)/from unrealised		408,139,294	(263,556,108)	262,386,868	(197,654,247)	182,806,003	(138,864,636)
appreciation reserve			, ,		, , , ,		
Income available for appropriation		540,120,202	151,918,149	291,625,165	142,127,261	196,187,765	82,289,267
Appropriation							
Income distributed during the year / period		1,452,202		1,369,074		837,836	
(refer note 3 of schedule 8)			-		-		-
Tax on income distributed during the year / period		559,215	-	533,458	-	323,271	-
Retained Surplus / (Deficit) carried forward to		538,108,785	151.918.149	289,722,633	142.127.261	195.026.658	82,289,267
Balance sheet	_	220,100,700	,5.10,145		,, ,_0 1	.55,520,030	5=,=55,257
Notes to Accounts	8						

The schedules referred to the above and the notes to accounts form an integral part of the accounts. As per our attached report of even date

For S.R. BATLIBOI & CO. LLP Chartered Accountants ICAI Firm Registration No.: 301003E/E300005 Sd/per Shrawan Jalan Partner Membership No.: 102102

For and on behalf of Board of DSP Black-**Rock Trustee Company Private Limited**

For and on behalf of Board of DSP BlackRock Investment Managers **Private Limited**

Sd/-Sd/-Shitin D. Desai S. S. Thakur Chairman Director

Sd/-Hemendra Kothari Chairman

Mumbai, 12th July, 2016

Sd/-**Uday Khanna** Director

Sd/-Vinit Sambre* Fund Manager

Dhawal Dalal


Sd/-

Sd/-Laukik Bagwe Fund Manager

*Signed on 08th July, 2016

Sd/-Harish Zaveri Naganath Sundaresan President & Chief Fund Manager Investment Officer

Fund Manager



DSP BLACKROCK MUTUAL FUND REVENUE ACCOUNT FOR THE YEAR/PERIOD APRIL 01, 2015/LAUNCH DATE OF THE SCHEME TO MARCH 31, 2016/Maturity Date

	Schedule	DSP BlackRock RGESS Fund - Series 1 (DSPBRRGESS - Series 1)		DSP BlackRock Dual Advantage Fund - Series 14 - 33M (Maturity Date 3-May- 2016) (DSPBRDAF - 514 - 33M)		DSP BlackRock Dual Advantage Fund - Series 15 - 36M (DSPBRDAF - S15 - 36M)	
		Period ended	Year ended	Year ended	Year ended	Year ended	Year ended
		23.03.16	31.03.15	31.03.16	31.03.15	31.03.16	31.03.15
INCOME & GAINS		₹	₹	₹	₹	₹	₹
Dividend Interest Profit on sale/redemption of investments (net)	7	7,166,518 1,048,531 32,009,830	6,286,102 827,740 111,814,604	- 48,955,645 -	- 51,745,832 -	- 56,376,735 -	- 55,012,420 -
Profit on inter-scheme sale of Investments (net) Profit on derivatives transactions (net)		-	-	- 89,501,532	- -	- -	3,487 -
Miscellaneous income Write back of provision for unrealised loss in the value		-	-	2,343	- 6 626 554	4 020 604	7 072 502
of investments Change in net unrealised gain in the value of		-	-	2,185,903	6,626,554	1,820,684	7,973,503
investments		(104,951,139)	60,669,600	(193,695,551)	131,534,115	(129,689,001)	122,185,163
		(64,726,260)	179,598,046	(53,050,128)	189,906,501	(71,491,582)	185,174,573
EXPENSES & LOSSES Management fees		12,733,908	12,727,071	8,196,343	8,868,526	9,396,512	9,272,538
Service tax on management fees		1,772,588	1,573,067	1,135,863	1,096,150	1,307,449	1,146,088
Transfer agents fees and expenses Custodian fees and transaction charges		300,051 68,958	330,667 103,843	115,764 29,795	96,978 35,779	100,455 36,951	101,368 37,278
Trusteeship fees		17,145	13,488	25,130	23,595	27,420	24,718
Commission to agents Payment to auditor's		2,246,834	2,199,829	3,723,628	4,288,289	4,094,130	4,480,560
Audit fees (including Service Tax) Other operating expenses Investor Education and Awareness expenses		62,137 7,867 116,400	60,674 80,276 116,923	62,137 40,754 159,002	60,674 2,867 172,620	62,137 1,421 179,239	60,674 2,909 180,434
Loss on sale/redemption of investments (net) Loss on inter-scheme sale of Investments (net) Loss on derivatives transactions (net)		-	-	2,042,074 23,811	81,100 3,489	- 1,682,763	-
Change in net unrealised loss in the value of investments		-	-	44,349	-	-	- 1,682
Marked to market loss on derivative trade		_	_	112,211	_	_	_
		17,325,888	17,205,838	15,710,861	14,730,067	16,888,477	15,308,249
Net income as per Revenue Account Retained surplus brought forward		(82,052,148) 112,752,098	162,392,208 11,029,490	(68,760,989) 70,315,268	175,176,434 26,672,949	(88,380,059) 68,564,377	169,866,324 20,883,216
Less: Transfer to unrealised appreciation reserve - Balance unrealised appreciation reserve, end of year/		112,732,030		70,513,200			
period - Balance unrealised appreciation reserve, beginning of		-	104,951,139	-	193,695,551	51,173,872	180,862,873
year/period		104,951,139	44,281,539	193,695,551	62,161,436	180,862,873	58,677,710
Net change in unrealised appreciation in value of investments transferred (to)/from unrealised appreciation reserve		104,951,139	(60,669,600)	193,695,551	(131,534,115)	129,689,001	(122,185,163)
Income available for appropriation		135,651,089	112,752,098	195,249,830	70,315,268	109,873,319	68,564,377
Appropriation							
Income distributed during the year / period (refer note 3 of schedule 8)		-	-	428,385	-	-	-
Tax on income distributed during the year / period Retained Surplus / (Deficit) carried forward to		135,651,089	112,752,098	164,725 194,656,720	70,315,268	109,873,319	68,564,377
Balance sheet	8	155,051,009	112,732,030	154,050,720	70,313,200	105,075,513	00,304,377
Notes to Accounts	ا ک	1					

The schedules referred to the above and the notes to accounts form an integral part of the accounts. As per our attached report of even date

Mumbai, 13th July, 2016

For S.R. BATLIBOI & CO. LLP Chartered Accountants ICAI Firm Registration No.: 301003E/E300005

*Sd/*per **Shrawan Jalan**

Partner

Membership No.: 102102

Mumbai, 13th July, 2016

For and on behalf of Board of DSP Black-Rock Trustee Company Private Limited

Sd/Shitin D. Desai
Chairman
Sd/S. S. Thakur
Director

For and on behalf of Board of DSP BlackRock Investment Managers Private Limited

Sd/-**Hemendra Kothari** *Chairman* Sd/-**Uday Khanna** Director Sd/-Vinit Sambre* Fund Manager

Dhawal Dalal

Fund Manager

Sd/-

Sd/
* Laukik Bagwe
Fund Manager

Sd/- Sd/- Sd/- Naganath Sundaresan Harish Zaveri
President & Chief Fund Manager

President & Chief Investment Officer Mumbai, 12th July, 2016

*Signed on 08th July, 2016

06 I Annual Report 2015-2016

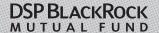


DSP BLACKROCK MUTUAL FUND REVENUE ACCOUNT FOR THE YEAR/PERIOD APRIL 01, 2015/LAUNCH DATE OF THE SCHEME TO MARCH 31, 2016/Maturity Date

	Schedule	DSP Black Advantag Series 1 (DSPBRDAF	ge Fund - 6 - 36M	DSP Black Advantag Series 1 (DSPBRDAF	ge Fund - 7 - 35M	DSP Black Advanta Series 1 (DSPBRDAF	ge Fund -
		Year ended 31.03.16	Year ended 31.03.15	Year ended 31.03.16	Year ended 31.03.15	Year ended 31.03.16	Year ended 31.03.15
		₹	₹	₹	₹	₹	₹
INCOME & GAINS		-	-	-	-	-	
Dividend		-	-	-	-	-	-
Interest	7	59,608,585	57,901,408	34,426,614	33,377,723	44,695,288	43,191,708
Profit on sale/redemption of investments (net)		-	-	-	-	-	-
Profit on inter-scheme sale of Investments (net)		500,153	6,647	2,483,559	4,126	3,303,433	881
Profit on derivatives transactions (net)		-	-	-	-	-	-
Miscellaneous income		-	-	-	-	-	-
Write back of provision for unrealised loss in the value of investments		-	8,193,639	-	-	3,365	-
Change in net unrealised gain in the value of investments		(132,434,308)	120,773,344	(78,868,509)	82,705,346	(101,066,162)	103,685,878
		(72,325,570)	186,875,038	(41,958,336)	116,087,195	(53,064,076)	146,878,467
EXPENSES & LOSSES							
Management fees		10,204,039	10,049,723	6,063,882	5,960,031	9,448,298	9,404,414
Service tax on management fees		1,419,978	1,242,148	843,834	736,659	1,314,172	1,162,385
Transfer agents fees and expenses		109,003	109,819	64,989	65,340	80,853	81,662
Custodian fees and transaction charges		38,898	40,666	22,247	23,772	29,347	30,096
Trusteeship fees		29,710	26,964	16,000	13,488	24,000	14,611
Commission to agents Payment to auditor's		4,466,696	4,882,201	2,652,761	2,894,187	3,259,142	3,571,382
Audit fees (including Service Tax)		62,137	60,674	62,137	60,674	62,137	60,674
Other operating expenses		2,508	3,185	1,527	2,063	2,358	2,580
Investor Education and Awareness expenses		194,493	195,478	115,961	116,306	144,267	145,357
Loss on sale/redemption of investments (net)		723,915	-	-	-	-	-
Loss on inter-scheme sale of Investments (net)		-	-	-	-	-	-
Loss on derivatives transactions (net)		-	-	-	-	-	-
Change in net unrealised loss in the value of investments		-	-	21,836	1,682	-	3,365
Marked to market loss on derivative trade		-	-	-	-	-	-
		17,251,377	16,610,858	9,865,174		14,364,574	14,476,526
Net income as per Revenue Account		(89,576,947)	170,264,180	(51,823,510)	106,212,993	(67,428,650)	132,401,941
Retained surplus brought forward		72,744,376	23,253,540	38,223,726	14,716,079	43,513,078	14,797,015
Less :Transfer to unrealised appreciation reserve							
- Balance unrealised appreciation reserve, end of year/ period		83,825,871	216,260,179	76,721,109	155,589,618	51,880,668	152,946,830
- Balance unrealised appreciation reserve, beginning of year/period		216,260,179	95,486,835	155,589,618	72,884,272	152,946,830	49,260,952
Net change in unrealised appreciation in value of investments transferred (to)/from unrealised		132,434,308	(120,773,344)	78,868,509	(82,705,346)	101,066,162	(103,685,878)
appreciation reserve		445 654 55	70 74 25	CF 040 TC	20 522 75	77 / 22 - 22	40 540 0==
Income available for appropriation		115,601,737	72,744,376	65,268,725	38,223,726	77,150,590	43,513,078
Appropriation Income distributed during the year / period							
(refer note 3 of schedule 8)		-	-	-	-	-	-
Tax on income distributed during the year / period	1	ı – l	-	-	-	-	-
Retained Surplus / (Deficit) carried forward to Balance sheet		115,601,737	72,744,376	65,268,725	38,223,726	77,150,590	43,513,078

The schedules referred to the above and the notes to accounts form an integral part of the accounts. As per our attached report of even date

For and on behalf of Board of DSP BlackRock Investment Managers For S.R. BATLIBOI & CO. LLP For and on behalf of Board of DSP Black-Chartered Accountants **Rock Trustee Company Private Limited Private Limited** ICAI Firm Registration No.: 301003E/E300005 Sd/-Sd/-Sd/-Sd/-Sd/-Sd/-Sd/-S. S. Thakur per Shrawan Jalan Shitin D. Desai **Uday Khanna** Hemendra Kothari Vinit Sambre* Laukik Bagwe Chairman Chairman Director Fund Manager Fund Manager Membership No.: 102102 Sd/-Naganath Sundaresan Harish Zaveri **Dhawal Dalal** President & Chief Fund Manager Fund Manager Investment Officer Mumbai, 13th July, 2016 Mumbai, 13th July, 2016 Mumbai, 12th July, 2016 *Signed on 08th July, 2016



DSP BLACKROCK MUTUAL FUND REVENUE ACCOUNT FOR THE YEAR/PERIOD APRIL 01, 2015/LAUNCH DATE OF THE SCHEME TO MARCH 31, 2016/Maturity Date

	Schedule	DSP Black Advantag Series 1 (DSPBRDAF	ge Fund - 9 - 36M	Advanta Series 2	Rock Dual ge Fund - 9 - 40M - S29 - 40M)	Ended Eq	3 Years Close uity Fund 3YCEEF)
		Year ended 31.03.16	Year ended 31.03.15	Year ended 31.03.16	Period ended 31.03.15	Year ended 31.03.16	Period ended 31.03.15
INCOME & GAINS		₹	₹	₹	₹	₹	₹
Dividend		2.087.008	1.894.538			92,797,521	5,084,069
Interest	7	48,689,692	44,777,423	76,286,130	37,853,173	22,950,375	62,512,844
Profit on sale/redemption of investments (net)	/	11,315,231	8,275,105	70,200,130	57,055,175	22,930,573	02,312,044
Profit on inter-scheme sale of Investments (net)		-	-	_	106,370	_	_
Profit on derivatives transactions (net)		-	_	_	-	_	_
Miscellaneous income		-	-	-	-	-	_
Write back of provision for unrealised loss in the value			055 075				
of investments		-	855,275	-	-	-	-
Change in net unrealised gain in the value of		(25,936,745)	49,192,695	(38,447,003)	47,496,460	26,405,100	145,001,225
investments							
		36,155,186	104,995,036	37,839,127	85,456,003	142,152,996	212,598,138
EXPENSES & LOSSES				40			
Management fees		9,214,153	8,477,415	16,495,955	8,758,964	133,613,723	
Service tax on management fees		1,284,125	1,047,808	2,311,581	1,082,607	18,609,819	
Transfer agents fees and expenses Custodian fees and transaction charges		78,899	73,989	117,088	60,927	3,027,430	
Trusteeship fees		57,926 20,580	67,535 13,488	45,847 30,855	24,540 11,235	388,345 211,415	
Commission to agents		3,210,832	3,283,193	1,576,551	735,885		
Payment to auditor's		3,210,632	3,203,193	1,570,551	755,665	21,432,300	11,507,790
Audit fees (including Service Tax)		62.137	60.674	62.072	30.337	61.991	20,225
Other operating expenses		2,455	4,879	4,088	14,293	90,918	
Investor Education and Awareness expenses		140,817	131,700	208,885	108,450	1,350,168	
Loss on sale/redemption of investments (net)			-	-	-	174,284,168	'
Loss on inter-scheme sale of Investments (net)		107,884	3,687	-	-	-	-
Loss on derivatives transactions (net)		-	-	-	27,240	-	-
Change in net unrealised loss in the value of					•		
investments		-	-	-	-	-	-
Marked to market loss on derivative trade		-	-	46,290,975	-	-	-
		14,179,808	13,164,368	67,143,897	10,854,478	353,130,485	
Net income as per Revenue Account		21,975,378	91,830,668	(29,304,770)	74,601,525	,	
Retained surplus brought forward		54,813,610	12,175,637	27,105,065	-	1,458,814	-
Less :Transfer to unrealised appreciation reserve							
- Balance unrealised appreciation reserve, end of year/ period		37,708,477	63,645,222	9,049,457	47,496,460	171,406,325	145,001,225
- Balance unrealised appreciation reserve, beginning of							
vear/period		63,645,222	14,452,527	47,496,460	-	145,001,225	-
Net change in unrealised appreciation in value							
of investments transferred (to)/from unrealised		25,936,745	(49,192,695)	38,447,003	(47,496,460)	(26,405,100)	(145,001,225)
appreciation reserve							
Income available for appropriation		102,725,733	54,813,610	36,247,298	27,105,065	(235,923,775)	1,458,814
Appropriation							
Income distributed during the year / period		_	_	_	_	_	_
(refer note 3 of schedule 8)							
Tax on income distributed during the year / period		-	-	-	-	-	-
Retained Surplus / (Deficit) carried forward to Balance sheet		102,725,733	54,813,610	36,247,298	27,105,065	(235,923,775)	1,458,814
Notes to Accounts	8						
otes to / recounts		ı			1	1	1

The schedules referred to the above and the notes to accounts form an integral part of the accounts.

As per our attached report of even date

For S.R. BATLIBOI & CO. LLP Chartered Accountants ICAI Firm Registration No.: 301003E/E300005 Sd/-

per **Shrawan Jalan**

Membership No.: 102102

For and on behalf of Board of DSP Black-Rock Trustee Company Private Limited

Sd/Shitin D. Desai
Chairman
Sd/S. S. Thakur
Director

For and on behalf of Board of DSP BlackRock Investment Managers Private Limited

Sd/-**Hemendra Kothari** *Chairman*

Uday Khanna *Director*

Sd/-

Sd/-

Sd/-Vinit Sambre* Fund Manager

Sd/re* Laukik Bagwe
rer Fund Manager

Naganath Sundaresan
President & Chief
Investment Officer

Mumbai, 12th July, 2016

Harish Zaveri Fund Manager Sd/-**Dhawal Dalal** Fund Manager

Mumbai, 13th July, 2016 Mumbai, 13th July, 2016

*Signed on 08th July, 2016




DSP BLACKROCK MUTUAL FUND REVENUE ACCOUNT FOR THE YEAR/PERIOD APRIL 01, 2015/LAUNCH DATE OF THE SCHEME TO MARCH 31, 2016/Maturity Date

	Schedule	Series 34 - 36M (DSPBRDAF - S34 - 36M)		DSP BlackRock Dual Advantage Fund - Series 35 - 36M (DSPBRDAF - S35 - 36M)		Dual Advantage Fund - Series 34 - 36M (DSPBRDAF - S34 - 36M) (DSPBRDAF - S35 - 36M) (DSPBRDAF - S36 - 36M) (DSPBRDAF - S36 - 36M) (DSPBRDAF - S36 - 36M)		Dual Advantage Fund - Series 36 - 36M		DSP BlackRock Dual Advantage Fund - Series 39 - 36M (DSPBRDAF - S39 - 36M)
		Year ended 31.03.16	Period ended 31.03.15	Year ended 31.03.16	Period ended 31.03.15	Year ended 31.03.16	Period ended 31.03.15	Period ended 31.03.16		
		₹	₹	₹	₹	₹	₹	₹		
INCOME & GAINS Dividend Interest Profit on sale/redemption of investments (net)	7	- 62,888,627 -	- 10,303,309 -	- 102,119,236 -	10,481,433 305,200	-	3,504,367 -	190,785 8,561,590 -		
Profit on inter-scheme sale of Investments (net) Profit on derivatives transactions (net) Miscellaneous income Write back of provision for unrealised loss in the		- - -	- - -	-	- - -	147,094 - -	- - -	- - -		
value of investments Change in net unrealised gain in the value of investments		(176,550)	176,550	(2,005,824)	2,005,824	(1,306,025)	1,306,025	413,385		
linvestifierits		62,712,077	10 479 859	100,113,421	12,792,457	72,303,181	4,810,392	9,165,760		
EXPENSES & LOSSES		02,712,077	10,479,639	100,113,421	12,732,437	, 2,303,101	4,010,392	3,103,700		
Management fees Service tax on management fees Transfer agents fees and expenses		11,773,728 1,647,022 88,784	244,619 14,447	3,045,197 149,127	277,977 14,865	2,059,499 105,883	55,191 3,874	302,175		
Custodian fees and transaction charges Trusteeship fees Commission to agents		38,206 27,420 1,900,760	1,124	42,275	-	27,425	-	10,492 5,725 184,129		
Payment to auditor's Audit fees (including Service Tax) Other operating expenses Investor Education and Awareness expenses		61,911 2,876 158,398		5,482	17,629	3,329	10,527	30,915 1,757 24,310		
Loss on sale/redemption of investments (net) Loss on inter-scheme sale of Investments (net) Loss on derivatives transactions (net) Change in net unrealised loss in the value of		- -	29,140	-	47,000	- - -	33,140	1,623,861 40,530 -		
investments Marked to market loss on derivative trade		4,147,522 58,581,015		4,971,720 115,432,000		.,,		583,461 -		
		78,427,642	18,702,487	146,879,618	13,843,515	75,379,659	33,481,211	4,920,336		
Net income as per Revenue Account		(15,715,565)	(8,222,628)	(46,766,197)	·					
Retained surplus brought forward Less :Transfer to unrealised appreciation reserve - Balance unrealised appreciation reserve, end		(8,399,178)	176,550	(3,056,882)	2,005,824	(29,976,844)	1,306,025	413,385		
of year/period - Balance unrealised appreciation reserve, beginning of year/period		176,550		2,005,824		1,306,025		-		
Net change in unrealised appreciation in value of investments transferred (to)/from unrealised appreciation reserve		176,550	(176,550)	2,005,824	(2,005,824)	1,306,025	(1,306,025)	(413,385)		
Income available for appropriation		(23,938,193)	(8,399,178)	(47,817,255)	(3,056,882)	(31,747,297)	(29,976,844)	3,832,039		
Appropriation Income distributed during the year / period (refer note 3 of schedule 8) Tax on income distributed during the year / period		-	-	-	-	-	-	-		
Retained Surplus / (Deficit) carried forward to Balance sheet Notes to Accounts	8	(23,938,193)	(8,399,178)	(47,817,255)	(3,056,882)	(31,747,297)	(29,976,844)	3,832,039		

The schedules referred to the above and the notes to accounts form an integral part of the accounts. As per our attached report of even date


For S.R. BATLIBOI & CO. LLP For and on behalf of Board of DSP Black-For and on behalf of Board of DSP BlackRock Investment Managers Chartered Accountants **Rock Trustee Company Private Limited Private Limited** ICAI Firm Registration No.: 301003E/E300005 Sd/-Sd/-Sd/-Sd/-Sd/-Sd/-Sd/-Shitin D. Desai S. S. Thakur Hemendra Kothari **Uday Khanna** Vinit Sambre* per Shrawan Jalan Laukik Bagwe Chairman Director Chairman Director Fund Manager Fund Manager Membership No.: 102102 Sd/-Naganath Sundaresan Harish Zaveri **Dhawal Dalal** President & Chief Fund Manager Fund Manager Investment Officer Mumbai, 13th July, 2016 Mumbai, 13th July, 2016 Mumbai, 12th July, 2016 *Signed on 08th July, 2016



Schedules	DSP	BlackRock Dual Advanta (DSPBRDAF -		36M	
l ped	As at 0	6.04.15	As at 3	31.03.15	
35	Units	₹	Units	₹	
1 UNIT CAPITAL					
Initial capital issued and subscribed:	74 701 211 224	747.012.112	74704 244 224	747.042.442	
Units of ₹ 10 each fully paid up Outstanding:	74,791,311.334	747,913,113	74,791,311.334	747,913,113	
Opening balance	74,791,311.334	747,913,113	74,791,311.334	747,913,113	
New fund / plan offer	- 14,751,511.554	747,515,115		-	
	74,791,311.334	747,913,113	74,791,311.334	747,913,113	
Redemptions during the year / period	-	-	-	-	
Unit Capital at the end of the period	74,791,311.334	747,913,113	74,791,311.334	747,913,113	
Regular: Growth plan	52,183,170.785		52,183,170.785	521,831,708	
Regular: Dividend plan	22,608,140.549	226,081,405	22,608,140.549	226,081,405	
Direct: Growth plan Direct: Dividend plan	-	-	-	-	
Unit capital at the end of the period	74,791,311.334	747,913,113	74,791,311.334	747,913,113	
onic capital at the cha of the period	74,751,511.554	As at 06.04.15	74,751,511.554	As at 31.03.15	
2 RESERVES & SURPLUS / (NET DEFICIT)		₹		₹	
Retained Surplus					
Opening balance		358,166,050		89,144,775	
Less: (Surplus)/Deficit transferred to Revenue Account		(358,166,050)		(89,144,775)	
Add: Surplus/(Deficit) transferred from Revenue Account		357,373,207		358,166,050	
Less: Premium on redemption (Refer Note 15 to Schedule 8)		-		-	
Closing balance		357,373,207		358,166,050	
Unrealised Appreciation on Investments Opening balance		300		00 200 427	
Net change in unrealised appreciation in value of		300		99,389,437	
investments transferred (to)/from revenue account		(300)		(99,389,137)	
Closing balance		-		300	
		357,373,207		358,166,350	
		As at 06.04.15		As at 31.03.15	
3 CURRENT LIABILITIES & PROVISIONS		₹		₹	
Sundry creditors		876,782		663,494	
Distributed income payable Contracts for purchase of investments		1,629,323		-	
Provision for marked-to-market on equity derivatives					
Other liabilities		632,030		2,915	
o trici nasmites		3,138,135		666,409	
	As at 0	6.04.15	As at 3	1.03.15	
4 INVESTMENTS		₹	;	₹	
(Refer Note 12 to Schedule 8)	Cost	Market/Fair value	Cost	Market/Fair value	
Equity Shares					
Listed or awaiting listing	-	-	-	-	
Bonds & Debentures Listed or awaiting listing			50,000,000	50,000,300	
Private placement / unlisted			50,000,000	30,000,300	
Certificate of Deposits (CD)	_	_	998,840,934	998,840,900	
	-	-	1,048,840,934		
		As at 06.04.15		As at 31.03.15	
5 DEPOSITS		₹		₹	
Margin money with The Clearing Corporation of India Ltd. (CCIL)		-		-	
Initial margin money for equity derivatives		-		-	
		A+ 0C 04 45		A + 34 03 45	
6 OTHER CURRENT ASSETS		As at 06.04.15 ₹		As at 31.03.15 ₹	
Balances with banks in current account		424,445		179,875	
Contracts for sale of investments		424,443		1/3,0/3	
Collateralised lending (reverse repurchase transactions) (Reverse		4 407 044 050		44 430 503	
Repo) / Collateralised Borrowing and Lending Obligations (CBLO)		1,107,814,858		41,438,693	
Marked-to-market receivable for equity derivatives on Options		-		-	
Equity stock option premium		-		-	
Outstanding and accrued income		185,152		16,286,104	
Other receivable		-		-	
	1	1,108,424,455		57,904,672	




Schedules		DSP	BlackRock Dual Advant (DSPBRDAF		36M
hed		As at 1	9.05.15	As at 3	1.03.15
Š		Units	₹	Units	₹
1	UNIT CAPITAL Initial capital issued and subscribed:				
	Units of ₹ 10 each fully paid up Outstanding:	54,898,304.759	548,983,048	54,898,304.759	548,983,048
	Opening balance New fund / plan offer	54,898,304.759	548,983,048	54,898,304.759	548,983,048
	Redemptions during the year / period	54,898,304.759	548,983,048 -	54,898,304.759 -	548,983,048
	Unit Capital at the end of the period	54,898,304.759	548,983,048	54,898,304.759	548,983,048
l	Regular: Growth plan	43,142,899.665	431,428,997	43,142,899.665	431,428,997
	Regular: Dividend plan Direct: Growth plan	11,755,405.094	117,554,051	11,755,405.094	117,554,051
	Direct: Dividend plan Unit capital at the end of the period	54,898,304.759	548,983,048	54,898,304.759	548,983,048
	·		As at 19.05.15		As at 31.03.15
2	RESERVES & SURPLUS / (NET DEFICIT)		₹		₹
	Retained Surplus Opening balance		147 202 172		05 704 600
	Less: (Surplus)/Deficit transferred to Revenue Account		147,283,173 (147,283,173)		85,704,680 (85,704,680)
	Add: Surplus/(Deficit) transferred from Revenue Account Less: Premium on redemption (Refer Note 15 to Schedule 8)		191,566,916		147,283,173
	Closing balance		191,566,916		147,283,173
	Unrealised Appreciation on Investments Opening balance Net change in unrealised appreciation in value of		43,015,583		11,359,331
	investments transferred (to)/from revenue account		(43,015,583)		31,656,252
	Closing balance		191,566,916		43,015,583 190,298,756
			As at 19.05.15		As at 31.03.15
3	CURRENT LIABILITIES & PROVISIONS		₹		₹
	Sundry creditors		1,274,111		1,492,520
	Distributed income payable Contracts for purchase of investments		847,305		1,468,657
	Provision for marked-to-market on equity derivatives Other liabilities		- 399,655		- 89,054
	Other habilities		2,521,071		3,050,231
		As at 1		As at 3°	
4	INVESTMENTS		₹	₹	Ţ.
	(Refer Note 12 to Schedule 8) Equity Shares	Cost	Market/Fair value	Cost	Market/Fair value
	Listed or awaiting listing Bonds & Debentures	-	-	131,945,508	174,961,090
	Listed or awaiting listing Private placement / unlisted	-	-	285,365,920	284,932,225
	Certificate of Deposits (CD)	-	-	233,234,738	233,207,725
		-	+ 4C 05 45	650,546,166	693,101,040
5	DEPOSITS		As at 19.05.15 ₹		As at 31.03.15 ₹
3	Margin money with The Clearing Corporation of India Ltd. (CCIL) Initial margin money for equity derivatives		-		-
			-		-
6	OTHER CURRENT ASSETS		As at 19.05.15 ₹		As at 31.03.15 ₹
J	Balances with banks in current account		348.931		1,050,821
	Contracts for sale of investments		162,013,464		1,137,133
	Collateralised lending (reverse repurchase transactions) (Reverse		580,577,840		22,666,466
	Repo) / Collateralised Borrowing and Lending Obligations (CBLO) Marked-to-market receivable for equity derivatives on Options		500,577,640		22,000,400
	Equity stock option premium Outstanding and accrued income		130,800		24,376,575
	Other receivable		743,071,035		49,230,995
	I.	L	, 45,071,033		+3,230,333



Schedules	DSP	BlackRock Dual Advan (DSPBRDAF		36M
) ped	As at 2	9.06.15	As at 3	1.03.15
 	Units	₹	Units	₹
1 UNIT CAPITAL Initial capital issued and subscribed:	06 246 005 600	062.460.057	06 246 005 600	062.460.057
Units of ₹ 10 each fully paid up Outstanding:	86,216,885.688	862,168,857	86,216,885.688	862,168,857
Opening balance New fund / plan offer	86,216,885.688	862,168,857 -	86,216,885.688 -	862,168,857 -
Dadamations during the year / period	86,216,885.688	862,168,857	86,216,885.688	862,168,857
Redemptions during the year / period Unit Capital at the end of the period	86,216,885.688	862,168,857	86,216,885.688	862,168,857
Regular: Growth plan	61,447,622.622	614,476,226	61,447,622.622	614,476,226
Regular: Dividend plan Direct: Growth plan	24,769,263.066	247,692,631	24,769,263.066	247,692,631
Direct: Dividend plan Unit capital at the end of the period	86,216,885.688	862,168,857	86,216,885.688	862,168,857
one depress at the site of the parious	00/210/0001000	As at 29.06.15	00/210/0001000	As at 31.03.15
2 RESERVES & SURPLUS / (NET DEFICIT)		₹		₹
Retained Surplus		427.242.544		70.040.270
Opening balance Less: (Surplus)/Deficit transferred to Revenue Account		127,242,544 (127,242,544)		79,810,279 (79,810,279)
Add: Surplus/(Deficit) transferred to Revenue Account Less: Premium on redemption (Refer Note 15 to Schedule 8)		459,369,687		127,242,544
Closing balance		459,369,687		127,242,544
Unrealised Appreciation on Investments Opening balance		355,582,829		157,989,824
Net change in unrealised appreciation in value of investments transferred (to)/from revenue account		(355,582,829)		197,593,005
Closing balance		- 459,369,687		355,582,829 482,825,373
		As at 29.06.15		As at 31.03.15
3 CURRENT LIABILITIES & PROVISIONS		₹		₹
Sundry creditors Distributed income payable Contracts for purchase of investments		3,193,633 1,780,574		2,780,501
Provision for marked-to-market on equity derivatives		- 044 600		166 570
Other liabilities		841,690 5,815,897		166,570 2,947,071
	As at 2		As at 3	
4 INVESTMENTS (Refer Note 12 to Schedule 8)	Cost	Market/Fair value	Cost	Market/Fair value
Equity Shares Listed or awaiting listing Bonds & Debentures	-	-	-	-
Listed or awaiting listing Private placement / unlisted	-	-	708,820,000 -	705,846,035
Certificate of Deposits (CD)	-	-	44,611,151	44,622,930
	-	Ac at 20.06.45	753,431,151	750,468,965
5 DEPOSITS		As at 29.06.15 ₹		As at 31.03.15 ₹
Margin money with The Clearing Corporation of India Ltd. (CCIL) Initial margin money for equity derivatives		-		-
		- As at 29.06.15		- As at 31.03.15
6 OTHER CURRENT ASSETS		₹		₹
Balances with banks in current account Contracts for sale of investments		454,441 -		570,303 -
Collateralised lending (reverse repurchase transactions) (Reverse Repo) / Collateralised Borrowing and Lending Obligations (CBLO)		1,326,637,556		14,977,841
Marked-to-market receivable for equity derivatives on Options		-		355,571,050
Equity stock option premium Outstanding and accrued income Other receivable		262,444		171,992,750 54,360,392
Other receivable		1,327,354,441		597,472,336




DSP BlackRock Dual Advantage Fund - Series 5 - 36M	dules		DSP	BlackRock Dual Advant (DSPBRDAF -		36M
Note CAPTIAL White Captial	þec		As at 2	2.07.15	As at 3	1.03.15
Initial capital issued and subscribed: 103,624,158,582	Sc		Units	₹	Units	₹
Obstandings	1	Initial capital issued and subscribed:	103,624,158.582	1,036,241,586	103,624,158.582	1,036,241,586
Redemptions during the year / period 103,624,158,582 1,036,241,586 103,624,158,582 1,036,241,586 103,624,158,582 1,036,241,586 103,624,158,582 1,036,241,586 103,624,158,582 1,036,241,586 103,624,158,582 1,036,241,586 103,624,158,582 1,036,241,586 103,624,158,582 1,036,241,586 103,624,158,582 1,036,241,586 103,624,158,582 1,036,241,586 103,624,158,582 1,036,241,586 103,624,158,582 1,036,241,586 103,624,158,582 1,036,241,586 103,624,158,582 1,036,241,586 103,624,158,582 1,036,241,586 103,624,158,582 1,036,241,586 103,624,158,582 1,036,241,586 103,624,158,582 1,036,241,586 103,624,158,582 1,036,241,586 103,624,158,582 1,036,241,586 103,624,158,582 1,036,241,586 103,624,158,582 1,036,241,586 103,624,158,582 1,036,241,586 103,624,158,582 1,036,241,586 103,624,158,582 1,036,241,586 103,624,158,582 1,036,241,586 103,624,158,582 1,036,241,586 103,624,158,582 1,036,241,586 103,624,158,582 1,036,241,586 103,624,158,582 1,036,241,586 103,624,158,582 1,036,241,586 103,624,158,582 1,036,241,586 103,624,158,582 1,036,241,586 103,624,158,582 1,036,241,586 103,624,158,582 1,036,241,586 103,624,158,582 1,036,241,586 103,624,158,582 1,036,241,586 103,624,158,582 1,036,241,586 103,624,158,582 1,036,241,586 103,624,158,582 1,036,241,586 103,624,158,582 1,036,241,586 103,624,158,582 1,036,241,586 103,624,158,582 1,036,241,586 103,624,158,582 1,036,241,586 103,624,158,582 1,036,241,586 103,624,158,582 1,036,241,586 103,624,158,582 1,036,241,586 103,624,158,582 1,036,241,586 103,624,158,582 1,036,241,586 103,624,158,582 1,036,241,586 103,624,158,582 1,036,241,586 103,624,158,582 1,036,241,586 103,624,158,582 1,036,241,586 103,624,158,582 1,036,241,586 103,624,158,582 1,036,241,586 103,624,158,582 1,036,241,586 103,624,158,582 1,036,241,586 103,624,158,582 1,036,241,586 103,624,158,582 1,036,241,586		Opening balance	103,624,158.582	1,036,241,586	103,624,158.582	1,036,241,586
Unit Capital at the end of the period Regular. Coverby plan 103,624,158.582 1,036,241,586 20,114,166.806 20,114,166.806 20,114,166.806 20,114,166.806 20,114,166.806 20,114,166.806 20,114,166.806 20,114,166.806 20,114,166.806 20,114,166.806 20,114,166.806 20,114,166.806 20,114,166.806 20,114,166.806 20,114,166.806 20,114,166.806 20,114,166.806 20,114,166.806 20,114,166.806 20,114,166.806 20,114,166.806 20,114,166.806 20,114,166.806 20,114,166.806 20,114,166.806 20,114,166.806 20,114,166.806 20,114,166.806 20,114,166.806 20,114,166.806 20,114,166.806 20,114,166.806 20,114,166.806 20,114,166.806 20,114,166.806 20,114,166.806 20,114,166.806 20,114,166.806 20,114,166.806 20,114,166.806 20,114,166.806 20,114,166.806 20,114,166.806 20,114,166.806 20,114,166.806 20,114,166.806 20,114,166.806 20,114,166.806 20,114,166.806 20,114,166.806 20,114,166.806 20,114,166.806 20,114,166.806 20,114,166.806 20,114,166.806 20,114,166.806 20,114,166.806 20,114,166.806 20,114,166.806 20,114,166.806 20,114,166.806 20,114,166.806 20,114,166.806 20,114,166.806 20,114,166.806 20,114,166.806 20,114,166.806 20,114,166.806 20,114,166.806 20,114,166.806 20,114,166.806 20,114,166.806 20,114,166.806 20,114,166.806 20,114,166.806 20,114,166.806 20,114,166.806 20,114,166.806 20,114,166.806 20,114,166.806 20,114,166.806 20,114,166.806 20,114,166.806 20,114,166.806 20,114,166.806 20,114,166.806 20,114,166.806 20,114,166.806 20,114,166.806 20,114,166.806 20,114,166.806 20,114,166.806 20,114,166.806 20,114,166.806 20,114,166.806 20,114,166.806 20,114,166.806 20,114,166.806 20,114,166.806 20,114,166.806 20,114,166.806 20,114,166.806 20,114,166.806 20,114,166.806 20,114,166.806 20,114,166.806 20,114,166.806 20,114,166.806 20,114,166.806 20,114,166.806 20,114,166.806 20,114,166.806 20,114,166.806 20,114,166.806 20,114,166			103,624,158.582	1,036,241,586	103,624,158.582	1,036,241,586
Regular. Dividend plan Direct. Direct. Dividend plan Direct. Dividend plan Direct. Direct. Direct. Direct. Dividend plan Direct. Dir			103,624,158.582	1,036,241,586	103,624,158.582	1,036,241,586
Net capital at the end of the period 103,624,1586 1.035,241,586 1.035,241,586 1.035,241,586 1.035,241,586 1.035,241,586 1.035,241,586 1.035,241,586 1.035,241,586 1.035,241,586 1.035,241,586 1.035,241,586 1.035,241,586 1.035,241,586 1.035,241,586 1.035,241,586 1.035,241,586 1.035,241,586 1.035,241,586 1.035,241,586 1.035,241,586 1.035,241,586 1.035,241,586 1.035,241,586 1.035,241,586 1.035,241,586 1.035,241,586 1.035,241,586 1.035,241,586 1.035,241,586 1.035,241,586 1.035,241,586 1.035,241,586 1.035,241,586 1.035,241,586 1.035,241,586 1.035,241,586 1.035,241,586 1.035,241,586 1.035,241,586 1.035,241,586 1.035,241,586 1.035,241,586 1.035,241,586 1.035,241,586 1.035,241,586 1.035,241,586 1.035,241,586 1.035,241,586 1.035,241,586 1.035,241,586 1.035,241,586 1.035,241,586 1.035,241,586 1.035,241,586 1.035,241,586 1.035,241,586 1.035,241,586 1.035,241,586 1.035,241,586 1.035,241,586 1.035,241,586 1.035,241,586 1.035,241,586 1.035,241,586 1.035,241,586 1.035,241,586 1.035,241,586 1.035,241,586 1.035,241,586 1.035,241,586 1.035,241,586 1.035,241,586 1.035,241,586 1.035,241,586 1.035,241,586 1.035,241,586 1.035,241,586 1.035,241,586 1.035,241,586 1.035,241,586 1.035,241,586 1.035,241,586 1.035,241,586 1.035,241,586 1.035,241,586 1.035,241,586 1.035,241,586 1.035,241,586 1.035,241,586 1.035,241,586 1.035,241,586 1.035,241,586 1.035,241,586 1.035,241,586 1.035,241,586 1.035,241,586 1.035,241,586 1.035,241,586 1.035,241,586 1.035,241,586 1.035,241,586 1.035,241,586 1.035,241,586 1.035,241,586 1.035,241,586 1.035,241,586 1.035,241,586 1.035,241,586 1.035,241,586 1.035,241,586 1.035,241,586 1.035,241,586 1.035,241,586 1.035,241,586 1.035,241,586 1.035,241,586 1.035,241,586 1.035,241,586 1.035,241,586 1.035,241,586 1.035,241,586 1.035,241,586 1.035,241,586 1.035,241,586 1.035,		Regular: Dividend plan Direct: Growth plan				
Retained Surplus / (NET DEFICIT)		· ·	103,624,158.582	1,036,241,586	103,624,158.582	1,036,241,586
Retained Surplus 93,789,488 93,789,488 93,789,488 93,789,488 93,789,488 93,789,488 93,789,488 93,789,488 93,789,488 93,789,488 93,789,488 93,789,488 93,789,488 93,789,488 93,789,488 93,789,488 93,789,488 93,789,488 93,789,488 93,789,488 93,789,488 93,789,488 93,789,488 93,789,488 93,789,488 93,789,488 93,789,488 93,789,488 93,789,488 93,789,488 93,789,488 93,789,488 93,789,488 93,789,488 93,789,488 93,789,488 93,789,488 93,789,488 93,789,488 93,789,488 93,789,488 93,789,488 93,789,488 93,789,488 93,789,488 93,789,488 93,789,488 93,789,488 93,789,488 93,789,488 93,789,488 93,789,488 93,789,488 93,789,488 93,789,488 93,789,488 93,789,488 93,789,488 93,789,488 93,789,488 93,789,488 93,789,488 93,789,488 93,789,488 93,789,488 93,789,488 93,789,488 93,789,488 93,789,488 93,789,488 93,789,488 93,789,488 93,789,488 93,789,488 93,789,488 93,789,488 93,789,488 93,789,488 93,789,488 93,789,488 93,789,488 93,789,488 93,789,488 93,789,488 93,789,488 93,789,488 93,789,488 93,789,488 93,789,488 93,789,488 93,789,488 93,789,488 93,789,488 93,789,488 93,789,488 93,789,488 93,789,488 93,789,488 93,789,488 93,789,488 93,789,488 93,789,488 93,789,488 93,789,488 93,789,488 93,789,488 93,789,488 93,789,488 93,789,488 93,789,488 93,789,488 93,789,488 93,789,488 93,789,488 93,789,488 93,789,488 93,789,488 93,789,488 93,789,488 93,789,488 93,789,488 93,789,488 93,789,488 93,789,488 93,789,488 93,789,488 93,789,488 93,789,488 93,789,488 93,789,488 93,789,488 93,789,488 93,789,488 93,789,488 93,789,488 93,789,488 93,789,488 93,789,488 93,789,488 93,789,488 93,789,488 93,789,488 93,789,488 93,789,488 93,789,488 93,789,488 93,789,488 93,789,488 93,789,488 93,789,488 93,789,488 93,789,488 93,789,488 93,789,488 93,789,488 93,789,488						
Opening balance 151,918,149 93,789,488 Add: Surplus/Deficit transferred from Revenue Account (151,918,149) (33,789,488 151,918,149 153,8108,785 151,918,149 153,8108,785 151,918,149 153,8108,785 151,918,149 153,8108,785 151,918,149 153,8108,785 151,918,149 153,8108,785 151,918,149 153,8108,785 151,918,149 153,8108,785 151,918,149 144,583,186 164,533,186 164,533,186 164,533,186 164,533,186 164,533,186 164,533,186 164,533,186 164,533,186 164,533,186 164,533,186 164,533,186 164,533,186 164,533,186 164,533,186 164,533,186 164,533,186 164,533,186 164,533,186 164,533,186 164,533,186 164,533,186 164,533,186 164,533,186 164,533,186 164,533,186 164,533,186 164,533,186 164,533,186 164,533,186 164,533,186 164,533,186 164,533,186 164,533,186 164,533,186 164,533,186 164,533,186 164,533,186 164,533,186 164,533,186 164,533,186 164,534,186 164,534,186 164,534,186 164,534,186 164,534,186 164,534,186 164,534,186 164,534,186 164,534,186 164,534,186 164,534,186 164,534,186 164,534,186 164,534,186 164,534,186 164,534,186 164,534,186 164,534,186 164,534,186 164,534,186 164,534,186 164,534,186 164,534,186 164,534,186 164,534,186 164,534,186 164,534,186 164,534,186 164,534,186 164,534,186 164,534,186 164,534,186 164,534,186 164,534,186 164,534,186 164,534,186 164,534,186 164,534,186 164,534,186 164,534,186 164,534,186 164,534,186 164,534,186 164,534,186 164,534,186 164,534,186 164,534,186 164,534,186 164,534,186 164,534,186 164,534,186 164,534,186 164,534,186 164,534,186 164,534,186 164,534,186 164,534,186 164,534,186 164,534,186 164,534,186 164,534,186 164,534,186 164,534,186 164,534,186 164,534,186 164,534,186 164,534,186 164,534,186 164,534,186 164,534,186 164,534,186 164,534,186 164,534,186 164,534,186 164,534,186 164,534,186 164,534,186 164,534,186 1	2			₹		₹
Closing balance		Opening balance Less: (Surplus)/Deficit transferred to Revenue Account Add: Surplus/(Deficit) transferred from Revenue Account		(151,918,149)		(93,789,488)
Opening balance		Closing balance		538,108,785		151,918,149
Investments transferred (to)/from revenue account (408,139,294) 223,535, lus 408,139,294 538,108,785 560,057,443 538,108,785 560,057,443 538,108,785 560,057,443 538,108,785 560,057,443 588,108,785 560,057,443 588,108,785 560,057,443 588,108,785 560,057,443 588,108,785 560,057,443 588,108,785 560,057,443 588,108,785 560,057,443 588,108,785 588,108,785 588,108,785 588,108,785 588,108,785 588,108,785 588,108,785 588,108,785 588,108,785 588,108,785 588,108,785 588,108,785 588,108,785 588,108,785 588,108,785 588,108,785 588,108,785 588,108,785 588,108,785 588,108,785 588,108,785 588,108,785 588,108,785 588,108,785 588,108,785 588,108,785 588,108,785 588,108,785 588,108,785 588,108,785 588,108,785 588,108,785 588,108,785 588,108,785 588,108,785 588,108,785 588,108,785 588,108,785 588,108,785 588,108,785 588,108,785 588,108,785 588,108,785 588,108,785 588,108,785 588,108,785 588,108,785 588,108,785 588,108,785 588,108,785 588,108,785 588,108,785 588,108,785 588,108,785 588,108,785 588,108,785 588,108,785 588,108,785 588,108,785 588,108,108,108 588,108,108,108 588,108,108,108 588,108,108,108 588,108,108,108 588,108,108,108 588,108,108,108 588,108,108,108 588,108,108,108 588,108,108,108 588,108,108,108 588,108,108,108 588,108,108,108 588,108,108,108 588,108,108,108 588,108,108,108 588,108,108,108 588,108,108,108 588,108,108,108 588,108,108,108 588,108,108,108 588,108,108,108 588,108,108,108 588,108,108,108 588,108,108,108 588,108,108,108 588,108,108,108 588,108,108,108 588,108,108,108 588,108,108,108 588,108,108,108 588,108,108,108 588,108,108,108 588,108,108,108 588,108,108,108 588,108,108,108 588,108,108 588,108,108,108 588,108,108,108 588,108,108,108 588,108,108,108 588,108,108,108 588,108,108,108 588,108,108,108 588,108,108,108 588,108,108,108 588,108,108,108		Opening balance				
Same				(408,139,294)		263,556,108
As at 22.07.15		Closing balance		-		
CURRENT LIABILITIES & PROVISIONS						
Sundry creditors Distributed income payable Contracts for purchase of investments Provision for marked-to-market on equity derivatives Other liabilities Oth	3	CURRENT LIABILITIES & PROVISIONS				
A 152,497 As at 21.07.15 As at 31.03.15		Sundry creditors Distributed income payable Contracts for purchase of investments		1,999,061		3,266,634 - - -
As at 22.07.15 As at 31.03.15		Other liabilities				
Time						
(Refer Note 12 to Schedule 8) Equity Shares Listed or awaiting listing Bonds & Debentures Listed or awaiting listing Private placement / unlisted Certificate of Deposits (CD) DEPOSITS Margin money with The Clearing Corporation of India Ltd. (CCIL) Initial margin money for equity derivatives As at 22.07.15 OTHER CURRENT ASSETS Balances with banks in current account Contracts for sale of investments Collateralised lending (reverse repurchase transactions) (Reverse Repo) / Collateralised lending (reverse repurchase transactions) (Reverse Repo) / Collateralised Borrowing and Lending Obligations (CBLO) Marked-to-market receivable for equity derivatives on Options Equity stock option premium Outstanding and accrued income Other receivable Other receivable	1	INIVESTMENTS	As at 2	2.07.15	As at 3	1.03.15
Equity Shares Listed or awaiting listing - - - - - - - -	-		Cost	Market/Fair value	Cost	Market/Fair value
Private placement / unlisted Certificate of Deposits (CD) 213,893,016 214,084,110 - 0 - 910,626,326 907,750,930 As at 22.07.15 As at 31.03.15 DEPOSITS Margin money with The Clearing Corporation of India Ltd. (CCIL) Initial margin money for equity derivatives		Equity Shares Listed or awaiting listing Bonds & Debentures	-	-	-	-
As at 22.07.15			-	-	696,733,310 -	693,666,820 -
DEPOSITS Margin money with The Clearing Corporation of India Ltd. (CCIL) Initial margin money for equity derivatives As at 22.07.15 As at 31.03.15 OTHER CURRENT ASSETS Balances with banks in current account Contracts for sale of investments Collateralised lending (reverse repurchase transactions) (Reverse Repo) / Collateralised Borrowing and Lending Obligations (CBLO) Marked-to-market receivable for equity derivatives on Options Equity stock option premium Outstanding and accrued income Other receivable As at 22.07.15 As at 31.03.15 7 7 7 8 As at 31.03.15 As at 31.03.15 1,577,689,649 1,577,689,649 22,966,023 407,948,200 205,842,650 0ther receivable		Certificate of Deposits (CD)	-	-		, ,
Temperature			-	As at 22.07.15	910,020,320	
The Current Assets The Cu	5	Margin money with The Clearing Corporation of India Ltd. (CCIL)				
Balances with banks in current account Contracts for sale of investments Collateralised lending (reverse repurchase transactions) (Reverse Repo) / Collateralised Borrowing and Lending Obligations (CBLO) Marked-to-market receivable for equity derivatives on Options Equity stock option premium Other receivable 502,868 1,577,689,649 22,966,023 407,948,200 - 407,948,200 - 205,842,650 0 310,351 54,638,060				- As at 22.07.15		- As at 31.03.15
Contracts for sale of investments Collateralised lending (reverse repurchase transactions) (Reverse Repo) / Collateralised Borrowing and Lending Obligations (CBLO) Marked-to-market receivable for equity derivatives on Options Equity stock option premium Outstanding and accrued income Other receivable - 1,577,689,649 22,966,023 407,948,200 - 205,842,650 0 310,351 54,638,060	6					₹ 617.667
Marked-to-market receivable for equity derivatives on Options Equity stock option premium Other receivable - 407,948,200 - 407,948,200 - 205,842,650 - 310,351 - 54,638,060		Contracts for sale of investments Collateralised lending (reverse repurchase transactions) (Reverse		-		-
Outstanding and accrued income 310,351 54,638,060 Other receivable		Marked-to-market receivable for equity derivatives on Options		-		407,948,200
		Outstanding and accrued income		310,351		
1,5/0,502,000 092.012.000		Other receivable		1,578,502,868		692,012,600



Schedules		DSP BlackRock Dua	l Advantage Fund - Ser (DSPBRDAF -		ty Date 4-Apr-2016)
þe		As at 3	1.03.16	As at 3	1.03.15
S		Units	₹	Units	₹
1	UNIT CAPITAL Initial capital issued and subscribed: Units of ₹ 10 each fully paid up	105,310,795.488	1,053,107,956	105,310,795.488	1,053,107,956
	Outstanding: Opening balance New fund / plan offer	105,310,795.488	1,053,107,956	105,310,795.488	1,053,107,956
	Redemptions during the year / period	105,310,795.488 46,220,244.569	1,053,107,956 462,202,446	105,310,795.488 -	1,053,107,956 -
	Unit Capital at the end of the period Regular: Growth plan Regular: Dividend plan	59,090,550.919 48,047,014.387 10,918,953.864	590,905,510 480,470,144 109,189,539	105,310,795.488 85,296,957.376 18,973,619.861	1,053,107,956 852,969,574 189,736,199
	Direct: Growth plan Direct: Dividend plan	124,582.668	1,245,827	988,518.251 51,700.000	9,885,183 517,000
	Unit capital at the end of the period	59,090,550.919	590,905,510	105,310,795.488	
2	RESERVES & SURPLUS / (NET DEFICIT)		As at 31.03.16 ₹		As at 31.03.15 ₹
	Retained Surplus Opening balance Less: (Surplus)/Deficit transferred to Revenue Account Add: Surplus/(Deficit) transferred from Revenue Account Less: Premium on redemption (Refer Note 15 to Schedule 8)		142,127,261 (142,127,261) 289,722,633 (129,768,543)		68,439,579 (68,439,579) 142,127,261
	Closing balance Unrealised Appreciation on Investments		159,954,090		142,127,261
	Opening balance Net change in unrealised appreciation in value of		262,386,868		64,732,621
	investments transferred (to)/from revenue account		(262,386,868)		197,654,247
	Closing balance		450.054.000		262,386,868
			159,954,090 As at 31.03.16		404,514,129 As at 31.03.15
3	CURRENT LIABILITIES & PROVISIONS		₹		₹
	Sundry creditors Distributed income payable Contracts for purchase of investments Provision for marked-to-market on equity derivatives Other liabilities		963,837 - - - - 34,386		2,385,692 - - - 125,654
			998,223		2,511,346
		As at 3	1.03.16	As at 3	1.03.15
4	INVESTMENTS		₹		₹
	(Refer Note 12 to Schedule 8) Equity Shares Listed or awaiting listing Bonds & Debentures	Cost	Market/Fair value	Cost -	Market/Fair value
	Listed or awaiting listing Private placement / unlisted		-	781,869,795 -	782,595,410 -
	Certificate of Deposits (CD)	329,753,777 329,753,777	329,683,940 329,683,940 As at 31.03.16	176,887,392 958,757,187	177,071,055 959,666,465 As at 31.03.15
5	DEPOSITS		As at 31.03.10		₹
	Margin money with The Clearing Corporation of India Ltd. (CCIL) Initial margin money for equity derivatives		- 12,883,214		
			12,883,214 As at 31.03.16		Ac at 24 02 45
6	OTHER CURRENT ASSETS		As at 31.03.16		As at 31.03.15 ₹
	Balances with banks in current account Contracts for sale of investments		855,814 -		429,464
	Collateralised lending (reverse repurchase transactions) (Reverse Repo) / Collateralised Borrowing and Lending Obligations (CBLO) Marked-to-market receivable for equity derivatives on Options		408,346,473		18,572,523
	Equity stock option premium Outstanding and accrued income		- - 88,382		261,477,590 199,939,905 20,047,484
	Other receivable		-		
			409,290,669		500,466,966




Schedules		DSP BlackRock Dual	l Advantage Fund - Se (DSPBRDAF		ty Date 4-Apr-2016)
hed		As at 3	1.03.16	As at 3	1.03.15
S		Units	₹	Units	₹
1	UNIT CAPITAL Initial capital issued and subscribed:				
	Units of ₹ 10 each fully paid up	65,545,448.747	655,454,488	65,545,448.747	655,454,488
	Outstanding: Opening balance New fund / plan offer	65,545,448.747	655,454,488 -	65,545,448.747	655,454,488
	Redemptions during the year / period	65,545,448.747 24,760,580.877	655,454,488 247,605,809	65,545,448.747 -	655,454,488
	Unit Capital at the end of the period	40,784,867.870	407,848,679	65,545,448.747	655,454,488
	Regular: Growth plan	33,790,462.318	337,904,623	53,826,007.666	538,260,077
	Regular: Dividend plan	6,907,815.552	69,078,156	11,607,062.406	116,070,624
	Direct: Growth plan	86,590.000	865,900	108,378.675	1,083,787
	Direct: Dividend plan	-	-	4,000.000	40,000
	Unit capital at the end of the period	40,784,867.870	407,848,679	65,545,448.747	
,	DECEDATE O CUIDDILIE / (NET DEFICIT)		As at 31.03.16		As at 31.03.15
2	RESERVES & SURPLUS / (NET DEFICIT) Retained Surplus		₹		₹
	Opening balance		82,289,267		39,429,727
	Less: (Surplus)/Deficit transferred to Revenue Account		(82,289,267)		(39,429,727)
	Add: Surplus/(Deficit) transferred from Revenue Account		195,026,658		82,289,267
	Less: Premium on redemption (Refer Note 15 to Schedule 8)		(75,294,839)		-
	Closing balance		119,731,819		82,289,267
	Unrealised Appreciation on Investments Opening balance		182,806,003		43,941,367
	Net change in unrealised appreciation in value of linvestments transferred (to)/from revenue account		(182,806,003)		138,864,636
	Closing balance				182,806,003
	closing balance		119,731,819		265,095,270
			As at 31.03.16		As at 31.03.15
3	CURRENT LIABILITIES & PROVISIONS		₹		₹
	Sundry creditors Distributed income payable Contracts for purchase of investments Provision for marked-to-market on equity derivatives		879,395 - -		1,701,401 - -
	Other liabilities		34,144		100,658
	other habilities		913,539		1,802,059
		As at 3		As at 3	1.03.15
4	INVESTMENTS		₹		₹
	(Refer Note 12 to Schedule 8) Equity Shares Listed or awaiting listing	Cost	Market/Fair value	Cost	Market/Fair value
	Bonds & Debentures Listed or awaiting listing	-	-	525,492,775	526,958,260
	Private placement / unlisted Certificate of Deposits (CD)	249,812,698	- 249,759,000	- 51,344,390	51,403,775
	certificate of Deposits (CD)	249,812,698	249,759,000	576,837,165	
		243,012,030	As at 31.03.16	370,037,103	As at 31.03.15
5	DEPOSITS		₹		₹
	Margin money with The Clearing Corporation of India Ltd. (CCIL) Initial margin money for equity derivatives		9,151,325		-
	annual margin money for equity derivatives		9,151,325		
			As at 31.03.16		As at 31.03.15
6	OTHER CURRENT ASSETS		₹		₹
	Balances with banks in current account Contracts for sale of investments		758,226 -		442,867 -
	Collateralised lending (reverse repurchase transactions) (Reverse Repo) / Collateralised Borrowing and Lending Obligations (CBLO)		268,767,314		12,880,943
	Marked-to-market receivable for equity derivatives on Options		-		181,281,133
	Equity stock option premium		-		116,764,150
	Outstanding and accrued income Other receivable		58,172 -		32,620,689
			269,583,712		343,989,782



Schedules			DSP BlackRock RGES		
hec		As at 2	3.03.16	As at 3	1.03.15
Š		Units	₹	Units	₹
1	UNIT CAPITAL Initial capital issued and subscribed: Units of ₹ 10 each fully paid up	42,023,941.426	420,239,414	42,023,941.426	420,239,414
	Outstanding: Opening balance New fund / plan offer	42,023,941.426	420,239,414	42,023,941.426	420,239,414
	Redemptions during the year / period	42,023,941.426	420,239,414 -	42,023,941.426 -	420,239,414 -
	Unit Capital at the end of the period	42,023,941.426	420,239,414	42,023,941.426	
	Regular: Growth plan	30,160,481.023	301,604,810	30,160,481.023	301,604,810
	Regular: Dividend plan	11,748,759.649	117,487,596	11,748,759.649	
	Direct: Growth plan	88,700.754	887,008	88,700.754	,
	Direct: Dividend plan	26,000.000	260,000	26,000.000	260,000
	Unit capital at the end of the period	42,023,941.426	420,239,414 As at 23.03.16	42,023,941.426	420,239,414 As at 31.03.15
2	RESERVES & SURPLUS / (NET DEFICIT)		₹		₹
	Retained Surplus Opening balance Less: (Surplus)/Deficit transferred to Revenue Account Add: Surplus/(Deficit) transferred from Revenue Account Less: Premium on redemption (Refer Note 15 to Schedule 8)		112,752,098 (112,752,098) 135,651,089		11,029,490 (11,029,490) 112,752,098
	Closing balance Unrealised Appreciation on Investments		135,651,089		112,752,098
	Opening balance Net change in unrealised appreciation in value of		104,951,139		44,281,539
	investments transferred (to)/from revenue account		(104,951,139)		60,669,600
	Closing balance		-		104,951,139
			135,651,089		217,703,237
			As at 23.03.16		As at 31.03.15
3	CURRENT LIABILITIES & PROVISIONS		1 577 221		₹ 2.450.406
	Sundry creditors Distributed income payable		1,577,221		2,158,196
	Contracts for purchase of investments Provision for marked-to-market on equity derivatives		-		2,460,421 -
	Other liabilities		134,699		93,144
			1,711,920		4,711,761
4	INIVECTMENTS		3.03.16	As at 3	1.03.15
4	INVESTMENTS (Refer Note 12 to Schedule 8)	Cost	₹ Market/Fair value	Cost	Market/Fair value
	Equity Shares Listed or awaiting listing Bonds & Debentures Listed or awaiting listing Private placement / unlisted	-	-	521,531,489	626,482,628
	Certificate of Deposits (CD)	-	-	-	-
		-	-	521,531,489	
_	DEPOSITS		As at 23.03.16		As at 31.03.15
5	Margin money with The Clearing Corporation of India Ltd. (CCIL) Initial margin money for equity derivatives		₹ -		₹ 10,000
					10,000
			As at 23.03.16		As at 31.03.15
6	OTHER CURRENT ASSETS		₹		₹
	Balances with banks in current account Contracts for sale of investments		3,545,698 386,183,087		3,598,305 2,523,208
	Collateralised lending (reverse repurchase transactions) (Reverse Repo) / Collateralised Borrowing and Lending Obligations (CBLO) Marked-to-market receivable for equity derivatives on Options		167,339,537		9,988,506
	Equity stock option premium Outstanding and accrued income Other receivable		534,012 89		- 51,765 -
			557,602,423		16,161,784




Schedules		DSP BlackRock Dual	Advantage Fund - Ser (DSPBRDAF -	ies 14 - 33M (Maturit S14 - 33M)	y Date 3-May-2016)
þe		As at 3	1.03.16	As at 3	1.03.15
S		Units	₹	Units	₹
1	UNIT CAPITAL Initial capital issued and subscribed: Units of ₹ 10 each fully paid up	64,901,140.035	649,011,400	64,901,140.035	649,011,400
	Outstanding: Opening balance New fund / plan offer	64,901,140.035	649,011,400	64,901,140.035	649,011,400
	Redemptions during the year / period	64,901,140.035 23,266,411.432	649,011,400 232,664,114	64,901,140.035 -	649,011,400 -
	Unit Capital at the end of the period Regular: Growth plan	41,634,728.603 37,489,382.010	416,347,286 374,893,820	64,901,140.035 58,591,793.820	649,011,400 585,917,938
	Regular: Dividend plan Direct: Growth plan Direct: Dividend plan	3,768,096.593 364,250.000 13,000.000	37,680,966 3,642,500 130,000	5,903,096.215 378,250.000 28,000.000	59,030,962 3,782,500 280,000
	Unit capital at the end of the period	41,634,728.603	416,347,286 As at 31.03.16	64,901,140.035	649,011,400 As at 31.03.15
2	RESERVES & SURPLUS / (NET DEFICIT)		₹		₹
	Retained Surplus Opening balance Less: (Surplus)/Deficit transferred to Revenue Account Add: Surplus/(Deficit) transferred from Revenue Account		70,315,268 (70,315,268) 194,656,720		26,672,949 (26,672,949) 70,315,268
	Less: Premium on redemption (Refer Note 15 to Schedule 8) Closing balance		(71,280,830) 123,375,890		70,315,268
	Unrealised Appreciation on Investments Opening balance Net change in unrealised appreciation in value of		193,695,551		62,161,436
	investments transferred (to)/from revenue account Closing balance		(193,695,551)		131,534,115 193,695,551
			123,375,890 As at 31.03.16		264,010,819 As at 31.03.15
3	CURRENT LIABILITIES & PROVISIONS Sundry creditors		₹ 784,285		₹ 1,584,315
	Distributed income payable Contracts for purchase of investments				- - -
	Provision for marked-to-market on equity derivatives Other liabilities		112,211 27,397		86,657
		As at 3	923,893	As at 3	1,670,972
4	INVESTMENTS	As at 3	7.03.10		1.03.15
	(Refer Note 12 to Schedule 8)	Cost	Market/Fair value	Cost	Market/Fair value
	Equity Shares Listed or awaiting listing Bonds & Debentures	-	-	-	-
	Listed or awaiting listing Private placement / unlisted	-	-	465,182,694	462,996,791
	Certificate of Deposits (CD)	209,524,239 209,524,239	209,479,890 209,479,890	109,370,499 574,553,193	109,482,005 572,478,796
		203,324,233	As at 31.03.16	374,333,193	As at 31.03.15
5	DEPOSITS		₹		₹
	Margin money with The Clearing Corporation of India Ltd. (CCIL) Initial margin money for equity derivatives		9,778,880 9,778,880		-
			As at 31.03.16		As at 31.03.15
6	OTHER CURRENT ASSETS		₹		₹
	Balances with banks in current account Contracts for sale of investments Collectoralized leading (recovery reports transactions) (Recovery		844,818		450,390 -
	Collateralised lending (reverse repurchase transactions) (Reverse Repo) / Collateralised Borrowing and Lending Obligations (CBLO) Marked-to-market receivable for equity derivatives on Options		311,929,946		8,687,148 193,584,045
	Equity stock option premium Outstanding and accrued income Other receivable		8,546,021 67,514		109,957,358 29,535,454
			321,388,299		342,214,395



Schedules		DSP B	BlackRock Dual Advant (DSPBRDAF -		- 36M
pe		As at 3	1.03.16	As at 3	1.03.15
Sc		Units	₹	Units	₹
1 UNIT CAPITAL					
	ssued and subscribed:				
Units of ₹ 10 ea	ch fully paid up	70,472,120.060	704,721,201	70,472,120.060	704,721,201
Outstanding: Opening balanc		70,472,120.060	704,721,201	70,472,120.060	704,721,201
New fund / plan		70,472,120.000	704,721,201	70,472,120.000	704,721,201
l literriana, piai		70,472,120.060	704,721,201	70,472,120.060	704,721,201
	ring the year / period	-	-	-	-
	the end of the period	70,472,120.060	704,721,201	70,472,120.060	704,721,201
Regular: Growth		65,313,948.605	653,139,486	65,313,948.605	
Regular: Divider		4,693,596.291	46,935,963	4,693,596.291	46,935,963
Direct: Growth		452,867.009	4,528,670	452,867.009	
Direct: Dividend	pian the end of the period	11,708.155	117,082	11,708.155 70,472,120.060	
Unit capital at	the end of the period	70,472,120.060	704,721,201 As at 31.03.16	70,472,120.000	704,721,201 As at 31.03.15
2 RESERVES & SI	JRPLUS / (NET DEFICIT)		A3 at 31.03.10		₹
Retained Surp			,		,
Opening balanc			68,564,377		20,883,216
	eficit transferred to Revenue Account		(68,564,377)		(20,883,216)
Add: Surplus/(D	eficit) transferred from Revenue Account		109,873,319		68,564,377
Less: Premium c	n redemption (Refer Note 15 to Schedule 8)		-		-
Closing balanc			109,873,319		68,564,377
	preciation on Investments				
Opening balanc			180,862,873		58,677,710
Net change in u	nrealised appreciation in value of asferred (to)/from revenue account		(129,689,001)		122,185,163
Closing balance			51,173,872		180,862,873
Closing balanc	-		161,047,191		249,427,250
			As at 31.03.16		As at 31.03.15
3 CURRENT LIAB	ILITIES & PROVISIONS		₹		₹
Sundry creditors			1,231,244		1,646,032
Distributed inco			-		-
	rchase of investments		-		-
	rked-to-market on equity derivatives		-		-
Other liabilities			48,664 1,279,908		90,853 1,736,885
		As at 3		As at 3	
4 INVESTMENTS		Asats	7.03.10	Asats	7.03.13
(Refer Note 12 t	o Schedule 8)	Cost	Market/Fair value	Cost	Market/Fair value
Equity Shares	,				
Listed or awai	ting listing	-	-	-	-
Bonds & Debe					
Listed or awa		533,505,161	529,658,180	599,384,398	593,718,415
	nent / unlisted	420 705 240	420.052.040	7 426 405	7 42 4 5 4 2
Certificate of I	Deposits (CD)	128,795,248	128,853,810	7,426,195	7,424,513
		662,300,409	658,511,990 As at 31.03.16	606,810,593	601,142,928 As at 31.03.15
5 DEPOSITS			AS at 31.03.10		AS at 51.05.15
	with The Clearing Corporation of India Ltd. (CCIL)				
1 1 2 ,	oney for equity derivatives		-		-
			As at 31.03.16	<u> </u>	As at 31.03.15
6 OTHER CURRE			₹		₹
	anks in current account		565,679		397,147
	le of investments		-		-
	nding (reverse repurchase transactions) (Reverse alised Borrowing and Lending Obligations (CBLO)		5,994,810		16,176,068
	tet receivable for equity derivatives on Options		51,115,310		180,862,873
		1			' '
l Equity stock ont			129.971.2901		[29.971.2901
	ion premium d accrued income		129,971,290 20,889,221		129,971,290 27,335,030
	ion premium d accrued income				' '




Schedules	DSP E	BlackRock Dual Advant (DSPBRDAF -		· 36M
ped	As at 3	1.03.16	As at 3	1.03.15
\ \overline{\sigma}	Units	₹	Units	₹
1 UNIT CAPITAL Initial capital issued and subscribed: Units of ₹ 10 each fully paid up	74 290 501 020	742.905.010	74 200 501 020	742,805,019
Outstanding:	74,280,501.939	742,805,019	74,280,501.939	, ,
Opening balance New fund / plan offer	74,280,501.939	742,805,019	74,280,501.939	742,805,019
Redemptions during the year / period	74,280,501.939	742,805,019	74,280,501.939	742,805,019
Unit Capital at the end of the period	74,280,501.939	742,805,019	74,280,501.939	742,805,019
Regular: Growth plan	69,048,048.305	690,480,483	69,048,048.305	690,480,483
Regular: Dividend plan Direct: Growth plan Direct: Dividend plan	5,160,853.634 71,600.000	51,608,536 716,000	5,160,853.634 71,600.000	51,608,536 716,000
Unit capital at the end of the period	74,280,501.939	742,805,019	74,280,501.939	742,805,019
·		As at 31.03.16		As at 31.03.15
2 RESERVES & SURPLUS / (NET DEFICIT)		₹		₹
Retained Surplus		72 744 276		22.252.540
Opening balance Less: (Surplus)/Deficit transferred to Revenue Account		72,744,376		23,253,540
Add: Surplus/Deficit) transferred to Revenue Account Less: Premium on redemption (Refer Note 15 to Schedule 8)		(72,744,376) 115,601,737		(23,253,540) 72,744,376
Closing balance Unrealised Appreciation on Investments		115,601,737		72,744,376
Opening balance Net change in unrealised appreciation in value of		216,260,179		95,486,835
investments transferred (to)/from revenue account Closing balance		(132,434,308) 83,825,871		120,773,344 216,260,179
		199,427,608 As at 31.03.16		289,004,555 As at 31.03.15
3 CURRENT LIABILITIES & PROVISIONS		₹		₹
Sundry creditors Distributed income payable Contracts for purchase of investments Provision for marked-to-market on equity derivatives		1,339,265 - - -		1,768,296 - - -
Other liabilities		53,262		98,054
		1,392,527		1,866,350
4 INVESTMENTS	As at 3	1.03.16	As at 3	1.03.15
(Refer Note 12 to Schedule 8) Equity Shares	Cost	Market/Fair value	Cost	Market/Fair value
Listed or awaiting listing Bonds & Debentures Listed or awaiting listing	479,770,400	480,245,950	614,110,030	614,656,380
Private placement / unlisted Certificate of Deposits (CD)	212,995,424	213,106,775	- 19,411,301	19,419,800
,	692,765,824	693,352,725	633,521,331	
		As at 31.03.16		As at 31.03.15
5 DEPOSITS Margin money with The Clearing Corporation of India Ltd. (CCIL) Initial margin money for equity derivatives		₹ -		₹ - -
		- As at 31.03.16		- As at 31.03.15
6 OTHER CURRENT ASSETS		₹		₹
Balances with banks in current account Contracts for sale of investments		519,844 -		426,728 -
Collateralised lending (reverse repurchase transactions) (Reverse Repo) / Collateralised Borrowing and Lending Obligations (CBLO)		8,492,647		14,877,989
Marked-to-market receivable for equity derivatives on Options Equity stock option premium Outstanding and accrued income		83,238,970 129,981,480 28,039,488		215,705,330 129,981,480 38,608,217
Other receivable		250,272,429		399,599,744



Name	Schedules		DSP B	BlackRock Dual Advan (DSPBRDAF	tage Fund - Series 17 - S17 - 35M)	- 35M	
Name	hec		As at 3	1.03.16	As at 3	1.03.15	
Initial capital issued and subscribed: Units of \$1 0 coefs fully paid up Outstanding: Opening bladnee 41,999,844.365 419,998,444 41,999,844.365 419,998,444 41,999,844.365 419,998,444 41,999,844.365 419,998,444 41,999,844.365 419,998,444 41,999,844.365 419,898,444 41,999,844.365 419,898,444 41,999,844.365 419,898,444 41,999,844.365 419,898,444 41,999,844.365 419,898,444 41,999,844.365 419,898,444 41,999,844.365 419,898,444 41,999,844.365 419,898,444 41,999,844.365 419,898,444 41,999,844.365 419,898,444 41,999,844.365 419,898,444 41,999,844.365 419,898,444 41,999,844.365 419,898,444 41,999,844.365 419,898,444 41,999,844.365 419,898,444 41,999,844.365 419,898,444 41,999,844.365 419,898,444 41,999,844.365 419,898,444 41,999,844.365 419,898,444 41,999,844.365 419,898,444 41,999,844.365 419,898,444 41,999,844.365 419,898,444 41,999,844.365 419,898,444 41,999,844.365 419,898,444 41,999,844.365 419,898,444 41,999,844.365 419,898,444 41,999,844.365 419,898,444 41,999,844.365 419,898,444 41,999,844.365 419,898,444 41,999,844.365 419,898,444 41,999,844.365 419,898,444 41,999,844.365 419,898,444 41,999,844.365 419,898,444 41,999,844.365 419,898,444 41,999,844.365 419,898,444 41,999,844.365 419,898,444 41,999,844.365 419,898,444 41,999,844.365 419,898,444 41,999,844.365 419,898,444 41,999,844.365 419,898,444 41,999,844.365 419,898,444 41,999,844.365 419,898,444 41,999,844.365 419,898,444 41,999,844.365 419,898,444 41,999,844.365 419,898,444 41,999,844.365 419,898,444 41,999,844.365 419,898,444 41,999,844.365 419,898,444 41,999,844.365 419,898,444 41,999,844.365 419,898,444 41,999,844.365 419,898,444 41,999,844.365 419,898,444 41,999,844.365 419,898,444 41,999,844.365 419,898,444 41,999,844.365 419,898,444 41,999,844.365 419,898,444 41,999,844.365 419,898,444 41,999,844.365 4	Š		Units	₹	Units	₹	
Obstandings	1	Initial capital issued and subscribed:	41.989.844.365	419.898.444	41.989.844.365	419.898.444	
Redemptions during the year / period 11,989,984,365 419,989,844 41,989,984,365 419,989,844 51,989,844 51,989,844 51,989,844 51,989,844 51,989,844 51,989,844 51,989,844 51,989,844 51,989,844 51,989,844 51,989,844 51,989,844 51,989,844 51,989,844 51,989,844 51,989,844 51,989,844 51,989,844 51,989,844 51,989,844 51,989,844 51,989,844 51,989,844 51,989,844 51,989,844 51,989,844 51,989,844 51,989,844 51,989,844 51,989,844 51,989,844 51,989,844 51,989,844 51,989,844 51,989,844 51,989,844 51,989,844 51,989,844 51,989,844 51,989,844 51,989,844 51,989,844 51,989,844 51,989,844 51,989,844 51,989,844 51,989,844 51,989,844 51,989,844 51,989,844 51,989,844 51,989,844 51,989,844 51,989,844 51,989,844 51,989,844 51,989,844 51,989,844 51,989,844 51,989,844 51,989,844 51,989,844 51,989,844 51,989,844 51,989,844 51,989,844 51,989,844 51,989,844 51,989,844 51,989,844 51,989,844 51,989,844 51,989,844 51,989,844 51,989,844 51,989,844 51,989,844 51,989,844 51,989,844 51,989,844 51,989,844 51,989,844 51,989,844 51,989,844 51,989,844 51,989,844 51,989,844 51,989,844 51,989,844 51,989,844 51,989,844 51,989,844 51,989,844 51,989,844 51,989,844 51,989,844 51,989,844 51,989,844 51,989,844 51,989,844 51,989,844 51,989,844 51,989,844 51,989,844 51,989,844 51,989,844 51,989,844 51,989,844 51,989,844 51,989,844 51,989,844 51,989,844 51,989,844 51,989,844 51,989,844 51,989,844 51,989,844 51,989,844 51,989,844 51,989,844 51,989,844 51,989,844 51,989,844 51,989,844 51,989,844 51,989,844 51,989,844 51,989,844 51,989,844 51,989,844 51,989,844 51,989,844 51,989,844 51,989,844 51,989,844 51,989,844 51,989,844 51,989,844 51,989,844 51,989,844 51,989,844 51,989,844 51,989,844 51,989,844 51,989,844 51,989,844 51,989,844 51,989,844 51,989,844 51,989		Outstanding: Opening balance					
Unic Capital at the end of the period Regular Dividend plan 2,834,062,174 38,966,2214 38,966,2214 38,966,2214 38,966,2214 38,966,2214 38,966,2214 38,966,2214 38,966,2214 38,966,2214 38,966,2214 38,966,2214 38,966,2214 38,966,2214 38,966,2214 38,966,2214 38,966,2214 38,966,2214 38,966,2214 38,966,2214 38,966,2214 38,966,2214 38,966,2214 38,966,2214 38,966,2214 38,966,2214 38,966,2214 38,966,2214 38,966,2214 38,966,2214 38,966,2214 38,966,2214 38,966,2214 38,966,2214 38,966,2214 38,966,2214 38,966,2214 38,966,2214 38,966,2214 38,966,2214 38,966,2214 38,966,2214 38,966,2214 38,966,2214 38,966,2214 38,966,2214 38,966,2214 38,966,2214 38,966,2214 38,966,2214 38,966,2214 38,966,2214 38,966,2214 38,966,2214 38,966,2214 38,966,2214 38,966,2214 38,966,2214 38,966,2214 38,966,2214 38,966,2214 38,966,2214 38,966,2214 38,966,2214 38,966,2214 38,966,2214 38,966,2214 38,966,2214 38,966,2214 38,966,2214 38,966,2214 38,966,2214 38,966,2214 38,966,2214 38,966,2214 38,966,2214 38,966,2214 38,966,2214 38,966,2214 38,966,2214 38,966,2214 38,966,2214 38,966,2214 38,966,2214 38,966,2214 38,966,2214 38,966,2214 38,966,2214 38,966,2214 38,966,2214 38,966,2214 38,966,2214 38,966,2214 38,966,2214 38,966,2214 38,966,2214 38,966,2214 38,966,2214 38,966,2214 38,966,2214 38,966,2214 38,966,2214 38,966,2214 38,966,2214 38,966,2214 38,966,2214 38,966,2214 38,966,2214 38,966,2214 38,966,2214 38,966,2214 38,966,2214 38,966,2214 38,966,2214 38,966,2214 38,966,2214 38,966,2214 38,966,2214 38,966,2214 38,966,2214 38,966,2214 38,966,2214 38,966,2214 38,966,2214 38,966,2214 38,966,2214 38,966,2214 38,966,2214 38,966,2214 38,966,2214 38,966,2214 38,966,2214 38,223,226 38,223,266 38,966,224 38,966,224 38,966,224 38,966,224 38,966,224 38,966,224 38,966,224 38,966,224 38		·	41,989,844.365	419,898,444	41,989,844.365	419,898,444	
Regular Dividend plan Direct: Growth plan 189,560.00 189,560.00 1,895,600 1,895,600 1,895,600 1,895,600 1,895,600 1,895,600 1,895,600 1,895,600 1,895,600 1,895,600 1,895,600 1,895,600 1,895,600 1,895,600 1,895,600 1,895,600 1,895,600 1,895,600 1,895,600 1,895,600 1,895,600 1,895,600 1,895,600 1,895,600 1,895,600 1,895,600 1,895,600 1,895,600 1,895,600 1,895,600 1,895,600 1,895,600 1,895,600 1,895,600 1,895,600 1,895,600 1,895,600 1,895,600 1,895,600 1,895,600 1,895,600 1,895,600 1,895,600 1,895,600 1,895,600 1,895,600 1,895,600 1,895,600 1,895,600 1,895,600 1,895,600 1,895,600 1,895,600 1,895,600 1,895,600 1,895,600 1,895,600 1,895,600 1,895,600 1,895,600 1,895,600 1,895,600 1,895,600 1,895,600 1,895,600 1,895,600 1,895,600 1,895,600 1,895,600 1,895,600 1,895,600 1,895,600 1,895,600 1,895,600 1,895,600 1,895,600 1,895,600 1,895,600 1,895,600 1,895,600 1,895,600 1,895,600 1,895,600 1,895,600 1,895,600 1,895,600 1,895,600 1,895,600 1,895,600 1,895,600 1,895,600 1,895,600 1,895,600 1,895,600 1,895,600 1,895,600 1,895,600 1,895,600 1,895,600 1,895,600 1,895,600 1,895,600 1,895,600 1,895,600 1,895,600 1,895,600 1,895,600 1,895,600 1,895,600 1,895,600 1,895,600 1,895,600 1,895,600 1,895,600 1,895,600 1,895,600 1,895,600 1,895,600 1,895,600 1,895,600 1,895,600 1,895,600 1,895,600 1,895,600 1,895,600 1,895,600 1,895,600 1,895,600 1,895,600 1,895,600 1,895,600 1,895,600 1,895,600 1,895,600 1,895,600 1,895,600 1,895,600 1,895,600 1,895,600 1,895,600 1,895,600 1,895,600 1,895,600 1,895,600 1,895,600 1,895,600 1,895,600 1,895,600 1,895,600 1,895,600 1,895,600 1,895,600 1,895,600 1,895,600 1,895,600 1,895,600 1,895,600 1,895,600 1,895,600 1,895,600 1,895,600 1,895,600 1,895,600 1,895,600 1,89		Unit Capital at the end of the period				419,898,444 389 662 214	
Number N		Regular: Dividend plan Direct: Growth plan	2,834,062.957	28,340,630	2,834,062.957	28,340,630 1,895,600	
Retained Surplus Opening balance 14,716,079 14,716,079 14,716,079 14,716,079 14,716,079 14,716,079 14,716,079 14,716,079 14,716,079 14,716,079 14,716,079 14,716,079 14,716,079 14,716,079 14,716,079 14,716,079 14,716,079 14,716,079 14,716,079 14,716,079 14,716,079 14,716,079 14,716,079 14,716,079 14,716,079 14,716,079 14,716,079 14,716,079 14,716,079 14,716,079 14,716,079 14,716,079 14,716,079 14,716,079 14,716,079 14,716,079 14,716,079 14,716,079 14,716,079 14,716,079 14,716,079 14,716,079 14,716,079 14,716,079 14,716,079 14,716,079 14,716,079 14,716,079 14,716,079 14,716,079 14,716,079 14,716,079 14,716,079 14,716,079 14,716,079 14,716,079 14,716,079 14,716,079 14,716,079 14,716,079 14,716,079 14,716,079 14,716,079 14,716,079 14,716,079 14,716,079 14,716,079 14,716,079 14,716,079 14,716,079 14,716,079 14,716,079 14,716,079 14,716,079 14,716,079 14,716,079 14,716,079 14,716,079 14,716,079 14,716,079 14,716,079 14,716,079 14,716,079 14,716,079 14,716,079 14,716,079 14,716,079 14,716,079 14,716,079 14,716,079 14,716,079 14,716,079 14,716,079 14,716,079 14,716,079 14,716,079 14,716,079 14,716,079 14,716,079 14,716,079 14,716,079 14,716,079 14,716,079 14,716,079 14,716,079 14,716,079 14,716,079 14,716,079 14,716,079 14,716,079 14,716,079 14,716,079 14,716,079 14,716,079 14,716,079 14,716,079 14,716,079 14,716,079 14,716,079 14,716,079 14,716,079 14,716,079 14,716,079 14,716,079 14,716,079 14,716,079 14,716,079 14,716,079 14,716,079 14,716,079 14,716,079 14,716,079 14,716,079 14,716,079 14,716,079 14,716,079 14,716,079 14,716,079 14,716,079 14,716,079 14,716,079 14,716,079 14,716,079 14,716,079 14,716,079 14,716,079 14,716,079 14,716,079 14,716,079 14,716,079 14,716,079 14,716,079 14,716,079 14,716,079 14,71			41,989,844.365		41,989,844.365		
Depening balance 38,223,726 14,716,079 Add: Surplus/Deficit transferred from Revenue Account 38,223,726 14,716,079 Add: Surplus/Deficit transferred from Revenue Account 65,268,725 38,223,726 14,716,079 38,223,726 14,716,079 38,223,726 14,716,079 15,528,725 38,223,726 14,716,079 15,528,725 38,223,726 14,716,079 15,528,725 15,289,725 15,289,725 15,289,725 15,289,725 15,289,725 15,289,725 15,289,725 15,289,725 15,289,725 15,289,725 15,289,725 15,289,725 15,289,725 15,289,725 15,289,725 15,289,725 15,289,725 15,289,725 15,289,725 15,289,725 15,289,725 15,289,725 15,289,725 15,289,725 15,289,725 15,289,725 15,289,725 15,289,725 15,289,725 15,289,725 15,289,725 15,289,725 15,289,725 15,289,725 15,289,725 15,289,725 15,289,725 15,289,725 15,289,725 15,289,725 15,289,725 15,289,725 15,289,725 15,289,725 15,289,725 15,289,725 15,289,725 15,289,725 15,289,725 15,289,725 15,289,725 15,289,725 15,289,725 15,289,725 15,289,725 15,289,725 15,289,725 15,289,725 15,289,725 15,289,725 15,289,725 15,289,725 15,289,725 15,289,725 15,289,725 15,289,725 15,289,725 15,289,725 15,289,725 15,289,725 15,289,725 15,289,725 15,289,725 15,289,725 15,289,725 15,289,725 15,289,725 15,289,725 15,289,725 15,289,725 15,289,725 15,289,725 15,289,725 15,289,725 15,289,725 15,289,725 15,289,725 15,289,725 15,289,725 15,289,725 15,289,725 15,289,725 15,289,725 15,289,725 15,289,725 15,289,725 15,289,725 15,289,725 15,289,725 15,289,725 15,289,725 15,289,725 15,289,725 15,289,725 15,289,725 15,289,725 15,289,725 15,289,725 15,289,725 15,289,725 15,289,725 15,289,725 15,289,725 15,289,725 15,289,725 15,289,725 15,289,725 15,289,725 15,289,725 15,289,725 15,289,725 15,289,725 15,289,725 15,289,725 15,289,725 15,289,725 15,289,725 15,289,725 15,289,725 15	2	RESERVES & SURPLUS / (NET DEFICIT)		₹		₹	
Closing balance G.5.268,725 38,223,726		Opening balance Less: (Surplus)/Deficit transferred to Revenue Account Add: Surplus/(Deficit) transferred from Revenue Account		(38,223,726)		14,716,079 (14,716,079) 38,223,726	
Depoing balance		Closing balance		65,268,725		38,223,726	
Investments transferred (to)/from revenue account C/6,069,039 S2,709,348 141,989,834 193,813,344 193,813,344 193,813,344 193,813,344 193,813,344 193,813,344 193,813,344 193,813,344 193,813,344 193,813,344 193,813,344 193,813,344 193,813,344 193,813,344 193,813,344 193,813,344 193,813,344 193,813,344 193,813,344 193,813,344 193,813,344 193,813,344 193,813,344 193,813,344 193,813,344 193,813,344 193,813,344 193,813,344 193,813,344 193,813,344 193,813,344 193,813,344 193,813,344 193,813,344 193,813,344 193,813,344 193,813,344 193,813,344 193,813,344 193,813,344 193,813,344 193,813,344 193,813,344 193,813,344 193,813,344 193,813,344 193,813,344 193,813,344 193,813,344 193,813,344 193,813,344 193,813,344 193,813,344 193,813,344 193,813,344 193,813,344 193,813,344 193,813,344 193,813,344 193,813,344 193,813,344 193,813,344 193,813,344 193,813,344 193,813,344 193,813,344 193,813,344 193,813,344 193,813,344 193,813,344 193,813,344 193,813,344 193,813,344 193,813,344 193,813,344 193,813,344 193,813,344 193,813,344 193,813,344 193,813,344 193,813,344 193,813,344 193,813,344 193,813,344 193,813,344 193,813,344 193,813,344 193,813,344 193,813,344 193,813,344 193,813,344 193,813,344 193,813,344 193,813,344 193,813,344 193,813,344 193,813,344 193,813,344 193,814,314 193,814,314 193,814,314 193,814,314 193,814,314 193,814,314 193,814,314 193,814,314 193,814,314 193,814,314 193,814,314 193,814,314 193,814,314 193,814,314 193,814,314 193,814,314 193,814,314 193,814,314 193,814,314 193,814,314 193,814,314 193,814,314 193,814,314 193,814,314 193,814,314 193,814,314 193,814,314 193,814,314 193,814,314 193,814,314 193,814,314 193,814,314 193,814,314 193,814,314 193,814,314 193,814,314 193,814,314 193,814,314 193,814,314 193,814,314 193,814,314 193,8		Opening balance					
As at 31.03.16		investments transferred (to)/from revenue account					
CURRENT LIABILITIES & PROVISIONS		ciosing butance		141,989,834		193,813,344	
Distributed income payable Contracts for purchase of investments Contracts for sale of purchase of investments Contracts for sale of purchase of investments Contracts for sale of purchase of sale of purchase of courts of purchase of investments Contracts for sale of purchase of sale of sal	3	CURRENT LIABILITIES & PROVISIONS					
As at 31.03.16 As at 31.03.15		Distributed income payable Contracts for purchase of investments Provision for marked-to-market on equity derivatives		- - -		- - -	
The composition of the Clearing Corporation of India Ltd. (CCIL) Initial margin money with The Clearing Corporation of India Ltd. (CCIL) Initial margin money for equity derivatives Cost Market/Fair value Cost Market/Fair value				842,822		1,108,493	
Refer Note 12 to Schedule 8 Cost Market/Fair value Equity Shares Listed or awaiting listing Sonds & Debentures Security Shares Sonds & Debentures Sonds & Deben	_		As at 3	1.03.16	As at 3	1.03.15	
Bonds & Debentures	4	(Refer Note 12 to Schedule 8) Equity Shares	Cost	Market/Fair value	Cost	Market/Fair value	
Repoint Cortificate of Deposits (CD)		Bonds & Debentures Listed or awaiting listing	298,622,094	- 309,571,890 -	- 337,443,815 -	351,443,665 -	
DEPOSITS Margin money with The Clearing Corporation of India Ltd. (CCIL) Initial margin money for equity derivatives As at 31.03.16 OTHER CURRENT ASSETS Balances with banks in current account Contracts for sale of investments Collateralised lending (reverse repurchase transactions) (Reverse Repo) / Collateralised Borrowing and Lending Obligations (CBLO) Marked-to-market receivable for equity derivatives on Options Equity stock option premium Other receivable As at 31.03.16 As at 31.03.15 As at 31.03.16 As at 31.03.15 As at 31.03.15 As at 31.03.15 As at 31.03.15 As at 31.03.15 As at 31.03.15 As at 31.03.15 As at 31.03.15 As at 31.03.15 As at 31.03.15 As at 31.03.15 As at 31.03.15 As at 31.03.16 As at 31.03.15 As at 31.03.16 As at 31.03.15 As at 31.03.16 As at 31.03.15 As at 31.03.16 As at 3		l .				7,424,513 358.868.178	
Temperature							
6 OTHER CURRENT ASSETS Balances with banks in current account Contracts for sale of investments Collateralised lending (reverse repurchase transactions) (Reverse Repo) / Collateralised Borrowing and Lending Obligations (CBLO) Marked-to-market receivable for equity derivatives on Options Equity stock option premium Outstanding and accrued income Other receivable ₹ ₹ ↑ ↑ ↑ ↑ ↑ ↑ ↑ ↑ ↑ ↑ ↑	5	Margin money with The Clearing Corporation of India Ltd. (CCIL)		₹ -		₹ -	
Balances with banks in current account Contracts for sale of investments Collateralised lending (reverse repurchase transactions) (Reverse Repo) / Collateralised Borrowing and Lending Obligations (CBLO) Marked-to-market receivable for equity derivatives on Options Equity stock option premium Outstanding and accrued income Other receivable 602,029 363,339 12,181,977 65,771,313 141,589,768 82,027,645 82,027,645 19,789,374							
Repo) / Collateralised Borrowing and Lending Obligations (CBLO) Marked-to-market receivable for equity derivatives on Options Equity stock option premium Outstanding and accrued income Other receivable 3,396,886 12,181,977 141,589,768 82,027,645 82,027,645 16,318,832 19,789,374	6	Balances with banks in current account Contracts for sale of investments				₹ 363,339 -	
Equity stock option premium 82,027,645 82,027,645 Outstanding and accrued income 16,318,832 19,789,374 Other receivable - -		Repo) / Collateralised Borrowing and Lending Obligations (CBLO)					
Other receivable		Equity stock option premium		82,027,645		82,027,645	
				168,316,705		255,952,103	




Schedules	DSP E	lackRock Dual Advan (DSPBRDAF	tage Fund - Series 18 - - S18 - 34M)	34M
hed	As at 3	1.03.16	As at 3	1.03.15
5	Units	₹	Units	₹
1 UNIT CAPITAL Initial capital issued and subscribed: Units of ₹ 10 each fully paid up	56,941,471.183	569,414,712	56,941,471.183	569,414,712
Outstanding: Opening balance	56,941,471.183	569,414,712	56,941,471.183	569,414,712
New fund / plan offer	56,941,471.183	569,414,712	- 56,941,471.183	- 569,414,712
Redemptions during the year / period Unit Capital at the end of the period	56,941,471.183	569,414,712	56,941,471.183	569,414,712
Regular: Growth plan Regular: Dividend plan Direct: Growth plan	52,780,832.812 3,185,356.895 974,281.476	527,808,328 31,853,569 9,742,815	52,780,832.812 3,185,356.895 974,281.476	527,808,328 31,853,569 9,742,815
Direct: Dividend plan Unit capital at the end of the period	1,000.000 56,941,471.183	10,000 569,414,712	1,000.000 56,941,471.183	10,000 569,414,712
2 RESERVES & SURPLUS / (NET DEFICIT)		As at 31.03.16 ₹		As at 31.03.15
2 RESERVES & SURPLUS / (NET DEFICIT) Retained Surplus		ζ		₹
Opening balance Less: (Surplus)/Deficit transferred to Revenue Account Add: Surplus/(Deficit) transferred from Revenue Account		43,513,078 (43,513,078) 77,150,590		14,797,015 (14,797,015) 43,513,078
Less: Premium on redemption (Refer Note 15 to Schedule 8) Closing balance		77,150,590		43,513,078
Unrealised Appreciation on Investments Opening balance Net change in unrealised appreciation in value of		152,946,830		49,260,952
invest change in unleased appreciation in value of investments transferred (to)/from revenue account Closing balance		(101,066,162) 51,880,668		103,685,878 152,946,830
closing squarec		129,031,258 As at 31.03.16		196,459,908 As at 31.03.15
3 CURRENT LIABILITIES & PROVISIONS		₹		₹
Sundry creditors Distributed income payable Contracts for purchase of investments Provision for marked-to-market on equity derivatives Other liabilities		1,153,470 - - - - 39,812		1,473,674 - - - - 90,356
		1,193,282		1,564,030
	As at 3	1.03.16	As at 3	1.03.15
4 INVESTMENTS (Refer Note 12 to Schedule 8) Equity Shares	Cost	Market/Fair value	Cost	Market/Fair value
Listed or awaiting listing Bonds & Debentures Listed or awaiting listing Private placement / unlisted	267,666,802 -	- 273,857,810 -	457,600,095 -	- 468,023,845 -
Certificate of Deposits (CD)	252,905,638	253,006,430	14,852,390	14,849,025
	520,572,440	526,864,240	472,452,485	482,872,870
5 DEPOSITS		As at 31.03.16 ₹		As at 31.03.15 ₹
Margin money with The Clearing Corporation of India Ltd. (CCIL) Initial margin money for equity derivatives		-		-
		As at 31.03.16		As at 31.03.15
6 OTHER CURRENT ASSETS Balances with banks in current account Contracts for sale of investments		₹ 565,322 -		₹ 379,854 -
Collateralised lending (reverse repurchase transactions) (Reverse Repo) / Collateralised Borrowing and Lending Obligations (CBLO)		9,991,350		10,085,080
Marked-to-market receivable for equity derivatives on Options Equity stock option premium Outstanding and accrued income		45,588,868 102,441,815 14,187,657		142,523,080 102,441,815 29,135,951
Other receivable		14,187,657 - 172,775,012		29,135,951 - 284,565,780



Schedules	DSP B	lackRock Dual Advant (DSPBRDAF -		· 36M
hed	As at 3	1.03.16	As at 3	1.03.15
 	Units	₹	Units	₹
1 UNIT CAPITAL Initial capital issued and subscribed:	F7 7F6 020 470	577 560 202	F7 7F6 020 470	F77 F60 202
Units of ₹ 10 each fully paid up Outstanding:	57,756,920.179	577,569,202	57,756,920.179	577,569,202
Opening balance New fund / plan offer	57,756,920.179 -	577,569,202	57,756,920.179 -	577,569,202 -
Redemptions during the year / period	57,756,920.179 -	577,569,202	57,756,920.179 -	577,569,202 -
Unit Capital at the end of the period	57,756,920.179	577,569,202	57,756,920.179	577,569,202
Regular: Growth plan	53,723,972.338	537,239,723	53,723,972.338	537,239,723
Regular: Dividend plan	3,870,497.169	38,704,972	3,870,497.169	38,704,972
Direct: Growth plan	161,650.672	1,616,507	161,650.672	1,616,507
Direct: Dividend plan	800.000	8,000	800.000	8,000
Unit capital at the end of the period	57,756,920.179	577,569,202	57,756,920.179	
		As at 31.03.16		As at 31.03.15
2 RESERVES & SURPLUS / (NET DEFICIT)		₹		₹
Retained Surplus		54.813.610		12 175 627
Opening balance Less: (Surplus)/Deficit transferred to Revenue Account		. , ,		12,175,637
Add: Surplus//Deficit transferred to Revenue Account Add: Surplus/(Deficit) transferred from Revenue Account		(54,813,610) 102,725,733		(12,175,637) 54,813,610
Less: Premium on redemption (Refer Note 15 to Schedule 8)		-		-
Closing balance Unrealised Appreciation on Investments		102,725,733		54,813,610
Opening balance Net change in unrealised appreciation in value of		63,645,222		14,452,527
investments transferred (to)/from revenue account		(25,936,745) 37,708,477		49,192,695
Closing balance		140,434,210		63,645,222 118,458,832
		As at 31.03.16		As at 31.03.15
3 CURRENT LIABILITIES & PROVISIONS		₹		₹
Sundry creditors Distributed income payable Contracts for purchase of investments Provision for marked-to-market on equity derivatives		1,185,335 - -		1,308,277
Other liabilities		40,543		80,244
other habilities		1,225,878		1,388,521
	As at 3		As at 3	
4 INVESTMENTS	₹		₹	•
(Refer Note 12 to Schedule 8) Equity Shares	Cost	Market/Fair value	Cost	Market/Fair value
Listed or awaiting listing Bonds & Debentures	137,932,822	175,025,002	117,269,491	175,696,511
Listed or awaiting listing Private placement / unlisted	481,726,940 -	482,325,640	481,726,940 -	486,940,430 -
Certificate of Deposits (CD)	33,800,663	33,818,260	7,135,850	7,140,563
	653,460,425	691,168,902	606,132,281	669,777,504
F DEDOCITE		As at 31.03.16		As at 31.03.15
5 DEPOSITS Margin money with The Clearing Corporation of India Ltd. (CCIL) Initial margin money for equity derivatives		₹ - -		₹ - -
		- As at 31.03.16		- As at 31.03.15
6 OTHER CURRENT ASSETS		₹		₹
Balances with banks in current account Contracts for sale of investments		481,237		424,201
Collateralised lending (reverse repurchase transactions) (Reverse Repo) / Collateralised Borrowing and Lending Obligations (CBLO)		3,996,540		3,694,534
Marked-to-market receivable for equity derivatives on Options Equity stock option premium Outstanding and accrued income		23,582,611		- - 23,520,316
Other receivable		28,060,388		27,639,051




DSP BlackRock Dual Advantage Fund - Series 29 - 40N (DSPBRDAF - 529 - 40M) As at 31.03.16	.15 980,038,887 980,038,887 980,038,887 980,038,887 911,761,781 61,561,951 6,715,155 — 980,038,887		
Offics Collis UNIT CAPITAL Initial capital issued and subscribed: Units of ₹ 10 each fully paid up 98,003,888.713 980,038,887 98,003,888.713 Outstanding: Opening balance New fund / plan offer 98,003,888.713 980,038,887 - New fund / plan offer - - 98,003,888.713 98,003,888.713 Redemptions during the year / period Unit Capital at the end of the period Regular: Growth plan 98,003,888.713 980,038,887 98,003,888.713 Pal,176,178.050 91,176,178.050 91,176,178.050	980,038,887 980,038,887 980,038,887 - 980,038,887 911,761,781 61,561,951 6,715,155		
Initial capital issued and subscribed: Units of ₹ 10 each fully paid up 98,003,888.713 980,038,887 98,003,888.713 Outstanding: 98,003,888.713 980,038,887 - Opening balance 98,003,888.713 980,038,887 - New fund / plan offer - - 98,003,888.713 Redemptions during the year / period - - - Unit Capital at the end of the period 98,003,888.713 980,038,887 98,003,888.713 Regular: Growth plan 91,176,178.050 911,761,781 91,176,178.050	980,038,887 980,038,887 - 980,038,887 911,761,781 61,561,951 6,715,155		
Opening balance 98,003,888.713 980,038,887 - New fund / plan offer - - 98,003,888.713 98,003,888.713 980,038,887 98,003,888.713 Redemptions during the year / period - - - Unit Capital at the end of the period 98,003,888.713 980,038,887 98,003,888.713 Regular: Growth plan 91,176,178.050 911,761,781 91,176,178.050	980,038,887 - 980,038,887 911,761,781 61,561,951 6,715,155		
Redemptions during the year / period - - - Unit Capital at the end of the period 98,003,888.713 980,038,887 98,003,888.713 Regular: Growth plan 91,176,178.050 911,761,781 91,176,178.050	980,038,887 911,761,781 61,561,951 6,715,155		
Unit Capital at the end of the period 98,003,888.713 980,038,887 98,003,888.713 Regular: Growth plan 91,176,178.050 911,761,781 91,176,178.050	911,761,781 61,561,951 6,715,155		
	61,561,951 6,715,155 -		
Direct: Growth plan 671,515.542 6,715,155 671,515.542 Direct: Dividend plan - -	980 038 887		
Unit capital at the end of the period 98,003,888.713 980,038,887 98,003,888.713			
As at 31.03.16 / As at 31.03.16 / ₹	As at 31.03.15 ₹		
Retained Surplus Opening balance Less: (Surplus)/Deficit transferred to Revenue Account Add: Surplus/(Deficit) transferred from Revenue Account Less: Premium on redemption (Refer Note 15 to Schedule 8)	- - 27,105,065 -		
Closing balance 36,247,298	27,105,065		
Unrealised Appreciation on Investments Opening balance 47,496,460	-		
Net change in unrealised appreciation in value of investments transferred (to)/from revenue account (38,447,003)	47,496,460		
Closing balance 9,049,457 45,296,755	47,496,460 74,601,525		
As at 31.03.16 // 3 CURRENT LIABILITIES & PROVISIONS ₹	As at 31.03.15 ₹		
Sundry creditors 4,607,899 Distributed income payable - Contracts for purchase of investments -	3,954,860 - -		
Provision for marked-to-market on equity derivatives 46,290,975 Other liabilities 23,670	- 302,775		
50,922,544	4,257,635		
As at 31.03.16 As at 31.03. 4 INVESTMENTS ₹ ₹	As at 31.03.15		
(Refer Note 12 to Schedule 8) Cost Market/Fair value Cost M	arket/Fair value		
Equity Shares Listed or awaiting listing - - - - - - - - - - - - - - - - - - - - - - - - - - - - - - - - - - - - - - - - - - - - - - - - - - - - - - - - - - - - - - - - - - - - - - - - - - - - - - - - - - - - - - - - - - - - - - - - - - - - - - -	776,707,250		
Private placement / unlisted - - - Certificate of Deposits (CD) 13,958,458 14,017,200 -	-		
829,126,273 838,175,730 764,617,115	776,707,250		
As at 31.03.16	As at 31.03.15		
5 DEPOSITS Margin money with The Clearing Corporation of India Ltd. (CCIL) Initial margin money for equity derivatives	₹ - -		
	- As at 31.03.15		
6 OTHER CURRENT ASSETS Balances with banks in current account Contracts for sale of investments ₹ 504,092 -	₹ 712,549 -		
Collateralised lending (reverse repurchase transactions) (Reverse Repo) / Collateralised Borrowing and Lending Obligations (CBLO) 5,894,896	16,176,068		
Marked-to-market receivable for equity derivatives on Options Equity stock option premium Outstanding and accrued income 191,605,025 40,078,443	35,406,325 191,605,025 38,290,830		
Other receivable	282,190,797		



Schedules	DS	SP BlackRock 3 Years Cl (DSPBR3		nd
h ec	As at 3	1.03.16	As at 3	1.03.15
%	Units	₹	Units	₹
1 UNIT CAPITAL Initial capital issued and subscribed: Units of ₹ 10 each fully paid up	663,982,997.370	6,639,829,973	663,982,997.370	6,639,829,973
Outstanding: Opening balance New fund / plan offer	663,982,997.370	6,639,829,973	- 663,982,997.370	- 6,639,829,973
Redemptions during the year / period	663,982,997.370	6,639,829,973	663,982,997.370	6,639,829,973
Unit Capital at the end of the period	663,982,997.370	6,639,829,973	663,982,997.370	
Regular: Growth plan	370,612,107.710	3,706,121,077	370,612,107.710	
Regular: Dividend plan	285,291,945.135	2,852,919,451	285,291,945.135	
Direct: Growth plan	4,156,640.887	41,566,409	4,156,640.887	41,566,409
Direct: Dividend plan Unit capital at the end of the period	3,922,303.638	39,223,036	3,922,303.638	
onit capital at the end of the period	663,982,997.370	6,639,829,973 As at 31.03.16	663,982,997.370	6,639,829,973 As at 31.03.15
2 RESERVES & SURPLUS / (NET DEFICIT)		AS at 31.03.10		As at 31.03.13
Retained Surplus		`		`
Opening balance Less: (Surplus)/Deficit transferred to Revenue Account Add: Surplus/(Deficit) transferred from Revenue Account		1,458,814 (1,458,814) (235,923,775)		- - 1,458,814
Less: Premium on redemption (Refer Note 15 to Schedule 8) Closing balance		(235,923,775)		1,458,814
Unrealised Appreciation on Investments Opening balance		145,001,225		-
Net change in unrealised appreciation in value of investments transferred (to)/from revenue account		26,405,100		145,001,225
Closing balance		171,406,325 (64,517,450) As at 31.03.16		145,001,225 146,460,039 As at 31.03.15
3 CURRENT LIABILITIES & PROVISIONS		₹		₹
Sundry creditors Distributed income payable Contracts for purchase of investments		13,180,713 - -		23,482,795 - 15,515,156
Provision for marked-to-market on equity derivatives Other liabilities		- 307,310		248,815
		13,488,023		39,246,766
	As at 3	1.03.16	As at 3	1.03.15
4 INVESTMENTS (Refer Note 12 to Schedule 8) Equity Shares	Cost	Market/Fair value	Cost	Market/Fair value
Listed or awaiting listing Bonds & Debentures Listed or awaiting listing	6,287,614,060	6,459,020,385	5,897,930,648	6,042,931,873
Private placement / unlisted Certificate of Deposits (CD)	6,287,614,060	6,459,020,385	5,897,930,648	6,042,931,873
	0,207,014,000	As at 31.03.16	3,037,330,040	As at 31.03.15
5 DEPOSITS Margin money with The Clearing Corporation of India Ltd. (CCIL)		₹ 2,000,000		₹ 2,000,000
Initial margin money for equity derivatives		2,000,000		2,000,000
C OTHER CURRENT ACCETS		As at 31.03.16		As at 31.03.15
6 OTHER CURRENT ASSETS Balances with banks in current account Contracts for sale of investments		₹ 5,350,587 -		₹ 5,395,410 -
Collateralised lending (reverse repurchase transactions) (Reverse Repo) / Collateralised Borrowing and Lending Obligations (CBLO) Marked-to-market receivable for equity derivatives on Options		122,406,099		774,109,244 -
Equity stock option premium Outstanding and accrued income Other receivable		23,475		- 1,100,251 -
		127,780,161		780,604,905



Schedules	DSP E	BlackRock Dual Advanta (DSPBRDAF -		- 36M
l ped	As at 3	1.03.16	As at 3	1.03.15
 	Units	₹	Units	₹
1 UNIT CAPITAL Initial capital issued and subscribed: Units of ₹ 10 each fully paid up	81,200,283.187	812,002,831	81,200,283.187	812,002,831
Outstanding: Opening balance	81,200,283.187	812,002,831	-	-
New fund / plan offer	81,200,283.187	812,002,831	81,200,283.187 81,200,283.187	812,002,831 812,002,831
Redemptions during the year / period Unit Capital at the end of the period	81,200,283.187	812,002,831	81,200,283.187	812,002,831
Regular: Growth plan	74,225,308.124	742,253,081	74,225,308.124	742,253,081
Regular: Dividend plan	4,094,329.219	40,943,292	4,094,329.219	40,943,292
Direct: Growth plan	2,879,645.844	28,796,458	2,879,645.844	
Direct: Dividend plan	1,000.000	10,000	1,000.000	10,000
Unit capital at the end of the period	81,200,283.187	812,002,831	81,200,283.187	812,002,831
2 DECEMBER O CHIRDING ((NET DEFICIT)		As at 31.03.16		As at 31.03.15
2 RESERVES & SURPLUS / (NET DEFICIT)		₹		₹
Retained Surplus		(0.200.170)		
Opening balance Less: (Surplus)/Deficit transferred to Revenue Account		(8,399,178) 8,399,178		-
Add: Surplus/(Deficit) transferred from Revenue Account Less: Premium on redemption (Refer Note 15 to Schedule 8)		(23,938,193)		(8,399,178)
Closing balance Unrealised Appreciation on Investments		(23,938,193)		(8,399,178)
Opening balance		176,550		-
Net change in unrealised appreciation in value of investments transferred (to)/from revenue account		(176,550)		176,550
Closing balance		-		176,550
		(23,938,193)		(8,222,628)
		As at 31.03.16		As at 31.03.15
3 CURRENT LIABILITIES & PROVISIONS		₹		₹
Sundry creditors Distributed income payable Contracts for purchase of investments		2,766,713		1,474,419
Provision for marked-to-market on equity derivatives Other liabilities		74,330,633 18,431		- 15,749,618 124,394
other habilities		77,115,777		17,348,431
	As at 3	1.03.16	As at 3	1.03.15
4 INVESTMENTS	₹		₹	F
(Refer Note 12 to Schedule 8)	Cost	Market/Fair value	Cost	Market/Fair value
Equity Shares Listed or awaiting listing Bonds & Debentures	-	-	-	-
Listed or awaiting listing	555,832,510	551,884,790	555,832,510	556,009,060
Private placement / unlisted Certificate of Deposits (CD)	114,153,186	113,579,100	102,526,684	102,152,400
(C) (1116416 6: 2 GPOS16 (C2)	669,985,696	665,463,890	658,359,194	658,161,460
	555,555,555	As at 31.03.16	,,	As at 31.03.15
5 DEPOSITS Margin money with The Clearing Corporation of India Ltd. (CCIL)		₹ -		₹ -
Initial margin money for equity derivatives		-		
		As at 31.03.16		As at 31.03.15
6 OTHER CURRENT ASSETS		₹		₹
Balances with banks in current account Contracts for sale of investments		472,580 -		413,194 -
Collateralised lending (reverse repurchase transactions) (Reverse Repo) / Collateralised Borrowing and Lending Obligations (CBLO)		47,059,258		10,384,636
Marked-to-market receivable for equity derivatives on Options Equity stock option premium Outstanding and accrued income		139,419,635 12,765,052		139,419,635 12,749,709
Other receivable		400 746 507		462.067.67
		199,716,525		162,967,174



Schedules		DSP B	BlackRock Dual Advanta (DSPBRDAF -		- 36M
hed		As at 3	1.03.16	As at 3	1.03.15
Scl		Units	₹	Units	₹
1	UNIT CAPITAL				
	Initial capital issued and subscribed:				
	Units of ₹ 10 each fully paid up	137,126,876.324	1,371,268,763	137,126,876.324	1,371,268,763
	Outstanding: Opening balance	137,126,876.324	1,371,268,763		
	New fund / plan offer	137,120,670.324	1,371,208,703	- 137,126,876.324	1,371,268,763
	l l l l l l l l l l l l l l l l l l l	137,126,876.324	1,371,268,763	137,126,876.324	
	Redemptions during the year / period	-	-	-	-
	Unit Capital at the end of the period	137,126,876.324	1,371,268,763	137,126,876.324	
	Regular: Growth plan	122,844,963.335	1,228,449,633	122,844,963.335	
	Regular: Dividend plan	11,609,240.822	116,092,408	11,609,240.822	
	Direct: Growth plan	2,579,122.167	25,791,222	2,579,122.167	
	Direct: Dividend plan Unit capital at the end of the period	93,550.000 137,126,876.324	935,500 1,371,268,763	93,550.000 137,126,876.324	
	offit capital at the end of the period	137,120,070.324	As at 31.03.16	137,120,070.324	As at 31.03.15
2	RESERVES & SURPLUS / (NET DEFICIT)		₹		₹
	Retained Surplus				
	Opening balance		(3,056,882)		-
	Less: (Surplus)/Deficit transferred to Revenue Account		3,056,882		-
	Add: Surplus/(Deficit) transferred from Revenue Account		(47,817,255)		(3,056,882)
	Less: Premium on redemption (Refer Note 15 to Schedule 8)		-		-
	Closing balance		(47,817,255)		(3,056,882)
	Unrealised Appreciation on Investments		2.005.024		
	Opening balance Net change in unrealised appreciation in value of		2,005,824		-
	investments transferred (to)/from revenue account		(2,005,824)		2,005,824
	Closing balance		-		2,005,824
			(47,817,255)		(1,051,058)
			As at 31.03.16		As at 31.03.15
3	CURRENT LIABILITIES & PROVISIONS		₹		₹
	Sundry creditors		6,597,428		2,113,798
	Distributed income payable Contracts for purchase of investments		-		-
	Provision for marked-to-market on equity derivatives		126,579,000		11,147,000
	Other liabilities		36,772		207,149
			133,213,200		13,467,947
		As at 3		As at 3	1.03.15
4	INVESTMENTS	₹		;	₹
	(Refer Note 12 to Schedule 8)	Cost	Market/Fair value	Cost	Market/Fair value
	Equity Shares				
	Listed or awaiting listing Bonds & Debentures	-	-	-	-
	Listed or awaiting listing	1,123,341,892	1,118,370,172	1,067,419,784	1,069,425,608
	Private placement / unlisted	-	-	-	-
	Certificate of Deposits (CD)	-	-	49,942,209	49,942,200
		1,123,341,892	1,118,370,172	1,117,361,993	1,119,367,808
			As at 31.03.16		As at 31.03.15
5	DEPOSITS		₹		₹
	Margin money with The Clearing Corporation of India Ltd. (CCIL)		-		-
	Initial margin money for equity derivatives		-		-
			As at 31.03.16		As at 31.03.15
6	OTHER CURRENT ASSETS		As at 51.05.10		As at 31.03.13
•	Balances with banks in current account		528,569		639,893
	Contracts for sale of investments		-		· -
	Collateralised lending (reverse repurchase transactions) (Reverse		85,026,388		14,977,841
	Repo) / Collateralised Borrowing and Lending Obligations (CBLO)		03,020,300		14,377,041
	Marked-to-market receivable for equity derivatives on Options		-		-
	Equity stock option premium		229,279,875		229,279,875
	Outstanding and accrued income Other receivable		23,459,704		19,420,235
	Other receivable		338,294,536		264,317,844
			338,294,338		204,517,844



Schedules		DSP BlackRo		tage Fund - Serie - S36 - 36M)	es 36 - 36M	DSP BlackF Advantage F 39 - 3 (DSPBRDAF -	und - Series 86M
Sch		As at 31	.03.16	As at 3	1.03.15	As at 31	.03.16
		Units	₹	Units	₹	Units	₹
1	UNIT CAPITAL Initial capital issued and subscribed: Units of ₹ 10 each fully paid up	97,163,502.849	971,635,028	97,163,502.849	971,635,028	23,884,490.353	238,844,904
	Outstanding: Opening balance New fund / plan offer	97,163,502.849	971,635,028 -	97,163,502.849		- 23,884,490.353	
	Redemptions during the year / period	97,163,502.849	-	97,163,502.849	-	23,884,490.353	-
	Unit Capital at the end of the period Regular: Growth plan Regular: Dividend plan	97,163,502.849 87,360,218.179 4,270,565.382	873,602,182 42,705,654	97,163,502.849 87,360,218.179 4,270,565.382	873,602,182 42,705,654		207,956,369 6,072,000
	Direct: Growth plan Direct: Dividend plan Unit capital at the end of the period	5,494,341.848 38,377.440 97,163,502.849	383,774 971,635,028	5,494,341.848 38,377.440 97,163,502.849	383,774 971,635,028	23,884,490.353	150,000 238,844,904
	DESERVES O SUPPLIES (/NET DESIGN)	As at 31			As at 31.03.15		
2	RESERVES & SURPLUS / (NET DEFICIT) Retained Surplus	₹			₹	₹	
	Opening balance Less: (Surplus)/Deficit transferred to Revenue Account Add: Surplus/(Deficit) transferred from Revenue Account Less: Premium on redemption (Refer Note 15 to Schedule 8)		(29,976,844) 29,976,844 (31,747,297)		- - (29,976,844)		- - 3,832,039
	Closing balance Unrealised Appreciation on Investments		(31,747,297)		(29,976,844)		3,832,039
	Opening balance Net change in unrealised appreciation in value of		1,306,025		-		-
	investments transferred (to)/from revenue account		(1,306,025)		1,306,025 1,306,025		
	closing balance		(31,747,297)		(28,670,819)		4,245,424
		As at 31			As at 31.03.15	As at 31	
3	CURRENT LIABILITIES & PROVISIONS	₹			₹	₹	
	Sundry creditors Distributed income payable Contracts for purchase of investments Provision for marked-to-market on equity derivatives		3,967,107 - - 84,935,338		649,625 - - 32,760,550		672,300 - - -
	Other liabilities		22,711		46,183		8,531
			88,925,156		33,456,358		680,831
	INIVECTATENTS	As at 31 ₹		₹	As at 31.03.15	As at 31	
4	INVESTMENTS (Refer Note 12 to Schedule 8)	Cost	Market/Fair value	Cost	Market/Fair value	Cost	Market/Fair value
	Equity Shares Listed or awaiting listing	_	-	-	-	50,747,587	
	Bonds & Debentures Listed or awaiting listing Private placement / unlisted Certificate of Deposits (CD)	689,847,276 113,830,210	685,514,420 113,579,100 -		695,558,340 102,152,400 -		176,948,100
		803,677,486	799,093,520	796,404,716	797,710,740	227,282,302	227,112,226
_	DEDOCITO	As at 31			As at 31.03.15	As at 31	.03.16
5	DEPOSITS Margin money with The Clearing Corporation of India Ltd. (CCIL)	₹			₹ -	₹	-
	Initial margin money for equity derivatives		<u> </u>		<u> </u>		
		As at 31			As at 31.03.15		
6	OTHER CURRENT ASSETS Balances with banks in current account Contracts for sale of investments	₹	576,521		₹ 685,339	₹	492,400
	Collateralised lending (reverse repurchase transactions) (Reverse Repo) / Collateralised Borrowing and Lending Obligations (CBLO)		53,353,809		2,196,750		8,292,820
	Marked-to-market receivable for equity derivatives on Options Equity stock option premium Outstanding and accrued income Other receivable		- 163,994,950 11,794,087 -		- 163,994,950 11,832,788 -		- - 7,873,713 -
	Other receivable		229,719,367		178,709,827		16,658,933

DSP BLACKROCK MUTUAL FUND REVENUE ACCOUNT FOR THE YEAR/PERIOD APRIL 01, 2015/LAUNCH DATE OF THE SCHEME TO MARCH 31, 2016 / MATURITY DATE

Schedules		DSP BlackRock Dual Advantage Fund - Series 2 - 36M (DSPBRDAF - S2 - 36M)		DSP Blacki Advantag Series 3 (DSPBRDAF	je Fund - 3 - 36M	Advantage Fund - A Series 4 - 36M		Advantag Series 5	DSP BlackRock Dual Advantage Fund - Series 5 - 36M DSPBRDAF - S5 - 36M)	
Sche		Period ended 06.04.15	Year ended 31.03.15	Period ended 19.05.15	Year ended 31.03.15	Period ended 29.06.15	Year ended 31.03.15	Period ended 22.07.15	Year ended 31.03.15	
		₹	₹	₹	₹	₹	₹	₹	₹	
7	INTEREST									
	Reverse Repo / CBLO	236,230	5,681,499	1,540,031	1,554,470	3,121,840	597,494	6,699,396	717,818	
	Securities and fixed deposits	1,241,894	64,053,780	4,794,759	46,357,778	14,424,513	72,255,429	21,574,491	87,906,019	
		1,478,124	69,735,279	6,334,790	47,912,248	17,546,353	72,852,923	28,273,887	88,623,837	
ν	DSP BlackRock Dual Advantage Fund - Series 11 - 36M		DSP Blacki Advantag Series 1	ge Fund -	DSP BlackRock		DSP Blacki Advantag Series 1	ge Fund -		

selules		DSP BlackRock Dual Advantage Fund - Series 11 - 36M (Maturity Date 4-Apr-2016) (DSPBRDAF - S11 - 36M) DSP BlackRock RGESS Fund Advantage Fund - Series 13 - 35M - Series 1 DSP BlackRock RGESS Fund Advantage Fund - Series 1 Series 14 - 33 (Maturity Date 4-Apr-2016) (DSPBRDAF - S13 - 35M) (DSPBRDAF - S14		- Series 1 (DSPBRRGESS - Series 1)		ge Fund - 4 - 33M e 3-May-2016)			
Sch		Year ended 31.03.16	Year ended 31.03.15	Year ended 31.03.16	Year ended 31.03.15	Period ended 23.03.16	Year ended 31.03.15	Year ended 31.03.16	Year ended 31.03.15
		₹	₹	₹	₹	₹	₹	₹	₹
7	INTEREST								
	Reverse Repo / CBLO	7,134,363	684,116	6,036,726	433,984	1,047,140	827,740	4,848,682	415,075
	Securities and fixed deposits	74,122,553	87,015,085	45,854,539	54,940,788	1,391	-	44,106,963	51,330,757
		81,256,916	87,699,201	51,891,265	55,374,772	1,048,531	827,740	48,955,645	51,745,832

Schedules		DSP Blackl Advantag Series 1 (DSPBRDAF	ge Fund - 5 - 36M	DSP Blackl Advantag Series 1 (DSPBRDAF	je Fund - 6 - 36M	DSP Black Advantag Series 1 (DSPBRDAF	ge Fund - 7 - 35M	DSP Black Advantag Series 1 (DSPBRDAF	ge Fund - 8 - 34M
Sche		Year ended 31.03.16	Year ended 31.03.15	Year ended 31.03.16	Year ended 31.03.15	Year ended 31.03.16	Year ended 31.03.15	Year ended 31.03.16	Year ended 31.03.15
		₹	₹	₹	₹	₹	₹	₹	₹
7	INTEREST								
	Reverse Repo / CBLO	525,106	473,850	946,514	501,308	568,489	385,263	941,322	438,597
	Securities and fixed deposits	55,851,629	54,538,570	58,662,071	57,400,100	33,858,125	32,992,460	43,753,966	42,753,111
		56,376,735	55,012,420	59,608,585	57,901,408	34,426,614	33,377,723	44,695,288	43,191,708

Schedules		DSP BlackRock Dual Advantage Fund - Series 19 - 36M (DSPBRDAF - S19 - 36M)		DSP BlackRock Dual Advantage Fund - Series 29 - 40M (DSPBRDAF - S29 - 40M)		DSP BlackRock 3 Years Close Ended Equity Fund (DSPBR3YCEEF)		DSP BlackRock Dual Advantage Fund - Series 34 - 36M (DSPBRDAF - S34 - 36M)	
Sche		Year ended 31.03.16	Year ended 31.03.15	Year ended 31.03.16	Period ended 31.03.15	Year ended 31.03.16	Period ended 31.03.15	Year ended 31.03.16	Period ended 31.03.15
		₹	₹	₹	₹	₹	₹	₹	₹
7	INTEREST								
	Reverse Repo / CBLO	938,041	625,224	1,551,763	864,370	22,807,238	62,512,844	1,196,364	953,633
	Securities and fixed deposits	47,751,651	44,152,199	74,734,367	36,988,803	143,137	-	61,692,263	9,349,676
		48,689,692	44,777,423	76,286,130	37,853,173	22,950,375	62,512,844	62,888,627	10,303,309

Schedules		DSP BlackRock Dual Series 3 (DSPBRDAF	5 - 36M	DSP BlackRock Dua Series 3 (DSPBRDAF	6 - 36M	DSP BlackRock Dual Advantage Fund - Series 39 - 36M (DSPBRDAF - S39 - 36M)
Sche		Year ended 31.03.16	Period ended 31.03.15	Year ended 31.03.16	Period ended 31.03.15	Period ended 31.03.16
		₹	₹	₹	₹	₹
7	INTEREST					
	Reverse Repo / CBLO	2,181,661	1,237,622	847,368	658,550	434,895
	Securities and fixed deposits	99,937,575	9,243,811	72,614,744	2,845,817	8,126,695
		102,119,236	10,481,433	73,462,112	3,504,367	8,561,590



SCHEDULE 8: NOTES TO ACCOUNTS

1. Organisation:


DSP BlackRock Mutual Fund ('Fund') has been constituted as a trust on December 16, 1996 in accordance with the provisions of the Indian Trusts Act, 1882. DSP ADIKO Holdings Private Limited & DSP HMK Holdings Private Limited (collectively) and BlackRock Inc. (BlackRock) are the Sponsors, and DSP BlackRock Trustee Company Private Limited ('Trustee') is the Trustee to the Fund. The Trust Deed has been registered under the Indian Registration Act, 1908. The Fund was registered with SEBI on January 30, 1997 under the Registration Code MF/036/97/7.

DSP BlackRock Investment Managers Private Limited ('AMC') has been appointed as the asset management company to the Fund by the Trustee, vide Investment Management Agreement (IMA) dated December 16, 1996, as amended from time to time executed between the Trustee and the AMC. List of Schemes of DSP BlackRock Mutual Fund

Scheme Name	Date of Launch	Date of Allotment	Maturity Date	Investment Objective
DSPBRDAF - S2 - 36M	March 12, 2012	March 26, 2012	April 06, 2015	The primary investment objective of the DAFs is to generate returns and seek capital appreciation by investing in a portfolio of debt and money market securities. The schemes also seek to invest a portior of the portfolio in equity & equity related securities to achieve capita appreciation. As far as investments in debt and money market securities are concerned, the Schemes will invest only in securities which mature on or before the date of maturity of the Schemes.
DSPBRDAF – S3 - 36M	May 02, 2012	May 18, 2012	May 19, 2015	The primary investment objective of the DAFs is to generate returns and seek capital appreciation by investing in a portfolio of debt and money market securities. The schemes also seek to invest a portion of the portfolio in equity & equity related securities to achieve capital appreciation. As far as investments in debt and money market securities are concerned, the Schemes will invest only in securities which mature on or before the date of maturity of the Schemes.
DSPBRDAF – S4 - 36M	June 07, 2012	June 22, 2012	June 29, 2015	The primary investment objective of the DAFs is to generate returns and seek capital appreciation by investing in a portfolio of debt and money market securities. The schemes also seek to invest a portion of the portfolio in equity & equity related securities to achieve capital appreciation. As far as investments in debt and money market securities are concerned, the Schemes will invest only in securities which mature on or before the date of maturity of the Schemes.
DSPBRDAF – S5 - 36M	July 02, 2012	July 19, 2012	July 22, 2015	The primary investment objective of the DAFs is to generate returns and seek capital appreciation by investing in a portfolio of debt and money market securities. The schemes also seek to invest a portion of the portfolio in equity & equity related securities to achieve capital appreciation. As far as investments in debt and money market securities are concerned, the Schemes will invest only in securities which mature on or before the date of maturity of the Schemes.
DSPBRDAF – S11 - 36M	January 07, 2013	January 24, 2013	April 04, 2016	The primary investment objective of the DAFs is to generate returns and seek capital appreciation by investing in a portfolio of debt and money market securities. The schemes also seek to invest a portion of the portfolio in equity & equity related securities to achieve capital appreciation. As far as investments in debt and money market securities are concerned, the Schemes will invest only in securities which mature on or before the date of maturity of the Schemes.
DSPBRRGESS - Series 1	February 09, 2013	March 20, 2013	March 23, 2016	To generate capital appreciation, from a portfolio that is substantially constituted of equity securities which are specified as eligible securities for Rajiv Gandhi Equity Savings Scheme (RGESS). The Scheme may also invest a certain portion of its corpus in cash & cash equivalent and money market instruments from time to time.
DSPBRDAF – S13 - 35M	February 12, 2013	February 25, 2013	April 04, 2016	The primary investment objective of the DAFs is to generate returns and seek capital appreciation by investing in a portfolio of debt and money market securities. The schemes also seek to invest a portion of the portfolio in equity & equity related securities to achieve capital appreciation. As far as investments in debt and money market securities are concerned, the Schemes will invest only in securities which mature on or before the date of maturity of the Schemes.
DSPBRDAF – S14 - 33M	April 08, 2013	April 26, 2013	May 03, 2016	The primary investment objective of the DAFs is to generate returns and seek capital appreciation by investing in a portfolio of debt and money market securities. The schemes also seek to invest a portion of the portfolio in equity & equity related securities to achieve capital appreciation. As far as investments in debt and money market securities are concerned, the Schemes will invest only in securities which mature on or before the date of maturity of the Schemes.



Scheme Name	Date of Launch	Date of Allotment	Maturity Date	Investment Objective
DSPBRDAF – S15 - 36M	May 13, 2013	May 30, 2013	July 04, 2016	The primary investment objective of the DAFs is to generate returns and seek capital appreciation by investing in a portfolio of debt and money market securities. The schemes also seek to invest a portion of the portfolio in equity & equity related securities to achieve capital appreciation. As far as investments in debt and money market securities are concerned, the Schemes will invest only in securities which mature on or before the date of maturity of the Schemes.
DSPBRDAF – S16 - 36M	June 17, 2013	July 03, 2013	July 04, 2016	The primary investment objective of the DAFs is to generate returns and seek capital appreciation by investing in a portfolio of debt and money market securities. The schemes also seek to invest a portion of the portfolio in equity & equity related securities to achieve capital appreciation. As far as investments in debt and money market securities are concerned, the Schemes will invest only in securities which mature on or before the date of maturity of the Schemes.
DSPBRDAF – S17 - 35M	August 07, 2013	August 26, 2013	July 04, 2016	The primary investment objective of the DAFs is to generate returns and seek capital appreciation by investing in a portfolio of debt and money market securities. The schemes also seek to invest a portion of the portfolio in equity & equity related securities to achieve capital appreciation. As far as investments in debt and money market securities are concerned, the Schemes will invest only in securities which mature on or before the date of maturity of the Schemes.
DSPBRDAF – S18 - 34M	September 16, 2013	October 04, 2013	July 04, 2016	The primary investment objective of the DAFs is to generate returns and seek capital appreciation by investing in a portfolio of debt and money market securities. The schemes also seek to invest a portion of the portfolio in equity & equity related securities to achieve capital appreciation. As far as investments in debt and money market securities are concerned, the Schemes will invest only in securities which mature on or before the date of maturity of the Schemes.
DSPBRDAF – S19 - 36M	October 17, 2013	November 05, 2013	November 08, 2016	The primary investment objective of the DAFs is to generate returns and seek capital appreciation by investing in a portfolio of debt and money market securities. The schemes also seek to invest a portion of the portfolio in equity & equity related securities to achieve capital appreciation. As far as investments in debt and money market securities are concerned, the Schemes will invest only in securities which mature on or before the date of maturity of the Schemes.
DSPBRDAF - S29 - 40M	September 10, 2014	September 29, 2014	January 08, 2018	The primary investment objective of the DAFs is to generate returns and seek capital appreciation by investing in a portfolio of debt and money market securities. The schemes also seek to invest a portion of the portfolio in equity & equity related securities to achieve capital appreciation. As far as investments in debt and money market securities are concerned, the Schemes will invest only in securities which mature on or before the date of maturity of the Schemes.
DSPBR3YCEEF	November 07, 2014	November 27, 2014	November 27, 2017	The primary investment objective of the Scheme is to generate capital appreciation by investing predominantly in portfolio of equity and equity-related securities.
DSPBRDAF - S34 - 36M	January 15, 2015	February 02, 2015	February 06, 2018	The primary investment objective of the DAFs is to generate returns and seek capital appreciation by investing in a portfolio of debt and money market securities. The schemes also seek to invest a portion of the portfolio in equity & equity related securities to achieve capital appreciation. As far as investments in debt and money market securities are concerned, the Schemes will invest only in securities which mature on or before the date of maturity of the Schemes.
DSPBRDAF - S35 - 36M	February 04, 2015	February 24, 2015	February 26, 2018	The primary investment objective of the DAFs is to generate returns and seek capital appreciation by investing in a portfolio of debt and money market securities. The schemes also seek to invest a portion of the portfolio in equity & equity related securities to achieve capital appreciation. As far as investments in debt and money market securities are concerned, the Schemes will invest only in securities which mature on or before the date of maturity of the Schemes.
DSPBRDAF - S36 - 36M	February 26, 2015	March 18, 2015	March 20, 2018	The primary investment objective of the DAFs is to generate returns and seek capital appreciation by investing in a portfolio of debt and money market securities. The schemes also seek to invest a portion of the portfolio in equity & equity related securities to achieve capital appreciation. As far as investments in debt and money market securities are concerned, the Schemes will invest only in securities which mature on or before the date of maturity of the Schemes.




Scheme Name	Date of Launch	Date of Allotment	Maturity Date	Investment Objective
DSPBRDAF - S39 - 36M	September 07, 2015	September 28, 2015		The primary investment objective of the Schemes is to generate returns and seek capital appreciation by investing in a portfolio of debt and money market securities. The schemes also seek to invest a portion of the portfolio in equity & equity related securities to achieve capital appreciation. As far as investments in debt and money market securities are concerned, the Schemes will invest only in securities which mature on or before the date of maturity of the Schemes.

For list of Schemes of DSP BlackRock Mutual Fund and short names:

Short Name	Full Name
DSPBRBF	DSP BlackRock Bond Fund
DSPBREF	DSP BlackRock Equity Fund
DSPBRLF	DSP BlackRock Liquidity Fund
DSPBRBalF	DSP BlackRock Balanced Fund
DSPBRGF	DSP BlackRock Government Securities Fund
DSPBRTBF	DSP BlackRock Treasury Bill Fund
DSPBRTF	DSP BlackRock Technology.com Fund
DSPBROF	DSP BlackRock Opportunities Fund
DSPBRSTF	DSP BlackRock Short Term Fund
DSPBRTEF	DSP BlackRock Top 100 Equity Fund
DSPBRIOF	DSP BlackRock Income Opportunities Fund
23. 3.1.101	DSP BlackRock MIP Fund (Monthly income
DSPBRMIPF	is not assured and is subject to availability of
DSI DINVIII I	distributable surplus)
	DSP BlackRock India T.I.G.E.R. Fund
DSPBRITE	(The Infrastructure Growth and Economic
DSFBRITE	
DCDDD1414E	Reforms Fund)
DSPBRMMF	DSP BlackRock Money Manager Fund
DSPBRSMF	DSP BlackRock Small and Mid Cap Fund
DSPBRTSF	DSP BlackRock Tax Saver Fund
DSPBRSBF	DSP BlackRock Strategic Bond Fund
DSPBRWGF	DSP BlackRock World Gold Fund
DSPBRMCF	DSP BlackRock Micro Cap Fund
D.C.D.D.N.I.D.N.I.E.E.	DSP BlackRock Natural Resources and New
DSPBRNRNEF	Energy Fund
DSPBRWEF	DSP BlackRock World Energy Fund
DSPBRWMF	DSP BlackRock World Mining Fund
DSPBRF25F	DSP BlackRock Focus 25 Fund
DSPBRWAF	
DSPBRVVAF	DSP BlackRock World Agriculture Fund
	DSP BlackRock US Flexible* Equity Fund
	(*The term "Flexible" in the name of
B 6 B B B L 16 F F F	the Scheme signifies that the Investment
DSPBRUSFEF	Manager of the Underlying Fund can
	invest either in growth or value investment
	characteristic securities placing an emphasis
	as the market outlook warrants).
DSPBRBPDF	DSP BlackRock Banking & PSU Debt Fund
DSPBRDAAF	DSP BlackRock Dynamic Asset Allocation
DSPBRDAAF	Fund
DSPBRGAF	DSP BlackRock Global Allocation Fund
	DSP BlackRock Constant Maturity 10Y G-Sec
DSPBRCM10YGF	Fund
	DSP BlackRock 3 Years Close Ended Equity
DSPBR3YCEEF	Fund
DSPBRUSTF	DSP BlackRock Ultra Short Term Fund
DSPBRESF 64 36M	DSP BlackRock Equity Savings Fund
DSPBRFTP - S4 - 36M	DSP BlackRock FTP - Series 4 - 36M
DSPBRDAF - S1 - 36M	DSP BlackRock Dual Advantage Fund - Series
	1 - 36M (Maturity date 12-Mar-2015)
DSPBRDAF - S2 - 36M	DSP BlackRock Dual Advantage Fund - Series
D31 DIVDAL - 32 - 301VI	2 - 36M
DCDDDDAE C2 2CM	DSP BlackRock Dual Advantage Fund - Series
DSPBRDAF - S3 - 36M	3 - 36M
	DSP BlackRock Dual Advantage Fund - Series
DSPBRDAF - S4 - 36M	4 - 36M
	DSP BlackRock Dual Advantage Fund - Series
DSPBRDAF - S5 - 36M	5 - 36M
DCDDDETD C11 3CM	DSP BlackRock FTP - Series 11 - 36M
DSPBRFTP - S11 - 36M DSPBRFTP - S13 - 15M	
TINDEREID - 7 13 - 15M	DSP BlackRock FTP - Series 13 - 15M

	T Foll No. 22
Short Name	Full Name
DSPBRDAF - S11 - 36M	DSP BlackRock Dual Advantage Fund - Series
	11 - 36M (Maturity Date 4-Apr-2016)
	DSP BlackRock RGESS* Fund - Series 1
DSPBRRGESS - Series 1	(A closed ended equity scheme which shall
DSI BINIGESS SCIICS I	invest in eligible securities as per * Rajiv
	Gandhi Equity Savings Scheme, 2012)
DSPBRDAF - S13 - 35M	DSP BlackRock Dual Advantage Fund -
	Series 13 - 35M (Maturity Date 4-Apr-2016)
DSPBRFTP - S21 - 18M	DSP BlackRock FTP - Series 21 - 18M
DSPBRFTP - S22 - 14M	DSP BlackRock FTP - Series 22 - 14M
DSPBRFMP - Series 88 - 12.5M	DSP BlackRock FMP - Series 88 - 12.5M
DSPBRFMP - Series 89 - 12M	DSP BlackRock FMP - Series 89 - 12M
DSPBRFMP - Series 91 - 12M	DSP BlackRock FMP - Series 91 - 12M
DSPBRFMP - Series 93 - 12M	DSP BlackRock FMP - Series 93 - 12M
DSPBRFMP - Series 95 - 12M	DSP BlackRock FMP - Series 95 - 12M
	DSP BlackRock Dual Advantage Fund -
DSPBRDAF - S14 - 33M	Series 14 - 33M (Maturity Date 3-May-2016)
	DSP BlackRock Dual Advantage Fund -
DSPBRDAF - S15 - 36M	Series 15 - 36M
	DSP BlackRock Dual Advantage Fund -
DSPBRDAF - S16 - 36M	
DCDDDEMD Corios 103 1314	Series 16 - 36M
DSPBRFMP - Series 103 - 12M	DSP BlackRock FMP - Series 103 - 12M
DSPBRFMP - Series 104 - 12M	DSP BlackRock FMP - Series 104 -12M
	(July 2016 Maturity)
DSPBRFMP - Series 105 - 12M	DSP BlackRock FMP - Series 105 -12M
	(Maturity Date 04-Aug-2016)
DSPBRFMP - Series 107 - 12M	DSP BlackRock FMP - Series 107 -12M
DSI BINI WII SCHOOL TO TEIVI	(Maturity Date 11-Aug-2016)
DSPBRFMP - Series 108 - 12M	DSP BlackRock FMP - Series 108 -12M
DSI BINI WII SCHOS 100 121VI	(Maturity Date 18-Aug-2016)
DSPBRFMP - Series 109 - 12M	DSP BlackRock FMP - Series 109 -12M
D3FBI(1VIF - Series 109 - 12IVI	(Maturity Date 18-Aug-2016)
DSPBRFTP - S31 - 36M	DSP BlackRock FTP - Series 31 - 36M
DCDDDDAE CAZ DEM	DSP BlackRock Dual Advantage Fund -
DSPBRDAF - S17 - 35M	Series 17 - 35M
DCDDDEMAD C 110 1204	DSP BlackRock FMP - Series 110 -12M
DSPBRFMP - Series 110 - 12M	(Maturity Date 29-Aug-2016)
DCDDDEMD Cod 444 431	DSP BlackRock FMP - Series 111 -12M
DSPBRFMP - Series 111 - 12M	(Maturity Date 29-Sep-2016)
DCDDDELAD C : 112 17:	DSP BlackRock FMP - Series 113 -12M
DSPBRFMP - Series 113 - 12M	(Maturity Date 29-Sep-2016)
	DSP BlackRock FMP - Series 115 -12M
DSPBRFMP - Series 115 - 12M	(Maturity Date 29-Sep-2016)
	DSP BlackRock FTP - Series 32 - 24M
DSPBRFTP - S32 - 24M	(Maturity Date 21-Sep-2016)
	DSP BlackRock FMP - Series 117 -12M
DSPBRFMP - Series 117 - 12M	(Maturity Date 29-Sep-2016)
	DSP BlackRock FMP - Series 118 -12M
DSPBRFMP - Series 118 - 12M	
	(Maturity Date 29-Sep-2016)
DSPBRFMP - Series 119 - 12M	DSP BlackRock FMP - Series 119 -12M
	(Maturity Date 29-Sep-2016)
DSPBRDAF - S18 - 34M	DSP BlackRock Dual Advantage Fund -
	Series 18 - 34M
DSPBRDAF - S19 - 36M	DSP BlackRock Dual Advantage Fund -
	Series 19 - 36M
DSPBRFMP - Series 126 - 12M	DSP BlackRock FMP - Series 126 - 12M
23. 2 WII 3CHC3 120 12WI	(Maturity date 28-Nov-2016)
DSPBRFTP - S33 - 24M	DSP BlackRock FTP Series 33 - 24M
251 DIXI 11 - 333 = 241VI	(Maturity Date 1-Dec-2016)
DSPBRFMP - Series 129 - 12M	DSP BlackRock FMP - Series 129 - 12M
TO DIVITALI - DELIES 173 - 1710	(Maturity date 29-Dec-2016)



Short Name	Full Name
DSPBRFMP - Series 130 - 12M	DSP BlackRock FMP - Series 130 - 12M
DSPBRFTP - S36 - 15M	DSP BlackRock FTP - Series 36 - 15M
D3PBKF1P - 330 - 13IVI	(Maturity Date 27-Apr-2017)
DSPBREMP - Series 144 - 12M	DSP BlackRock FMP - Series 144 - 12M
D3FBKFIVIF - 3elles 144 - 12IVI	(Maturity date 20-Feb-2017)
DSPBRFMP - Series 145 - 12M	DSP BlackRock FMP - Series 145 - 12M
DSPBRFTP - S37 - 14M	DSP BlackRock FTP - Series 37 - 14M
D3FBI(ITF - 337 - 14IVI	(Maturity Date 27-Apr-2017)
DSPBREMP - Series 146 - 12M	DSP BlackRock FMP - Series 146 - 12M
D3FBKFIVIF - Selles 140 - 12IVI	(Maturity date 07-Mar-2017)
DSPBRFMP - Series 147 - 3M	DSP BlackRock FMP - Series 147 - 3M
DSPBREMP - Series 148 - 12M	DSP BlackRock FMP - Series 148 - 12M
D3FBI(FIVIF - Series 146 - 121VI	(Maturity Date 07-Mar-2017)
DSPBRFTP - S38 - 25M	DSP BlackRock FTP - Series 38 - 25M
DSPBREMP - Series 149 - 12M	DSP BlackRock FMP - Series 149 - 12M
D3FBINITUIF - Selles 149 - 121VI	(Maturity Date 20-Mar-2017)
DSPBRFMP - Series 150 - 13M	DSP BlackRock FMP - Series 150 - 13M
D3FBKFIVIF - 3elles 130 - 13IVI	(Maturity Date 11-Apr-2017)
DSPBREMP - Series 151 - 12M	DSP BlackRock FMP - Series 151 - 12M
D3FBINTIVIF - Selles 131 - 121VI	(Maturity Date 20-Mar-2017)
DSPBRFMP - Series 152 - 12.5M	DSP BlackRock FMP - Series 152 - 12.5M
DOFUNITION OF SELECTION	(Maturity Date 11-Apr-2017)
DSPBREMP - Series 153 - 12M	DSP BlackRock FMP - Series 153 - 12M
DOFUNITION - Selles 100 - 12IVI	(Maturity Date 27-Mar-2017)
Note:	

Short Name	Full Name
Short Name	DSP BlackRock FMP - Series 154 - 12.5M
DSPBRFMP - Series 154 - 12.5M	
	(Maturity Date 11-Apr-2017)
DSPBRFMP - Series 155 - 12M	DSP BlackRock FMP - Series 155 - 12M
	(Maturity Date 03-Apr-2017)
DSPBREMP - Series 161 - 12M	DSP BlackRock FMP - Series 161 - 12M
	(Maturity Date 27-Apr-2017)
DSPBREMP - Series 162 - 12M	DSP BlackRock FMP - Series 162 - 12M
DSF BIG TVIII SCHOOL TELVI	(Maturity Date 27-Apr-2017)
DSPBRFMP - Series 163 - 12M	DSP BlackRock FMP - Series 163 - 12M
D3FBKFIVIF - 3eries 103 - 12IVI	(Maturity Date 27-Apr-2017)
DSPBREMP - Series 164 - 12M	DSP BlackRock FMP - Series 164 - 12M
DSFBRFIVIF - Series 104 - 12IVI	(Maturity Date 16-May-2017)
DSPBRDAF - S29 - 40M	DSP BlackRock Dual Advantage Fund -
DSPBRDAF - 329 - 40101	Series 29 - 40M
DSPBRFTP - S44 - 36M	DSP BlackRock FTP - Series 44 - 36M
D.C.D.D.D. 4.5 CO.4 D.C.1.4	DSP BlackRock Dual Advantage Fund -
DSPBRDAF - S34 - 36M	Series 34 - 36M
BCBBB 45 CB5 BC14	DSP BlackRock Dual Advantage Fund -
DSPBRDAF - S35 - 36M	Series 35 - 36M
	DSP BlackRock Dual Advantage Fund -
DSPBRDAF - S36 - 36M	Series 36 - 36M
	DSP BlackRock Dual Advantage Fund -
DSPBRDAF - S39 - 36M	Series 39 - 36M
DSPBRFMP - Series 192 - 36M	DSP BlackRock FMP - Series 192 - 36M
DSPBRFMP - Series 195 - 36M	DSP BlackRock FMP - Series 195 - 36M
D3LDIVI IAIL - 261162 132 - 20141	DOL DISCULOCK LIMIL - SELIEZ 182 - 20101

Note:

There is no assurance that the investment objective of the Schemes will be realised.

Significant Accounting Policies:

2.1 Basis of Accounting

The financial statements are prepared on the accrual basis of accounting, under the historical cost convention, as modified for investments, which are 'marked to market'. The financial statements have been prepared in accordance with the Regulations as amended from time to time. The accounting policies have been consistently applied by the fund.

2.2 As per the Securities & Exchange Board of India (SEBI) (Mutual Funds) (Amendment) Regulations, 2012, issued on 21 February, 2012, the Eighth schedule to the regulations was amended to include "Principles of Fair Valuation" which required the mutual funds to value their investments in accordance with the specified overarching principles so as to ensure fair treatment to all investors including existing investors as well as investors seeking to purchase or redeem units of mutual funds in all schemes at all points of time.

In compliance with the said amendments and based upon the valuation methodology suggested by AMFI Committee on Valuation (as a guiding principle) for valuing Debt and Money Market instruments, the Fund has changed the basis of determination of market price for valuation of debt and money market securities, effective April 26, 2012, (refer Note 2.5 Valuation of Investments).

2.3 Determination of Net Asset Value ('NAV')

- The net asset value of the units of the Scheme is determined separately for the units issued under the Plans.
- For reporting multiple net asset values within the portfolio, the Scheme's daily income earned, including realised profit or loss and unrealised gain or loss in the value of investments, and expenses incurred, are allocated to the related plans in proportion to their respective net asset (net assets of previous day plus subscription less redemption for the day) of the plan.

2.4 Unit Capital

Unit Capital represents the net outstanding units as at the Balance Sheet date.

2.5 Investments

a) Accounting for investment transactions

Purchase and sale of Investments are accounted on the date of the transaction at cost and sale price respectively after including all transaction costs as applicable like brokerage, commission, charges paid to Clearing Corporation of India Limited and fees payable or receivable, if any but excluding custodian transaction charges. The front end fee receivable, if any, is reduced from the cost of such investment w.e.f. October 01, 2012 capitalisation of such brokerage and transaction costs incurred for the purpose of execution of trades is restricted to 12 bps in case of cash market transactions and 5 bps in case of derivative transactions. Any cost in excess of the specified limits is charged to the revenue account of the scheme as part of the total expense ratio. Bonus entitlements are recognised as investments on the 'ex-bonus date'.

Rights entitlements are recognised as investments on the 'ex-rights date'.

Valuation of investments


During the year/period, the fund has fairly valued its investments in accordance with the Regulations, as amended from time to time, by using the below mentioned methodology/principles. All investments are marked to market and are stated in the Balance Sheet at their fair value. In valuing the scheme's investments:

Valuation of Equity and Equity Related Securities

Asset Class	Traded / Non-Traded	Basis of Valuation
Equity Shares, Preference Shares, Equity Warrants	Traded	On the valuation day, at the last quoted closing price on the National Stock Exchange (NSE)/ Bombay Stock Exchange (BSE) or other stock exchange, where such security is listed. If not traded on the primary stock exchange, the closing price on the other stock exchange will be considered.
		NSE will be the primary stock exchange.



Asset Class	Traded /	Basis of Valuation
	Non-Traded	
Equity Shares, Preference Shares, Equity Warrants	Non-Traded	 When a security is not traded on any stock exchange, on the date of valuation, then the previous closing price on NSE / any other SE will be used, provided such closing price is not exceeding a period of 30 calendar days.
		2. In all other cases
		a. Equity Shares:
		Based on the latest available Balance Sheet, net worth shall be calculated as follows:
		 i. Net Worth per share = [share capital+ reserves (excluding revaluation reserves) – Misc. expenditure and Debit Balance in P&L A/c] Divided by No. of Paid up Shares. ii. Average capitalisation rate (P/E ratio) for the industry based upon either BSE or NSE data (which should be followed consistently and changes, if any noted with proper justification thereof) shall be taken and discounted by 75% i.e. only 25% of the Industry average P/E shall be taken as capitalisation rate (P/E ratio). Earnings per share of the latest audited annual accounts will be considered for this purpose. iii. The value as per the net worth value per share and the capital earning value calculated as above shall be averaged and further discounted by 10% for ill-liquidity so as to arrive at the fair value per share. iv. In case the EPS is negative, EPS value for that year shall be taken as zero for arriving at capitalised earning. v. In case where the latest balance sheet of the company is not available within nine months from the close of the year, unless the accounting year is changed, the shares
		of such companies shall be valued at zero. vi. In case an individual security accounts for more than 5% of the total assets of the scheme, an independent valuer shall be appointed for the valuation of the said security.
		To determine if a security accounts for more than 5% of the total assets of the scheme, it should be valued by the procedure above and the proportion which it bears to the total net assets of the scheme to which it belongs would be compared on the date of valuation.
		b. Preference Shares: Intrinsic value will be considered.
		c. Equity Warrants / Rights entitlement / partly paid up rights shares: Valuation price will be arrived, after applying appropriate discount (valuation committee
		delegated the power to decide the discount factor), after reducing the exercise price / issuance price from the closing price of the underlying cash equity security.
		d. Demerger: Where at least one resultant company is not immediately listed, valuation price will be worked out by using cum-price, before demerger reduced for quoted price of the listed resultant company(s). OR in case of a demerger pending listing, the resultant company/ ies shall be valued at the intrinsic value arrived at on the date of corporate action.
		 Merger: Valuation of merged entity would be arrived at by summation of previous day's value of the respective companies prior to merger divided by the entitled quantity of the merged entity in cases where the identity of the entities getting merged is lost until the new entity is listed.
		Eg: If Company A and Company B merge to form a new Company C then Company C would be valued at the price equals to A+B.
		In case of a merger where the identity of one entity continues, valuation of merged entity would be at the closing price of the surviving entity.
	Thinly Traded	Eg: If Company A mergers into Company B then merged entity would be valued at the price of Company B being the surviving Company. Policy similar to non-traded Equity Shares.
	,	Definition of thinly traded equity/ equity related security: When trading in an equity/equity related security in a calendar month is both less than INR 5 lacs and the total volume is less than 50,000 shares, it shall be considered as a thinly traded security.
	Unlisted Equity Shares	Unlisted equity shares of a company shall be valued "in good faith" on the basis of the valuation principles laid down below:
		Based on the latest available audited balance sheet, net worth shall be calculated as lower of (i) and (ii) below:
		i. Net worth per share = [share capital plus free reserves (excluding revaluation reserves) minus Miscellaneous expenditure not written off or deferred revenue expenditure, intangible assets and accumulated losses] divided by Number of Paid up Shares. ii. After taking into account the outstanding warrants and options, Net worth per share shall again be calculated and shall be = [share capital plus consideration on exercise of Option/Warrants received/receivable by the Company plus free reserves (excluding revaluation reserves) minus Miscellaneous expenditure not written off or deferred revenue expenditure, intangible assets and accumulated losses] divided by {Number of Paid up Shares plus Number of Shares that would be obtained on conversion/exercise of Outstanding Warrants and Options}



Asset Class	Traded /	Basis of Valuation			
	Non-Traded				
Equity Shares, Preference Shares,	Unlisted Equity Shares	The lower of (i) and (ii) above shall be used for calculation of net worth per share and for further calculation in (c) below.			
Equity Warrants		b. Average capitalisation rate (P/E ratio) for the industry based upon either BSE or NSE data (which should be followed consistently and changes, if any, noted with proper justification thereof) shall be taken and discounted by 75% i.e. only 25% of the Industry average P/E shall be taken as capitalisation rate (P/E ratio). Earnings per share of the latest audited annual accounts will be considered for this purpose.			
		c. The value as per the net worth value per share and the capital earning value calculated as above shall be averaged and further discounted by 15% for illiquidity so as to arrive at the fair value per share.			
		The above methodology for valuation shall be subject to the following conditions:			
		i. All calculations as aforesaid shall be based on audited accounts.			
		ii. In case where the latest balance sheet of the company is not available within nine months from the close of the year, unless the accounting year is changed, the shares of such companies shall be valued at zero.			
		iii. If the net worth of the company is negative, the share would be marked down to zero.			
		iv. In case the EPS is negative, EPS value for that year shall be taken as zero for arriving at capitalised earning.			
		v. In case an individual security accounts for more than 5% of the total assets of the scheme, an independent valuer shall be appointed for the valuation of the said security. To determine if a security accounts for more than 5% of the total assets of the scheme, it should be valued in accordance with the procedure as mentioned above on the date of valuation.			
		At the discretion of the AMC and with the approval of the trustees, an unlisted equity share may be valued at a price lower than the value derived using the aforesaid methodology.			
Futures & Options	Traded	On the valuation day, at the closing price provided by the respective stock exchanges.			
	Non-Traded	When a security is not traded on the respective stock exchange on the date of valuation, then the settlement price / any other derived price provided by the respective stock exchange.			
Qualified Institutional Placement (QIP) / Follow on Public Offer (FPO)/ Initial Public Offer (IPO)	Recognition and value	valuation would start from the date of Allotment.			
Valuation of Convertible Debentures/ Bonds	The non-convertible The convertible comequity derivative. If, instrument which is tradability, time valu	retrible debentures and bonds, the non-convertible and convertible components shall be valued separately. Ible component (Debt) should be valued on the same basis as would be applicable to a debt instrument. component (Equity) should be valued on the same basis as would be applicable to an equity instrument/. If, after conversion the resultant equity instrument would be traded pari passu with an existing equity in is traded, the value of the latter instrument can be arrived at after an appropriate discount for non-value, volatility etc. of the equity instrument during the period preceding the conversion. While valuing is, the fact whether the conversion is optional should also be factored in.			

II. Valuation of Debt Securities

	Category	Policy
For securities with residual maturity <= 60 days: (including Government Securities, Treasury Bills, Cash Management Bills, State Development Loans, etc.)	Traded Non-traded Assets	At weighted average YTM A security will qualify as traded security if: • For securities with residual maturity <= 60 days: At least five trades and aggregate volume of INR 250 crore face value or more on a public platform. Note: • Outlier trades, if any, will be ignored after suitable justification by Valuation Committee. • Assets to be amortised on straight line amortisation as long as their valuation remains within ±0.10% band of the price derived from the reference rate for each bucket (reference rate for every 15-day bucket will be provided by AMFI appointed agencies (currently CRISIL and ICRA)). • In case of amortised value falling outside the above band, the YTM of the asset will have to be adjusted in order to bring the price within the ±0.10% band with suitable justification.
For securities with residual maturity > 60 days: (including Government Securities, Treasury Bills, Cash Management Bills, State Development Loans, etc.)	At valuation prices p	provided by AMFI appointed agencies (currently CRISIL and ICRA) [refer note 2(c) and 4]



	Policy
Inter-scheme Transfers	For Fixed Income Securities (excluding Government Securities, Treasury Bills, Cash Management Bills, State Development Loans, etc.) Inter-scheme will be done at the weighted average YTM of all trades for same or similar security on a public platform with minimum traded lot of INR 25 crore of face value at the time of inter-scheme.
	Criteria for identifying the similar securities:
	Similar security should be identified by the following waterfall logic:
	1. Same issuer with maturity date within ± 5 days of maturity date of security for inter- scheme transfer shall be considered first. If no such instance is available, then Step 2 to be followed:
	• Eg: For inter-scheme transfer of Canara Bank CD maturing on 15-Jun-2014, all secondary market trades of Canara Bank CD maturing within 10-Jun-2014 to 20-Jun-2014 will be considered first.
	2. Similar security from a different issuer within the same category (PSU Bank, Private Bank or Financial Institution etc.) and similar credit rating, with maturity date within ± 5 days of maturity date of security considered for inter-scheme transfer.
	Eg: For inter-scheme transfer of Canara Bank CD maturing on 15-Jun-2014, all secondary market trades of similar public sector bank CDs maturing within 10-Jun-2014 to 20-Jun-2014 will be considered.
	3. Provided the maturity dates are within the same calendar quarter.
	Note:
	Outlier trades, if any, should be ignored after suitable justification by Valuation Committee.
	In case no data point available for a security, in accordance with above principles: Inter-Scheme valuation will be at previously valued YTM.
	For Government Securities, Treasury Bills, Cash Management Bills, State Development Loans, etc.
	Inter-scheme done would be at the last traded YTM on NDS-OM at the time of inter-scheme. In case of no trade on NDS-OM at the time of inter-scheme, previous day's YTM will be considered.
Self-Trades	A self-traded security (including interscheme) having a single trade with face value of at least INR 5 crore, will be recognised at weighted average YTM for valuation across all schemes for securities with residual maturity <= 60 days in case the same is not traded on a Public Platform.
Treatment of Non- Performing Assets	An "asset" shall be classified as non-performing, if the interest and/or principle amount have not been received or remained outstanding for one quarter from the day such income / installment has fallen due. The provisions to be made for a Non-Performing Assets (NPA) would be in accordance with SEBI Circular No. MFD/CIR/8/92/2000 dated September18, 2000, SEBI Circular No. MFD/CIR/8(a)/104/2000 dated October 03, 2000 and SEBI Circular No. MFD / CIR / 14 / 088 / 2001 dated March 28, 2001 as amended from time to time.

Notes:

- 1. Public Platform refers to:
 - a) Clearcorp Dealing Systems (India) Ltd. (CDSIL), NSE OTC & BSE WDM:
 - For Commercial Papers and Certificate of Deposits

Clearcorp Dealing Systems (India) Ltd. (CDSIL)


For corporate bonds / debentures and securitized debts order of preference for the Public Platforms for consideration would be as follow: NSE OTC

BSE WDM

- b) NDS-OM: For Government Securities, Treasury Bills, Cash Management Bills, State Development Loans, etc.
- 2. Following assets will be valued at cost plus accruals / amortisation:
 - a) Bank Fixed Deposits
 - b) CBLO / Reverse Repo
 - c) New Security (security not forming part of the universe covered by AMFI appointed agencies (currently CRISIL and ICRA)) on the day of purchase) on the day of purchase, in case the same is not traded on a Public Platform (refer note below) and the following non-business days. A security will qualify as traded security if:
 - For securities with residual maturity >1 Year: At least two trades and aggregate volume of INR 25 crores face value or more on a public platform.
 - For securities with residual maturity <= 1 Year: At least five trades and aggregate volume of INR 250 crores face value or more on a public
- 3. Weighted average YTM shall be rounded up to two digits after decimal point.
- 4. Securities with Put/Call Options:
 - a) Securities with Put option/(s): Once the option is exercised the security would be valued to Put date (being the deemed maturity date) and would follow the valuation principles as applicable for securities with residual maturity <= 60 days (in case the residual maturity is <= 60 days) ignoring the prices provided by AMFI appointed agencies (currently CRISIL and ICRA). In case of securities with residual maturity > 60 days, the securities shall be valued on the basis of guidelines provided by the Valuation Committee.
 - Securities with Call option/(s): Once the option is exercised the security would be valued to Call date (being the deemed maturity date) and would follow the valuation principles as applicable for securities with residual maturity <= 60 days (in case the residual maturity is <= 60 days) ignoring the prices provided by AMFI appointed agencies (currently CRISIL and ICRA). In case of securities with residual maturity > 60 days, the securities shall be valued on the basis of guidelines provided by the Valuation Committee.

III. Valuation of Mutual Fund Units

Category	Policy
	As per guidelines issued by AMFI Mutual Fund Units listed and traded on exchanges (NSE & BSE) would be valued at closing traded price as on the valuation date.
	Unlisted Mutual Fund Units and listed but not traded Mutual Fund Units would be valued at the NAV as on the valuation day.
Overseas Mutual Fund	This would be valued at the NAV as on the valuation day.



DSP BLACKROCK MUTUAL FUND

SCHEDULES FORMING PART OF THE BALANCE SHEET AS AT MARCH 31, 2016/MATURITY DATE AND THE REVENUE ACCOUNT FOR THE YEAR/PERIOD APRIL 01, 2015 / LAUNCH DATE OF THE SCHEME TO MARCH 31, 2016/MATURITY DATE

IV. Valuation of foreign securities including ADR/GDR

Category	Policy
Traded	Foreign securities shall be valued based on the last quoted closing prices at the Overseas Stock Exchange on which the respective securities are listed. However, the AMC shall select the Primary stock exchange prior to transacting in any scheme in case a security is listed on more than one stock exchange and the reasons for the selection will be recorded in writing. Any subsequent change in the reference stock exchange used for valuation will be necessarily backed by reasons for such change being recorded in writing by the AMC and approved by the Valuation Committee. However, it case of extra ordinary event in other markets post the closure of the relevant markets, the AMC shall value the security at suitable fair value as determined by the Valuation Committee.
	When on a particular valuation day, a security has not been traded on the selected stock exchange; the value at which i is traded on another stock exchange or last quoted closing price on the selected stock exchange shall be used provided such date is not more than thirty days prior to the valuation date.
	Due to difference in time zones of different markets, in case the closing prices of securities are not available within a given time frame to enable the AMC to upload the NAV for a Valuation Day, the AMC may use the last available traded price/ previous day's price for the purpose of valuation. The use of the closing price / last available traded price for the purpose of valuation will also be based on the practice followed in a particular market.
	On valuation date, all assets and liabilities in foreign currency shall be valued in Indian Rupees at the RBI reference rate as at the close of banking hours on the relevant business day in India.
Non-Traded	Non-traded ADR/GDRs shall be valued after considering prices/ issue terms of underlying security. Valuation Committee shall decide the appropriate discount for illiquidity. Non traded foreign security shall be valued by AMC at fair value after considering relevant factors on case to case basis.

V. Foreign currency translation

Initial recognition

Foreign currency transactions are recorded in the reporting currency, by applying to the foreign currency amount the exchange rate between the reporting currency and the foreign currency at the date of the transaction.

Conversion

Foreign currency monetary items are reported using the Reserve Bank of India (RBI) exchange rate prevalent on the valuation date / date of the transaction.

Exchange differences

Exchange differences arising on the settlement of monetary items or on reporting monetary items of the scheme at rates different from those at which they were initially recorded during the year, or reported in previous financial statements, are recognised as income or as expenses in the year in which they arise.

The net unrealised appreciation / depreciation in the value of investments is determined separately for each category of investments. The change in net unrealised gain/loss, if any, between two balance sheet dates is recognized in the revenue account and thereafter the net unrealised gain, if any, is transferred to the unrealised appreciation reserve.

Changes in determination of fair valuation:

During the year / period ended March 31, 2016/Maturity date the fund has not changed its basis for determination of fair value for the security categories.

2.6 Equity derivatives

- Initial margin paid against equity derivatives is accounted as current assets.
- In case of Options, premium paid is marked to market based on the last available quote on NSE and the balance marked to market amount is treated as liability/ asset till the position is expired / squared off / assigned.
- Open position of exchange traded equity derivatives (ETED) are marked-to-market on daily basis at the closing prices provided by the respective stock exchanges.
- Realised gain / loss on closure / expiry of ETED are accounted as realised gain/loss on investments.

2.7 Revenue recognition

- a. Income on investments is recognised on accrual basis except where there is uncertainty about ultimate recovery/realisation. Such income is recognised when the uncertainty is resolved.
- b. For quoted shares/mutual fund units, the dividend income earned by a scheme is recognised on the date the shares/mutual fund units are quoted on an exdividend basis. For investments in shares/mutual fund units, which are not quoted on the stock exchanges, the dividend income is recognised on the date of declaration.
- c. Interest income is recognised on an accrual basis (interest paid for the period from the last interest due date up to the date of purchase, is not treated as a cost of purchase, but debited to interest accrued but not due account. Similarly, interest received at the time of sale for the period from the last interest due date up to the date of sale is not treated as an addition to sale value but credited to interest accrued but not due account). In respect of discounted securities, the discount to redemption value is amortised and recognised as interest income equally over the period to redemption.
- d. Profit or loss on sale of investments is recognised on the trade date and is determined on the basis of the weighted average cost method.

2.8 Expenses

- a. All expenses are accounted for on accrual basis.
- b. New Fund offer expenses: New Fund offer expenses for the Schemes were borne by the AMC.

2.9 Cash and cash equivalents

Cash and cash equivalents include balances with banks in current accounts, deposits placed with banks (with an original maturity of up to three months) and collateralised lending (including reverse repurchase transactions).

B. Dividend distribution :

Income distribution during the financial year was made from the distributable surplus of year's / period's earnings and accumulated reserves of earlier years.

4. Investments:

Investments of the schemes, except for Government Securities, are registered in the name of the Schemes/Trustees for the benefits of the schemes' unit holders.
 Investments in Government Securities are held in the name of the fund.



Investments made in companies which have invested more than five percent of the net asset value of the Schemes of DSP BlackRock Mutual Fund in terms of Regulation 25 (11):

- Investment in Companies includes investment in immediate subsidiaries.
- Purchases represents purchases (including inter scheme transactions) made during the year/period prescribed under regulation 25(11).
- Value represents closing market value of investments as on March 31, 2016/Maturity Date.


Investments made in companies which have invested more than five percent of the net asset value of the Schemes of DSP BlackRock Mutual Fund in terms of Regulation 25 (11)

2015-2016

		Investing Schemes (₹ in Crores)										
Company Name	Schemes Invested in by Company	Data	DSPBRDAF - S11 - 36M	DSPBRDAF - S13 - 35M	DSPBRDAF - S14 - 33M	DSPBRDAF - S19 - 36M	DSPBRDAF - S3 - 36M	DSPBRDAF - S34 - 36M	DSPBRDAF - S35 - 36M	DSPBRDAF - 536 - 36M	DSPBRDAF - 539 - 36M	DSPBRRGESS - Series 1
Britannia Industries Limited	DSPBRBPDF, DSPBRUSTF	Sum of Purchase Sum of Value	-	-	-	-	-	-	-		0.21	-
IDFC Limited (includes following subsidiary: IDFC Primary Dealership Company Limited)	DSPBRLF	Sum of Value	-	-	-	2.53	0.69	10.01	19.93	13.94	-	2.08
Infosys Limited	DSPBRLF	Sum of Purchase Sum of Value	-	-	-	2.22	-	-	-	-	0.28	1.07
ITC Limited	DSPBRLF	Sum of Purchase Sum of Value	-	-	-	-	-	-	-	-	-	0.77
Maruti Suzuki India Limited	DSPBRFMP - Series 163 - 12M, DSPBRSBF	Sum of Purchase Sum of Value	-	-	-	1.92	-	-	-	-	0.44	1.62
Multi Commodity Exchange of India Limited	DSPBRUSTF	Sum of Purchase Sum of Value	-	-	-	-	0.26	-	-	-	-	-
National Bank for Agriculture and Rural Development	DSPBRLF	Sum of Purchase Sum of Value	14.85	9.90	-	-	-	-	-	-	7.02 3.52	-
Reliance Industries Limited (includes following subsidiary: Reliance Jio Infocomm Limited)	DSPBRBPDF, DSPBRIOF, DSPBRLF, DSPBRSBF, DSPBRSTF	Sum of Purchase Sum of Value	-	-	-	-	-	-	-	-	0.10	3.95
Small Industries Development Bank of India	DSPBRLF	Sum of Purchase Sum of Value	-	-	-	-	-	-	-	-	3.50 3.52	-
State Bank of India (includes following subsidiaries: State Bank of Bikaner and Jaipur, State Bank of Patiala, SBI Cards & Payment Services Private Limited)	DSPBRLF	Sum of Purchase Sum of Value	-	-	6.95	-	-	-	-	-	0.28	1.15
Tata Consultancy Services Limited	DSPBRLF	Sum of Purchase Sum of Value	-	-	-	-	-	-	- -	-	0.28	4.05
Wipro Limited	DSPBRLF	Sum of Purchase Sum of Value	-	-	-	-	-	-	-	-	-	1.23

2014-2015

			Investing Schemes (₹ in Crores)										
Company Name	Schemes Invested in by Company	Data	DSPBRDAF - S1 - 36M	DSPBRDAF - S2 - 36M	DSPBRDAF - S3 - 36M	DSPBRDAF - S4 - 36M	DSPBRDAF - S5 - 36M	DSPBRRGESS - Series 1	DSPBRDAF - S13 - 35M	DSPBRDAF - S15 - 36M	DSPBRDAF - S19 - 36M	DSPBR3YCEEF	DSPBRDAF - S35 - 36M
	DSPBRFMP - Series 151 -	Sum of Purchase	-	-	0.21	-	-	-	-	-	-	-	-
Bajaj Auto Limited	12M, DSPBRFMP - Series 152- 12.5M, DSPBRFTP - S36 - 15M, DSPBRFTP - S37 - 14M, DSPBRLF	Sum of Value	-	-	-	-	-	-	-	-	0.27	-	-
Bajaj Finserv Limited (includes following subsidiary: Bajaj Finance Limited)		Sum of Purchase	-	-	0.15	-	-	0.92	-	-	-	-	10.00
	DSPBRFMP - Series 153 - 12M	Sum of Value	-	-	-	-	-	0.89	-	-	-	-	10.01



						Invest	ting Sc	hemes	(₹ in C	rores)			
Company Name	Schemes Invested in by Company	Data	DSPBRDAF - S1 - 36M	DSPBRDAF - S2 - 36M	DSPBRDAF - S3 - 36M	DSPBRDAF - S4 - 36M	DSPBRDAF - S5 - 36M	DSPBRRGESS - Series 1	DSPBRDAF - S13 - 35M	DSPBRDAF - S15 - 36M	DSPBRDAF - S19 - 36M	DSPBR3YCEEF	DSPBRDAF - S35 - 36M
	DSPBRFMP - Series 154 -	Sum of Purchase	-	-	-	-	-	0.58	-	-	-	-	
Bosch Limited	12.5M, DSPBRFMP - Series 155 - 12M	Sum of Value	-	-	-	-	-	-	-	-	-	-	-
Cairn India Limited	DSPBR FMP - Series 95 - 12M, DSPBRFMP - Series 103 - 12M, DSPBRFMP - Series 104- 12M, DSPBRFMP - Series 144- 12M, DSPBRFTP - S36 - 15M	Sum of Purchase Sum of Value	-	-	-	-	-	0.89	-	-	-	-	-
Cummins India Limited	DSPBRFMP - Series 145 - 12M	Sum of Purchase	-	-	-	-	-	0.53	-	-	-	-	-
		Sum of Value	-	-	-	-	-	0.61	-	-	-	-	-
Dr. Reddy's Laboratories Limited	DSPBRFMP - Series 153 - 12M	Sum of Purchase	-	-	0.90	-		1.08	-	-	-	-	_
,	5. 51(1VII 5CHC5 155 12IVI	Sum of Value	-	-	-	-	-	0.50	-	-	-	-	-
Hindalco Industries Limited	DSPBRCM10YGF	Sum of Purchase Sum of Value	-	-	-	-	-	0.56	-	-	-	-	_
		Sum of Purchase	-	-	-	-	-	-	-	-	0.72	-	-
Idea Cellular Limited	DSPBRLF	Sum of Value	-	-	-	-	-	-	-	-	0.72	-	-
		Sum of Purchase	_	_	-	-	_	4.40	_	-	_	_	-
Infosys Limited	DSPBRLF, DSPBRMMF	Sum of Value						4.40		-	-	-	_
Mahindra & Mahindra Limited		Sum of Purchase	-	_			-	0.81	_	-	-	-	
(includes following subsidiary: Mahindra & Mahindra Financial Services Limited)	DSPBRLF	Sum of Value	-	-	-	-	-	-	-	-	-	-	-
	DSPBRFMP - Series 163 -	Sum of Purchase	-	-	1.50	-	-	4.48	-	-	0.82	-	-
Maruti Suzuki India Limited	12M, DSPBRFMP - Series 95 - 12M, DSPBRFMP - Series 108-12M, DSPBRFMP - Series 109 - 12M, DSPBRFMP - Series 130 - 12M, DSPBRFMP- Series 146 - 12M, DSPBRFMP- Series 149 - 12M, DSPBRFMP- Series 151 - 12M, DSPBRSBF	Sum of Value	-	-	1.75		-	2.38	-	-	1.91	-	-
Multi Commodity Exchange of	DSPBRFMP - Series 145 - 12M	Sum of Purchase	-	-	0.19		-	-	-	-	-	-	
India Limited	22.2 36.163 1.13 12.141	Sum of Value	-	-	0.18	-	-	-	-	-	-	-	-
National Bank for Agriculture	DSPBRLF	Sum of Purchase	-	-	-	-	-	-	-	-	-	-	-
and Rural Development	ווט וכט וועו	Sum of Value		-	-	15.02	15.03	-	5.01	3.55	-		-
Oriental Bank of Commerce	DSPBRLF, DSPBRMMF	Sum of Purchase Sum of Value	14.91	14.91	-	_	-	-	-	-		25.16 16.48	-
Pidilite Industries Limited	DSPBRFTP - S37 - 14M	Sum of Purchase	-	-	-	-	-	-	-	-	0.57	-	-
ridinte ilidustries Limited	D3FDINFIF - 337 - 14IVI	Sum of Value	-	-	-	-	-	-	-	-	-	-	-
Punjab National Bank	DSPBRMMF	Sum of Purchase	-	-	-	-	-	0.02	-	-	-	-	
Tanjab National bank		Sum of Value	-	-	-	-	-	0.13	-	-	-	-	-



						Invest	ing Sc	hemes	(₹ in C	rores)			
Company Name	Schemes Invested in by Company	Data	DSPBRDAF - S1 - 36M	DSPBRDAF - S2 - 36M	DSPBRDAF - S3 - 36M	DSPBRDAF - S4 - 36M	DSPBRDAF - S5 - 36M	DSPBRRGESS - Series 1	DSPBRDAF - S13 - 35M	DSPBRDAF - S15 - 36M	DSPBRDAF - S19 - 36M	DSPBR3YCEEF	DSPBRDAF - S35 - 36M
Reliance Industries Limited	DSPBRLF, DSPBRFTP - S37 - 14M, DSPBRFMP - Saries 95 - 12M, DSPBRFMP - Series 95 - 12M, DSPBRFMP - Series 155 - 12M, DSPBRFMP - Series 153- 12M, DSPBRFMP - Series 152- 12.5M, DSPBRFMP - Series 151- 12.5M, DSPBRFMP - Series 151- 12M, DSPBRFMP - Series 151 - 12M, DSPBRFMP- Series 149 - 12M, DSPBRFMP- Series 149 - 12M, DSPBRFMP- Series 146 - 12M, DSPBRFMP - Series 130 - 12M, DSPBRFMP - Series 117 - 12M, DSPBRFMP - Series 113 - 12M, DSPBRFMP - Series 109 - 12M, DSPBRFMP - Series 108 - 12M, DSPBRFMP - Series 107- 12M, DSPBRFMP - Series 107- 12M, DSPBRFMP - Series 107- 12M, DSPBRFMP - Series 108 - 12M, DSPBRFMP - Series 107- 12M, DSPBRFMP - Series 107- 12M, DSPBRFMP - Series 108 - 12M, DSPBRFMP - Series 103 - 12M, DSPBRSTF, DSPBRIOF, DSPBRSBF	Sum of Purchase Sum of Value			-		-	-	-				-
State Bank of India		Sum of Purchase	-	-	-	-	-	6.56	-	-	0.95	-	-
(includes following subsidiary: State Bank of Bikaner and Jaipur, State Bank of Hyderabad, State Bank of Mysore, State Bank of Patiala, State Bank of Travancore)	DSPBRLF	Sum of Value				-	-	4.38				-	-
Sun Pharmaceuticals Industries	DSPBR FMP - Series 110 -	Sum of Purchase	-	-	-	-	-	3.54	-	-	-	-	-
Limited	12M	Sum of Value	-	-	-	-	-	-	-	-	-	-	-
Tata Consultancy Services Limited	DSPBRLF	Sum of Purchase Sum of Value	-	-	0.06	-	-	4.74	-	-	1.22	-	-
Tata Steel Limited	DSPBRLF	Sum of Purchase Sum of Value	-	-	8.50	1.50	10.00	0.08	-	-	-	-	-


Note: The Investment Manager is of the opinion that the investments are made by the schemes in such companies since they are perceived as fundamentally strong and posses a high potential for growth. Further, investments in fixed income instruments issued by the aforesaid companies would yield attractive returns commensurate with the risks associated with the issuer.

2. Unrealised gain/Loss:

As at March 31, 2016/Maturity date:

Amount in ₹

Calcana Nama	Equity Shares	Bonds & D	Bonds & Debentures						
Scheme Name	Listed or awaiting listing	Listed or awaiting listing	Private placement / unlisted	Certificate of Deposits (CD)					
DSPBRDAF - S11 - 36M	-	-	-	(69,837)					
DSPBRDAF - S13 - 35M	-	-	-	(53,698)					
DSPBRDAF - S14 - 33M	-	-	-	(44,349)					
DSPBRDAF - S15 - 36M	-	(3,846,981)	-	58,562					
DSPBRDAF - S16 - 36M	-	475,550	-	111,351					
DSPBRDAF - S17 - 35M	-	10,949,796	-	(23,519)					
DSPBRDAF - S18 - 34M	-	6,191,008	-	100,792					
DSPBRDAF - S19 - 36M	37,092,180	598,700	-	17,597					
DSPBRDAF - S29 - 40M	-	8,990,715	-	58,742					
DSPBR3YCEEF	171,406,325	-	-	-					
DSPBRDAF - S34 - 36M	-	(3,947,720)	(574,086)	-					
DSPBRDAF - S35 - 36M	-	(4,971,720)	-	-					
DSPBRDAF - S36 - 36M	-	(4,332,856)	(251,110)	-					
DSPBRDAF - S39 - 36M	(583,461)	413,385	-	-					



6.1	Equity Shares	Bonds & D	Pebentures	Money Market Instruments
Scheme Name	Listed or awaiting listing	Listed or awaiting listing	Private placement / unlisted	Certificate of Deposits (CD)
DSPBRDAF - S1 - 36M	-	-	-	-
DSPBRDAF - S2 - 36M	-	300	-	(34)
DSPBRDAF - S3 - 36M	43,015,583	(433,695)	-	(27,013)
DSPBRDAF - S4 - 36M	-	(2,973,965)	-	11,779
DSPBRDAF - S5 - 36M	-	(3,066,490)	-	191,094
DSPBRDAF - S11 - 36M	-	725,615	-	183,663
DSPBRRGESS - Series 1	104,951,139	-	-	-
DSPBRDAF - S13 - 35M	-	1,465,485	-	59,385
DSPBRDAF - S14 - 33M	-	(2,185,903)	-	111,506
DSPBRDAF - S15 - 36M	-	(5,665,983)	-	(1,682)
DSPBRDAF - S16 - 36M	-	546,350	-	8,499
DSPBRDAF - S17 - 35M	-	13,999,850	-	(1,682)
DSPBRDAF - S18 - 34M	-	10,423,750	-	(3,365)
DSPBRDAF - S19 - 36M	58,427,020	5,213,490	-	4,712
DSPBRDAF - S29 - 40M	-	12,090,135	-	-
DSPBR3YCEEF	145,001,225	-	-	-
DSPBRDAF - S34 - 36M	-	176,550	(374,284)	-
DSPBRDAF - S35 - 36M	-	2,005,824	-	(9)
DSPBRDAF - S36 - 36M	-	1,176,861	129,164	-

Investment in the group companies of the sponsors

Investments made by the scheme

As of March 31, 2016/Maturity Date: NIL

As of March 31, 2015/Maturity Date: NIL

Investments made by other schemes

As of March 31, 2016/Maturity Date: NIL As of March 31, 2015/Maturity Date: NIL

Investment Management and Trusteeship fees:

Investment management fees (excluding service tax and education cess) have been charged by the schemes pursuant to an agreement with AMC, as under: 2015-2016

Scheme	Rate	Scheme	Rate
DSPBRDAF - S2 - 36M	0.02%	DSPBRDAF - S17 - 35M	1.05%
DSPBRDAF - S3 - 36M	1.45%	DSPBRDAF - S18 - 34M	1.31%
DSPBRDAF - S4 - 36M	1.29%	DSPBRDAF - S19 - 36M	1.31%
DSPBRDAF - S5 - 36M	1.28%	DSPBRDAF - S29 - 40M	1.58%
DSPBRDAF - S11 - 36M	0.94%	DSPBR3YCEEF	1.98%
DSPBRRGESS - Series 1	2.19%	DSPBRDAF - S34 - 36M	1.49%
DSPBRDAF - S13 - 35M	1.16%	DSPBRDAF - S35 - 36M	1.63%
DSPBRDAF - S14 - 33M	1.03%	DSPBRDAF - S36 - 36M	1.56%
DSPBRDAF - S15 - 36M	1.05%	DSPBRDAF - S39 - 36M	1.73%
DSPBRDAF - S16 - 36M	1.05%		

2014-2015

Scheme	Rate	Scheme	Rate
DSPBRDAF - S1 - 36M	1.79%	DSPBRDAF - S16 - 36M	1.03%
DSPBRDAF - S2 - 36M	1.25%	DSPBRDAF - S17 - 35M	1.02%
DSPBRDAF - S3 - 36M	1.29%	DSPBRDAF - S18 - 34M	1.29%
DSPBRDAF - S4 - 36M	1.30%	DSPBRDAF - S19 - 36M	1.29%
DSPBRDAF - S5 - 36M	1.30%	DSPBRDAF - S29 - 40M	1.62%
DSPBRDAF - S11 - 36M	0.94%	DSPBR3YCEEF	1.95%
DSPBRRGESS - Series 1	2.18%	DSPBRDAF - S34 - 36M	1.54%
DSPBRDAF - S13 - 35M	1.16%	DSPBRDAF - S35 - 36M	1.70%
DSPBRDAF - S14 - 33M	1.03%	DSPBRDAF - S36 - 36M	1.30%
DSPBRDAF - S15 - 36M	1.03%		

Note:

- Rate represents average rate in percentage per annum charged on daily average net assets from April 01, 2015/Launch Date of the Scheme to March 31, 2016/
- Clause 52 of the SEBI Mutual Funds Regulations 1996, which prescribed ceiling on management fee, is amended and accordingly w.e.f. October 01, 2012 management fee charged to schemes is subject to a limit of total expense ratio (TER), i.e. no separate limit for management fee.

The Fund has accrued trusteeship fees aggregating ₹ 11,979,460 (previous year ₹ 94,44,753) for the year ended March 31, 2016 in accordance with the original Trust Deed dated December 16, 1996 as amended by Supplementary Trust Deeds dated December 23, 1999, March 27, 2000, September 20, 2005, November 03, 2008, July 01, 2014 and January 11, 2016. The trusteeship fees have been allocated between the schemes in proportion to the net assets of the schemes. The Trusteeship fees are subject to a maximum of 0.02% of the average net assets per annum.



- 6. Details of Transactions with Associates in Terms of Regulation 25(8):
 - Disclosure regarding payment of commission for distribution of units and payment of brokerage for securities transactions pursuant to SEBI Circular No. SEBI/IMD/ CIR No. 18/198647/2010 dated March 15, 2010 :
 - Brokerage paid to associates/related parties/group companies of Sponsor/Asset Management Company (AMC)

	1 • • •		April 01, 2014/Launch Date to March 31, 2015/	
Name of associate/ related parties/ group companies of Sponsor/AMC Nature of Association Nature of Relation	Value of transaction (in ₹ Crore & % of total value of transaction of the	Brokerage (₹ Crore & % of total brokerage paid by the fund)	Value of transaction (in ₹ Crore & % of total value of transaction of the	ty Date Brokerage (₹ Crore & % of total brokerage paid by the fund)
<u> </u>	fund)	l	fund)	

Commission paid to associates/related parties/group companies of Sponsor/ Asset Management Company (AMC)

		April 01, 2015/Launch D	Date to March 31, 2016/	April 01, 2014/Launch Date to March 31, 2015/		
Name of associate/		Maturity Date		Maturity Date		
related parties/ group	Nature of Association /	Business given	Commission paid	Business given	Commission paid	
companies of Sponsor/	Nature of Relation	(₹ Crore & % of total	(₹ Crore & % of total	(₹ Crore & % of total	(₹ Crore & % of total	
AMC		business received by	commission paid by	business received by	commission paid by	
		the fund)	the fund)	the fund)	the fund)	
Mahindra & Mahindra	Associate	264.75 (0.08%)	0.06 (0.03%)	250.80 (0.07%)	0.04 (0.02%)	
Financial Services Limited	Associate	204.73 (0.06%)	0.06 (0.03%)	230.80 (0.07%)	0.04 (0.02 %)	
Bajaj Finance Limited	Associate	0.08 (0.00%)	0.00* (0.00%)	0.02 (0.00%)	0.00* (0.00%)	

^{*} amount is less than ₹ 50,000.

Note:

- Commission on distribution and sale of units paid / payable represents the amount paid / payable for the year / period and does not necessarily reflect the amount charged to the scheme's revenue account.
- Underwriting obligations undertaken by the Schemes with respect to issue of securities by associate companies during the year / period: Nil
- Devolvement during the year / period: Nil
- Subscription by the Schemes in the issues lead managed by associate companies during the year / period: Nil
- Subscription to any issue of equity or debt on private placement basis where the sponsor or its associate companies have acted as arranger or manager during the year / period: Nil

7. The aggregate value of investments purchased and sold (including redeemed) during year / period and these amounts as a percentage of average daily net assets are as follows:

2015-2016

	Purchase	Sale	Purchase as % to average daily	Sale as % to average daily
Scheme Name	(Amount in ₹)	(Amount in ₹)	net assets	net assets
	2015-2016	2015-2016	2015-2016	2015-2016
DSPBRDAF - S2 - 36M	-	1,050,000,000	0.00%	94.98%
DSPBRDAF - S3 - 36M	256,112,494	949,764,152	34.53%	128.07%
DSPBRDAF - S4 - 36M	187,126,302	1,434,897,475	14.17%	108.63%
DSPBRDAF - S5 - 36M	2,136,564,876	3,629,622,278	136.19%	231.36%
DSPBRDAF - S11 - 36M	1,819,800,503	2,756,339,998	146.55%	221.96%
DSPBRRGESS - Series 1	546,513,148	1,100,054,466	91.86%	184.91%
DSPBRDAF - S13 - 35M	1,315,135,369	1,845,401,196	164.77%	231.20%
DSPBRDAF - S14 - 33M	1,058,103,058	1,639,010,108	133.10%	206.18%
DSPBRDAF - S15 - 36M	173,949,819	140,843,625	19.41%	15.72%
DSPBRDAF - S16 - 36M	321,165,990	279,836,485	33.03%	28.78%
DSPBRDAF - S17 - 35M	117,932,917	92,866,565	20.34%	16.02%
DSPBRDAF - S18 - 34M	301,620,310	267,335,910	41.82%	37.06%
DSPBRDAF - S19 - 36M	180,360,155	145,592,163	25.62%	20.68%
DSPBRDAF - S29 - 40M	73,947,358	10,000,000	7.08%	0.96%
DSPBR3YCEEF	2,122,952,061	1,558,984,482	31.45%	23.10%
DSPBRDAF - S35 - 36M	51,000,000	50,000,000	3.83%	3.76%
DSPBRDAF - S36 - 36M	35,453,755	45,057,160	3.75%	4.77%
DSPBRDAF - S39 - 36M	238,392,345	9,445,652	99.15%	3.93%

2014-2015

	Purchase	Sale	Purchase as % to average daily	Sale as % to average daily
Scheme Name	(Amount in ₹)	(Amount in ₹)	net assets	net assets
	2014-2015	2014-2015	2014-2015	2014-2015
DSPBRDAF - S1 - 36M	1,898,191,105	2,762,393,935	145.77%	212.14%
DSPBRDAF - S2 - 36M	2,722,130,227	2,364,315,789	250.53%	217.59%
DSPBRDAF - S3 - 36M	425,388,657	388,584,535	60.56%	55.32%
DSPBRDAF - S4 - 36M	70,552,235	39,476,225	5.54%	3.10%
DSPBRDAF - S5 - 36M	252,955,235	240,072,235	16.74%	15.89%
DSPBRDAF - S11 - 36M	266,043,155	221,600,195	19.32%	16.09%
DSPBRRGESS - Series 1	855,766,445	860,421,811	146.40%	147.20%

Scheme Name	Purchase (Amount in ₹)	Sale (Amount in ₹)	Purchase as % to average daily net assets	Sale as % to average daily net assets
	2014-2015	2014-2015	2014-2015	2014-2015
DSPBRDAF - S13 - 35M	94,071,190	74,131,515	10.81%	8.52%
DSPBRDAF - S14 - 33M	124,639,015	126,641,420	14.44%	14.67%
DSPBRDAF - S15 - 36M	27,877,315	22,204,070	3.09%	2.46%
DSPBRDAF - S16 - 36M	48,883,555	32,107,640	5.00%	3.29%
DSPBRDAF - S17 - 35M	23,222,635	17,205,028	3.99%	2.96%
DSPBRDAF - S18 - 34M	27,856,390	14,790,490	3.83%	2.04%
DSPBRDAF - S19 - 36M	91,618,716	65,527,948	13.91%	9.95%
DSPBRDAF - S29 - 40M	774,679,345	10,168,600	71.64%	0.94%
DSPBR3YCEEF	6,048,864,918	150,149,342	90.75%	2.25%
DSPBRDAF - S34 - 36M	656,548,510	-	79.75%	-
DSPBRDAF - S35 - 36M	1,167,559,765	50,770,050	84.64%	3.68%
DSPBRDAF - S36 - 36M	795,858,860	-	82.23%	-

Note: The aggregate value of investments purchased and sold for the year ended March 31, 2016 includes purchase / sale of derivatives and excludes purchase / sale of mutual fund units in compliance with AMFI circular no. 135/BP/64/2015-16 dated October 29, 2015.

8. Distributable Surplus:

	2015-2016				
Scheme Name	Net income as per Revenue Account (after transfer to unrealised appreciation reserve)	Add: Balance of undistributed income as at the beginning of the year	Less: Distributed to unit holders & distribution Tax	Balance distributable income	
DSPBRDAF - S2 - 36M	1,467,971	358,166,050	2,260,814	357,373,207	
DSPBRDAF - S3 - 36M	45,459,284	147,283,173	1,175,541	191,566,916	
DSPBRDAF - S4 - 36M	334,604,069	127,242,544	2,476,926	459,369,687	
DSPBRDAF - S5 - 36M	388,202,053	151,918,149	2,011,417	538,108,785	
DSPBRDAF - S11 - 36M	149,497,904	142,127,261	1,902,532	289,722,633	
DSPBRRGESS - Series 1	22,898,991	112,752,098	-	135,651,089	
DSPBRDAF - S13 - 35M	113,898,498	82,289,267	1,161,107	195,026,658	
DSPBRDAF - S14 - 33M	124,934,562	70,315,268	593,110	194,656,720	
DSPBRDAF - S15 - 36M	41,308,942	68,564,377	-	109,873,319	
DSPBRDAF - S16 - 36M	42,857,361	72,744,376	-	115,601,737	
DSPBRDAF - S17 - 35M	27,044,999	38,223,726	-	65,268,725	
DSPBRDAF - S18 - 34M	33,637,512	43,513,078	-	77,150,590	
DSPBRDAF - S19 - 36M	47,912,123	54,813,610	-	102,725,733	
DSPBRDAF - S29 - 40M	9,142,233	27,105,065	-	36,247,298	
DSPBR3YCEEF	(237,382,589)	1,458,814	-	(235,923,775)	
DSPBRDAF - S34 - 36M	(15,539,015)	(8,399,178)	-	(23,938,193)	
DSPBRDAF - S35 - 36M	(44,760,373)	(3,056,882)	-	(47,817,255)	
DSPBRDAF - S36 - 36M	(1,770,453)	(29,976,844)	-	(31,747,297)	
DSPBRDAF - S39 - 36M	3,832,039	-	-	3,832,039	

Amount in ₹

	2014-2015					
Scheme Name	Net income as per Revenue Account (after transfer to unrealised appreciation reserve)	Add: Balance of undistributed income as at the beginning of the year	Less: Distributed to unit holders & distribution Tax	Balance distributable income		
DSPBRDAF - S2 - 36M	269,021,275	89,144,775	-	358,166,050		
DSPBRDAF - S3 - 36M	61,578,493	85,704,680	-	147,283,173		
DSPBRDAF - S4 - 36M	47,432,265	79,810,279	-	127,242,544		
DSPBRDAF - S5 - 36M	58,128,661	93,789,488	-	151,918,149		
DSPBRDAF - S11 - 36M	73,687,682	68,439,579	-	142,127,261		
DSPBRRGESS - Series 1	101,722,608	11,029,490	-	112,752,098		
DSPBRDAF - S13 - 35M	42,859,540	39,429,727	-	82,289,267		
DSPBRDAF - S14 - 33M	43,642,319	26,672,949	-	70,315,268		
DSPBRDAF - S15 - 36M	47,681,161	20,883,216	-	68,564,377		
DSPBRDAF - S16 - 36M	49,490,836	23,253,540	-	72,744,376		
DSPBRDAF - S17 - 35M	23,507,647	14,716,079	-	38,223,726		
DSPBRDAF - S18 - 34M	28,716,063	14,797,015	-	43,513,078		
DSPBRDAF - S19 - 36M	42,637,973	12,175,637	-	54,813,610		
DSPBRDAF - S29 - 40M	27,105,065	-	-	27,105,065		
DSPBR3YCEEF	1,458,814	-	-	1,458,814		
DSPBRDAF - S34 - 36M	(8,399,178)	-	-	(8,399,178)		
DSPBRDAF - S35 - 36M	(3,056,882)	-	-	(3,056,882)		
DSPBRDAF - S36 - 36M	(29,976,844)	-	-	(29,976,844)		
DSPBRDAF - S39 - 36M	-	-	-	-		



DSP BlackRock Dual Advantage Fund - Series 16 - 36M

DSP BlackRock Dual Advantage Fund - Series 17 - 35M

DSP BlackRock Dual Advantage Fund - Series 18 - 34M

DSP BlackRock Dual Advantage Fund - Series 19 - 36M

DSP BlackRock Dual Advantage Fund - Series 29 - 40M

DSP BlackRock Dual Advantage Fund - Series 34 - 36M

DSP BlackRock Dual Advantage Fund - Series 35 - 36M

DSP BlackRock Dual Advantage Fund - Series 36 - 36M

DSP BlackRock Dual Advantage Fund - Series 39 - 36M

DSP BlackRock 3 Years Close Ended Equity Fund

DSP BLACKROCK MUTUAL FUND SCHEDULES FORMING PART OF THE BALANCE SHEET AS AT MARCH 31, 2016/MATURITY DATE AND THE REVENUE ACCOUNT FOR THE YEAR/PERIOD APRIL 01, 2015 / LAUNCH DATE OF THE SCHEME TO MARCH 31, 2016/MATURITY DATE

9. Segment Information:

The schemes operate only in one segment viz. to primarily generate returns, based on scheme's investment objective.

- 10. Related party disclosure pursuant to Accounting Standard 18 issued by The Institute of Chartered Accountants of India is applicable for the following schemes and disclosures are made as under:
 - DSP BlackRock Dual Advantage Fund Series 2 36M
 - DSP BlackRock Dual Advantage Fund Series 3 36M
 - DSP BlackRock Dual Advantage Fund Series 4 36M
 - DSP BlackRock Dual Advantage Fund Series 5 36M
 - DSP BlackRock Dual Advantage Fund Series 11 36M (Maturity Date 4-Apr-2016)
 - DSP BlackRock RGESS* Fund Series 1 (A close ended equity scheme which shall invest in eligible securities as per * Rajiv Gandhi Equity Savings Scheme, 2012)
 - DSP BlackRock Dual Advantage Fund Series 13 35M (Maturity Date 4-Apr-2016)
 - DSP BlackRock Dual Advantage Fund Series 14 33M (Maturity Date 3-May-2016)
 - DSP BlackRock Dual Advantage Fund Series 15 36M
 - The following are the related parties by control:
 - DSP BlackRock Investment Managers Private Limited (AMC)
 - DSP BlackRock Trustee Company Private Limited (Trustee Company)
 - BlackRock Advisors Singapore Pte Ltd.
 - d) Associates
 - DSP HMK Holdings Private Limited
 - DSP Adiko Holdings Private Limited
 - BlackRock Inc.
 - Funds managed by DSP BlackRock Investment Managers Private Limited
 - Schemes of DSP BlackRock Mutual Funds Refer Annexure 1
 - DSP BlackRock India Enhanced Equity Fund of DSP BlackRock Alternative Investment Fund Category III
 - DSP BlackRock Emerging Stars Fund of DSP BlackRock Alternative Investment Fund Category III

Nature of transactions: Management fee, Trustee fee, Re-imbursement of Brokerage and Other expenses: 2015-2016

			Re-ir	nbursement	Year/period end pay	able/(receivable)
Scheme Name	Management fee	Trustee fee	Brokerage Fee Other expenses (including Investor Education)		АМС	Trustee
DSPBRDAF - S2 - 36M	4,008	-	-	4	415,174	6,141
DSPBRDAF - S3 - 36M	1,620,590	2,248	496,518	24,246	1,217,241	2,048
DSPBRDAF - S4 - 36M	4,718,992	10,260	1,624,419	44,827	3,104,292	9,360
DSPBRDAF - S5 - 36M	7,035,321	13,680	2,422,110	53,178	1,937,159	3,120
DSPBRDAF - S11 - 36M	13,333,918	41,130	5,840,064	(1,029)	878,215	-
DSPBRRGESS - Series 1	14,506,496	17,145	2,248,034	1,706	1,391,122	3,135
DSPBRDAF - S13 - 35M	10,574,957	25,130	3,763,166	953	800,623	-
DSPBRDAF - S14 - 33M	9,332,206	25,130	3,723,628	(298)	686,309	-
DSPBRDAF - S15 - 36M	10,703,961	27,420	4,094,330	2,606	1,163,198	-
DSPBRDAF - S16 - 36M	11,624,017	29,710	4,466,796	2,831	1,269,977	-
DSPBRDAF - S17 - 35M	6,907,716	16,000	2,652,761	1,687	747,785	-
DSPBRDAF - S18 - 34M	10,762,470	24,000	3,259,142	2,093	1,086,768	-
DSPBRDAF - S19 - 36M	10,498,278	20,580	3,210,832	2,148	1,118,721	-
DSPBRDAF - S29 - 40M	18,807,536	30,855	1,576,651	3,034	4,537,611	-
DSPBR3YCEEF	152,223,542	211,415	21,493,008	19,290	12,864,232	-
DSPBRDAF - S34 - 36M	13,420,750	27,420	1,900,760	2,314	2,699,030	-
DSPBRDAF - S35 - 36M	24,743,833	42,275	1,143,310	3,888	6,522,045	-
DSPBRDAF - S36 - 36M	16,757,883	27,425	1,430,217	2,755	3,897,225	-
DSPBRDAF - S39 - 36M	2,401,695	5,725	190,229	710	640,609	-

2014-2015 Amount in ₹

			Re-imbursement Y		Year/period end pay	able/(receivable)
Scheme Name	Management fee	Trustee fee	Brokerage Fee	Other expenses (including Investor Education)	АМС	Trustee
DSPBRDAF - S2 - 36M	15,307,707	26,964	5,357,741	-	329,113	6,141
DSPBRDAF - S3 - 36M	10,162,774	13,488	3,512,301	-	1,212,590	3,072
DSPBRDAF - S4 - 36M	18,574,752	34,832	6,373,485	-	2,265,706	9,213
DSPBRDAF - S5 - 36M	22,037,609	38,204	7,556,983	-	2,692,407	9,213
DSPBRDAF - S11 - 36M	14,558,910	37,080	6,817,282	17,319	1,884,730	9,213
DSPBRRGESS - Series 1	14,300,138	13,488	2,199,829	-	1,925,626	3,072
DSPBRDAF - S13 - 35M	11,352,934	24,718	4,343,932	-	1,411,381	6,141
DSPBRDAF - S14 - 33M	9,964,676	23,595	4,288,289	-	1,263,374	6,141
DSPBRDAF - S15 - 36M	10,418,625	24,718	4,480,560	-	1,321,304	6,141
DSPBRDAF - S16 - 36M	11,291,871	26,964	4,882,201	-	1,431,002	6,141
DSPBRDAF - S17 - 35M	6,696,690	13,488	2,889,692	-	846,278	3,072
DSPBRDAF - S18 - 34M	10,566,799	14,611	3,571,382	-	1,235,796	4,095
DSPBRDAF - S19 - 36M	9,525,223	13,488	3,269,948	-	1,093,436	3,072

Amount in ₹

Amount in ₹

			Re-imbursement '		Year/period end pay	able/(receivable)
Scheme Name	Management fee	Trustee fee	Brokerage Fee	Other expenses (including Investor Education)	АМС	Trustee
DSPBRDAF - S29 - 40M	9,841,571	11,235	733,889	-	3,802,067	6,141
DSPBR3YCEEF	51,895,253	47,192	10,915,130	(428)	22,596,561	39,921
DSPBRDAF - S34 - 36M	2,223,741	1,124	167,781	(112)	1,428,237	1,024
DSPBRDAF - S35 - 36M	2,526,981	-	(44,013)	-	2,059,774	-
DSPBRDAF - S36 - 36M	501,718	-	111,905	(1,274)	594,468	-
DSPBRDAF - S39 - 36M	-	-	-	1	-	-

Note:

Management fee is paid to DSP BlackRock Investment Managers Private Limited (AMC)

Trustee fee is paid to DSP BlackRock Trustee Company Private Limited (Trustee Company)

Re-imbursement of Brokerage and Other expense is (received from) / paid to DSP BlackRock Investment Managers Private Limited (AMC)

Above expenses are inclusive of service tax

Nature of transactions: Subscription / redemption of units: $\ensuremath{\mathsf{Nil}}$ Inter-scheme trades: (In case of Coupon bearing securities, including Interest) 2015-2016

Amount in ₹

Scheme Name	Counter party	Purchase	Sale
DSPBRDAF - S3 - 36M	DSPBRLF	239,487,160	-
DSPBRDAF - S4 - 36M	DSPBRLF	187,126,302	-
DSPBRDAF - S5 - 36M	DSPBRLF	939,110,526	-
DSPBRDAF - S11 - 36M	DSPBRBPDF	11,967,850	-
	DSPBRFMP - Series 104 - 12M	79,282,920	-
	DSPBRLF	974,254,020	-
	DSPBRMMF	188,779,750	7,448,175
	DSPBRBPDF	7,180,710	-
DCDDDDAE C12 2EM	DSPBRFMP - Series 105 - 12M	9,915,990	-
OSPBRDAF - S13 - 35M	DSPBRLF	735,508,930	-
	DSPBRMMF	94,372,195	-
	DSPBRBPDF	6,701,996	-
DCDDDDAE C14 22M	DSPBRLF	556,379,310	149,194,800
DSPBRDAF - S14 - 33M	DSPBRMMF	149,010,590	9,930,900
SPBRDAF - S15 - 36M	DSPBRSBF	148,150,050	-
	DSPBRBPDF	7,007,955	-
	DSPBRIOF	19,715,884	-
DSPBRDAF - S15 - 36M	DSPBRLF	79,615,410	98,720,111
	DSPBRMMF	48,869,050	4,851,875
	DSPBRSBF	18,741,520	-
	DSPBRBPDF	7,007,955	-
DSPBRDAF - S16 - 36M	DSPBRIOF	56,652,740	-
	DSPBRLF	144,071,605	124,431,704
	DSPBRMMF	68,416,670	-
	DSPBRSBF	45,017,020	-
	DSPBRBPDF	7,453,632	-
DCDDDD 45 C47 2544	DSPBRLF	84,656,565	60,559,721
ISPBRDAF - S17 - 35M	DSPBRMMF	7,081,200	-
	DSPBRSBF	18,741,520	-
	DSPBRBPDF	4,658,520	-
	DSPBRIOF	14,200,710	-
DSPBRDAF - S18 - 34M	DSPBRLF	252,326,225	221,236,056
	DSPBRMMF	-	4,940,045
	DSPBRSBF	30,434,855	-
	DSPBRBPDF	46,952,300	-
	DSPBRLF	-	24,747,100
DSPBRDAF - S19 - 36M	DSPBRMMF	-	31,094,053
	DSPBRSBF	24,691,675	-
	DSPBRUSTF	9,617,070	-
	DSPBRBPDF	51,005,618	-
DSPBRDAF - S29 - 40M	DSPBRIOF	9,467,140	-
	DSPBRUSTF	13,929,518	-
	DSPBRIOF		5,185,336
DSPBRDAF - S36 - 36M	DSPBRMIPF	_	42,235,681



(Amount in ₹)

Scheme Name	Counter party	Purchase	Sale
	DSPBRBalF	5,321,541	4,988,816
DCDDDD AF COO OCAA	DSPBRBPDF	73,174,655	-
DSPBRDAF - S39 - 36M	DSPBRMMF	36,673,855.30	-
	DSPBRSTF	72,500,232	-

2014-2015		Amount in ₹

Scheme Name	Counter party	Purchase	Sale
	DSPBRLF	1,762,344,975	27,413,155
DSPBRDAF - S1 - 36M	DSPBRIOF	4,654,650	
D3PBKDAF - 31 - 30IVI	DSPBRSBF	131,191,480	
	DSPBRBPDF	-	7,139,685
	DSPBRLF	1,616,641,512	9,968,420
	DSPBRSTF	4,715,340	
SPBRDAF - S2 - 36M	DSPBRIOF	6,981,975	-
	DSPBRMMF	95,924,600	-
	DSPBRFMP - Series 150 - 13M	997,866,800	-
	DSPBRLF	19,721,300	-
	DSPBRSTF	137,589,150	-
DSPBRDAF - S3 - 36M	DSPBRMMF	14,501,485	103,516,299
	DSPBRSBF	11,713,525	-
	DSPBRBPDF	-	9,401,270
DSPBRDAF - S4 - 36M	DSPBRIOF	4,654,650	-
D3FBNDAF - 34 - 30IVI	DSPBRMMF	65,897,585	24,476,225
	DSPBRLF	-	180,753,142
DSPBRDAF - S5 - 36M	DSPBRIOF	11,636,625	-
	DSPBRMMF	241,318,610	31,819,093
	DSPBRSTF	5,193,655	-
DSPBRDAF - S11 - 36M	DSPBRMMF	118,017,388	-
	DSPBRBPDF	14,834,720	23,501,395
	DSPBRSTF	5,198,755	-
DSPBRDAF - S13 - 35M	DSPBRMMF	48,721,549	-
	DSPBRBPDF	8,344,530	13,981,815
DCDDDD 45 C44 2214	DSPBRMMF	18,764,840	-
DSPBRDAF - S14 - 33M	DSPBRBPDF	-	18,642,420
	DSPBRLF	-	7,411,110
0.00000.15 0.15 0.01	DSPBRIOF	11,636,625	-
DSPBRDAF - S15 - 36M	DSPBRMIPF	6,961,050	-
	DSPBRMMF	-	9,792,960
	DSPBRLF	-	19,762,960
20222245	DSPBRIOF	20,945,925	-
DSPBRDAF - S16 - 36M	DSPBRMIPF	9,289,060	-
SPBRDAF - S16 - 36M	DSPBRMMF	9,368,930	9,844,680
	DSPBRLF	-	7,414,538
	DSPBRMIPF	6,961,050	-
DSPBRDAF - S17 - 35M	DSPBRMMF	-	9,790,490
	DSPBRSBF	6,981,945	-
	DSPBRIOF	4,654,650	-
DSPBRDAF - S18 - 34M	DSPBRMIPF	13,922,100	-
	DSPBRMMF	-	9,790,490
	DSPBRSTF	31,038,505	
DSPBRDAF - S19 - 36M	DSPBRMIPF	25,449,032	-
DSPBRDAF - S19 - 36M	DSPBRBPDF	13,907,550	6,980,708
	DSPBRMIPF	194,075,551	10,724,025
	DSPBRMMF	85,422,984.45	. 5,72 1,025
DSPBRDAF - S29 - 40M	DSPBRSBF	81,377,713	-
	DSPBRBPDF	142,519,820	-
	DSPBRBalF	101,336,378.10	
	DSPBRSTF	102,673,108.20	
DSPBRDAF - S34 - 36M	DSPBRIOF	204,688,610.28	
5. 5. 6. W	DSPBRMIPF	10,216,660.00	
	DSPBRMMF	93,993,978	

Amount in ₹

Scheme Name	Counter party	Purchase	Sale
	DSPBRSTF	256,284,935.00	-
	DSPBRIOF	306,742,697.95	-
DSPBRDAF - S35 - 36M	DSPBRMIPF	101,400,591.80	-
	DSPBRMMF	210,021,591.80	-
	DSPBRFMP - Series 150 - 13M	49,930,650.00	-
	DSPBRIOF	318,615,037.15	-
	DSPBRMIPF	50,932,477.40	-
DSPBRDAF - S36 - 36M	DSPBRMMF	191,879,512.22	-
	DSPBRSBF	142,990,366.89	-
	DSPBRBPDF	50,973,751.37	-

Investments made by one scheme in another scheme of DSP BlackRock Mutual Fund (Inter-scheme Investments): Nil

11. Summary of NAV per unit, Income and Expense ratio:

	Plan	Net Asset Val			ue (NAV) per nit	Expense Ratio#		Incom	e Ratio
Scheme Name	Option	31-03-2016/Maturity Date		31-03-2015		2015-2016	2014-2015	2015-2016#	2014-2015##
	/ Spilon	G	D	G	D	2013-2010	2014-2013	2013-2010#	2014-2013##
DSPBRDAF - S2 - 36M	Regular	14.8085	14.7085	14.7889	14.7889	0.06%	1.95%	8.16%	26.56%
DSPBRDAF - S3 - 36M	Regular	13.5109	13.4109	13.4664	13.4664	2.19%	2.00%	47.51%	16.70%
DSPBRDAF - S4 - 36M	Regular	15.3568	15.2568	15.6001	15.6001	2.00%	2.00%	104.10%	33.38%
DSPBRDAF - S5 - 36M	Regular	15.2123	15.1123	15.4047	15.4047	2.00%	2.00%	81.51%	32.67%
DSPBRDAF - S11 - 36M	Regular	12.7248	12.6256	13.8395	13.8395	1.60%	1.60%	12.620/	25.460/
DSPBRDAF - S11 - 36M	Direct	12.9430	-	14.0066	14.0066	1.10%	1.10%	13.63%	25.46%
DSPBRRGESS - Series 1	Regular	13.2274	13.2274	15.1800	15.1800	2.98%	2.94%	6.040/	20.200/
DSPBRRGESS - Series 1	Direct	13.4281	13.4281	15.3352	15.3352	2.48%	2.44%	6.91%	38.30%
DSPBRDAF - S13 - 35M	Regular	12.952	12.8529	14.0442	14.0442	1.85%	1.85%	16 130/	27.40%
DSPBRDAF - S13 - 35M	Direct	13.1679	-	14.2071	14.2071	1.35%	1.35%	16.12%	27.40%
DSPBRDAF - S14 - 33M	Regular	12.9706	12.8714	14.0670	14.0670	1.70%	1.70%	17 1 40/	20.100/
DSPBRDAF - S14 - 33M	Direct	13.1615	13.0622	14.2029	14.2029	1.20%	1.20%	17.14%	28.18%
DSPBRDAF - S15 - 36M	Regular	12.2841	12.2841	13.5385	13.5385	1.70%	1.70%	∃ 11 38%	25 520/
DSPBRDAF - S15 - 36M	Direct	12.4624	12.4624	13.6665	13.6665	1.20%	1.20%		25.52%
DSPBRDAF - S16 - 36M	Regular	12.6846	12.6846	13.8906	13.8906	1.70%	1.70%	14.720/	20.050/
DSPBRDAF - S16 - 36M	Direct	12.8596	-	14.0120	-	1.20%	1.20%	14.73%	28.05%
DSPBRDAF - S17 - 35M	Regular	13.3796	13.3796	14.6139	14.6139	1.70%	1.70%	10.600/	22 500/
DSPBRDAF - S17 - 35M	Direct	13.815	-	15.0143	-	1.20%	1.20%	19.60%	32.50%
DSPBRDAF - S18 - 34M	Regular	12.2634	12.2634	13.4485	13.4485	2.00%	2.00%	13.85%	26.000/
DSPBRDAF - S18 - 34M	Direct	12.4161	12.4161	13.5480	13.5480	1.50%	1.50%	13.85%	26.99%
DSPBRDAF - S19 - 36M	Regular	12.431	12.431	12.0508	12.0508	2.00%	2.00%	14.160/	10.010/
DSPBRDAF - S19 - 36M	Direct	12.5808	12.5808	12.1351	12.1351	1.50%	1.50%	14.16%	18.01%
DSPBRDAF - S29 - 40M	Regular	10.4617	10.4617	10.7610	10.7610	2.00%	2.00%	3.74%	7.000/
DSPBRDAF - S29 - 40M	Direct	10.5405	-	10.7880	-	1.50%	1.50%	3.74%	7.90%
DSPBR3YCEEF	Regular	9.902	9.902	10.220	10.220	2.65%	2.76%	1 670/	2.100/
DSPBR3YCEEF	Direct	9.954	9.954	10.238	10.238	2.30%	2.27%	1.67%	3.18%
DSPBRDAF - S34 - 36M	Regular	9.7032	9.7032	9.8985	9.8985	2.00%	2.00%	(2.02)0/	(0.60)0(
DSPBRDAF - S34 - 36M	Direct	9.7595	9.7595	9.9062	9.9062	1.50%	1.50%	(2.02)%	(0.69)%
DSPBRDAF - S35 - 36M	Regular	9.6503	9.6503	9.9922	9.9922	2.00%	2.01%	/2.24\0/	0.130/
DSPBRDAF - S35 - 36M	Direct	9.7033	9.7033	9.9970	9.9970	1.50%	1.51%	(2.21)%	0.12%
DSPBRDAF - S36 - 36M	Regular	9.6704	9.6704	9.7048	9.7048	2.00%	2.02%	(1.60\0/	(2.00)2/
DSPBRDAF - S36 - 36M	Direct	9.7206	9.7206	9.7066	9.7066	1.50%	1.52%	(1.68)%	(2.89)%
DSPBRDAF - S39 - 36M	Regular	10.1751	10.1751	NA	NA	2.25%	NA	F 660/	
DSPBRDAF - S39 - 36M	Direct	10.2008	10.2008	NA	NA	1.75%	NA	5.66%	N.A

G-Growth, D-Dividend

^{*} refers to Computed NAV.

[#] This is on annualised basis, ## This is on actual basis.



12. Industry wise classification of investments:

Total value of investments falling under each major industry group and within each major classification, the percentage thereof in relation to the total investment within the classification as on March 31, 2016/Maturity Date.

DSP BlackRock 3 Years Close Ended Equity Fund					
DSI BIACKNOCK S TEATS Close E	lided Equity Full	u L			
Industry	Market value in ₹	Percentage			
EQUITY & EQUITY RELATED (^ 98.23%)					
Listed / awaiting listing on the stock					
exchanges					
Auto Ancillaries	88,065,930	1.36%			
Banks	424,171,115	6.57%			
Cement	104,511,762	1.62%			
Chemicals	276,169,354	4.28%			
Construction	120,447,208	1.86%			
Construction Project	113,013,184	1.75%			
Consumer Durables	318,279,822	4.93%			
Consumer Non Durables	204,469,261	3.17%			
Ferrous Metals	559,575,453	8.66%			
Fertilisers	107,119,109	1.66%			
Gas	172,996,774	2.68%			
Industrial Products	1,353,300,755	20.95%			
Pesticides	452,508,036	7.01%			
Pharmaceuticals	684,530,057	10.60%			
Software	319,919,443	4.95%			
Textile Products	1,136,863,249	17.60%			
Transportation	23,079,873	0.36%			
Total	6,459,020,385	100.00%			

^ Percentage of Total Market Value to net assets as at March 31, 2016 Aggregate fair value of non-traded investments as at March 31, 2016 is Nil

6,459,020,385

DSP BlackRock Dual Advantage Fund - Series 11 - 36M (Maturity Date 4-Apr-2016)					
Industry	Market value	Percentage			
MONEY MARKET INSTRUMENTS	in ₹	rereentage			
Certificate of Deposit** (^ 43.91%)					
Banks #	329,683,940	100.00%			
Total	329,683,940	100.00%			
TOTAL VALUE OF INVESTMENT	329,683,940				

^{**}Non-traded/thinly traded investments

TOTAL VALUE OF INVESTMENT

Aggregate fair value of traded investments as at March 31, 2016 is ₹ 189,795,730

DSP BlackRock Dual Advantage Fund - Series 13 - 35M (Maturity Date 4-Apr-2016)				
Industry	Market value in ₹	Percentage		
MONEY MARKET INSTRUMENTS				
Certificate of Deposit** (^ 47.34%)				
Banks #	249,759,000	100.00%		
Total	249,759,000	100.00%		
TOTAL VALUE OF INVESTMENT	249,759,000			

^{**}Non-traded/thinly traded investments

DSP BlackRock Dual Advantage Fund - Series 14 - 33M (Maturity Date 3-May-2016)		
Industry	Market value in ₹	Percentage
DERIVATIVES (^ 1.56%)		
Index Options	8,433,810	100.00%
Total	8,433,810	100.00%
MONEY MARKET INSTRUMENTS		
Certificate of Deposit** (^ 38.81%)		
Banks #	209,479,890	100.00%
Total	209,479,890	100.00%
TOTAL VALUE OF INVESTMENT	217.913.700	

^{**}Non-traded/thinly traded investments

Aggregate fair value of traded investments as at March 31, 2016 is ₹ 69,923,430

DSP BlackRock Dual Advantage Fund - Series 15 - 36M		
Industry	Market value in ₹	Percentage
DERIVATIVES** (^ 20.92%)		
Index Options	181,086,600	100.00%
Total	181,086,600	100.00%
DEBT INSTRUMENTS		
BONDS & NCD's (^ 61.18%)		
Listed / awaiting listing on the stock		
exchanges**		
Fertilisers	99,915,300	18.86%
Finance	329,468,980	62.21%
Power	100,273,900	18.93%
Total	529,658,180	100.00%
MONEY MARKET INSTRUMENTS		
Certificate of Deposit** (^ 14.88%)		
Banks #	128,853,810	100.00%
Total	128,853,810	100.00%
TOTAL VALUE OF INVESTMENT	839,598,590	

^{**}Non-traded/thinly traded investments

Aggregate fair value of traded investments as at March 31, 2016 is ₹ 69,921,950

DSP BlackRock Dual Advantage Fund - Series 16 - 36M		
Industry	Market value in ₹	Percentage
DERIVATIVES** (^ 22.63%)		
Index Options	213,220,450	100.00%
Total	213,220,450	100.00%
DEBT INSTRUMENTS		
BONDS & NCD's (^ 50.97%)		
Listed / awaiting listing on the stock exchanges**		
Auto	99,949,800	20.81%
Fertilisers	99,915,300	20.81%
Finance	230,243,900	47.94%
Power	50,136,950	10.44%

[^] Percentage of Total Market Value to net assets as at March 31, 2016 # IDBI Bank Limited 04-Apr-2016 CD, Oriental Bank of Commerce 04-Apr-2016 CD & Bank of Maharashtra 04-Apr-2016 CD under Banks industry is traded

Aggregate fair value of non-traded investments as at March 31, 2016 is ₹ 139,888,210

[^] Percentage of Total Market Value to net assets as at March 31, 2016 # IDBI Bank Limited 04-Apr-2016 CD, Oriental Bank of Commerce 04-Apr-2016 CD & Bank of Maharashtra 04-Apr-2016 CD under Banks industry is traded

Aggregate fair value of non-traded investments as at March 31, 2016 is ₹99,920,150

Aggregate fair value of traded investments as at March 31, 2016 is ₹ 149,838,850

[^] Percentage of Total Market Value to net assets as at March 31, 2016

[#] Oriental Bank of Commerce 04-Apr-2016 CD & Bank of Maharashtra 04-Apr-2016 CD under Banks industry is traded

Aggregate fair value of non-traded investments as at March 31, 2016 is ₹ 147,990,270

[^] Percentage of Total Market Value to net assets as at March 31, 2016

[#] Oriental Bank of Commerce 04-Apr-2016 CD under Banks industry is traded Aggregate fair value of non-traded investments as at March 31, 2016 is ₹769,676,640

DSP BLACKROCK MUTUAL FUND

SCHEDULES FORMING PART OF THE BALANCE SHEET AS AT MARCH 31, 2016/MATURITY DATE AND THE REVENUE ACCOUNT FOR THE YEAR/PERIOD APRIL 01, 2015 / LAUNCH DATE OF THE SCHEME TO MARCH 31, 2016/MATURITY DATE

DSP BlackRock Dual Advantage Fund - Series 16 - 36M			
Industry	Market value in ₹	Percentage	
Total	480,245,950	100.00%	
MONEY MARKET INSTRUMENTS			
Certificate of Deposit** (^ 22.62%)			
Banks #	213,106,775	100.00%	
Total	213,106,775	100.00%	
TOTAL VALUE OF INVESTMENT	906,573,175		

^{**}Non-traded/thinly traded investments

Aggregate fair value of traded investments as at March 31, 2016 is ₹89,899,650

DSP BlackRock Dual Advantage Fund - Series 17 - 35M		
Industry	Market value in ₹	Percentage
DERIVATIVES** (^ 26.30%)		
Index Options #	147,798,958	100.00%
Total	147,798,958	100.00%
DEBT INSTRUMENTS		
BONDS & NCD's (^ 55.09%)		
Listed / awaiting listing on the stock		
exchanges**		
Banks	44,953,920	14.52%
Finance	204,655,050	66.11%
Retailing	59,962,920	19.37%
Total	309,571,890	100.00%
MONEY MARKET INSTRUMENTS		
Certificate of Deposit** (^ 15.10%)		
Banks #	84,842,505	100.00%
Total	84,842,505	100.00%
TOTAL VALUE OF INVESTMENT	542,213,353	

^{**}Non-traded/thinly traded investments

Aggregate fair value of traded investments as at March 31, 2016 is ₹88,504,750

DSP BlackRock Dual Advantage Fund - Series 18 - 34M		
Industry	Market value in ₹	Percentage
DERIVATIVES** (^ 21.19%)		
Index Options	148,030,683	100.00%
Total	148,030,683	100.00%
DEBT INSTRUMENTS		
BONDS & NCD's (^ 39.21%)		
=Listed / awaiting listing on the stock		
exchanges**		
Auto	74,962,350	27.37%
Fertilisers	19,983,060	7.30%
Finance	178,912,400	65.33%
Total	273,857,810	100.00%

DSP BlackRock Dual Advantage Fund - Series 18 - 34M		
Industry	Market value in ₹	Percentage
MONEY MARKET INSTRUMENTS		
Certificate of Deposit** (^ 36.22%)		
Banks #	253,006,430	100.00%
Total	253,006,430	100.00%
TOTAL VALUE OF INVESTMENT	674,894,923	

^{**}Non-traded/thinly traded investments

Aggregate fair value of traded investments as at March 31, 2016 is ₹ 59,933,100

DSP BlackRock Dual Advantage Fund - Series 19 - 36M			
Industry	Market value in ₹	Percentage	
EQUITY & EQUITY RELATED (^ 24.38%)			
Listed / awaiting listing on the stock exchanges			
Auto	35,643,202	20.36%	
Banks	22,321,695	12.75%	
Cement	24,049,263	13.74%	
Finance @	13,732,018	7.85%	
Gas	11,028,057	6.30%	
Industrial Products	4,629,900	2.65%	
Petroleum Products	15,789,811	9.02%	
Pharmaceuticals	18,811,454	10.75%	
Software	22,177,933	12.67%	
Transportation	6,841,670	3.91%	
Total	175,025,002	100.00%	
DEBT INSTRUMENTS			
BONDS & NCD's (^ 67.18%)			
Listed / awaiting listing on the stock exchanges**			
Banks	100,307,200	20.80%	
Fertilisers	29,974,590	6.21%	
Finance #	352,043,850	72.99%	
Total	482,325,640	100.00%	
MONEY MARKET INSTRUMENTS			
Certificate of Deposit** (^ 4.71%)			
Banks	33,818,260	100.00%	
Total	33,818,260	100.00%	
TOTAL VALUE OF INVESTMENT	691,168,902		

^{**}Non-traded/thinly traded investments

[^] Percentage of Total Market Value to net assets as at March 31, 2016

[#] Oriental Bank of Commerce 04-Apr-2016 CD under Banks industry is traded Aggregate fair value of non-traded investments as at March 31, 2016 is ₹ 816,673,525

[^] Percentage of Total Market Value to net assets as at March 31, 2016

[#] Oriental Bank of Commerce 04-Apr-2016 CD under Banks & NIFTY 5500

Call Jun16 under Index Option industry is traded

Aggregate fair value of non-traded investments as at March 31, 2016 is ₹ 453,708,603

[^] Percentage of Total Market Value to net assets as at March 31, 2016

[#] Oriental Bank of Commerce 04-Apr-2016 CD under Banks industry is traded Aggregate fair value of non-traded investments as at March 31, 2016 is ₹ 614.961.823

[^] Percentage of Total Market Value to net assets as at March 31, 2016

[#] Housing Development Finance Corporation Limited 10-Oct-2016 NCD under Finance industry is traded

[@] Max India Limited & Max Ventures and Industries Limited is Pending Listing Aggregate fair value of non-traded investments as at March 31, 2016 is ₹ 415,690,600

Aggregate fair value of traded investments as at March 31, 2016 is ₹ 100,453,300



DSP BlackRock Dual Advantage Fund - Series 29 - 40M		
<u> </u>		
Industry	Market value in ₹	Percentage
DERIVATIVES** (^ 14.17%)		
Index Options	145,314,050	100.00%
Total	145,314,050	100.00%
DEBT INSTRUMENTS		
BONDS & NCD's (^ 80.38%)		
Listed / awaiting listing on the stock exchanges**		
Chemicals	141,907,360	17.22%
Finance	490,133,970	59.47%
Gas	50,259,400	6.10%
Textile Products	141,857,800	17.21%
Total	824,158,530	100.00%
MONEY MARKET INSTRUMENTS		
Certificate of Deposit** (^ 1.37%)		
Banks	14,017,200	100.00%
Total	14,017,200	100.00%
TOTAL VALUE OF INVESTMENT	983,489,780	

^{*}Non-traded/thinly traded investments

[^] Percentage of Total Market Value to net assets as at March 31, 2016 Aggregate fair value of non-traded investments as at March 31, 2016 is ₹ 983,489,780

DSP BlackRock Dual Advantage Fund - Series 34 - 36M			
Industry	Market value in ₹	Percentage	
DERIVATIVES** (^ 8.26%)			
Index Options	65,089,003	100.00%	
Total	65,089,003	100.00%	
DEBT INSTRUMENTS			
BONDS & NCD's (^ 70.03%)			
Listed / awaiting listing on the stock			
exchanges**			
Banks	109,921,740	19.92%	
Finance	101,107,600	18.32%	
Gas	50,259,400	9.11%	
Non - Ferrous Metals	97,282,300	17.63%	
Power	102,119,450	18.50%	
Textile Products	91,194,300	16.52%	
Total	551,884,790	100.00%	
Unlisted** (^ 14.41%)			
Finance	113,579,100	100.00%	
Total	113,579,100	100.00%	
TOTAL VALUE OF INVESTMENT	730,552,893		

Non-traded/thinly traded investments

[^] Percentage of Total Market Value to net assets as at March 31, 2016 Aggregate fair value of non-traded investments as at March 31, 2016 is ₹ 730,552,893

DSP BlackRock Dual Advantage Fund - Series 35 - 36M		
Industry	Market value in ₹	Percentage
DERIVATIVES** (^ 7.76%)		
Index Options	102,700,875	100.00%
Total	102,700,875	100.00%
DEBT INSTRUMENTS		
BONDS & NCD's (^ 84.50%)		
Listed / awaiting listing on the stock		
exchanges**		
Banks	199,596,400	17.85%

DSP BlackRock Dual Advantage Fund - Series 35 - 36M			
Industry		Market value in ₹	Percentage
Finance		408,561,143	36.53%
Non - Ferrous Metals		194,564,600	17.40%
Power		163,657,529	14.63%
Textile Products		151,990,500	13.59%
Total		1,118,370,172	100.00%
TOTAL VALUE OF INVESTMENT		1,221,071,047	

^{**}Non-traded/thinly traded investments

[^] Percentage of Total Market Value to net assets as at March 31, 2016 Aggregate fair value of non-traded investments as at March 31, 2016 is ₹ 1,221,071,046.7

DSP BlackRock Dual Advantage Fund - Series 36 - 36M			
Industry	Market value in ₹	Percentage	
DERIVATIVES** (^ 8.41%)			
Index Options	79,059,613	100.00%	
Total	79,059,613	100.00%	
DEBT INSTRUMENTS			
BONDS & NCD's (^ 72.94%)			
Listed / awaiting listing on the stock			
exchanges**			
Banks	165,728,725	24.189	
Finance	332,943,425	48.56%	
Non - Ferrous Metals	136,195,220	19.879	
Power	50,647,050	7.39%	
Total	685,514,420	100.00%	
Unlisted** (^ 12.08%)			
Finance	113,579,100	100.009	
Total	113,579,100	100.00%	
TOTAL VALUE OF INVESTMENT	878,153,133		

^{**}Non-traded/thinly traded investments

[^] Percentage of Total Market Value to net assets as at March 31, 2016 Aggregate fair value of non-traded investments as at March 31, 2016 is ₹ 878,153,133

DSP BlackRock Dual Advantage Fund - Series 39 - 36M				
Industry	Market value in ₹	Percentage		
EQUITY & EQUITY RELATED (^ 20.64%)				
Listed / awaiting listing on the stock				
exchanges				
Auto	8,308,699	16.56%		
Banks	8,261,764	16.47%		
Cement	3,410,054	6.80%		
Construction Project	1,816,533	3.62%		
Consumer Non Durables	2,370,779	4.73%		
Finance @	2,726,177	5.43%		
Gas	2,555,144	5.09%		
Industrial Products	2,088,506	4.16%		
Media & Entertainment	986,336	1.97%		
Petroleum Products	4,424,823	8.82%		
Pharmaceuticals	5,089,893	10.15%		
Software	5,527,167	11.02%		
Textile Products	787,687	1.57%		
Transportation	1,810,567	3.61%		
Total	50,164,126	100.00%		

DSP BLACKROCK MUTUAL FUND

SCHEDULES FORMING PART OF THE BALANCE SHEET AS AT MARCH 31, 2016/MATURITY DATE AND THE REVENUE ACCOUNT FOR THE YEAR/PERIOD APRIL 01, 2015 / LAUNCH DATE OF THE SCHEME TO MARCH 31, 2016/MATURITY DATE

DSP BlackRock Dual Advantage Fund - Series 39 - 36M				
Industry	Market value in ₹	Percentage		
DEBT INSTRUMENTS				
BONDS & NCD's (^ 72.79%)				
Listed / awaiting listing on the stock exchanges**				
Banks	105,945,630	59.87%		
Finance	36,164,730	20.44%		

DSP BlackRock Dual Advantage Fund - Series 39 - 36M				
Industry	Market value in ₹	Percentage		
Pharmaceuticals	34,837,740	19.69%		
Total	176,948,100	100.00%		
TOTAL VALUE OF INVESTMENT	227,112,226			

^{**}Non-traded/thinly traded investments

13. Details of large holding in the schemes (i.e., over 25% of the net assets of the schemes):

As of March 31, 2016/Maturity Date: NIL As of March 31, 2015/Maturity Date: NIL

14. Details of Investments in Derivative Instruments:

2015-2016

Hedging Positions through Futures as on 31 March 2016: NIL

For the period 1st April 2015 to 31 March 2016, following hedging transactions through futures have been squared off/expired: NIL

Other than Hedging Positions through Futures as on 31 March 2016: NIL

For the period 1st April 2015 to 31 March 2016, following non-hedging transactions through futures have been squared off/expired: NIL

Hedging Positions through Put Options as on 31 March 2016: NIL

For the period 1st April 2015 to 31 March 2016, hedging transactions through options which have been squared off/expired: NIL

Other than Hedging Positions through Options as on 31 March 2016:

(Amount in ₹)

Scheme	Underlying	Call/Put	Number of Contracts	Option Price when purchased	Current Option Price	Total exposure through options as a percentage of net assets
DSP BlackRock Dual Advantage Fund - Series 14 - 33M (Maturity Date 3-May-2016)	NIFTY	CALL NIFTY 28/04/2016 7800	924	123.32	121.70	1.56%
DSP BlackRock Dual Advantage Fund - Series 15 - 36M	NIFTY	CALL NIFTY 30/06/2016 6100	2,055	1,264.93	1,762.40	20.92%
DSP BlackRock Dual Advantage Fund - Series 16 - 36M	NIFTY	CALL NIFTY 30/06/2016 5800	838	1,240.80	2,054.90	9.14%
DSP BlackRock Dual Advantage Fund - Series 16 - 36M	NIFTY	CALL NIFTY 30/06/2016 5900	1,299	1,200.80	1,957.20	13.49%
DSP BlackRock Dual Advantage Fund - Series 17 - 35M	NIFTY	CALL NIFTY 30/06/2016 5500	342	1,303.01	2,255.00	6.86%
DSP BlackRock Dual Advantage Fund - Series 17 - 35M	NIFTY	CALL NIFTY 30/06/2016 5400	893	1,338.10	2,446.55	19.44%
DSP BlackRock Dual Advantage Fund - Series 18 - 34M	NIFTY	CALL NIFTY 30/06/2016 5900	744	1,344.00	1,957.20	10.42%
DSP BlackRock Dual Advantage Fund - Series 18 - 34M	NIFTY	CALL NIFTY 30/06/2016 6000	809	1,296.54	1,859.65	10.77%
DSP BlackRock Dual Advantage Fund - Series 29 - 40M	NIFTY	CALL NIFTY 28/12/2017 8000	2,270	1,688.15	1,280.30	14.17%
DSP BlackRock Dual Advantage Fund - Series 34 - 36M	NIFTY	CALL NIFTY 28/12/2017 8800	718	1,942.82	913.45	4.16%
DSP BlackRock Dual Advantage Fund - Series 34 - 36M	NIFTY	CALL NIFTY 28/12/2017 8900	739	1,885.58	874.05	4.10%
DSP BlackRock Dual Advantage Fund - Series 35 - 36M	NIFTY	CALL NIFTY 28/12/2017 8900	2,350	1,951.32	874.05	7.76%
DSP BlackRock Dual Advantage Fund - Series 36 - 36M	NIFTY	CALL NIFTY 28/12/2017 8700	1,657	1,979.42	954.25	8.41%

For the period 1st April 2015 to 31 March 2016, following non-hedging transactions through options have been squared off/expired:

(Amount in ₹)

Scheme	Underlying	Call/Put	Total Number of contracts entered into	Gross Notional Value of contracts entered into	Net Profit/Loss value on all contracts (treat premium paid as loss)
DSP BlackRock Dual Advantage Fund - Series 4 - 36M	NIFTY	Call	6,040	171,992,750	326,005,250
DSP BlackRock Dual Advantage Fund - Series 5 - 36M	NIFTY	Call	7,230	205,842,650	372,195,850
DSP BlackRock Dual Advantage Fund - Series 11 - 36M (Maturity Date 4-Apr-2016)		Call	4,658	227,877,408	92,669,007
DSP BlackRock Dual Advantage Fund - Series 13 - 35M (Maturity Date 4-Apr-2016)		Call	2,960	136,568,814	79,042,298
DSP BlackRock Dual Advantage Fund - Series 14 - 33M (Maturity Date 3-May-2016)	NIFTY	Call	2,986	129,970,029	91,266,463

Hedging Positions through swaps as on 31 March 2016: NIL

Note: In case of derivative transactions, end of the day position on the date of such transaction is considered as the basis to assess the nature of transaction as hedge/ non-hedge.

2014-2015

Hedging Positions through Futures as on 31 March 2015 : Nil

For the period 1st April 2014 to 31 March 2015, following hedging transactions through futures have been squared off/expired :Nil

Other than Hedging Positions through Futures as on 31 March 2015:Nil

For the period 1st April 2014 to 31 March 2015, following non-hedging transactions through futures have been squared off/expired: Nil

Hedging Positions through Put Options as on 31 March 2015 : Nil

For the period 1 April 2014 to 31 March 2015, hedging transactions through options which have been squared off/expired: Nil

[^] Percentage of Total Market Value to net assets as at March 31, 2016 @ Max India Limited & Max Ventures and Industries Limited is Pending Listing Aggregate fair value of non-traded investments as at March 31, 2016 is

^{₹ 176,948,100}



Other than Hedging Positions through Options as on 31 March 2015 :

(Amount in ₹)

Scheme	Underlying	Call/Put	Number of Contracts	Option Price when purchased	Current Option Price	Total exposure through options as a percentage of net assets
DSP BlackRock Dual Advantage Fund - Series 4 - 36M	NIFTY	Call Nifty 25/06/2015 5100	6,040	1,139.02	3,493.80	39.22%
DSP BlackRock Dual Advantage Fund - Series 5 - 36M	NIFTY	Call Nifty 25/06/2015 5200	7,230	1,138.83	3,395.80	38.45%
DSP BlackRock Dual Advantage Fund - Series 11 - 36M	NIFTY	Call Nifty 31/12/2015 6100	3,322	1,203.73	2,777.95	31.66%
DSP BlackRock Dual Advantage Fund - Series 13 - 35M	NIFTY	Call Nifty 31/12/2015 5900	2,011	1,161.25	2,964.15	32.38%
DCD Block Book Dual Advantage Fund Cories 14 22M	NIFTY	Call Nifty 31/12/2015 5800	924	1,081.85	3,057.45	15.47%
DSP BlackRock Dual Advantage Fund - Series 14 - 33M	NIFTY	Call Nifty 31/12/2015 5900	1,095	1,095.45	2,964.15	17.77%
DSP BlackRock Dual Advantage Fund - Series 15 - 36M	NIFTY	Call Nifty 30/06/2016 6100	2,055	1,264.93	3,025.15	32.58%
DCD Block Book Dural Advantage Fund Covies 16 3CM	NIFTY	Call Nifty 30/06/2016 5800	838	1,240.80	3,289.90	13.36%
DSP BlackRock Dual Advantage Fund - Series 16 - 36M	NIFTY	Call Nifty 30/06/2016 5900	1,299	1,200.80	3,200.00	20.14%
DSP BlackRock Dual Advantage Fund - Series 17 - 35M	NIFTY	Call Nifty 30/06/2016 5400	893	1,338.10	3,646.05	26.53%
	NIFTY	Call Nifty 30/06/2016 5500	342	1,303.01	3,556.80	9.91%
DCD Black Book Dual Advantage Fund Cories 10 34M	NIFTY	Call Nifty 30/06/2016 5900	744	1,344.00	3,200.00	15.54%
DSP BlackRock Dual Advantage Fund - Series 18 - 34M	NIFTY	Call Nifty 30/06/2016 6000	809	1,296.54	3,113.10	16.44%
DSP BlackRock Dual Advantage Fund - Series 29 - 40M	NIFTY	Call Nifty 28/12/2017 8000	2,270	1,688.15	2,000.10	21.53%
DSP BlackRock Dual Advantage Fund - Series 34 - 36M	NIFTY	Call Nifty 28/12/2017 8800	718	1,942.82	1,534.10	6.85%
	NIFTY	Call Nifty 28/12/2017 8900	739	1,885.58	1,856.45	8.53%
DSP BlackRock Dual Advantage Fund - Series 35 - 36M	NIFTY	Call Nifty 28/12/2017 8900	2,350	1,951.32	1,856.45	15.92%
DSP BlackRock Dual Advantage Fund - Series 36 - 36M	NIFTY	Call Nifty 28/12/2017 8700	1,657	1,979.42	1,584.00	13.92%

For the period 1 April 2014 to 31 March 2015, following non-hedging transactions through options have been squared off/expired:

(Amount in ₹)

Scheme	Underlying	Call/Put	Total Number of contracts entered into	Value of contracts	Net Profit/Loss value on all contracts (treat premium paid as loss)
DSP BlackRock Dual Advantage Fund - Series 1 - 36M (Maturity date 12-Mar-2015)	NIFTY	Call	9,969	230,502,342	322,035,471
DSP BlackRock Dual Advantage Fund - Series 2 - 36M	NIFTY	Call	5,325	202,763,900	212,659,088

Hedging Positions through swaps as on 31 March 2015: Nil

Note: In case of derivative transactions, end of the day position on the date of such transaction is considered as the basis to assess the nature of transaction as hedge/ non-hedge.

15. Following scheme has been rolled over (extension of maturity date) after obtaining consent of unit holders in writing and complying with the provisions laid under Regulation 33(4) of the Regulations. Original maturity date and revised maturity date are as mentioned below:

Original Name	Revised Name	Original Maturity Date	Revised Maturity Date
	DSP BlackRock Dual Advantage Fund - Series 11 - 36M (Maturity Date 4-Apr-2016)	05-January-2016	04-April-2016
ILINE RISCRRUCK LILISI MOVANTADE FLIND - NEGES 13 - 35M	DSP BlackRock Dual Advantage Fund - Series 13 - 35M (Maturity Date 4-Apr-2016)	05-January-2016	04-April-2016
DSP BlackRock Dual Advantage Fund - Series 14 - 33M	DSP BlackRock Dual Advantage Fund - Series 14 - 33M (Maturity Date 3-May-2016)	05-January-2016	03-May-2016

During the year, pursuant to roll over (extension of maturity date), the unit holders were given an option to either redeem their existing holdings on maturity or roll-over. Consequent to redemption from certain investors, difference between redemption proceeds and face value i.e. realised gain has been adjusted against 'Retained Surplus'.


16. Contingent liabilities:

As of March 31, 2016 / balance sheet date: Nil As of March 31, 2015 / balance sheet date: Nil

17. The accrual of 2 bps for Investor education and awareness initiatives across all schemes are transferred to a separate pool account named "DSP BlackRock Mutual Fund – Investor Education Fund" and the income accrued on the same is also credited to the said pool account. Payment of expenses related to Investor Education and Awareness is made from this pool account. As at March 31, 2016 balance of Investor Education and Awareness account under the head "Balances with banks" and "Sundry creditors" in the financial statements:

Summary of balance of Investor Education and Awareness:

Scheme Name	(Amount in ₹)
DSPBRDAF - S11 - 36M	411
DSPBRRGESS - Series 1	100,338
DSPBRDAF - S13 - 35M	289
DSPBRDAF - S14 - 33M	295
DSPBRDAF - S15 - 36M	473
DSPBRDAF - S16 - 36M	515
DSPBRDAF - S17 - 35M	307
DSPBRDAF - S18 - 34M	382
DSPBRDAF - S19 - 36M	392



DSP BLACKROCK MUTUAL FUND

SCHEDULES FORMING PART OF THE BALANCE SHEET AS AT MARCH 31, 2016/MATURITY DATE AND THE REVENUE ACCOUNT FOR THE YEAR/PERIOD APRIL 01, 2015 / LAUNCH DATE OF THE SCHEME TO MARCH 31, 2016/MATURITY DATE

Scheme Name	(Amount in ₹)
DSPBRDAF - S29 - 40M	560
DSPBR3YCEEF	3,593
DSPBRDAF - S34 - 36M	431
DSPBRDAF - S35 - 36M	723
DSPBRDAF - S36 - 36M	514
DSPBRDAF - S39 - 36M	133

18. Prior Period Comparatives:

Prior year / period figures have been reclassified wherever necessary to conform to current year's presentation.

For below listed scheme as this is the first Financial Statement since the date of launch, there is no comparative for the prior year/period:

DSPBRDAF - S39 - 36M

For below listed schemes, as these schemes were matured during the year, the financials are prepared only for part of the year and therefore prior period numbers are

DSPBRDAF - S2 - 36M	
DSPBRDAF - S3 - 36M	
DSPBRDAF - S4 - 36M	
DSPBRDAF - S5 - 36M	
DSPBRRGESS - Series 1	

For below listed schemes, as these schemes were launched in the previous year the financials were prepared only for part of the year and therefore prior period numbers are not comparable:

DSPBRDAF - S29 - 40M	
DSPBR3YCEEF	
DSPBRDAF - S34 - 36M	
DSPBRDAF - S35 - 36M	
DSPBRDAF - S36 - 36M	

19. Signatories to financial statements in capacity as Fund Managers:

Fund Managers	Scheme Name
_	DSP BlackRock Dual Advantage Fund - Series 2 - 36M
	DSP BlackRock Dual Advantage Fund - Series 3 - 36M
	DSP BlackRock Dual Advantage Fund - Series 4 - 36M
	DSP BlackRock Dual Advantage Fund - Series 5 - 36M
	DSP BlackRock Dual Advantage Fund - Series 11 - 36M
	DSP BlackRock Dual Advantage Fund - Series 13 - 35M
Dhawal Dalal and	DSP BlackRock Dual Advantage Fund - Series 14 - 33M
Vinit Sambre	DSP BlackRock Dual Advantage Fund - Series 15 - 36M
	DSP BlackRock Dual Advantage Fund - Series 16 - 36M
	DSP BlackRock Dual Advantage Fund - Series 17 - 35M
	DSP BlackRock Dual Advantage Fund - Series 18 - 34M
	DSP BlackRock Dual Advantage Fund - Series 19 - 36M
	DSP BlackRock Dual Advantage Fund - Series 29 - 40M
	DSP BlackRock Dual Advantage Fund - Series 34 - 36M
	DSP BlackRock Dual Advantage Fund - Series 35 - 36M
	DSP BlackRock Dual Advantage Fund - Series 36 - 36M
	DSP BlackRock Dual Advantage Fund - Series 39 - 36M
Vinit Sambre and Laukik Bagwe	DSP BlackRock 3 Years Close Ended Equity Fund
Harish Zaveri and Dhawal Dalal	DSP BlackRock RGESS* Fund - Series 1 (A closed ended equity scheme which shall invest in eligible securities as
	per * Rajiv Gandhi Equity Savings Scheme, 2012)

For S.R. BATLIBOI & CO. LLP

Chartered Accountants

Trustee Company Private Limited

For and on behalf of Board of DSP BlackRock For and on behalf of Board of DSP BlackRock Investment Managers Private Limited

ICAI Firm Registration No.: 301003E/E300005

Sd/per Shrawan Jalan Partner Membership No.: 102102 Sd/-Shitin D. Desai Chairman

Sd/-S. S. Thakur Director

Hemendra Kothari Chairman

Sd/-**Uday Khanna** Director

Sd/-

Sd/-Vinit Sambre* Fund Manager

Laukik Bagwe Fund Manager

Sd/-

Sd/-Naganath Sundaresan President & Chief

Investment Officer Place: Mumbai Date: 12th July, 2016

Sd/-Harish Zaveri **Dhawal Dalal** Fund Manager Fund Manager

Place: Mumbai Place: Mumbai Date: 13th July, 2016 Date: 13th July, 2016

*Signed on 08th July, 2016



DSP BLACKROCK MUTUAL FUND CASH FLOW STATEMENT FOR THE YEAR/PERIOD APRIL 01, 2015 / LAUNCH DATE OF THE SCHEME TO MARCH 31, 2016/MATURITY DATE

		DSP BlackRock Dual Series 2 (DSPBRDAF	2 - 36M	DSP BlackRock Dual Series 3 (DSPBRDAF	8 - 36M
		Period ended 06.04.15	Year ended 31.03.15	Period ended 19.05.15	Year ended 31.03.15
		₹	₹	₹	₹
A Cashflow from Operating Activity		1 467 671	160 622 120	2 442 701	02 224 745
Net income as per Revenue Account Add / (Less): Unrealised Appreciation reversed / (provided)		1,467,671 300	169,632,138 99,389,137	2,443,701 43,015,583	93,234,745 (31,656,252)
Add / (Less): Unrealised Appleciation reversed / (provided) Add / (Less): Unrealised loss provided / (written back)		(34)	(1,576,950)	(460,708)	(880,577)
Operating Profit Before Working Capital Changes		1,467,937	267,444,325	44,998,576	60,697,916
Adjustments for:-				, ,	, ,
(Increase)/decrease in other current assets		17,075,086	200,493,070	40,432,398	(12,944,095)
(Increase)/decrease in investments		1,047,866,800	(430,428,313)	472,014,555	(62,545,220)
Increase/(decrease) in current liabilities & provisions	(4)	842,403	(1,694,667)	92,191	(30,076)
Net Cash Generated From / (used in) Operating Activities B Cashflow from Financing Activities	(A)	1,067,252,226	35,814,415	557,537,720	(14,821,475)
Increase/(decrease) in unit corpus		_		_	
Increase/(decrease) in drift corpus Increase/(decrease) in premium on redemption		_	-	_	-
Dividend paid during the year / period (including dividend tax paid)		(631,491)	_	(328.236)	-
Net Cash from / (Used in) Financing Activities	(B)	(631,491)	-	(328,236)	-
Net Increase / (Decrease) in Cash & Cash Equivalents	(A+B)	1,066,620,735	35,814,415	557,209,484	(14,821,475)
Cash and cash equivalents as at the beginning of the year / period		41,618,568	5,804,153	23,717,287	38,538,762
Cash and cash equivalents as at the close of the year / period		1,108,239,303	41,618,568	580,926,771	23,717,287
Net Increase / (Decrease) in Cash & Cash Equivalents		1,066,620,735	35,814,415	557,209,484	(14,821,475)
Components in cash and cash equivalents With banks - on current account		424.445	179,875	348.931	1,050,821
Collateralised lending (reverse repurchase transactions) (Reverse		, ,		,	, ,
Repo) / Collateralised Borrowing and Lending Obligations (CBLO)		1,107,814,858	41,438,693	580,577,840	22,666,466
		1,108,239,303	41,618,568	580,926,771	23,717,287
		DSP BlackRock Dua		DSP BlackRock Dua	
		Series 4		Series 5	
	1				
		(DSPBRDAF			- S5 - 36M)
		Period ended 29.06.15	Year ended 31.03.15	Period ended 22.07.15	- 55 - 36M) Year ended 31.03.15
		Period ended	Year ended	Period ended	Year ended
A Cashflow from Operating Activity		Period ended 29.06.15 ₹	Year ended 31.03.15 ₹	Period ended 22.07.15 ₹	Year ended 31.03.15 ₹
Net income as per Revenue Account		Period ended 29.06.15 ₹ (20,978,760)	Year ended 31.03.15 ₹ 245,025,270	Period ended 22.07.15 ₹ (19,937,241)	Year ended 31.03.15 ₹ 321,684,769
Net income as per Revenue Account Add / (Less): Unrealised Appreciation reversed / (provided)		Period ended 29.06.15 ₹ (20,978,760) 355,582,829	Year ended 31.03.15 ₹ 245,025,270 (197,593,005)	Period ended 22.07.15 ₹ (19,937,241) 408,139,294	Year ended 31.03.15 ₹ 321,684,769 (263,556,108)
Net income as per Revenue Account Add / (Less): Unrealised Appreciation reversed / (provided) Add / (Less): Unrealised loss provided / (written back)		Period ended 29.06.15 ₹ (20,978,760) 355,582,829 (2,973,965)	Year ended 31.03.15 ₹ 245,025,270 (197,593,005) (72,915)	Period ended 22.07.15 ₹ (19,937,241) 408,139,294 (3,066,490)	Year ended 31.03.15 ₹ 321,684,769 (263,556,108) 358,174
Net income as per Revenue Account Add / (Less): Unrealised Appreciation reversed / (provided) Add / (Less): Unrealised loss provided / (written back) Operating Profit Before Working Capital Changes		Period ended 29.06.15 ₹ (20,978,760) 355,582,829	Year ended 31.03.15 ₹ 245,025,270 (197,593,005) (72,915)	Period ended 22.07.15 ₹ (19,937,241) 408,139,294 (3,066,490)	Year ended 31.03.15 ₹ 321,684,769 (263,556,108)
Net income as per Revenue Account Add / (Less): Unrealised Appreciation reversed / (provided) Add / (Less): Unrealised loss provided / (written back) Operating Profit Before Working Capital Changes Adjustments for:-		Period ended 29.06.15 ₹ (20,978,760) 355,582,829 (2,973,965) 331,630,104	Year ended 31.03.15 ₹ 245,025,270 (197,593,005) (72,915) 47,359,350	Period ended 22.07.15 ₹ (19,937,241) 408,139,294 (3,066,490) 385,135,563	Year ended 31.03.15 ₹ 321,684,769 (263,556,108) 358,174 58,486,835
Net income as per Revenue Account Add / (Less): Unrealised Appreciation reversed / (provided) Add / (Less): Unrealised loss provided / (written back) Operating Profit Before Working Capital Changes		Period ended 29.06.15 ₹ (20,978,760) 355,582,829 (2,973,965)	Year ended 31.03.15 ₹ 245,025,270 (197,593,005) (72,915)	Period ended 22.07.15 ₹ (19,937,241) 408,139,294 (3,066,490)	Year ended 31.03.15 ₹ 321,684,769 (263,556,108) 358,174
Net income as per Revenue Account Add / (Less): Unrealised Appreciation reversed / (provided) Add / (Less): Unrealised loss provided / (written back) Operating Profit Before Working Capital Changes Adjustments for:- (Increase)/decrease in other current assets (Increase)/decrease in investments Increase/(decrease) in current liabilities & provisions		Period ended 29.06.15 ₹ (20,978,760) 355,582,829 (2,973,965) 331,630,104 228,197,041 751,324,808 1,088,252	Year ended 31.03.15 ₹ 245,025,270 (197,593,005) (72,915) 47,359,350 (2,020,109) (33,343,548) 156,311	Period ended 22.07.15 ₹ (19,937,241) 408,139,294 (3,066,490) 385,135,563 263,192,845 907,603,840 (764,206)	Year ended 31.03.15 ₹ 321,684,769 (263,556,108) 358,174 58,486,835 2,901,437 (36,698,489) (1,852,770)
Net income as per Revenue Account Add / (Less): Unrealised Appreciation reversed / (provided) Add / (Less): Unrealised loss provided / (written back) Operating Profit Before Working Capital Changes Adjustments for:- (Increase)/decrease in other current assets (Increase)/decrease in investments Increase/(decrease) in current liabilities & provisions Net Cash Generated From / (used in) Operating Activities	(A)	Period ended 29.06.15 ₹ (20,978,760) 355,582,829 (2,973,965) 331,630,104 228,197,041 751,324,808	Year ended 31.03.15 ₹ 245,025,270 (197,593,005) (72,915) 47,359,350 (2,020,109) (33,343,548)	Period ended 22.07.15 ₹ (19,937,241) 408,139,294 (3,066,490) 385,135,563 263,192,845 907,603,840	Year ended 31.03.15 ₹ 321,684,769 (263,556,108) 358,174 58,486,835 2,901,437 (36,698,489)
Net income as per Revenue Account Add / (Less): Unrealised Appreciation reversed / (provided) Add / (Less): Unrealised loss provided / (written back) Operating Profit Before Working Capital Changes Adjustments for:- (Increase)/decrease in other current assets (Increase)/decrease in investments Increase/(decrease) in current liabilities & provisions Net Cash Generated From / (used in) Operating Activities B Cashflow from Financing Activities	(A)	Period ended 29.06.15 ₹ (20,978,760) 355,582,829 (2,973,965) 331,630,104 228,197,041 751,324,808 1,088,252	Year ended 31.03.15 ₹ 245,025,270 (197,593,005) (72,915) 47,359,350 (2,020,109) (33,343,548) 156,311	Period ended 22.07.15 ₹ (19,937,241) 408,139,294 (3,066,490) 385,135,563 263,192,845 907,603,840 (764,206)	Year ended 31.03.15 ₹ 321,684,769 (263,556,108) 358,174 58,486,835 2,901,437 (36,698,489) (1,852,770)
Net income as per Revenue Account Add / (Less): Unrealised Appreciation reversed / (provided) Add / (Less): Unrealised loss provided / (written back) Operating Profit Before Working Capital Changes Adjustments for:- (Increase)/decrease in other current assets (Increase)/decrease in investments Increase/(decrease) in current liabilities & provisions Net Cash Generated From / (used in) Operating Activities B Cashflow from Financing Activities Increase/(decrease) in unit corpus	(A)	Period ended 29.06.15 ₹ (20,978,760) 355,582,829 (2,973,965) 331,630,104 228,197,041 751,324,808 1,088,252	Year ended 31.03.15 ₹ 245,025,270 (197,593,005) (72,915) 47,359,350 (2,020,109) (33,343,548) 156,311	Period ended 22.07.15 ₹ (19,937,241) 408,139,294 (3,066,490) 385,135,563 263,192,845 907,603,840 (764,206)	Year ended 31.03.15 ₹ 321,684,769 (263,556,108) 358,174 58,486,835 2,901,437 (36,698,489) (1,852,770)
Net income as per Revenue Account Add / (Less): Unrealised Appreciation reversed / (provided) Add / (Less): Unrealised loss provided / (written back) Operating Profit Before Working Capital Changes Adjustments for:- (Increase)/decrease in other current assets (Increase)/decrease in investments Increase)/decrease) in current liabilities & provisions Net Cash Generated From / (used in) Operating Activities B Cashflow from Financing Activities Increase/(decrease) in unit corpus Increase/(decrease) in premium on redemption	(A)	Period ended 29.06.15 ₹ (20,978,760) 355,582,829 (2,973,965) 331,630,104 228,197,041 751,324,808 1,088,252 1,312,240,205	Year ended 31.03.15 ₹ 245,025,270 (197,593,005) (72,915) 47,359,350 (2,020,109) (33,343,548) 156,311	Period ended 22.07.15 ₹ (19,937,241) 408,139,294 (3,066,490) 385,135,563 263,192,845 907,603,840 (764,206) 1,555,168,042	Year ended 31.03.15 ₹ 321,684,769 (263,556,108) 358,174 58,486,835 2,901,437 (36,698,489) (1,852,770)
Net income as per Revenue Account Add / (Less): Unrealised Appreciation reversed / (provided) Add / (Less): Unrealised loss provided / (written back) Operating Profit Before Working Capital Changes Adjustments for:- (Increase)/decrease in other current assets (Increase)/decrease in investments Increase/(decrease) in current liabilities & provisions Net Cash Generated From / (used in) Operating Activities B Cashflow from Financing Activities Increase/(decrease) in unit corpus Increase/(decrease) in premium on redemption Dividend paid during the year / period (including dividend tax paid)		Period ended 29.06.15 ₹ (20,978,760) 355,582,829 (2,973,965) 331,630,104 228,197,041 751,324,808 1,088,252 1,312,240,205	Year ended 31.03.15 ₹ 245,025,270 (197,593,005) (72,915) 47,359,350 (2,020,109) (33,343,548) 156,311	Period ended 22.07.15 (19,937,241) 408,139,294 (3,066,490) 385,135,563 263,192,845 907,603,840 (764,206) 1,555,168,042	Year ended 31.03.15 ₹ 321,684,769 (263,556,108) 358,174 58,486,835 2,901,437 (36,698,489) (1,852,770)
Net income as per Revenue Account Add / (Less): Unrealised Appreciation reversed / (provided) Add / (Less): Unrealised loss provided / (written back) Operating Profit Before Working Capital Changes Adjustments for:- (Increase)/decrease in other current assets (Increase)/decrease in investments Increase)/decrease) in current liabilities & provisions Net Cash Generated From / (used in) Operating Activities B Cashflow from Financing Activities Increase/(decrease) in unit corpus Increase/(decrease) in premium on redemption	(A) (B) (A+B)	Period ended 29.06.15 ₹ (20,978,760) 355,582,829 (2,973,965) 331,630,104 228,197,041 751,324,808 1,088,252 1,312,240,205	Year ended 31.03.15 ₹ 245,025,270 (197,593,005) (72,915) 47,359,350 (2,020,109) (33,343,548) 156,311	Period ended 22.07.15 ₹ (19,937,241) 408,139,294 (3,066,490) 385,135,563 263,192,845 907,603,840 (764,206) 1,555,168,042	Year ended 31.03.15 ₹ 321,684,769 (263,556,108) 358,174 58,486,835 2,901,437 (36,698,489) (1,852,770)
Net income as per Revenue Account Add / (Less): Unrealised Appreciation reversed / (provided) Add / (Less): Unrealised loss provided / (written back) Operating Profit Before Working Capital Changes Adjustments for:- (Increase)/decrease in other current assets (Increase)/decrease in investments Increase/(decrease) in current liabilities & provisions Net Cash Generated From / (used in) Operating Activities Cashflow from Financing Activities Increase/(decrease) in unit corpus Increase/(decrease) in premium on redemption Dividend paid during the year / period (including dividend tax paid) Net Cash from / (Used in) Financing Activities Net Increase / (Decrease) in Cash & Cash Equivalents Cash and cash equivalents as at the beginning of the year / period	(B)	Period ended 29.06.15 ₹ (20,978,760) 355,582,829 (2,973,965) 331,630,104 228,197,041 751,324,808 1,088,252 1,312,240,205 (696,352) (696,352) (696,352) 1311,543,853 15,548,144	Year ended 31.03.15 ₹ 245,025,270 (197,593,005) (72,915) 47,359,350 (2,020,109) (33,343,548) 156,311 12,152,004	Period ended 22.07.15 ₹ (19,937,241) 408,139,294 (3,066,490) 385,135,563 263,192,845 907,603,840 (764,206) 1,555,168,042 (559,215) (559,215) (559,215) 1,554,608,827 23,583,690	Year ended 31.03.15 ₹ 321,684,769 (263,556,108) 358,174 58,486,835 2,901,437 (36,698,489) (1,852,770) 22,837,013
Net income as per Revenue Account Add / (Less): Unrealised Appreciation reversed / (provided) Add / (Less): Unrealised loss provided / (written back) Operating Profit Before Working Capital Changes Adjustments for:- (Increase)/decrease in other current assets (Increase)/decrease in investments Increase/(decrease) in current liabilities & provisions Net Cash Generated From / (used in) Operating Activities B Cashflow from Financing Activities Increase/(decrease) in unit corpus Increase/(decrease) in premium on redemption Dividend paid during the year / period (including dividend tax paid) Net Cash from / (Used in) Financing Activities Net Increase / (Decrease) in Cash & Cash Equivalents Cash and cash equivalents as at the beginning of the year / period Cash and cash equivalents as at the close of the year / period	(B)	Period ended 29.06.15 ₹ (20,978,760) 355,582,829 (2,973,965) 331,630,104 228,197,041 751,324,808 1,088,252 1,312,240,205 (696,352) (696,352) (696,352) 1,311,543,853 15,548,144 1,327,091,997	Year ended 31.03.15 ₹ 245,025,270 (197,593,005) (72,915) 47,359,350 (2,020,109) (33,343,548) 156,311 12,152,004	Period ended 22.07.15 (19,937,241) 408,139,294 (3,066,490) 385,135,563 263,192,845 907,603,840 (764,206) 1,555,168,042 (559,215) (559,215) 1,554,608,827 23,583,690 1,578,192,517	Year ended 31.03.15 ₹ 321,684,769 (263,556,108) 358,174 58,486,835 2,901,437 (36,698,489) (1,852,770) 22,837,013
Net income as per Revenue Account Add / (Less): Unrealised Appreciation reversed / (provided) Add / (Less): Unrealised loss provided / (written back) Operating Profit Before Working Capital Changes Adjustments for:- (Increase)/decrease in other current assets (Increase)/decrease in investments Increase/(decrease) in current liabilities & provisions Net Cash Generated From / (used in) Operating Activities Cashflow from Financing Activities Increase/(decrease) in unit corpus Increase/(decrease) in premium on redemption Dividend paid during the year / period (including dividend tax paid) Net Cash from / (Used in) Financing Activities Net Increase / (Decrease) in Cash & Cash Equivalents Cash and cash equivalents as at the close of the year / period Cash and cash equivalents as at the close of the year / period Net Increase / (Decrease) in Cash & Cash Equivalents	(B)	Period ended 29.06.15 ₹ (20,978,760) 355,582,829 (2,973,965) 331,630,104 228,197,041 751,324,808 1,088,252 1,312,240,205 (696,352) (696,352) (696,352) 1311,543,853 15,548,144	Year ended 31.03.15 ₹ 245,025,270 (197,593,005) (72,915) 47,359,350 (2,020,109) (33,343,548) 156,311 12,152,004	Period ended 22.07.15 ₹ (19,937,241) 408,139,294 (3,066,490) 385,135,563 263,192,845 907,603,840 (764,206) 1,555,168,042 (559,215) (559,215) (559,215) 1,554,608,827 23,583,690	Year ended 31.03.15 ₹ 321,684,769 (263,556,108) 358,174 58,486,835 2,901,437 (36,698,489) (1,852,770) 22,837,013
Net income as per Revenue Account Add / (Less): Unrealised Appreciation reversed / (provided) Add / (Less): Unrealised loss provided / (written back) Operating Profit Before Working Capital Changes Adjustments for: (Increase)/decrease in other current assets (Increase)/decrease in investments Increase/(decrease) in current liabilities & provisions Net Cash Generated From / (used in) Operating Activities Increase/(decrease) in unit corpus Increase/(decrease) in premium on redemption Dividend paid during the year / period (including dividend tax paid) Net Cash from / (Used in) Financing Activities Net Increase / (Decrease) in Cash & Cash Equivalents Cash and cash equivalents as at the beginning of the year / period Cash and cash equivalents as at the close of the year / period Net Increase / (Decrease) in Cash & Cash Equivalents Components in cash and cash equivalents	(B)	Period ended 29.06.15	Year ended 31.03.15 ₹ 245,025,270 (197,593,005) (72,915) 47,359,350 (2,020,109) (33,343,548) 156,311 12,152,004	Period ended 22.07.15 ₹ (19,937,241) 408,139,294 (3,066,490) 385,135,563 263,192,845 907,603,840 (764,206) 1,555,168,042 - (559,215) (559,215) 1,554,608,827 23,583,690 1,578,192,517 1,554,608,827	Year ended 31.03.15 ₹ 321,684,769 (263,556,108) 358,174 58,486,835 2,901,437 (36,698,489) (1,852,770) 22,837,013
Net income as per Revenue Account Add / (Less): Unrealised Appreciation reversed / (provided) Add / (Less): Unrealised loss provided / (written back) Operating Profit Before Working Capital Changes Adjustments for:- (Increase)/decrease in other current assets (Increase)/decrease in investments Increase)/decrease) in current liabilities & provisions Net Cash Generated From / (used in) Operating Activities Increase/(decrease) in unit corpus Increase/(decrease) in unit corpus Increase/(decrease) in premium on redemption Dividend paid during the year / period (including dividend tax paid) Net Cash from / (Used in) Financing Activities Net Increase / (Decrease) in Cash & Cash Equivalents Cash and cash equivalents as at the beginning of the year / period Net Increase / (Decrease) in Cash & Cash Equivalents Components in cash and cash equivalents With banks - on current account	(B)	Period ended 29.06.15 ₹ (20,978,760) 355,582,829 (2,973,965) 331,630,104 228,197,041 751,324,808 1,088,252 1,312,240,205 (696,352) (696,352) (696,352) (696,352) 1,311,543,853 15,548,144 1,327,091,997 1,311,543,853	Year ended 31.03.15 ₹ 245,025,270 (197,593,005) (72,915) 47,359,350 (2,020,109) (33,343,548) 156,311 12,152,004 12,152,004 3,396,140 15,548,144 12,152,004 570,303	Period ended 22.07.15 ₹ (19,937,241) 408,139,294 (3,066,490) 385,135,563 263,192,845 907,603,840 (764,206) 1,555,168,042 - (559,215) (559,215) 1,554,608,827 23,583,690 1,578,192,517 1,554,608,827 502,868	Year ended 31.03.15 ₹ 321,684,769 (263,556,108) 358,174 58,486,835 2,901,437 (36,698,489) (1,852,770) 22,837,013 22,837,013 746,677 23,583,690 22,837,013 617,667
Net income as per Revenue Account Add / (Less): Unrealised Appreciation reversed / (provided) Add / (Less): Unrealised loss provided / (written back) Operating Profit Before Working Capital Changes Adjustments for: (Increase)/decrease in other current assets (Increase)/decrease in investments Increase/(decrease) in current liabilities & provisions Net Cash Generated From / (used in) Operating Activities Increase/(decrease) in unit corpus Increase/(decrease) in premium on redemption Dividend paid during the year / period (including dividend tax paid) Net Cash from / (Used in) Financing Activities Net Increase / (Decrease) in Cash & Cash Equivalents Cash and cash equivalents as at the beginning of the year / period Cash and cash equivalents as at the close of the year / period Net Increase / (Decrease) in Cash & Cash Equivalents Components in cash and cash equivalents	(B)	Period ended 29.06.15	Year ended 31.03.15 ₹ 245,025,270 (197,593,005) (72,915) 47,359,350 (2,020,109) (33,343,548) 156,311 12,152,004	Period ended 22.07.15 ₹ (19,937,241) 408,139,294 (3,066,490) 385,135,563 263,192,845 907,603,840 (764,206) 1,555,168,042 - (559,215) (559,215) 1,554,608,827 23,583,690 1,578,192,517 1,554,608,827	Year ended 31.03.15 ₹ 321,684,769 (263,556,108) 358,174 58,486,835 2,901,437 (36,698,489) (1,852,770) 22,837,013

Note: The above cashflow statement has been prepared under the indirect method set out in Accounting Standard 3 - Cash Flow Statement, issued by the Institute of Chartered Accountants of India

As per our attached report of even date

For S.R. BATLIBOI & CO. LLP Chartered Accountants ICAI Firm Registration No.: 301003E/E300005 Sd/per Shrawan Jalan

Membership No.: 102102

For and on behalf of Board of DSP Black-**Rock Trustee Company Private Limited**

Sd/-Sd/-Shitin D. Desai S. S. Thakur Chairman Director

For and on behalf of Board of DSP BlackRock Investment Managers **Private Limited**

Sd/-Sd/-Sd/-Hemendra Kothari **Uday Khanna** Vinit Sambre* Chairman Director Fund Manager Sd/-Sd/-Sd/-


Naganath Sundaresan Harish Zaveri **Dhawal Dalal** President & Chief Fund Manager Fund Manager Investment Officer

*Signed on 08th July, 2016 Mumbai, 13th July, 2016 Mumbai, 13th July, 2016 Mumbai, 12th July, 2016

Sd/-

Laukik Bagwe

Fund Manager



DSP BLACKROCK MUTUAL FUND CASH FLOW STATEMENT FOR THE YEAR/PERIOD APRIL 01, 2015 / LAUNCH DATE OF THE SCHEME TO MARCH 31, 2016/MATURITY DATE

			DSP BlackRock Dua - Series 11 - 36M (M 2016) (DSPBRD	laturity Date 4-Apr- AF - S11 - 36M)		laturity Date 4-Apr- AF - S13 - 35M)
			Year ended 31.03.16 ₹	Year ended 31.03.15 ₹	Year ended 31.03.16 ₹	Year ended 31.03.15 ₹
A	Cashflow from Operating Activity		`	\	`	\
	Net income as per Revenue Account		(112,888,964)	271,341,929	(68,907,505)	181,724,176
	Add / (Less): Unrealised Appreciation reversed / (provided)		262,386,868	(197,654,247)	182,806,003	(138,864,636)
	Add / (Less): Unrealised loss provided / (written back)		69,837	(7,462,960)	53,698	(3,365,470)
	Operating Profit Before Working Capital Changes Adjustments for:-		149,567,741	66,224,722	113,952,196	39,494,070
	(Increase)/decrease in other current assets		210,525,042	(446,551)	140,422,024	(7,459,381)
	(Increase)/decrease in investments		625,494,161	(49,383,266)	326,777,785	(21,971,035)
	Increase/(decrease) in current liabilities & provisions		(1,513,123)	547,911	(888,520)	223,829
	Net Cash Generated From / (used in) Operating Activities	(A)	984,073,821	16,942,816	580,263,485	10,287,483
В	Cashflow from Financing Activities		(/ ·	
	Increase/(decrease) in unit corpus		(462,202,446)	-	(247,605,809)	-
	Increase/(decrease) in premium on redemption Dividend paid during the year / period (including dividend tax paid)		(129,768,543) (1,902,532)	-	(75,294,839) (1,161,107)	-
	Net Cash from / (Used in) Financing Activities	(B)	(593,873,521)		(324,061,755)	
	Net Increase / (Decrease) in Cash & Cash Equivalents	(A+B)	390,200,300	16,942,816	256,201,730	10,287,483
	Cash and cash equivalents as at the beginning of the year / period	(,,,,	19,001,987	2,059,171	13,323,810	3,036,327
	Cash and cash equivalents as at the close of the year / period		409,202,287	19,001,987	269,525,540	13,323,810
	Net Increase / (Decrease) in Cash & Cash Equivalents		390,200,300	16,942,816	256,201,730	10,287,483
	Components in cash and cash equivalents					
	With banks - on current account		855,814	429,464	758,226	442,867
	Collateralised lending (reverse repurchase transactions) (Reverse		408,346,473	18,572,523	268,767,314	12,880,943
	Repo) / Collateralised Borrowing and Lending Obligations (CBLO)		409,202,287	19,001,987	269,525,540	13,323,810
\vdash		l	409,202,207	19,001,967		
			DSP BlackRock RGI (DSPBRRGES		- Series 14 - 33M (M	al Advantage Fund aturity Date 3-May- AF - S14 - 33M)
			Period ended	Year ended	Year ended	Year ended
1			23.03.16 ∍	31.03.15 ∍	31.03.16 ∍	31.03.15
_	Cashflow from Operating Activity		23.03.16 ₹	31.03.15	31.03.16	
Α	Cashflow from Operating Activity Net income as per Revenue Account					31.03.15 ₹
Α	Cashflow from Operating Activity Net income as per Revenue Account Add / (Less): Unrealised Appreciation reversed / (provided)		₹	₹	₹	31.03.15
A	Net income as per Revenue Account Add / (Less): Unrealised Appreciation reversed / (provided) Add / (Less): Unrealised loss provided / (written back)		₹ (82,052,148) 104,951,139	₹ 162,392,208 (60,669,600) -	₹ (68,760,989) 193,695,551 (2,029,343)	31.03.15 ₹ 175,176,434 (131,534,115) (6,626,554)
A	Net income as per Revenue Account Add / (Less): Unrealised Appreciation reversed / (provided) Add / (Less): Unrealised loss provided / (written back) Operating Profit Before Working Capital Changes		₹ (82,052,148)	₹ 162,392,208	₹ (68,760,989) 193,695,551	31.03.15 ₹ 175,176,434 (131,534,115) (6,626,554)
A	Net income as per Revenue Account Add / (Less): Unrealised Appreciation reversed / (provided) Add / (Less): Unrealised loss provided / (written back) Operating Profit Before Working Capital Changes Adjustments for:-		₹ (82,052,148) 104,951,139	₹ 162,392,208 (60,669,600) - 101,722,608	(68,760,989) 193,695,551 (2,029,343) 122,905,219	31.03.15 ₹ 175,176,434 (131,534,115) (6,626,554) 37,015,765
A	Net income as per Revenue Account Add / (Less): Unrealised Appreciation reversed / (provided) Add / (Less): Unrealised loss provided / (written back) Operating Profit Before Working Capital Changes Adjustments for:- (Increase)/decrease in other current assets		₹ (82,052,148) 104,951,139	₹ 162,392,208 (60,669,600) - 101,722,608 303,900	(68,760,989) 193,695,551 (2,029,343) 122,905,219 161,362,882	31.03.15 ₹ 175,176,434 (131,534,115) (6,626,554) 37,015,765 (32,190,056)
A	Net income as per Revenue Account Add / (Less): Unrealised Appreciation reversed / (provided) Add / (Less): Unrealised loss provided / (written back) Operating Profit Before Working Capital Changes Adjustments for:- (Increase)/decrease in other current assets (Increase)/decrease in investments		(82,052,148) 104,951,139 - 22,898,991 (472,336) 135,411,189	162,392,208 (60,669,600) - 101,722,608 303,900 (112,649,181)	(68,760,989) 193,695,551 (2,029,343) 122,905,219 161,362,882 324,766,469	31.03.15 ₹ 175,176,434 (131,534,115) (6,626,554) 37,015,765 (32,190,056) 1,224,930
A	Net income as per Revenue Account Add / (Less): Unrealised Appreciation reversed / (provided) Add / (Less): Unrealised loss provided / (written back) Operating Profit Before Working Capital Changes Adjustments for:- (Increase)/decrease in other current assets (Increase)/decrease in investments Increase/(decrease) in current liabilities & provisions	(A)	(82,052,148) 104,951,139 - 22,898,991 (472,336) 135,411,189 (539,420)	₹ 162,392,208 (60,669,600) - 101,722,608 303,900 (112,649,181) 821,436	(68,760,989) 193,695,551 (2,029,343) 122,905,219 161,362,882 324,766,469 (859,290)	31.03.15 ₹ 175,176,434 (131,534,115) (6,626,554) 37,015,765 (32,190,056) 1,224,930 366,727
	Net income as per Revenue Account Add / (Less): Unrealised Appreciation reversed / (provided) Add / (Less): Unrealised loss provided / (written back) Operating Profit Before Working Capital Changes Adjustments for:- (Increase)/decrease in other current assets (Increase)/decrease in investments Increase/(decrease) in current liabilities & provisions Net Cash Generated From / (used in) Operating Activities	(A)	(82,052,148) 104,951,139 - 22,898,991 (472,336) 135,411,189	162,392,208 (60,669,600) - 101,722,608 303,900 (112,649,181)	(68,760,989) 193,695,551 (2,029,343) 122,905,219 161,362,882 324,766,469	31.03.15 ₹ 175,176,434 (131,534,115) (6,626,554) 37,015,765 (32,190,056) 1,224,930 366,727
В	Net income as per Revenue Account Add / (Less): Unrealised Appreciation reversed / (provided) Add / (Less): Unrealised loss provided / (written back) Operating Profit Before Working Capital Changes Adjustments for:- (Increase)/decrease in other current assets (Increase)/decrease in investments Increase/(decrease) in current liabilities & provisions Net Cash Generated From / (used in) Operating Activities Cashflow from Financing Activities	(A)	(82,052,148) 104,951,139 - 22,898,991 (472,336) 135,411,189 (539,420)	₹ 162,392,208 (60,669,600) - 101,722,608 303,900 (112,649,181) 821,436	(68,760,989) 193,695,551 (2,029,343) 122,905,219 161,362,882 324,766,469 (859,290) 608,175,280	31.03.15 ₹ 175,176,434 (131,534,115) (6,626,554) 37,015,765 (32,190,056) 1,224,930 366,727
	Net income as per Revenue Account Add / (Less): Unrealised Appreciation reversed / (provided) Add / (Less): Unrealised loss provided / (written back) Operating Profit Before Working Capital Changes Adjustments for:- (Increase)/decrease in other current assets (Increase)/decrease in investments Increase/(decrease) in current liabilities & provisions Net Cash Generated From / (used in) Operating Activities	(A)	(82,052,148) 104,951,139 - 22,898,991 (472,336) 135,411,189 (539,420)	₹ 162,392,208 (60,669,600) - 101,722,608 303,900 (112,649,181) 821,436	(68,760,989) 193,695,551 (2,029,343) 122,905,219 161,362,882 324,766,469 (859,290)	31.03.15 ₹ 175,176,434 (131,534,115) (6,626,554) 37,015,765 (32,190,056) 1,224,930 366,727
	Net income as per Revenue Account Add / (Less): Unrealised Appreciation reversed / (provided) Add / (Less): Unrealised loss provided / (written back) Operating Profit Before Working Capital Changes Adjustments for:- (Increase)/decrease in other current assets (Increase)/decrease in investments Increase/(decrease) in current liabilities & provisions Net Cash Generated From / (used in) Operating Activities Cashflow from Financing Activities Increase/(decrease) in unit corpus Increase/(decrease) in premium on redemption Dividend paid during the year / period (including dividend tax paid)	(A)	(82,052,148) 104,951,139 - 22,898,991 (472,336) 135,411,189 (539,420)	₹ 162,392,208 (60,669,600) - 101,722,608 303,900 (112,649,181) 821,436	(68,760,989) 193,695,551 (2,029,343) 122,905,219 161,362,882 324,766,469 (859,290) 608,175,280 (232,664,114) (71,280,830) (593,110)	31.03.15 ₹ 175,176,434 (131,534,115) (6,626,554) 37,015,765 (32,190,056) 1,224,930 366,727
	Net income as per Revenue Account Add / (Less): Unrealised Appreciation reversed / (provided) Add / (Less): Unrealised loss provided / (written back) Operating Profit Before Working Capital Changes Adjustments for:- (Increase)/decrease in other current assets (Increase)/decrease in investments Increase/(decrease) in current liabilities & provisions Net Cash Generated From / (used in) Operating Activities Cashflow from Financing Activities Increase/(decrease) in unit corpus Increase/(decrease) in premium on redemption Dividend paid during the year / period (including dividend tax paid) Net Cash from / (Used in) Financing Activities	(B)	₹ (82,052,148) 104,951,139	₹ 162,392,208 (60,669,600)	(68,760,989) 193,695,551 (2,029,343) 122,905,219 161,362,882 324,766,469 (859,290) 608,175,280 (232,664,114) (71,280,830) (593,110) (304,538,054)	31.03.15 ₹ 175,176,434 (131,534,115) (6,626,554) 37,015,765 (32,190,056) 1,224,930 366,727 6,417,366
	Net income as per Revenue Account Add / (Less): Unrealised Appreciation reversed / (provided) Add / (Less): Unrealised loss provided / (written back) Operating Profit Before Working Capital Changes Adjustments for:- (Increase)/decrease in other current assets (Increase)/decrease in investments Increase/(decrease) in current liabilities & provisions Net Cash Generated From / (used in) Operating Activities Cashflow from Financing Activities Increase/(decrease) in unit corpus Increase/(decrease) in premium on redemption Dividend paid during the year / period (including dividend tax paid) Net Cash from / (Used in) Financing Activities Net Increase / (Decrease) in Cash & Cash Equivalents		(82,052,148) 104,951,139 	₹ 162,392,208 (60,669,600) - 101,722,608 303,900 (112,649,181) 821,436 (9,801,237) (9,801,237)	(68,760,989) 193,695,551 (2,029,343) 122,905,219 161,362,882 324,766,469 (859,290) 608,175,280 (232,664,114) (71,280,830) (593,110) (304,538,054) 303,637,226	31.03.15 ₹ 175,176,434 (131,534,115) (6,626,554) 37,015,765 (32,190,056) 1,224,930 366,727 6,417,366
	Net income as per Revenue Account Add / (Less): Unrealised Appreciation reversed / (provided) Add / (Less): Unrealised loss provided / (written back) Operating Profit Before Working Capital Changes Adjustments for:- (Increase)/decrease in other current assets (Increase)/decrease in investments Increase/(decrease) in current liabilities & provisions Net Cash Generated From / (used in) Operating Activities Cashflow from Financing Activities Increase/(decrease) in unit corpus Increase/(decrease) in premium on redemption Dividend paid during the year / period (including dividend tax paid) Net Cash from / (Used in) Financing Activities Net Increase / (Decrease) in Cash & Cash Equivalents Cash and cash equivalents as at the beginning of the year / period	(B)	(82,052,148) 104,951,139 	₹ 162,392,208 (60,669,600) - 101,722,608 303,900 (112,649,181) 821,436 (9,801,237) (9,801,237) 23,388,048	(68,760,989) 193,695,551 (2,029,343) 122,905,219 161,362,882 324,766,469 (859,290) 608,175,280 (232,664,114) (71,280,830) (593,110) (304,538,054) 303,637,226 9,137,538	31.03.15 ₹ 175,176,434 (131,534,115) (6,626,554) 37,015,765 (32,190,056) 1,224,930 366,727 6,417,366
	Net income as per Revenue Account Add / (Less): Unrealised Appreciation reversed / (provided) Add / (Less): Unrealised loss provided / (written back) Operating Profit Before Working Capital Changes Adjustments for:- (Increase)/decrease in other current assets (Increase)/decrease in investments Increase/(decrease) in current liabilities & provisions Net Cash Generated From / (used in) Operating Activities Cashflow from Financing Activities Increase/(decrease) in unit corpus Increase/(decrease) in premium on redemption Dividend paid during the year / period (including dividend tax paid) Net Cash from / (Used in) Financing Activities Net Increase / (Decrease) in Cash & Cash Equivalents Cash and cash equivalents as at the beginning of the year / period Cash and cash equivalents as at the close of the year / period	(B)	(82,052,148) 104,951,139 	₹ 162,392,208 (60,669,600) - 101,722,608 303,900 (112,649,181) 821,436 (9,801,237) (9,801,237) 23,388,048 13,586,811	(68,760,989) 193,695,551 (2,029,343) 122,905,219 161,362,882 324,766,469 (859,290) 608,175,280 (232,664,114) (71,280,830) (593,110) (304,538,054) 303,637,226 9,137,538 312,774,764	31.03.15 ₹ 175,176,434 (131,534,115) (6,626,554) 37,015,765 (32,190,056) 1,224,930 366,727 6,417,366
	Net income as per Revenue Account Add / (Less): Unrealised Appreciation reversed / (provided) Add / (Less): Unrealised loss provided / (written back) Operating Profit Before Working Capital Changes Adjustments for:- (Increase)/decrease in other current assets (Increase)/decrease in investments Increase/(decrease) in current liabilities & provisions Net Cash Generated From / (used in) Operating Activities Cashflow from Financing Activities Increase/(decrease) in unit corpus Increase/(decrease) in premium on redemption Dividend paid during the year / period (including dividend tax paid) Net Cash from / (Used in) Financing Activities Net Increase / (Decrease) in Cash & Cash Equivalents Cash and cash equivalents as at the beginning of the year / period Net Increase / (Decrease) in Cash & Cash Equivalents	(B)	(82,052,148) 104,951,139 	₹ 162,392,208 (60,669,600) - 101,722,608 303,900 (112,649,181) 821,436 (9,801,237) (9,801,237) 23,388,048	(68,760,989) 193,695,551 (2,029,343) 122,905,219 161,362,882 324,766,469 (859,290) 608,175,280 (232,664,114) (71,280,830) (593,110) (304,538,054) 303,637,226 9,137,538	31.03.15 ₹ 175,176,434 (131,534,115) (6,626,554) 37,015,765 (32,190,056) 1,224,930 366,727 6,417,366
	Net income as per Revenue Account Add / (Less): Unrealised Appreciation reversed / (provided) Add / (Less): Unrealised loss provided / (written back) Operating Profit Before Working Capital Changes Adjustments for:- (Increase)/decrease in other current assets (Increase)/decrease in investments Increase/(decrease) in current liabilities & provisions Net Cash Generated From / (used in) Operating Activities Cashflow from Financing Activities Increase/(decrease) in unit corpus Increase/(decrease) in premium on redemption Dividend paid during the year / period (including dividend tax paid) Net Cash from / (Used in) Financing Activities Net Increase / (Decrease) in Cash & Cash Equivalents Cash and cash equivalents as at the beginning of the year / period Net Increase / (Decrease) in Cash & Cash Equivalents Cash and cash equivalents as at the close of the year / period Net Increase / (Decrease) in Cash & Cash Equivalents Components in cash and cash equivalents	(B)	₹ (82,052,148) 104,951,139	₹ 162,392,208 (60,669,600) - 101,722,608 303,900 (112,649,181) 821,436 (9,801,237) (9,801,237) 23,388,048 13,586,811 (9,801,237)	(68,760,989) 193,695,551 (2,029,343) 122,905,219 161,362,882 324,766,469 (859,290) 608,175,280 (232,664,114) (71,280,830) (593,110) (304,538,054) 303,637,226 9,137,538 312,774,764 303,637,226	31.03.15 ₹ 175,176,434 (131,534,115) (6,626,554) 37,015,765 (32,190,056) 1,224,930 366,727 6,417,366
	Net income as per Revenue Account Add / (Less): Unrealised Appreciation reversed / (provided) Add / (Less): Unrealised loss provided / (written back) Operating Profit Before Working Capital Changes Adjustments for:- (Increase)/decrease in other current assets (Increase)/decrease in investments Increase/(decrease) in current liabilities & provisions Net Cash Generated From / (used in) Operating Activities Cashflow from Financing Activities Increase/(decrease) in unit corpus Increase/(decrease) in premium on redemption Dividend paid during the year / period (including dividend tax paid) Net Cash from / (Used in) Financing Activities Net Increase / (Decrease) in Cash & Cash Equivalents Cash and cash equivalents as at the beginning of the year / period Cash and cash equivalents as at the close of the year / period Net Increase / (Decrease) in Cash & Cash Equivalents Components in cash and cash equivalents With banks - on current account	(B)	₹ (82,052,148) 104,951,139	₹ 162,392,208 (60,669,600) - 101,722,608 303,900 (112,649,181) 821,436 (9,801,237) (9,801,237) 23,388,048 13,586,811 (9,801,237) 3,598,305	(68,760,989) 193,695,551 (2,029,343) 122,905,219 161,362,882 324,766,469 (859,290) 608,175,280 (232,664,114) (71,280,830) (593,110) (304,538,054) 303,637,226 9,137,538 312,774,764 303,637,226	31.03.15 ₹ 175,176,434 (131,534,115) (6,626,554) 37,015,765 (32,190,056) 1,224,930 366,727 6,417,366
	Net income as per Revenue Account Add / (Less): Unrealised Appreciation reversed / (provided) Add / (Less): Unrealised loss provided / (written back) Operating Profit Before Working Capital Changes Adjustments for:- (Increase)/decrease in other current assets (Increase)/decrease in investments Increase/(decrease) in current liabilities & provisions Net Cash Generated From / (used in) Operating Activities Cashflow from Financing Activities Increase/(decrease) in unit corpus Increase/(decrease) in premium on redemption Dividend paid during the year / period (including dividend tax paid) Net Cash from / (Used in) Financing Activities Net Increase / (Decrease) in Cash & Cash Equivalents Cash and cash equivalents as at the beginning of the year / period Net Increase / (Decrease) in Cash & Cash Equivalents Cash and cash equivalents as at the close of the year / period Net Increase / (Decrease) in Cash & Cash Equivalents Components in cash and cash equivalents	(B)	₹ (82,052,148) 104,951,139	₹ 162,392,208 (60,669,600) - 101,722,608 303,900 (112,649,181) 821,436 (9,801,237) (9,801,237) 23,388,048 13,586,811 (9,801,237) 3,598,305 9,988,506	(68,760,989) 193,695,551 (2,029,343) 122,905,219 161,362,882 324,766,469 (859,290) 608,175,280 (232,664,114) (71,280,830) (593,110) (304,538,054) 303,637,226 9,137,538 312,774,764 303,637,226 844,818 311,929,946	31.03.15 ₹ 175,176,434 (131,534,115) (6,626,554) 37,015,765 (32,190,056) 1,224,930 366,727 6,417,366

Note: The above cashflow statement has been prepared under the indirect method set out in Accounting Standard 3 - Cash Flow Statement, issued by the Institute of Chartered Accountants of India

As per our attached report of even date

For S.R. BATLIBOI & CO. LLP Chartered Accountants ICAI Firm Registration No.: 301003E/E300005 Sd/-

per Shrawan Jalan

Membership No.: 102102

For and on behalf of Board of DSP Black-**Rock Trustee Company Private Limited**

Sd/-Sd/-Shitin D. Desai S. S. Thakur Chairman Director

For and on behalf of Board of DSP BlackRock Investment Managers **Private Limited**

Sd/-

Laukik Bagwe

Fund Manager

Sd/-Sd/-Sd/-Hemendra Kothari Vinit Sambre* **Uday Khanna** Chairman Director Fund Manager

Sd/-Sd/-Sd/-Naganath Sundaresan Harish Zaveri **Dhawal Dalal** President & Chief Fund Manager Fund Manager Investment Officer

*Signed on 08th July, 2016 Mumbai, 13th July, 2016 Mumbai, 13th July, 2016 Mumbai, 12th July, 2016



DSP BlackRock Dual Advantage Fund - DSP BlackRock Dual Advantage Fund -

DSP BLACKROCK MUTUAL FUND CASH FLOW STATEMENT FOR THE YEAR/PERIOD APRIL 01, 2015 / LAUNCH DATE OF THE SCHEME TO MARCH 31, 2016/MATURITY DATE

		DSP BlackRock Dual		DSP BlackRock Dual	
		Series 15		Series 16	
		(DSPBRDAF - Year ended	Year ended	(DSPBRDAF - Year ended	Year ended
		31.03.16	31.03.15	31.03.16	31.03.15
		31.03.10	31.03.15	31.03.10	31.03.13
A Cashflow from Operating Activity		\	\	`	
Net income as per Revenue Account		(88,380,059)	169,866,324	(89,576,947)	170,264,180
Add / (Less): Unrealised Appreciation reversed / (provided)		129,689,001	(122,185,163)	132,434,308	(120,773,344)
Add / (Less): Unrealised loss provided / (written back)		(1,820,684)	(7,971,821)	-	(8,193,639)
Operating Profit Before Working Capital Changes		39,488,258	39,709,340	42,857,361	41,297,197
Adjustments for:-				, , , , ,	, , , ,
(Increase)/decrease in other current assets		(14,245,897)	(21,223,370)	9,006	(11,510,060)
(Increase)/decrease in investments		(34,798,110)	(6,961,050)	(48,684,770)	(18,657,990)
Increase/(decrease) in current liabilities & provisions		(456,977)	376,848	(473,823)	426,643
Net Cash Generated From / (used in) Operating Activities	(A)	(10,012,726)	11,901,768	(6,292,226)	11,555,790
B Cashflow from Financing Activities					
Increase/(decrease) in unit corpus		-	-	-	-
Increase/(decrease) in premium on redemption		-	-	-	-
Dividend paid during the year / period (including dividend tax paid)	(D)	-	-	-	-
Net Cash from / (Used in) Financing Activities Net Increase / (Decrease) in Cash & Cash Equivalents	(B) (A+B)	(40.042.726)	11,901,768	(c 202 22c)	11 555 700
Cash and cash equivalents as at the beginning of the year / period	(A+b)	(10,012,726) 16.573,215	4,671,447	(6,292,226) 15,304,717	11,555,790 3,748,927
Cash and cash equivalents as at the beginning of the year / period Cash and cash equivalents as at the close of the year / period		6,560,489	16,573,215	9,012,491	15,304,717
Net Increase / (Decrease) in Cash & Cash Equivalents		(10,012,726)	11,901,768	(6,292,226)	11,555,790
Components in cash and cash equivalents		(10,012,720)	11,501,700	(0,232,220)	11,555,750
With banks - on current account		565,679	397,147	519,844	426,728
Collateralised lending (reverse repurchase transactions) (Reverse		·		· 1	
Repo) / Collateralised Borrowing and Lending Obligations (CBLO)		5,994,810	16,176,068	8,492,647	14,877,989
		6,560,489	16,573,215	9,012,491	15,304,717
		DSP BlackRock Dual	Advantage Fund -	DSP BlackRock Dual	Advantage Fund -
		Series 17		Series 18	- 34M
		(DSPBRDAF -		(DSPBRDAF -	
		Year ended	Year ended	Year ended	Year ended
		31.03.16	31.03.15	31.03.16	31.03.15
		₹	₹	₹	₹
A Cashflow from Operating Activity Net income as per Revenue Account		(51.823.510)	106,212,993	(67.429.650)	122 401 041
Add / (Less): Unrealised Appreciation reversed / (provided)		78,868,509	(82,705,346)	(67,428,650) 101,066,162	132,401,941 (103,685,878)
Add / (Less): Unrealised Appreciation reversed / (provided) Add / (Less): Unrealised loss provided / (written back)		21,836	(82,703,340)	(3,365)	3,365
Operating Profit Before Working Capital Changes		27,066,835	23,509,329	33,634,147	28,719,428
Adjustments for:-		27,000,055	25,503,525	33,034,147	20,7 15,7120
(Increase)/decrease in other current assets		(4.867.751)	(8.560.692)	8.599.865	(7.552.093)
		(4,867,751) (30,279,815)	(8,560,692) (6,961,050)	8,599,865 (41,771,526)	(7,552,093) (13,922,100)
(Increase)/decrease in other current assets			(6,961,050) 276,858		
(Increase)/decrease in other current assets (Increase)/decrease in investments Increase/(decrease) in current liabilities & provisions Net Cash Generated From / (used in) Operating Activities	(A)	(30,279,815)	(6,961,050)	(41,771,526)	(13,922,100)
(Increase)/decrease in other current assets (Increase)/decrease in investments Increase/(decrease) in current liabilities & provisions Net Cash Generated From / (used in) Operating Activities B Cashflow from Financing Activities	(A)	(30,279,815) (265,670)	(6,961,050) 276,858	(41,771,526) (370,748)	(13,922,100) 387,925
(Increase)/decrease in other current assets (Increase)/decrease in investments Increase/(decrease) in current liabilities & provisions Net Cash Generated From / (used in) Operating Activities B Cashflow from Financing Activities Increase/(decrease) in unit corpus	(A)	(30,279,815) (265,670)	(6,961,050) 276,858	(41,771,526) (370,748)	(13,922,100) 387,925
(Increase)/decrease in other current assets (Increase)/decrease in investments Increase/(decrease) in current liabilities & provisions Net Cash Generated From / (used in) Operating Activities B Cashflow from Financing Activities Increase/(decrease) in unit corpus Increase/(decrease) in premium on redemption	(A)	(30,279,815) (265,670)	(6,961,050) 276,858	(41,771,526) (370,748)	(13,922,100) 387,925
(Increase)/decrease in other current assets (Increase)/decrease in investments Increase/(decrease) in current liabilities & provisions Net Cash Generated From / (used in) Operating Activities Cashflow from Financing Activities Increase/(decrease) in unit corpus Increase/(decrease) in premium on redemption Dividend paid during the year / period (including dividend tax paid)		(30,279,815) (265,670)	(6,961,050) 276,858	(41,771,526) (370,748)	(13,922,100) 387,925
(Increase)/decrease in other current assets (Increase)/decrease in investments Increase/(decrease) in current liabilities & provisions Net Cash Generated From / (used in) Operating Activities Cashflow from Financing Activities Increase/(decrease) in unit corpus Increase/(decrease) in premium on redemption Dividend paid during the year / period (including dividend tax paid) Net Cash from / (Used in) Financing Activities	(B)	(30,279,815) (265,670) (8,346,401)	(6,961,050) 276,858 8,264,445 - - -	(41,771,526) (370,748) 91,738	(13,922,100) 387,925 7,633,160 - -
(Increase)/decrease in other current assets (Increase)/decrease in investments Increase/(decrease) in current liabilities & provisions Net Cash Generated From / (used in) Operating Activities B Cashflow from Financing Activities Increase/(decrease) in unit corpus Increase/(decrease) in premium on redemption Dividend paid during the year / period (including dividend tax paid) Net Cash from / (Used in) Financing Activities Net Increase / (Decrease) in Cash & Cash Equivalents		(30,279,815) (265,670) (8,346,401)	(6,961,050) 276,858 8,264,445 - - - - - - - - 8,264,445	(41,771,526) (370,748) 91,738	(13,922,100) 387,925 7,633,160 - - - - - - - 7,633,160
(Increase)/decrease in other current assets (Increase)/decrease in investments Increase/decrease) in current liabilities & provisions Net Cash Generated From / (used in) Operating Activities B Cashflow from Financing Activities Increase/(decrease) in unit corpus Increase/(decrease) in premium on redemption Dividend paid during the year / period (including dividend tax paid) Net Cash from / (Used in) Financing Activities Net Increase / (Decrease) in Cash & Cash Equivalents Cash and cash equivalents as at the beginning of the year / period	(B)	(30,279,815) (265,670) (8,346,401) - - - (8,346,401) 12,545,316	(6,961,050) 276,858 8,264,445 - - - - 8,264,445 4,280,871	(41,771,526) (370,748) 91,738 - - - - 91,738 10,464,934	(13,922,100) 387,925 7,633,160 - - - - 7,633,160 2,831,774
(Increase)/decrease in other current assets (Increase)/decrease in investments Increase/(decrease) in current liabilities & provisions Net Cash Generated From / (used in) Operating Activities Cashflow from Financing Activities Increase/(decrease) in unit corpus Increase/(decrease) in premium on redemption Dividend paid during the year / period (including dividend tax paid) Net Cash from / (Used in) Financing Activities Net Increase / (Decrease) in Cash & Cash Equivalents Cash and cash equivalents as at the beginning of the year / period Cash and cash equivalents as at the close of the year / period	(B)	(30,279,815) (265,670) (8,346,401) - - - (8,346,401) 12,545,316 4,198,915	(6,961,050) 276,858 8,264,445 - - - - - 8,264,445 4,280,871 12,545,316	(41,771,526) (370,748) 91,738 - - - - 91,738 10,464,934 10,556,672	(13,922,100) 387,925 7,633,160 - - - - 7,633,160 2,831,774 10,464,934
(Increase)/decrease in other current assets (Increase)/decrease in investments Increase/(decrease) in current liabilities & provisions Net Cash Generated From / (used in) Operating Activities Cashflow from Financing Activities Increase/(decrease) in unit corpus Increase/(decrease) in premium on redemption Dividend paid during the year / period (including dividend tax paid) Net Cash from / (Used in) Financing Activities Net Increase / (Decrease) in Cash & Cash Equivalents Cash and cash equivalents as at the beginning of the year / period Cash and cash equivalents as at the close of the year / period Net Increase / (Decrease) in Cash & Cash Equivalents	(B)	(30,279,815) (265,670) (8,346,401) - - - (8,346,401) 12,545,316	(6,961,050) 276,858 8,264,445 - - - - 8,264,445 4,280,871	(41,771,526) (370,748) 91,738 - - - - 91,738 10,464,934	(13,922,100) 387,925 7,633,160 - - - - 7,633,160 2,831,774
(Increase)/decrease in other current assets (Increase)/decrease in investments Increase/(decrease) in current liabilities & provisions Net Cash Generated From / (used in) Operating Activities Cashflow from Financing Activities Increase/(decrease) in unit corpus Increase/(decrease) in premium on redemption Dividend paid during the year / period (including dividend tax paid) Net Cash from / (Used in) Financing Activities Net Increase / (Decrease) in Cash & Cash Equivalents Cash and cash equivalents as at the beginning of the year / period Cash and cash equivalents as at the close of the year / period	(B)	(30,279,815) (265,670) (8,346,401) - - - (8,346,401) 12,545,316 4,198,915 (8,346,401)	(6,961,050) 276,858 8,264,445 - - - - - - - - - - - - - - - - - - -	(41,771,526) (370,748) 91,738 - - - - - - - - - - - - - - - - - - -	(13,922,100) 387,925 7,633,160 - - - - - - - - - - - - -
(Increase)/decrease in other current assets (Increase)/decrease in investments Increase/(decrease) in current liabilities & provisions Net Cash Generated From / (used in) Operating Activities B Cashflow from Financing Activities Increase/(decrease) in unit corpus Increase/(decrease) in premium on redemption Dividend paid during the year / period (including dividend tax paid) Net Cash from / (Used in) Financing Activities Net Increase / (Decrease) in Cash & Cash Equivalents Cash and cash equivalents as at the beginning of the year / period Cash and cash equivalents as at the close of the year / period Net Increase / (Decrease) in Cash & Cash Equivalents Components in cash and cash equivalents	(B)	(30,279,815) (265,670) (8,346,401) - - - (8,346,401) 12,545,316 4,198,915 (8,346,401) 602,029	(6,961,050) 276,858 8,264,445 - - - - - - - - - - - - - - - - - - -	(41,771,526) (370,748) 91,738 - - - - 91,738 10,464,934 10,556,672 91,738 565,322	(13,922,100) 387,925 7,633,160 - - - - - - - - - - - - -
(Increase)/decrease in other current assets (Increase)/decrease in investments Increase/(decrease) in current liabilities & provisions Net Cash Generated From / (used in) Operating Activities Cashflow from Financing Activities Increase/(decrease) in unit corpus Increase/(decrease) in premium on redemption Dividend paid during the year / period (including dividend tax paid) Net Cash from / (Used in) Financing Activities Net Increase / (Decrease) in Cash & Cash Equivalents Cash and cash equivalents as at the beginning of the year / period Cash and cash equivalents as at the close of the year / period Net Increase / (Decrease) in Cash & Cash Equivalents Components in cash and cash equivalents With banks - on current account	(B)	(30,279,815) (265,670) (8,346,401) - - - (8,346,401) 12,545,316 4,198,915 (8,346,401)	(6,961,050) 276,858 8,264,445 - - - - - - - - - - - - - - - - - - -	(41,771,526) (370,748) 91,738 - - - - - - - - - - - - - - - - - - -	(13,922,100) 387,925 7,633,160 - - - - - - - - - - - - -

Note: The above cashflow statement has been prepared under the indirect method set out in Accounting Standard 3 - Cash Flow Statement, issued by the Institute of Chartered Accountants of India

As per our attached report of even date

For S.R. BATLIBOI & CO. LLP Chartered Accountants ICAI Firm Registration No.: 301003E/E300005 Sd/-

per Shrawan Jalan

Membership No.: 102102

For and on behalf of Board of DSP Black-**Rock Trustee Company Private Limited**

Sd/-Sd/-Shitin D. Desai S. S. Thakur Chairman Director

For and on behalf of Board of DSP BlackRock Investment Managers **Private Limited**

Sd/-Sd/-Sd/-Sd/-**Uday Khanna** Hemendra Kothari Vinit Sambre* Laukik Bagwe Chairman Director Fund Manager Fund Manager Sd/-Sd/-Sd/-

Naganath Sundaresan Harish Zaveri **Dhawal Dalal** President & Chief Fund Manager Fund Manager Investment Officer

*Signed on 08th July, 2016 Mumbai, 13th July, 2016 Mumbai, 13th July, 2016 Mumbai, 12th July, 2016



DSP BLACKROCK MUTUAL FUND CASH FLOW STATEMENT FOR THE YEAR/PERIOD APRIL 01, 2015 / LAUNCH DATE OF THE SCHEME TO MARCH 31, 2016/MATURITY DATE

			DSP BlackRock Dua Series 1 (DSPBRDAF	9 - 36M	DSP BlackRock Dua Series 2 (DSPBRDAF	9 - 40M
			Year ended 31.03.16	Year ended 31.03.15	Year ended 31.03.16	Period ended 31.03.15
A	Cashflow from Operating Activity		₹	₹	₹	₹
^	Net income as per Revenue Account Add / (Less): Unrealised Appreciation reversed / (provided) Add / (Less): Unrealised loss provided / (written back)		21,975,378 25,936,745 -	91,830,668 (49,192,695) (855,275)		74,601,525 (47,496,460) -
	Operating Profit Before Working Capital Changes		47,912,123	41,782,698		27,105,065
	Adjustments for:-		(()	/	(
	(Increase)/decrease in other current assets (Increase)/decrease in investments		(587,663) (46,802,776)	(3,778,627) (34,855,756)	(1,816,553) (64,480,218)	(229,895,855) (764,617,115)
	Increase/(decrease) in current liabilities & provisions		(162,642)	287,020		4,257,635
	Net Cash Generated From / (used in) Operating Activities	(A)	359,042	3,435,335		(963,150,270)
В	Cashflow from Financing Activities Increase/(decrease) in unit corpus Increase/(decrease) in premium on redemption		-	-	-	980,038,887
	Dividend paid during the year / period (including dividend tax paid)		_	_	_	_
	Net Cash from / (Used in) Financing Activities	(B)	-	-	-	980,038,887
	Net Increase / (Decrease) in Cash & Cash Equivalents	(A+B)	359,042	3,435,335	(10,489,629)	16,888,617
	Cash and cash equivalents as at the beginning of the year / period Cash and cash equivalents as at the close of the year / period		4,118,735 4,477,777	683,400 4.118.735	16,888,617 6,398,988	- 16,888,617
	Net Increase / (Decrease) in Cash & Cash Equivalents		359,042	3,435,335		16,888,617
	Components in cash and cash equivalents					
	With banks - on current account		481,237	424,201	504,092	712,549
	Collateralised lending (reverse repurchase transactions) (Reverse Repo) / Collateralised Borrowing and Lending Obligations (CBLO)		3,996,540	3,694,534	5,894,896	16,176,068
	(CDLO)		4,477,777	4,118,735	6,398,988	16,888,617
			DSP BlackRock 3 Y	, ,,		
			DSP BlackRock 3 1	ears Close Ended	DSP BlackRock Dua	l Advantage Fund -
			Equity (DSPBR3	Fund BYCEEF)	Series 3 (DSPBRDAF	- S34 - 36M)
			Equity	Fund	Series 3	4 - 36M
Α	Cashflow from Operating Activity		Equity (DSPBR3 Year ended 31.03.16 ₹	Fund BYCEEF) Period ended 31.03.15	Series 3 (DSPBRDAF Year ended 31.03.16 ₹	4 - 36M - S34 - 36M) Period ended 31.03.15 ₹
А	Net income as per Revenue Account		Equity (DSPBR3 Year ended 31.03.16 ₹ (210,977,489)	Fund BYCEEF) Period ended 31.03.15 ₹ 146,460,039	Series 3 (DSPBRDAF Year ended 31.03.16 ₹ (15,715,565)	4 - 36M - 534 - 36M) Period ended 31.03.15 ₹ (8,222,628)
Α	Net income as per Revenue Account Add / (Less): Unrealised Appreciation reversed / (provided)		Equity (DSPBR3 Year ended 31.03.16 ₹	Fund BYCEEF) Period ended 31.03.15	Series 3 (DSPBRDAF Year ended 31.03.16 ₹ (15,715,565) 176,550	4 - 36M - 534 - 36M) Period ended 31.03.15 ₹ (8,222,628) (176,550)
A	Net income as per Revenue Account		Equity (DSPBR3 Year ended 31.03.16 ₹ (210,977,489)	Fund BYCEEF) Period ended 31.03.15 ₹ 146,460,039	Series 3 (DSPBRDAF Year ended 31.03.16 ₹ (15,715,565)	4 - 36M - 534 - 36M) Period ended 31.03.15 ₹ (8,222,628) (176,550) 16,123,902
A	Net income as per Revenue Account Add / (Less): Unrealised Appreciation reversed / (provided) Add / (Less): Unrealised loss provided / (written back) Operating Profit Before Working Capital Changes Adjustments for:-		Equity (DSPBR3 Year ended 31.03.16 ₹ (210,977,489) (26,405,100) (237,382,589)	Fund BYCEEF) Period ended 31.03.15 ₹ 146,460,039 (145,001,225)	Series 3 (DSPBRDAF Year ended 31.03.16 ₹ (15,715,565) 176,550 62,728,537 47,189,522	4 - 36M - 534 - 36M) Period ended 31.03.15 ₹ (8,222,628) (176,550) 16,123,902 7,724,724
Α	Net income as per Revenue Account Add / (Less): Unrealised Appreciation reversed / (provided) Add / (Less): Unrealised loss provided / (written back) Operating Profit Before Working Capital Changes Adjustments for:- (Increase)/decrease in other current assets		Equity (DSPBR3 Year ended 31.03.16 ₹ (210,977,489) (26,405,100) - (237,382,589) 1,076,776	Fund BYCEEF) Period ended 31.03.15 ₹ 146,460,039 (145,001,225) - 1,458,814 (3,100,251)	Series 3 (DSPBRDAF Year ended 31.03.16 ₹ (15,715,565) 176,550 62,728,537	4 - 36M - 534 - 36M) Period ended 31.03.15 ₹ (8,222,628) (176,550) 16,123,902 7,724,724 (153,980,028)
Α	Net income as per Revenue Account Add / (Less): Unrealised Appreciation reversed / (provided) Add / (Less): Unrealised loss provided / (written back) Operating Profit Before Working Capital Changes Adjustments for:- (Increase)/decrease in other current assets (Increase)/decrease in investments		Equity (DSPBR: Year ended 31.03.16 ₹ (210,977,489) (26,405,100) - (237,382,589) 1,076,776 (405,198,568)	Fund BYCEEF) Period ended 31.03.15 ₹ 146,460,039 (145,001,225) - 1,458,814 (3,100,251) (5,882,415,492)	Series 3 (DSPBRDAF Year ended 31.03.16 ₹ (15,715,565) 176,550 62,728,537 47,189,522 (11,641,845)	4 - 36M - 534 - 36M) Period ended 31.03.15 ₹ (8,222,628) (176,550) 16,123,902 7,724,724 (153,980,028) (656,548,510)
	Net income as per Revenue Account Add / (Less): Unrealised Appreciation reversed / (provided) Add / (Less): Unrealised loss provided / (written back) Operating Profit Before Working Capital Changes Adjustments for:- (Increase)/decrease in other current assets (Increase)/decrease in investments Increase/(decrease) in current liabilities & provisions Net Cash Generated From / (used in) Operating Activities	(A)	Equity (DSPBR3 Year ended 31.03.16 ₹ (210,977,489) (26,405,100) - (237,382,589) 1,076,776	Fund BYCEEF) Period ended 31.03.15 ₹ 146,460,039 (145,001,225) - 1,458,814 (3,100,251)	Series 3 (DSPBRDAF Year ended 31.03.16 ₹ (15,715,565) 176,550 62,728,537 47,189,522	4 - 36M - 534 - 36M) Period ended 31.03.15 ₹ (8,222,628) (176,550) 16,123,902 7,724,724 (153,980,028)
А	Net income as per Revenue Account Add / (Less): Unrealised Appreciation reversed / (provided) Add / (Less): Unrealised loss provided / (written back) Operating Profit Before Working Capital Changes Adjustments for:- (Increase)/decrease in other current assets (Increase)/decrease in investments Increase/(decrease) in current liabilities & provisions Net Cash Generated From / (used in) Operating Activities Cashflow from Financing Activities	(A)	Equity (DSPBR: Year ended 31.03.16 ₹ (210,977,489) (26,405,100) - (237,382,589) 1,076,776 (405,198,568) (10,243,587)	Fund BYCEEF) Period ended 31.03.15 ₹ 146,460,039 (145,001,225) 1,458,814 (3,100,251) (5,882,415,492) 23,731,610 (5,860,325,319)	Series 3 (DSPBRDAF Year ended 31.03.16 ₹ (15,715,565) 176,550 62,728,537 47,189,522 (11,641,845) - 1,186,331	4 - 36M - 534 - 36M) Period ended 31.03.15 ₹ (8,222,628) (176,550) 16,123,902 7,724,724 (153,980,028) (656,548,510) 1,598,813 (801,205,001)
	Net income as per Revenue Account Add / (Less): Unrealised Appreciation reversed / (provided) Add / (Less): Unrealised loss provided / (written back) Operating Profit Before Working Capital Changes Adjustments for:- (Increase)/decrease in other current assets (Increase)/decrease in investments Increase/(decrease) in current liabilities & provisions Net Cash Generated From / (used in) Operating Activities Cashflow from Financing Activities Increase/(decrease) in unit corpus	(A)	Equity (DSPBR: Year ended 31.03.16 ₹ (210,977,489) (26,405,100) - (237,382,589) 1,076,776 (405,198,568) (10,243,587)	Fund BYCEEF) Period ended 31.03.15 ₹ 146,460,039 (145,001,225) - 1,458,814 (3,100,251) (5,882,415,492) 23,731,610	Series 3 (DSPBRDAF Year ended 31.03.16 ₹ (15,715,565) 176,550 62,728,537 47,189,522 (11,641,845) - 1,186,331	4 - 36M - 534 - 36M) Period ended 31.03.15 ₹ (8,222,628) (176,550) 16,123,902 7,724,724 (153,980,028) (656,548,510) 1,598,813
	Net income as per Revenue Account Add / (Less): Unrealised Appreciation reversed / (provided) Add / (Less): Unrealised loss provided / (written back) Operating Profit Before Working Capital Changes Adjustments for:- (Increase)/decrease in other current assets (Increase)/decrease in investments Increase/(decrease) in current liabilities & provisions Net Cash Generated From / (used in) Operating Activities Cashflow from Financing Activities Increase/(decrease) in unit corpus Increase/(decrease) in premium on redemption	(A)	Equity (DSPBR: Year ended 31.03.16 ₹ (210,977,489) (26,405,100) - (237,382,589) 1,076,776 (405,198,568) (10,243,587)	Fund BYCEEF) Period ended 31.03.15 ₹ 146,460,039 (145,001,225) 1,458,814 (3,100,251) (5,882,415,492) 23,731,610 (5,860,325,319)	Series 3 (DSPBRDAF Year ended 31.03.16 ₹ (15,715,565) 176,550 62,728,537 47,189,522 (11,641,845) - 1,186,331	4 - 36M - 534 - 36M) Period ended 31.03.15 ₹ (8,222,628) (176,550) 16,123,902 7,724,724 (153,980,028) (656,548,510) 1,598,813 (801,205,001)
	Net income as per Revenue Account Add / (Less): Unrealised Appreciation reversed / (provided) Add / (Less): Unrealised loss provided / (written back) Operating Profit Before Working Capital Changes Adjustments for:- (Increase)/decrease in other current assets (Increase)/decrease in investments Increase/(decrease) in current liabilities & provisions Net Cash Generated From / (used in) Operating Activities Cashflow from Financing Activities Increase/(decrease) in unit corpus Increase/(decrease) in premium on redemption Dividend paid during the year / period (including dividend tax paid) Net Cash from / (Used in) Financing Activities	(B)	Equity (DSPBR: Year ended 31.03.16 ₹ (210,977,489) (26,405,100) (237,382,589) 1,076,776 (405,198,568) (10,243,587) (651,747,968)	Fund BYCEEF) Period ended 31.03.15 ₹ 146,460,039 (145,001,225) 1,458,814 (3,100,251) (5,882,415,492) 23,731,610 (5,860,325,319) 6,639,829,973 - 6,639,829,973	Series 3 (DSPBRDAF Year ended 31.03.16 ₹ (15,715,565) 176,550 62,728,537 47,189,522 (11,641,845) 1,186,331 36,734,008	4 - 36M - 534 - 36M) Period ended 31.03.15 ₹ (8,222,628) (176,550) 16,123,902 7,724,724 (153,980,028) (656,548,510) 1,598,813 (801,205,001) 812,002,831
	Net income as per Revenue Account Add / (Less): Unrealised Appreciation reversed / (provided) Add / (Less): Unrealised loss provided / (written back) Operating Profit Before Working Capital Changes Adjustments for: (Increase)/decrease in other current assets (Increase)/decrease in investments Increase/(decrease) in current liabilities & provisions Net Cash Generated From / (used in) Operating Activities Cashflow from Financing Activities Increase/(decrease) in unit corpus Increase/(decrease) in premium on redemption Dividend paid during the year / period (including dividend tax paid) Net Cash from / (Used in) Financing Activities Net Increase / (Decrease) in Cash & Cash Equivalents		Equity (DSPBR: Year ended 31.03.16 ₹ (210,977,489) (26,405,100) - (237,382,589) 1,076,776 (405,198,568) (10,243,587) (651,747,968)	Fund BYCEEF) Period ended 31.03.15 ₹ 146,460,039 (145,001,225) - 1,458,814 (3,100,251) (5,882,415,492) 23,731,610 (5,860,325,319) 6,639,829,973	Series 3 (DSPBRDAF Year ended 31.03.16 ₹ (15,715,565) 176,550 62,728,537 47,189,522 (11,641,845) - 1,186,331 36,734,008	4 - 36M - 534 - 36M) Period ended 31.03.15 ₹ (8,222,628) (176,550) 16,123,902 7,724,724 (153,980,028) (656,548,510) 1,598,813 (801,205,001)
	Net income as per Revenue Account Add / (Less): Unrealised Appreciation reversed / (provided) Add / (Less): Unrealised loss provided / (written back) Operating Profit Before Working Capital Changes Adjustments for:- (Increase)/decrease in other current assets (Increase)/decrease in investments Increase/(decrease) in current liabilities & provisions Net Cash Generated From / (used in) Operating Activities Cashflow from Financing Activities Increase/(decrease) in unit corpus Increase/(decrease) in premium on redemption Dividend paid during the year / period (including dividend tax paid) Net Cash from / (Used in) Financing Activities Net Increase / (Decrease) in Cash & Cash Equivalents Cash and cash equivalents as at the beginning of the year / period	(B)	Equity (DSPBR: Year ended 31.03.16 ₹ (210,977,489) (26,405,100) - (237,382,589) 1,076,776 (405,198,568) (10,243,587) (651,747,968) - (651,747,968) 779,504,654	Fund BYCEEF) Period ended 31.03.15 ₹ 146,460,039 (145,001,225) - 1,458,814 (3,100,251) (5,882,415,492) 23,731,610 (5,860,325,319) 6,639,829,973 6,639,829,973 779,504,654	Series 3 (DSPBRDAF Year ended 31.03.16 ₹ (15,715,565) 176,550 62,728,537 47,189,522 (11,641,845) - 1,186,331 36,734,008	4 - 36M - 534 - 36M) Period ended 31.03.15 ₹ (8,222,628) (176,550) 16,123,902 7,724,724 (153,980,028) (656,548,510) 1,598,813 (801,205,001) 812,002,831 - 812,002,831 10,797,830
	Net income as per Revenue Account Add / (Less): Unrealised Appreciation reversed / (provided) Add / (Less): Unrealised loss provided / (written back) Operating Profit Before Working Capital Changes Adjustments for:- (Increase)/decrease in other current assets (Increase)/decrease in investments Increase/(decrease) in current liabilities & provisions Net Cash Generated From / (used in) Operating Activities Cashflow from Financing Activities Increase/(decrease) in unit corpus Increase/(decrease) in premium on redemption Dividend paid during the year / period (including dividend tax paid) Net Cash from / (Used in) Financing Activities Net Increase / (Decrease) in Cash & Cash Equivalents Cash and cash equivalents as at the beginning of the year / period Cash and cash equivalents as at the close of the year / period	(B)	Equity (DSPBR: Year ended 31.03.16 ₹ (210,977,489) (26,405,100) - (237,382,589) 1,076,776 (405,198,568) (10,243,587) (651,747,968) - (651,747,968) 779,504,654 127,756,686	Fund BYCEEF) Period ended 31.03.15	Series 3 (DSPBRDAF Year ended 31.03.16 ₹ (15,715,565) 176,550 62,728,537 47,189,522 (11,641,845) - 1,186,331 36,734,008 - - - - 36,734,008 10,797,830 47,531,838	4 - 36M - 534 - 36M) Period ended 31.03.15 ₹ (8,222,628) (176,550) 16,123,902 7,724,724 (153,980,028) (656,548,510) 1,598,813 (801,205,001) 812,002,831 812,002,831 10,797,830
	Net income as per Revenue Account Add / (Less): Unrealised Appreciation reversed / (provided) Add / (Less): Unrealised loss provided / (written back) Operating Profit Before Working Capital Changes Adjustments for:- (Increase)/decrease in other current assets (Increase)/decrease in investments Increase/(decrease) in current liabilities & provisions Net Cash Generated From / (used in) Operating Activities Cashflow from Financing Activities Increase/(decrease) in unit corpus Increase/(decrease) in premium on redemption Dividend paid during the year / period (including dividend tax paid) Net Cash from / (Used in) Financing Activities Net Increase / (Decrease) in Cash & Cash Equivalents Cash and cash equivalents as at the beginning of the year / period Net Increase / (Decrease) in Cash & Cash Equivalents Cash and cash equivalents as at the close of the year / period Net Increase / (Decrease) in Cash & Cash Equivalents Components in cash and cash equivalents	(B)	Equity (DSPBR: Year ended 31.03.16 ₹ (210,977,489) (26,405,100) - (237,382,589) 1,076,776 (405,198,568) (10,243,587) (651,747,968) - (651,747,968) 779,504,654	Fund BYCEEF) Period ended 31.03.15 ₹ 146,460,039 (145,001,225) - 1,458,814 (3,100,251) (5,882,415,492) 23,731,610 (5,860,325,319) 6,639,829,973 6,639,829,973 779,504,654	Series 3 (DSPBRDAF Year ended 31.03.16 ₹ (15,715,565) 176,550 62,728,537 47,189,522 (11,641,845) - 1,186,331 36,734,008	4 - 36M - 534 - 36M) Period ended 31.03.15 ₹ (8,222,628) (176,550) 16,123,902 7,724,724 (153,980,028) (656,548,510) 1,598,813 (801,205,001) 812,002,831 - 812,002,831 10,797,830
	Net income as per Revenue Account Add / (Less): Unrealised Appreciation reversed / (provided) Add / (Less): Unrealised loss provided / (written back) Operating Profit Before Working Capital Changes Adjustments for:- (Increase)/decrease in other current assets (Increase)/decrease in investments Increase/(decrease) in current liabilities & provisions Net Cash Generated From / (used in) Operating Activities Cashflow from Financing Activities Increase/(decrease) in unit corpus Increase/(decrease) in premium on redemption Dividend paid during the year / period (including dividend tax paid) Net Cash from / (Used in) Financing Activities Net Increase / (Decrease) in Cash & Cash Equivalents Cash and cash equivalents as at the beginning of the year / period Net Increase / (Decrease) in Cash & Cash Equivalents Components in cash and cash equivalents With banks - on current account	(B)	Equity (DSPBR: Year ended 31.03.16 ₹ (210,977,489) (26,405,100) - (237,382,589) 1,076,776 (405,198,568) (10,243,587) (651,747,968) - (651,747,968) 779,504,654 127,756,686	Fund BYCEEF) Period ended 31.03.15	Series 3 (DSPBRDAF Year ended 31.03.16 ₹ (15,715,565) 176,550 62,728,537 47,189,522 (11,641,845) - 1,186,331 36,734,008 - - - - 36,734,008 10,797,830 47,531,838	4 - 36M - 534 - 36M) Period ended 31.03.15 ₹ (8,222,628) (176,550) 16,123,902 7,724,724 (153,980,028) (656,548,510) 1,598,813 (801,205,001) 812,002,831 812,002,831 10,797,830
	Net income as per Revenue Account Add / (Less): Unrealised Appreciation reversed / (provided) Add / (Less): Unrealised loss provided / (written back) Operating Profit Before Working Capital Changes Adjustments for:- (Increase)/decrease in other current assets (Increase)/decrease in investments Increase/(decrease) in current liabilities & provisions Net Cash Generated From / (used in) Operating Activities Cashflow from Financing Activities Increase/(decrease) in unit corpus Increase/(decrease) in premium on redemption Dividend paid during the year / period (including dividend tax paid) Net Cash from / (Used in) Financing Activities Net Increase / (Decrease) in Cash & Cash Equivalents Cash and cash equivalents as at the beginning of the year / period Net Increase / (Decrease) in Cash & Cash Equivalents Cash and cash equivalents as at the close of the year / period Net Increase / (Decrease) in Cash & Cash Equivalents Components in cash and cash equivalents	(B)	Equity (DSPBR: Year ended 31.03.16 ₹ (210,977,489) (26,405,100) - (237,382,589) 1,076,776 (405,198,568) (10,243,587) (651,747,968) 779,504,654 127,756,686 (651,747,968)	Fund BYCEEF) Period ended 31.03.15 ₹ 146,460,039 (145,001,225) - 1,458,814 (3,100,251) (5,882,415,492) 23,731,610 (5,860,325,319) 6,639,829,973 779,504,654 779,504,654	Series 3 (DSPBRDAF Year ended 31.03.16 ₹ (15,715,565) 176,550 62,728,537 47,189,522 (11,641,845) - 1,186,331 36,734,008 - - - - - 36,734,008 10,797,830 47,531,838 36,734,008	4 - 36M - 534 - 36M) Period ended 31.03.15 ₹ (8,222,628) (176,550) 16,123,902 7,724,724 (153,980,028) (656,548,510) 1,598,813 (801,205,001) 812,002,831

Note: The above cashflow statement has been prepared under the indirect method set out in Accounting Standard 3 - Cash Flow Statement, issued by the Institute of Chartered Accountants of India

As per our attached report of even date

For S.R. BATLIBOI & CO. LLP Chartered Accountants ICAI Firm Registration No.: 301003E/E300005 Sd/-

per **Shrawan Jalan**

Membership No.: 102102

For and on behalf of Board of DSP Black-Rock Trustee Company Private Limited

Sd/Shitin D. Desai
Chairman
Sd/S. S. Thakur
Director

For and on behalf of Board of DSP BlackRock Investment Managers Private Limited

 Sd/ Sd/ Sd/

 Hemendra Kothari
 Uday Khanna
 Vinit Sambre*
 Laukik Bagwe

 Chairman
 Director
 Fund Manager

 Sd/ Sd/

Naganath Sundaresan Harish Zaveri Dhawal Dalal
President & Chief Fund Manager
Investment Officer Fund Manager

Mumbai, 13th July, 2016 Mumbai, 13th July, 2016 Mumbai, 12th July, 2016 *Signed on 08th July, 2016



DSP BLACKROCK MUTUAL FUND CASH FLOW STATEMENT FOR THE YEAR/PERIOD APRIL 01, 2015 / LAUNCH DATE OF THE SCHEME TO MARCH 31, 2016/MATURITY DATE

			DSP BlackRock Dual Series 35 (DSPBRDAF -	5 - 36M	DSP BlackRock Dua Series 3 (DSPBRDAF	6 - 36M	DSP BlackRock Dual Advantage Fund - Series 39 - 36M (DSPBRDAF - S39 - 36M)
			Year ended 31.03.16 ₹	Period ended 31.03.15 ₹	Year ended 31.03.16 ₹	Period ended 31.03.15 ₹	Period ended 31.03.16
Α	Cashflow from Operating Activity						
	Net income as per Revenue Account		(46,766,197)	(1,051,058)	(3,076,478)	(28,670,819)	4,245,424
	Add / (Less): Unrealised Appreciation reversed / (provided)		2,005,824	(2,005,824)	1,306,025	(1,306,025)	(413,385)
	Add / (Less): Unrealised loss provided / (written back)		120,403,711	11,147,009	56,758,754	32,760,550	583,461
	Operating Profit Before Working Capital Changes		75,643,338	8,090,127	54,988,301	2,783,706	4,415,500
	Adjustments for:- (Increase)/decrease in other current assets (Increase)/decrease in investments		(8,950,018) (1,069,350)	(248,967,188) (1,117,094,915)		(176,373,593) (795,858,860)	
	Increase/(decrease) in current liabilities & provisions		4,313,253	2,320,947	3,294,009	695,808	680,831
	Net Cash Generated From / (used in) Operating Activities	(A)	69,937,223	(1,355,651,029)	51,048,241	(968,752,939)	(230,059,684)
В	Cashflow from Financing Activities Increase/(decrease) in unit corpus Increase/(decrease) in premium on redemption Dividend paid during the year / period (including dividend tax paid)		-	1,371,268,763 - -	-	971,635,028 - -	238,844,904 - -
	Net Cash from / (Used in) Financing Activities	(B)	-	1,371,268,763	-	971,635,028	238,844,904
	Net Increase / (Decrease) in Cash & Cash Equivalents	(A+B)	69,937,223	15,617,734	51,048,241	2,882,089	8,785,220
	Cash and cash equivalents as at the beginning of the year / period		15,617,734	-	2,882,089	-	-
	Cash and cash equivalents as at the close of the year / period		85,554,957	15,617,734	53,930,330	2,882,089	8,785,220
	Net Increase / (Decrease) in Cash & Cash Equivalents		69,937,223	15,617,734	51,048,241	2,882,089	8,785,220
	Components in cash and cash equivalents						
	With banks - on current account		528,569	639,893	576,521	685,339	492,400
	Collateralised lending (reverse repurchase transactions) (Reverse Repo) / Collateralised Borrowing and Lending Obligations (CBLO)		85,026,388	14,977,841	53,353,809	2,196,750	8,292,820
			85,554,957	15,617,734	53,930,330	2,882,089	8,785,220

Note: The above cashflow statement has been prepared under the indirect method set out in Accounting Standard 3 - Cash Flow Statement, issued by the Institute of Chartered Accountants of India

As per our attached report of even date

For S.R. BATLIBOI & CO. LLP

Chartered Accountants ICAI Firm Registration No.: 301003E/E300005 Sd/-

per Shrawan Jalan

Membership No.: 102102

For and on behalf of Board of DSP Black-**Rock Trustee Company Private Limited**

Sd/-Sd/-Shitin D. Desai S. S. Thakur Chairman

Sd/-Director Chairman

For and on behalf of Board of DSP BlackRock Investment Managers **Private Limited**

Sd/-Hemendra Kothari **Uday Khanna**

Director Sd/-

Sd/-Vinit Sambre* Fund Manager

Sd/-Laukik Bagwe Fund Manager

Sd/-Naganath Sundaresan President & Chief

Investment Officer

Harish Zaveri Fund Manager **Dhawal Dalal** Fund Manager

Sd/-

Mumbai, 13th July, 2016 Mumbai, 13th July, 2016 Mumbai, 12th July, 2016 *Signed on 08th July, 2016

		DSPI	BRDAF - S2 -	36M	DSPI	BRDAF - S3 -	36M	DSPI	BRDAF - S4 -	36M
		As at 06.04.15	As at 31.03.15	As at 31.03.14	As at 19.05.15	As at 31.03.15	As at 31.03.14	As at 29.06.15	As at 31.03.15	As at 31.03.14
		Regular	Regular	Regular	Regular	Regular	Regular	Regular	Regular	Regular
a.	Net assets value, at the end of the year / period \ensuremath{G}	14.8085	14.7889	* 12.5208	13.5109	13.4664	* 11.7681	15.3568	15.6001	* 12.7582
	D	14.7085	14.7889	* 12.5208	13.4109	13.4664	* 11.7681	15.2568	15.6001	* 12.7582
* F	Refers to computed NAV									
b.	Gross Income									
	(i) Income other than profit on sale of investments	0.0198	0.9324	0.8360	0.1155	0.9197	0.8207	0.2035	0.8450	0.7964
	(ii) Income from profit / (loss) on inter scheme sales/transfer of investment	-	0.0000	(0.0352)	-	(0.0068)	0.0042	-	0.0000	(0.0016)
	(iii) Income from profit / (loss) on sale of investment to third party	-	2.9268	-	0.7437	0.4486	0.2991	3.7184	-	-
	(iv) Transfer to revenue account from past years' reserve	0.0000	0.0211	0.1475	0.0084	0.0165	0.0240	0.0345	0.0008	0.0014
c.	Aggregate of expenses, writeoff, amortisation and charges (excluding change in unrealised depreciation in investments)	0.0001	0.2833	0.2299	0.0396	0.2559	0.2233	0.0754	0.2957	0.2353
d.	Net Income (excluding change in unrealised depreciation in investments)	0.0197	3.5970	0.7184	0.8280	1.1221	0.9247	3.8810	0.5501	0.5609
e.	Unrealised appreciation / (depreciation) in value of investments	-	-	1.3078	-	0.7752	0.1825	-	4.0898	1.7971
f.	Redemption Price :									
	Highest Price									
	G	14.8085	16.0173	* 12.5208	13.6303	13.5276	* 11.7681	16.1839	16.4916	* 12.7582
	D	14.7085	16.0173	* 12.5208	13.6303	13.5276	* 11.7681	16.1839	16.4916	* 12.7582
	Lowest Price									
	G	14.8085	12.3848	10.6460	13.3570	11.7594	10.6445	14.6192	12.6023	10.9103
	D	14.7085	12.3848	10.6460	13.3570	11.7594	10.6445	14.6192	12.6023	10.9103
	Purchase Price :									
	Highest Price									
	G	14.8085	16.0173	* 12.5208	13.6303	13.5276	* 11.7681	16.1839	16.4916	* 12.7582
	D	14.7085	16.0173	* 12.5208	13.6303	13.5276	* 11.7681	16.1839	16.4916	* 12.7582
	Lowest Price									
	G	14.8085	12.3848	10.6460	13.3570	11.7594	10.6445	14.6192	12.6023	10.9103
	D	14.7085	12.3848	10.6460	13.3570	11.7594	10.6445	14.6192	12.6023	10.9103
* F	Refers to computed NAV									
	Price Earning Ratio									
	Non-annualised	755.54	4.11	17.64	16.32	12.01	13.07	3.96	28.35	24.28
	Annualised	12.39	4.11	17.64	2.18	12.01	13.07	0.97	28.35	24.28
g.	Ratio of expenses to average daily net assets by percentage	0.06%	1.95%	2.00%	2.19%	2.00%	2.00%	2.00%	2.00%	2.00%
h.	Ratio of gross income to average daily net assets by percentage (excluding transfer to revenue account from past years' reserve but including unrealised appreciation / depreciation on investments).	8.16%	26.56%	18.34%	47.51%	16.70%	11.70%	104.10%	33.38%	22.03%

⁽¹⁾ G- Growth, D- Dividend

⁽²⁾ The per unit calculations are based on the number of units outstanding at the end of the financial year/period.

⁽³⁾ Since Schemes are listed but not traded on Stock Exchange as on March 31, 2014, P/E ratio has been computed considering the NAV of March 31, 2014.



			DSPI	BRDAF - S5 -	36M			DSPBRDA	AF - S11 - 36	· S11 - 36M			
			As at 22.07.15	As at 31.03.15	As at 31.03.14	As 31.03			at 3.15		at 3.14		
			Regular	Regular	Regular	Regular	Direct	Regular	Direct	Regular	Direct		
a.	Net assets value, at the end of the year / period	G	15.2123	15.4047	* 12.3004	12.7248	12.9430	13.8395	14.0066	* 11.2638	* 11.3429		
		D	15.1123	15.4047	* 12.3004	12.6256	-	13.8395	14.0066	* 11.2638	* 11.3429		
* R	efers to computed NAV												
b.	Gross Income												
	(i) Income other than profit on sale of investments		0.2729	0.8552	0.8037	1.3752		0.8	328	0.7	778		
	(ii) Income from profit / (loss) on inter scheme sales/transfer of investment		-	0.0009	(0.0082)	0.00	001	0.0	003	(0.0)	009)		
	(iii) Income from profit / (loss) on sale of investment to third party		3.5373	-	-	1.49	912	0.0	044				
	(iv) Transfer to revenue account from past years' reserve		0.0296	-	-	-		0.0	709	0.03	360		
c.	Aggregate of expenses, writeoff, amortisation and charges (excluding change in unrealised depreciation in investments)		0.0935	0.2917	0.2317	0.33	353	0.2	086	0.16	588		
d.	Net Income (excluding change in unrealised depreciation in investments)		3.7463	0.5644	0.5638	2.53	312	0.6	998	0.64	441		
e.	Unrealised appreciation / (depreciation) in value of investments		0.0000	3.9091	1.3691	(0.00)12)	2.4	915	0.5438			
f.	Redemption Price :												
	Highest Price												
	G		15.9859	16.2941	12.5650	14.3388	14.5145	14.6187	14.7895	11.4383	11.4882		
	D		15.9859	16.2941	12.5650	14.3388	14.5145	14.6187	14.7895	11.4383	11.4882		
	Lowest Price												
	G		14.4261	12.3136	10.2456	12.3097	12.5018	11.1004	11.1840	9.7848	9.8048		
	D		14.4261	12.3136	10.2456	12.3097	12.5018	11.1004	11.1840	9.7848	9.8048		
	Purchase Price :												
	Highest Price												
	G		15.9859	16.2941	12.5650	14.3388	14.5145	14.6187	14.7895	11.4383	11.4882		
	D		15.9859	16.2941	12.5650	14.3388	14.5145	14.6187	14.7895	11.4383	11.4882		
	Lowest Price												
	G		14.4261	12.3136	10.2456	12.3097	12.5018	11.1004	11.1840	9.7848	9.8048		
	D		14.4261	12.3136	10.2456	12.3097	12.5018	11.1004	11.1840	9.7848	9.8048		
	efers to computed NAV												
	Price Earning Ratio												
	Non-annualised		4.06	27.46	22.88	5.03	5.12	19.78	20.02	19.65	19.79		
	Annualised		1.25	27.46	22.88	5.03	5.12	19.78	20.02	19.65	19.79		
g.	Ratio of expenses to average daily net assets by percentage		2.00%	2.00%	2.00%	1.60%	1.10%	1.60%	1.10%	1.60%	1.08%		
h.	• • •		81.51%	32.67%	18.69%	13.63% 25.46%		12.48%					

(1) G- Growth, D- Dividend

(2) The per unit calculations are based on the number of units outstanding at the end of the financial year/period.
 (3) Since Schemes are listed but not traded on Stock Exchange as on March 31, 2014, P/E ratio has been computed considering the NAV of March 31, 2014.



					DSPBRDA	F - S13 - 3	35M				DSPBRRG	ESS - Seri	es 1	
			As 31.0	at 3.16	As 31.0	at 3.15		at 3.14		at 3.16		at 3.15	As 31.0	at 3.14
			Regular	Direct	Regular	Direct	Regular	Direct	Regular	Direct	Regular	Direct	Regular	Direct
a.	Net assets value, at the end of the year / period	G		13.1679		14.2071								* 11.3747
		D	12.8529	-	14.0442	14.2071	* 11.2718	* 11.3457	13.2274	13.4281	15.1800	15.3352	* 11.3160	* 11.3747
	lefers to computed NAV													
b.	Gross Income (i) Income other than profit on													
	sale of investments		1.2	723	0.8448		0.7913		0.1	955	0.1	693	0.1566	
	(ii) Income from profit / (loss) on inter scheme sales/transfer of investment		0.00	0.0000		001)		-		-		-	-	
	(iii) Income from profit / (loss) on sale of investment to third party		1.88	1.8836		033			0.7	617	2.6	607	0.43	396
	(iv) Transfer to revenue account from past years' reserve		-	-		513	0.3	609		-		-	0.3	104
c.	Aggregate of expenses, writeoff, amortisation and charges (excluding change in unrealised depreciation in investments)		0.36	619	0.24	455	0.1	989	0.4	123	0.4	094	0.30	018
d.	Net Income (excluding change in unrealised depreciation in investments)		2.79	940	0.6	538	0.9	0.9533		449	2.4206		0.6048	
e.	Unrealised appreciation / (depreciation) in value of investments		(0.00	013)	2.7890		0.6190		0.0000		2.4974		1.0537	
f.	Redemption Price :													
	Highest Price													
	G			14.7045	14.8021	14.9680	11.5790	11.6241	15.6409	1	16.1531	16.3120	11.3307	11.3889
	D		14.5333	14.7045	14.8021	14.9680	11.5790	11.6241	15.6409	15.8027	16.1531	16.3120	11.3307	11.3889
	Lowest Price													
	G				11.3502	ł	9.5636	9.5983	12.1487		11.2411		9.1634	9.1838
	D		12.5619	12.7409	11.3502	11.4304	9.5636	9.5983	12.1487	12.3288	11.2411	11.3004	9.1634	9.1838
	Purchase Price :													
	Highest Price G		1/1 5222	14.7045	14 9021	14.9680	11.5790	11.6241	15.6409	15.8027	16 1521	16.3120	11.3307	11.3889
	D			14.7045	14.8021	14.9680	11.5790	11.6241	15.6409		16.1531		11.3307	11.3889
	Lowest Price		14.5555	14.7043	14.0021	14.5000	11.5790	11.0241	13.0403	13.0027	10.1331	10.5120	11.5507	11.5005
	G		12 5619	12 7409	11.3502	11 4304	9.5636	9.5983	12.1487	12 3288	11 2411	11.3004	9.1634	9.1838
	D					11.4304	9.5636	9.5983	12.1487			11.3004	9.1634	9.1838
* R	efers to computed NAV													
	Price Earning Ratio													
	Non-annualised		4.64	4.72	21.48	21.73	12.50	12.58	24.27	24.64	6.27	6.34	18.71	18.81
	Annualised		4.64	4.72	21.48	21.73	12.50	12.58	23.74	24.10	6.27	6.34	18.71	18.81
g.	Ratio of expenses to average daily net assets by percentage		1.85%	1.35%	1.85%	1.35%	1.85%	1.32%	2.98%	2.48%	2.94%	2.44%	2.94%	2.44%
h.	Ratio of gross income to average daily net assets by percentage (excluding transfer to revenue account from past years' reserve but including unrealised appreciation / depreciation on investments).	o of gross income to age daily net assets by entage (excluding transfer venue account from past 'reserve but including alised appreciation /		27.40% 13.11%			1%	6.9	1%	38.30%		16.07%		

G- Growth, D- Dividend
 The per unit calculations are based on the number of units outstanding at the end of the financial year/period.
 Since Schemes are listed but not traded on Stock Exchange as on March 31, 2014, P/E ratio has been computed considering the NAV of March 31, 2014.



Г						DSPBRDA	F - S14 - 3	3M				OSPBRDA	F - S15 - 3	B6M	
				As	at	As	at	As	at	As	at	As	at	As	at
				31.0	3.16		3.15	31.0	3.14	31.0	3.16		3.15	31.0	3.14
L				Regular	Direct	Regular	Direct	Regular	Direct	Regular	Direct	Regular	Direct	Regular	Direct
a.		Net assets value, at the end of the year / period	G		13.1615				* 11.4210		12.4624			* 11.1287	* 11.1756
١.	_		D	12.8714	13.0622	14.0670	14.2029	* 11.3684	* 11.4210	12.2841	12.4624	13.5385	13.6665	* 11.1287	* 11.1756
Ľ		efers to computed NAV													
D		Gross Income													
		(i) Income other than profit on sale of investments		1.1	759	0.7973		0.7197		0.8	000	0.7	806	0.6389	
		(ii) Income from profit / (loss) on inter scheme sales/transfer of investment		(0.00	006)	(0.0)	(0.0001)		044)	(0.0	239)	0.0	000	0.00	002
		(iii) Income from profit / (loss) on sale of investment to third party		2.10	2.1006		012)	(0.00	006)		-		-	(0.00	006)
		(iv) Transfer to revenue account from past years' reserve		0.0	0.0525		021	-		0.0	258	0.1	131	-	
c.		Aggregate of expenses, writeoff, amortisation and charges (excluding change in unrealised depreciation in investments)		0.3	240	0.2	257	0.16	678	0.2	158	0.2	172	0.14	486
d		Net Income (excluding change in unrealised depreciation in investments)		3.00	044	0.6	724	0.54	469	0.5	861	0.6	0.6765 0.4899		899
e.		Unrealised appreciation / (depreciation) in value of investments		(0.00	038)	2.9	2.9508		0.8220		0.6716		2.4860		391
f.		Redemption Price :													
		Highest Price													
		G		14.5625	14.7057	14.8369	14.9744	11.5540	11.5767	13.9911	14.1258	14.2672	14.3966	11.3184	11.3361
		D		14.5625	14.7057	14.8369	14.9744	11.5540	11.5767	13.9911	14.1258	14.2672	14.3966	11.3184	11.3361
		Lowest Price													
		G		12.5602	12.7093	11.3401	11.3983	9.9378	9.9547	11.2522	11.4100	10.9653	11.0171	9.6071	9.6235
		D		12.5602	12.7093	11.3401	11.3983	9.9378	9.9547	11.2522	11.4100	10.9653	11.0171	9.6071	9.6235
		Purchase Price :													
		Highest Price													
		G					14.9744	11.5540	11.5767		14.1258			11.3184	11.3361
		D Laurent Bridge		14.5625	14.7057	14.8369	14.9744	11.5540	11.5767	13.9911	14.1258	14.26/2	14.3966	11.3184	11.3361
		Lowest Price		12 5602	12 7002	11 2401	11 2002	0.0370	0.0547	11 2522	11.4100	10.0053	11 0171	0.6071	0.6335
		G			12.7093	1	11.3983	9.9378 9.9378	9.9547					9.6071	9.6235 9.6235
*	D^	D ofers to computed NAV		12.5602	12.7093	11.3401	11.3983	9.93/8	9.9547	11.2522	11.4100	10.9653	11.01/1	9.6071	9.0235
"		efers to computed NAV Price Earning Ratio													
	-	Non-annualised		4.32	4.39	20.92	21.12	27.66	27.79	20.96	21.26	20.01	20.20	37.56	37.72
		Annualised		4.32	4.39	20.92	21.12	25.77	25.89	20.96	21.26	20.01	20.20	31.49	31.62
g		Ratio of expenses to average daily net assets by percentage		1.70%	1.20%	1.70%	1.20%	1.68%	1.19%	1.70%	1.20%	1.70%	1.20%	1.70%	1.20%
h		Ratio of gross income to average daily net assets by percentage (excluding transfer to revenue account from past years' reserve but including unrealised appreciation / depreciation on investments).		17.1	4%	28.	18%	14.2	26%	11.3	38%	25.5	52%	12.1	9%

(1) G- Growth, D- Dividend
(2) The per unit calculations are based on the number of units outstanding at the end of the financial year/period.
(3) Since Schemes are listed but not traded on Stock Exchange as on March 31, 2014, P/E ratio has been computed considering the NAV of March 31, 2014.



					DSPBRDA	F - S16 - 3	36M				DSPBRDA	F - S17 - 3	35M	
			As	at		at	1	at	As	at		at		at
				3.16	31.0	3.15	31.0	3.14		3.16	31.0	3.15	31.0	3.14
			Regular	Direct	Regular	Direct	Regular	Direct	Regular	Direct	Regular	Direct	Regular	Direct
a.	Net assets value, at the end of the year / period	G	12.6846	12.8596		14.0120	* 11.5985	* 11.6415					* 12.0850	* 12.3542
* -	Refers to computed NAV	D	12.6846	-	13.8906	-	* 11.5985	-	13.3796	-	14.6139	-	* 12.0850	-
b.	Gross Income													
	Income other than profit on sale of investments		0.8	025	0.7795		0.5605		0.8199		0.7949		0.4638	
	(ii) Income from profit / (loss) on inter scheme sales/transfer of investment		0.0	0.0067		0.0001		011)	0.0	591	0.0	001	0.00	026
	(iii) Income from profit / (loss) on sale of investment to third party		(0.0	(0.0097)		-	(0.0	006)		-		-	(0.00	006)
	(iv) Transfer to revenue account from past years' reserve			-		103				-		-	-	
c.	Aggregate of expenses, writeoff, amortisation and charges (excluding change in unrealised depreciation in investments)		0.2	225	0.22	236	0.1.	355	0.2	344	0.2	351	0.1	153
d.	Net Income (excluding change in unrealised depreciation in investments)		0.5	770	0.6	0.6663		0.4233		446	0.5	599	0.3505	
e.	Unrealised appreciation / (depreciation) in value of investments		1.1	285	2.9114		1.1752		1.8266		3.7054		1.7358	
f.	Redemption Price :													
	Highest Price													
	G D		14.3439 14.3439	14.4718	14.6140 14.6140	14.7360 -	* 11.5985 * 11.5985	* 11.6415 -	15.0873 15.0873	15.5034	15.3612 15.3612	15.7760 -	* 12.0850 * 12.0850	* 12.3542 -
	Lowest Price													
	G		11.6314	11.7863	11.3136	11.3613	9.8759	9.8878	12.2969	12.6911	11.9370	12.2091	10.5870	10.5873
	D		11.6314	-	11.3136	-	9.8759	-	12.2969	-	11.9370	-	10.5870	-
	Purchase Price :													
	Highest Price													
	G		14.3439	14.4718	14.6140	14.7360	* 11.5985	* 11.6415	15.0873	15.5034	15.3612	15.7760	* 12.0850	* 12.3542
	D		14.3439	-	14.6140	-	* 11.5985	-	15.0873	-	15.3612	-	* 12.0850	-
	Lowest Price													
	G		11.6314	11.7863	11.3136	11.3613	9.8759	9.8878	12.2969	12.6911	11.9370	12.2091	10.5870	10.5873
	D		11.6314	-	11.3136	-	9.8759	-	12.2969	-	11.9370	-	10.5870	-
* F	Refers to computed NAV													
	Price Earning Ratio													
	Non-annualised		21.98	22.29	20.85	21.03	37.04	37.18	20.77	21.45	26.11	26.82	34.48	35.25
	Annualised		21.98	22.29	20.85	21.03	27.61	27.71	20.77	21.45	26.11	26.82	20.59	21.05
g.	Ratio of expenses to average daily net assets by percentage		1.70%	1.20%	1.70%	1.20%	1.69%	1.20%	1.70%	1.20%	1.70%	1.20%	1.70%	1.20%
h.	Ratio of gross income to average daily net assets by percentage (excluding transfer to revenue account from past years' reserve but including unrealised appreciation / depreciation on investments).		14.73%		28.05%		16.09%		19.60%		32.50%		19.27%	

 ⁽²⁾ The per unit calculations are based on the number of units outstanding at the end of the financial year/period.
 (3) Since Schemes are listed but not traded on Stock Exchange as on March 31, 2014, P/E ratio has been computed considering the NAV of March 31, 2014.



					DSPBRD <i>A</i>	F - S18 - 1	34M		DSPBRDAF - S19 - 36M												
		As	at	As	at	As	at	As	at	As	at	As	at								
			31.03.16 Regular Direct		31.03.15			3.14		3.16		3.15		3.14							
L	Not contained to add a soul of	at assets value at the end of		r Direct Regular Direct		Direct	Regular Direct		Regular	Direct	Regular	Direct	Regular	Direct							
a.	the year / period	G	12.2634	12.4161	13.4485	13.5480	* 11.1245	* 11.1509	12.4310	12.5808	12.0508	12.1351	* 10.4610	* 10.4817							
		D	12.2634	12.4161	13.4485	13.5480	* 11.1245	* 11.1509	12.4310	12.5808	12.0508	12.1351	* 10.4610	* 10.4817							
*	Refers to computed NAV																				
b.	Gross Income																				
	(i) Income other than profit on sale of investments		0.78	849	0.7585		0.30	606	0.8	791	0.8	081	0.30	075							
	(ii) Income from profit / (loss) on inter scheme sales/transfer of investment		0.0!	580	0.0	000	0.0	004	(0.0	019)	(0.0	001)	(0.0007)								
	(iii) Income from profit / (loss) on sale of investment to third party						(0.0	005)	0.1	959	0.1	433	(0.00	013)							
	(iv) Transfer to revenue account from past years' reserve		0.00	001	-			-		-	0.0	148	-	-							
c.	Aggregate of expenses, writeoff, amortisation and charges (excluding change in unrealised depreciation in investments)		0.2!	523	0.2	542	0.10	007	0.2	436	0.2	279	0.0799								
d.			0.59	907	0.5043		0.2	598	0.8	295	0.7	382	0.2	256							
e.	Unrealised appreciation / (depreciation) in value of investments		0.9	111	2.6	860	0.8	651	0.6	529	1.1	019	0.23	354							
f.	Redemption Price :																				
	Highest Price																				
	G		13.8770	13.9822	14.1428	14.2419	11.1739	11.1999	12.4310	12.5808	12.1777	12.2586	* 10.4610	* 10.4817							
	D		13.8770	13.9822	14.1428	14.2419	11.1739	11.1999	12.4310	12.5808	12.1777	12.2586	* 10.4610	* 10.4817							
	Lowest Price																				
	G		11.1789	11.3106	11.0308	11.0625	10.0493	10.0493	11.8601	11.9492	10.4373	10.4590	9.8979	9.8987							
	D		11.1789	11.3106	11.0308	11.0625	10.0493	10.0493	11.8601	11.9492	10.4373	10.4590	9.8979	9.8987							
	Purchase Price :																				
	Highest Price																				
	G				14.1428		11.1739	11.1999		12.5808	1	ł	* 10.4610								
	D		13.8770	13.9822	14.1428	14.2419	11.1739	11.1999	12.4310	12.5808	12.1777	12.2586	* 10.4610	* 10.4817 							
	Lowest Price																				
	G				11.0308		10.0493	10.0493		11.9492			9.8979	9.8987							
l	D		11.1789	11.3106	11.0308	11.0625	10.0493	10.0493	11.8601	11.9492	10.43/3	10.4590	9.8979	9.8987							
*	Refers to computed NAV																				
	Price Earning Ratio		20.76	21.02	26.67	26.06	42.00	42.00	14.00	1 - 1 - 7	16.22	16.44	40.63	40.72							
	Non-annualised		20.76	21.02	26.67	26.86	42.80	42.90	14.99	15.17	16.32	16.44	49.63	49.72							
_	Annualised		20.76	21.02	26.67	26.86	20.99	21.04	14.99	15.17	16.32	16.44	19.99	20.03							
g.	daily net assets by percentage		2.00%	1.50%	2.00%	1.50%	1.95%	1.46%	2.00% 1.50%		2.00%	1.50%	1.97%	1.48%							
h.	Ratio of gross income to average daily net assets by percentage (excluding transfer to revenue account from past years' reserve but including unrealised appreciation / depreciation on investments).		13.85% 26.99			99%	11.5	51%	14.1	6%	18.0	01%	5.34%								

G- Growth, D- Dividend
 The per unit calculations are based on the number of units outstanding at the end of the financial year/period.
 Since Schemes are listed but not traded on Stock Exchange as on March 31, 2014, P/E ratio has been computed considering the NAV of March 31, 2014.



		DS	SPBRDAF	- S29 - 40	M		DSPBR	3YCEEF		DSPBRDAF - S34 - 36M						
			at 2.16		at		at 2.16		at		at	As at 31.03.15				
		Regular	3.16 Direct	31.0 Regular	Direct	31.0 Regular	Direct	Regular	3.15 Direct	Regular	3.16 Direct	Regular Direct				
a.	. Net assets value, at the end of the year / period	10.4617	10.5405			9.902	9.954	10.220	10.238	9.7032	9.7595	9.8985	9.9062			
	, , ,	10.4617	-	10.7610	-	9.902	9.954	10.220	10.238	9.7032	9.7595	9.8985	9.9062			
*	Refers to computed NAV															
b.	. Gross Income															
	(i) Income other than profit on sale of investments	0.7784		0.3862		0.174		0.1	02	0.7	745	0.1269				
	(ii) Income from profit / (loss) on inter scheme sales/transfer of investment		-		0.0011											
	(iii) Income from profit / (loss) on sale of investment to third party		-		(0.0003)		(0.262)		001)		-	(0.0	004)			
	(iv) Transfer to revenue account from past years' reserve	-		-			-		-		-	-				
c.	Aggregate of expenses, writeoff, amortisation and charges (excluding change in unrealised depreciation in investments)	0.2128		0.1	105	0.2	169	0.0	98	0.1	933	0.03	314			
d.	I. Net Income (excluding change in unrealised depreciation in investments)	0.5656		0.2765		(0.357)		0.0	03	0.5	812	0.0	951			
e.	Unrealised appreciation / (depreciation) in value of investments	(0.3800)		0.4846		0.258		0.2	18	(0.9	711)	(0.19	964)			
f.	. Redemption Price :															
	Highest Price															
			11.4773		11.7122	10.976	11.009	10.609	10.625		1	10.3480				
	D	11.4466	-	11.6927	-	10.976	11.009	10.609	10.625	10.2671	10.2773	10.3480	10.3521			
	Lowest Price	0.0504	40.0055		40.0407	0.574		0.770					0.0050			
	G	9.9601	10.0255	10.0135	10.0137	8.671	8.714	9.770	9.772	9.2177	9.2667	9.8985	9.9062			
	D Purchase Price :	9.9601	-	10.0135	-	8.671	8.714	9.770	9.772	9.2177	9.2667	9.8985	9.9062			
	Highest Price															
		11 4466	11.4773	11 6927	11.7122	10.976	11.009	10.609	10.625	10.2671	10 2773	10.3480	10 3521			
		11.4466	-	11.6927	-	10.976	11.009	10.609	10.625	10.2671	10.2773	10.3480	10.3521			
	Lowest Price															
	G	9.9601	10.0255	10.0135	10.0137	8.671	8.714	9.770	9.772	9.2177	9.2667	9.8985	9.9062			
	D	9.9601	-	10.0135	-	8.671	8.714	9.770	9.772	9.2177	9.2667	9.8985	9.9062			
*	Refers to computed NAV															
	Price Earning Ratio															
	Non-annualised	112.13	112.97	38.90	39.00	(27.70)	(27.84)	4645.45	4653.64	(50.70)	(50.99)	(95.73)	(95.80)			
	Annualised	112.13	112.97	19.61	19.66	(27.70)	(27.84)	1590.91	1593.71	(50.70)	(50.99)	(15.21)	(15.22)			
g.	Ratio of expenses to average daily net assets by percentage	2.00%	1.50%	2.00%	1.50%	2.65%	2.30%	2.76%	2.27%	2.00%	1.50%	2.00%	1.50%			
h.	Ratio of gross income to average daily net assets by percentage (excluding transfer to revenue account from past years' reserve but including unrealised appreciation / depreciation on investments).	3.74%		7.90%		1.6	7%	3.1	8%	(2.0	2)%	(0.69)%				

(1) G- Growth, D- Dividend

 ⁽²⁾ The per unit calculations are based on the number of units outstanding at the end of the financial year/period.
 (3) Since Schemes are listed but not traded on Stock Exchange as on March 31, 2014, P/E ratio has been computed considering the NAV of March 31, 2014.



		D	SPBRDAF	- S35 - 36I	M	D	SPBRDAF	- S36 - 36	DSPBRDAF - S39 - 36M				
		As 31.0	at 3.16	As 31.0	at 3.15		at 3.16		at 3.15	As 31.0			
		Regular	Direct	Regular	Direct	Regular	Direct	Regular	Direct	Regular	Direct		
a.	Net assets value, at the end of the year / period	9.6503	9.7033	9.9922	9.9970	9.6704	9.7206	9.7048	9.7066	10.1751	10.2008		
	D	9.6503	9.7033	9.9922	9.9970	9.6704	9.7206	9.7048	9.7066	10.1751	10.2008		
* F	Refers to computed NAV												
b.													
	(i) Income other than profit on sale of investments	0.7	0.7447		764	0.7	561	0.0	361	0.3664			
	(ii) Income from profit / (loss) on inter scheme sales/transfer of investment		-			0.0	015			(0.00)17)		
	(iii) Income from profit / (loss) on sale of investment to third party		-		019		-	(0.0	003)	(0.00	580)		
	(iv) Transfer to revenue account from past years' reserve	0.0	000	-	-		-		-	-			
c.	Aggregate of expenses, writeoff, amortisation and charges (excluding change in unrealised depreciation in investments)	0.1931		0.0	193	0.1	916	0.0	071	0.1119			
d.	Net Income (excluding change in unrealised depreciation in investments)	0.5516		0.0	590	0.5	660	0.0	287	0.18	348		
e.	Unrealised appreciation / (depreciation) in value of investments	(0.9	593)	(0.0)	667)	(0.9	213)	(0.3	237)	(0.0071)			
f.	Redemption Price :												
	Highest Price												
	G	10.2704	10.2774	10.2569	10.2579	10.1892	10.1929	10.0411	10.0428	10.1833	10.2008		
	D	10.2704	10.2774	10.2569	10.2579	10.1892	10.1929	10.0411	10.0428	10.1833	10.2008		
	Lowest Price												
	G	9.2885	9.3251	9.8487	9.8529	9.3018	9.3357	9.7048	9.7066	9.8663	9.8866		
	D	9.2885	9.3251	9.8487	9.8529	9.3018	9.3357	9.7048	9.7066	9.8663	9.8866		
	Purchase Price :												
	Highest Price												
	G	10.2704	10.2774	10.2569	10.2579	10.1892	10.1929	10.0411	10.0428	10.1833	10.2008		
	D	10.2704	10.2774	10.2569	10.2579	10.1892	10.1929	10.0411	10.0428	10.1833	10.2008		
	Lowest Price												
	G	9.2885	9.3251	9.8487	9.8529	9.3018	9.3357	9.7048	9.7066	9.8663	9.8866		
	D	9.2885	9.3251	9.8487	9.8529	9.3018	9.3357	9.7048	9.7066	9.8663	9.8866		
* F	Refers to computed NAV												
	Price Earning Ratio												
	Non-annualised	(29.57)	(29.73)	(448.08)	(448.30)	(531.34)	(534.10)	(31.46)	(31.46)	63.44	63.60		
	Annualised	(29.57)	(29.73)	(44.19)	(44.22)	(531.34)	(534.10)	(1.21)	(1.21)	32.24	32.32		
g.	Ratio of expenses to average daily net assets by percentage	2.00%	1.50%	2.01%	1.51%	2.00% 1.50%		2.02% 1.52%		2.25%	1.75%		
h.	Ratio of gross income to average daily net assets by percentage (excluding transfer to revenue account from past years' reserve but including unrealised appreciation / depreciation on investments).	(2.2	1)%	0.1.	2%	(1.6	8)%	(2.8	9)%	5.66%			

⁽¹⁾ G- Growth, D- Dividend

 ⁽²⁾ The per unit calculations are based on the number of units outstanding at the end of the financial year/period.
 (3) Since Schemes are listed but not traded on Stock Exchange as on March 31, 2014, P/E ratio has been computed considering the NAV of March 31, 2014.

This Page is left Blank

This Page is left Blank

This Page is left Blank



Fill in this form to update your details CUSTOMER DETAILS UPDATION FORM

1. APPLICANT'S DETA	ILS																							
Folio No	licant	nt (First / Middle / Surname)									Title □ Mr. □ Ms. □ M/s													
		1																						
2. CONTACT DETAILS																								
Email ID (in capital)																								
Mobile No.	+ 9 1							Tel.:																
3. DECLARATION & SI	GNATURES ((as existing	in records	;)																				
I/we hereby request DSF	BlackRock Mu	utual Fund an	d Registrar	to update	the de	etails	in th	e foli	o/s a	as me	ntior	ned a	bove.	•										
Sole/F	irst Holder				S	econ	d Hold	der										Third	d Hold	der				
ONE TIME M	ANDAT	Ē																						
Now, you can inv			simnle	tick m	ark (Δ																		
Register for the One Tim							with เ	ıs wit	hout	the n	eed t	o sia	ın a ch	neaue	<u>.</u> !									
	, , , , , , , , , , , , , , , , , , , ,	, ,	,g									3												
Mention your bank	account de	tails, folio	number, y	your dai	ly limi	it for	rinve	estm	ent	amo	unt,	, em	ail id	d/mc	bile	e nu	ımb	er, n	ame	/s a	nd si	gnat	ure	·•
Distributor ARN and Name	Distributor ARN and Name Sub Broker ARN & Name				Sub Broker/Branch/RM Internal Code EUIN (Refer note below))	For Office use only											
The following Mandate needs investments, start new SIP reg	to be submitted istrations, using	l only once for g Physical Forn	registration v	with or wit or Online.	hout SIP	form	. Once	the n	nanda	ate is r	egist	ered,	inves	tor ne	ed n	ot su	bmit	mand	ate ag	ain a	ınd caı	n do lu	ımp :	sum
DSP BLACKROCK		ОТА	A Debit	Mand	ate F	ori	m N	ACI	1/E	ECS/	DII	REC	T D	EBI	Τ		I	Date	D D	M	M	YY	Υ	Υ
MOTOAL FOND		UMRN	ДАРРИСАВИЕ Т	Of Euripse	Addi	Off	fice use	only	as w	- Cit as	JII I	egist] 										
Tick(✓)																								
CREATE Sponsor Bank C		DCD DI	Office use or				D 6			ty Code	e						Office use only					_		
CANCEL I/We hereby at	ithorize:	D25 RI	.ACKROC	K MUT	UALI	FUN	D Sc	her	nes	5		to d	ebit (t	ick√)	SE	3 / C	Α/	CC / !	B-NF	RE /	SB-N	IRO /	Oth	ıer
Bank A/c No.:																								
With Bank:	Bank Name	& Branch				IF:	sc									OR I	MICR		\neg					
an amount of Rupees		In Words															₹	F		- Ir	n Figur	es.		\equiv
	Qtly ⊠ H. Yrly			presented										FRIT	TYPI	 F =		ed Am	t	_			mou	 nt
Reference 1 Folio No:	200y	y E III y	a As a When	presented									Mobi					Cu Am			Muxim	idili A	mou	
2.6													711001											
Reference 2 Appln No:							Ema	il id																
I agree for the debit of mar	idate processii	ng charges by	the bank w	hom I am	authori	ising 1	to deb	oit my	acc	ount a	s pe	r late	est sch	nedul	e of	char	ges	of the	bank	.				
PERIOD From D D M M	Y Y Y																							
to DDMM	count Hold	ount Holder 2. Signature of Account I							unt Ho	older		_	3.		Signat	ure of	f Acc	ount H	lolder					
or		1.					2.								_	3.								
			Name of Acco	unt Holder		_			Nam	e of Ac	coun	t Hole	der					Nan	ne of A	Accol	ınt Hol	.der		

Declaration: This is to confirm that the declaration has been carefully read, understood and made by me/us. I/We have understood that I/we are authorised to cancel/amend this mandate by appropriately communicating the cancellation/amendment request to the User entity or the bank where I have authorised the debit and express my willingness and authorize to make payments through participation in NACH/ECS/Direct Debit/Standing Instructions. I/We hereby confirm adherence to the terms of OTM Facility and as amended from time to time and of NACH/ECS (Debits)/Direct Debits / Standing Instructions. Authorisation to Bank: This is to inform that I/We have registered for ECS / NACH (Debit Clearing) / Direct Debit / Standing instructions facility and that my/our payment towards my/our investment in DSP BlackRock Mutual Fund shall be made from my/our above mentioned bank account with your Bank. I/We authorize the representatives of DSP BlackRock Mutual Fund carrying this mandate form to get it verified and executed.

Please attach a cancelled cheque/cheque copy

DSP AR Common_02-04 Cover CO160701

DSP BLACKROCK MUTUAL FUND **Book-Post**

Visit: www.dspblackrock.com Toll Free Number: 1800 200 4499 Email: service@dspblackrock.com


If undelivered, please return to: DSP BlackRock Investment Managers Pvt. Ltd., 10th Floor, Mafatlal Center, Nariman Point, Mumbai - 400021

We request our unit holders to regularly update their KYC information in terms of Rule 9 of Prevention of Money Laundering (Maintenance of Records) Rules, 2005. Unit holders may contact any of the offices of DSP BlackRock Mutual Fund or the Registrars CAMS or visit www.dspblackrock.com for assistance. Your co-operation will help us to serve you better.

Have you registered for **OTM** yet?

OTM is a revolutionary payment method. By signing up for OTM, you will no longer need to sign a cheque, use a card or even transfer funds online while investing with us!







How does it work?

OTM is a simple authorization from you to your bank to debit your account up to a chosen upper limit when you invest with DSP BlackRock. So whether you invest with us online or through an application form, simply choose 'OTM' as mode of payment and you're done.

Sign up today by filling the OTM form overleaf and submit it to us at our offices or through your distributor.

Haven't updated your E-mail ID or Mobile number yet? Please fill the form overleaf and update us with your latest details.



Mutual Fund investments are subject to market risks, read all scheme related documents carefully.

DSP AR Common_02-04 Cover CO160701