ANNUAL REPORT

2013- 2014

DSP BLACKROCK MUTUAL FUND

FIXED MATURITY PLANS / FIXED TERM PLANS

Schemes matured before March 31, 2014

dspblackrock.com

Haven't updated your **E-mail ID** or **Mobile number** with us yet?

You may be missing out on critical account related information such as transaction alerts and updates!

Please update your contact details in the Common Transaction Form available on the last page of this annual report or visit dspblackrock.com/update, and then send it to any of our branches to always stay connected with us and in turn, also help us go green!

Did you know?

If you have registered your Email ID with us, you can also generate your own account statement instantly by visiting dspblackrock.com/statement

DSP BLACKROCK MUTUAL FUND

SPONSOR

DSP HMK HOLDINGS PVT. LTD. and DSP ADIKO HOLDINGS PVT. LTD.

(Collectively)
Mafatlal Centre, 11th Floor,
Nariman Point,
Mumbai - 400 021.
Tel: 022-2272 2731
Fax: 022-2272 2732

SPONSOR

BLACKROCK

BlackRock Inc. 40 East 52nd Street, New York, NY 10022, USA.

ASSET MANAGEMENT COMPANY

DSP BLACKROCK INVESTMENT MANAGERS

DSP BlackRock Investment Managers Pvt. Ltd. Mafatlal Centre, 10th Floor, Nariman Point Mumbai - 400 021

Tel: 022-6657 8000 Fax: 022-6657 8181

TRUSTEE

DSP BLACKROCK

TRUSTEE COMPANY PRIVATE LIMITED

DSP BlackRock Trustee Company Pvt. Ltd.

Mafatlal Centre, 10th Floor, Nariman Point Mumbai - 400 021 Tel: 022-6657 8000 Fax: 022-6657 8181

CUSTODIAN



Citibank N.A.

Securities and Fund Services (SFS), First International Financial Centre (FIFC), 11th Floor, Plot Nos. C 54 and C55, G Block, Bandra Kurla Complex, Bandra East, Mumbai 400051.

Tel: 022-61756908 Fax: 022-26532205

REGISTRAR



Computer Age Management Services Pvt. Ltd.

Unit: DSP BlackRock Mutual Fund, VII Floor, Tower I, Rayala Towers, 158, Anna Salai,

Chennai - 600 002. Tel.: 044-28432771 Fax: 044-28432253

AUDITORS TO THE MUTUAL FUND

S.R. Batliboi & Co. LLP

12th Floor, The Ruby, 29 Senapati Bapat Marg, Dadar (West) Mumbai – 400 028, Tel: 022-6192 2268



CONTENTS

| UNITHOLDER INFORMATION REPORT | 2 |
|-----------------------------------------------|-----|
| AUDITORS' REPORT | 51 |
| BALANCE SHEET | 52 |
| REVENUE ACCOUNT | 55 |
| SCHEDULES FORMING PART OF THE BALANCE SHEET | 63 |
| SCHEDULES FORMING PART OF THE REVENUE ACCOUNT | 91 |
| NOTES TO ACCOUNTS | 93 |
| CASH FLOW STATEMENT | 112 |
| PERSPECTIVE HISTORICAL PER LINIT STATISTICS | 122 |



UNITHOLDER INFORMATION REPORT DSP BlackRock Mutual Fund Mafatlal Center, 10th Floor, Nariman Point, Mumbai – 400 021

The Directors of DSP BlackRock Trustee Company Pvt. Ltd. ('the Trustee Company' or 'Trustee') have the pleasure of presenting the 17th Annual Report of DSP BlackRock Mutual Fund for the financial year 2013-14 along with the audited financial statements for the schemes for the financial year ended on March 31, 2014.

I. BRIEF BACKGROUND OF THE TRUST, SPONSORS, TRUSTEE COMPANY AND ASSET MANAGEMENT COMPANY

a. DSP BLACKROCK MUTUAL FUND

DSP BlackRock Mutual Fund ('DSPBRMF' or 'the Fund') was set up as a Trust on December 16, 1996 in accordance with the provisions of the Indian Trusts Act, 1882, with DSP BlackRock Trustee Company Pvt. Ltd., as a Trustee and is duly registered under the Indian Registration Act, 1908.

b. SPONSORS

The Fund is sponsored by DSP ADIKO Holdings Pvt. Ltd. & DSP HMK Holdings Pvt. Ltd. (collectively) and BlackRock Inc. DSP ADIKO Holdings Pvt. Ltd. & DSP HMK Holdings Pvt. Ltd. (collectively) and BlackRock Inc. are the Settlors of the Mutual Fund trust. The Settlors have entrusted a sum of Rs. 1 lakh to the Trustee as the initial contribution towards the corpus of the Fund.

DSP ADIKO Holdings Pvt. Ltd. and DSP HMK Holdings Pvt. Ltd. are companies incorporated in 1983 under the Companies Act, 1956 and are also registered with the Reserve Bank of India as non-deposit taking Non-banking Finance Companies. These companies have been functioning as investment companies.

BlackRock is a truly global firm that combines the benefits of worldwide reach with local service and relationships. It has a deep presence in every major capital market in the world, which results in greater insights into increasingly interconnected financial markets. Managing assets for investors in North and South America, Europe, Asia, Australia, the Middle East and Africa, BlackRock as on March 31, 2014 employs more than 11,450 talented professionals and maintains offices in 26 countries around the world. BlackRock's investor base includes corporate, public, union and industry pension plans; governments; insurance companies; third-party mutual funds; endowments; foundations; charities; corporations; official institutions; sovereign wealth funds; banks; financial professionals; and individuals worldwide. As on March 31, 2014, BlackRock manages assets worth USD 4.401 trillion.

c. DSP BLACKROCK TRUSTEE COMPANY PVT. LTD.

The Trustee Company is the exclusive owner of the Trust Fund and holds the same in trust for the benefit of the unit holders. The Trustee Company has entered into an Investment Management Agreement dated December 16, 1996 with DSP BlackRock Investment Managers Pvt. Ltd. ('the AMC') appointing the AMC as the Investment Manager for all the schemes of DSPBRMF. DSPBRMF was registered with SEBI on January 30, 1997. The Trustee Company has been discharging its duties and carrying out the responsibilities as provided in the SEBI (Mutual Funds) Regulations, 1996 ('Regulations') and the Trust Deed. The Trustee Company seeks to ensure that the Fund and the schemes floated thereunder are managed by the AMC in accordance with the Trust Deed, the Regulations, directions and guidelines issued by the SEBI, the Stock Exchanges, the Association of Mutual Funds in India ('AMFI') and other regulatory agencies. The Trustee Company also acts as a Trustee to DSP BlackRock Alternative Investments Fund - Category III.

<u>Directors of DSP BlackRock Trustee Company Pvt. Ltd.</u>

- Mr. Shitin D. Desai Mr. Desai served as Executive Vice Chairman of DSP Merrill Lynch Ltd. and is one of its Founding Directors and serves on Board of Directors of various other companies.
- Mr. S. S. Thakur Mr. Thakur was Chairman of Central Depository Services (India) Ltd. and serves on Board of Directors of various other companies.
- Ms. Tarjani Vakil Ms. Vakil was Chairperson and Managing Director of Export Import Bank of India from 1993 to 1996 and serves on Board of Directors of various other companies.
- Mr. S. Doreswamy Mr. Doreswamy is a financial consultant, with an experience of about 35 years in commercial banking, preceded by practice as a High Court Advocate for about 3 years. Mr. Doreswamy was Chairman and Managing Director of Dena Bank and Central Bank of India and serves on Board of various other companies.
- Mr. T. S. Krishnamurthy Mr. Krishnamurthy, former Chief Election Commissioner of India, has had a distinguished career in the Government of India, spanning over 36 years. He served the Income Tax department in various capacities and was also appointed Secretary, Department of Company Affairs, Government of India.
- Mr. S. S. N. Moorthy Mr. Moorthy was a member of Securities Appellate Tribunal in Mumbai during the period January 2011 to December 2012. He also served as Chairman of Board of Central Board of Direct Taxes, New Delhi

during January 2009 to December 2010. He was also a member of Central Board of Direct Taxes, New Delhi and served as Director General of Income Tax (Investigation). During July 1997 to July 2006, he served as Commissioner at Income Tax, Tamil Nadu & Kerala.

d. DSP BLACKROCK INVESTMENT MANAGERS PVT. LTD.

DSP BlackRock Investment Managers Pvt. Ltd. ('the AMC') is a company registered under the Companies Act, 1956 and has been set up to act as the Asset Management Company to the Fund. In terms of the Investment Management Agreement ('IMA') dated December 16, 1996, entered into between the Trustee Company and the AMC, the AMC has been appointed as the Investment Manager to the Fund. BlackRock Advisors Singapore Pte. Ltd., a wholly owned subsidiary of BlackRock Inc. holds 40% of the shareholding of the AMC and the balance 60% shares are held by DSP ADIKO Holdings Pvt. Ltd. and DSP HMK Holdings Pvt. Ltd. The Investment Manager was approved by SEBI to act as the AMC for the Fund vide letter no. IIMARP/201/97 dated January 30, 1997. The AMC manages the schemes of the Fund in accordance with the provisions of the IMA, the Trust Deed, the Regulations, the objectives of each scheme, directions and guidelines issued by SEBI, the Stock Exchanges, the AMFI and other regulatory agencies. The AMC also provides non-binding advisory services to pooled offshore funds and manages schemes of DSP BlackRock Alternative Investments Fund - Category III. The AMC is a sponsor to DSP BlackRock Pension Funds Pvt. Ltd., which is registered as a Pension Fund Manager with the Pension Fund Regulatory & Development Authority of India ('PFRDA') to manage funds under National Pension Scheme for Private Sector.

<u>Directors of DSP BlackRock Investment Managers Pvt. Ltd.</u>

- Mr. Hemendra Kothari Mr. Kothari was Chairman of DSP Merrill Lynch Limited and serves on Board of various other companies.
- Mr. K. R. V. Subrahmanian Mr. Subrahmanian is a Management Consultant and is on Board of various well-known companies in India.
- Dr. Omkar Goswami Dr. Goswami is the Founder and Chairman of CERG Advisory Pvt. Ltd. ('CERG'). CERG primarily provides corporate advisory services, consulting services and research for companies and industries in India and abroad.
- Mr. Ranjan Pant Mr. Pant is a global Management Consultant advising CEOs/ Boards on Strategy and Change Management.
- Mr. Piyush Mankad Mr. Mankad is a retired civil servant with a distinguished career of over 40 years in the prestigious Indian Administrative Service.
- Mr. Uday Khanna Mr. Khanna is former President of the Bombay Chamber of Commerce & Industry and is non-executive Chairman of Lafarge India Pvt. Ltd. and Bata India Ltd. He was Managing Director & CEO of Lafarge India Pvt. Ltd. from July 2005 to July 2011. He also serves on Board of Directors of various other companies.
- Mr. Laurence Fink Mr. Fink has been Chairman and Chief Executive Officer
 of BlackRock since its formation in 1998 and of BlackRock's predecessor
 entities since 1988. Mr. Fink also leads BlackRock's Global Executive
 Committee.
- Ms. Susan Wagner Ms. Wagner is a member of BlackRock's Board of Directors. Ms. Wagner retired as a Vice-Chairman of BlackRock in June 2012. In addition to serving as Vice-Chairman, Ms. Wagner also served as a member of BlackRock's Global Executive Committee and Global Operating Committee. Ms. Wagner previously served as BlackRock's Chief Operating Officer and Head of Corporate Strategy.
- Mr. Mark McCombe Mr. McCombe is global head of BlackRock's Institutional Client Business and Chairman of BlackRock Alternative Investors. He is responsible for driving the growth of BlackRock's institutional business and alternatives presence globally. He is also BlackRock's Asia Pacific Chairman and a member of BlackRock's Global Executive and Global Operating Committee.
- Mr. Michael Timothy Marquardt [Appointed as Director w.e.f. May 1, 2014] - Mr. Marquardt, Managing Director, is the Chief Operating Officer of BlackRock's Asia-Pacific business.
- Mr. Quintin Price (Alternate Director to Mr. Laurence Fink) Mr. Price, Senior Managing Director, is global head of the Alpha Strategies Group and serves as a member of the Global Executive Committee and the Global Operating Committee
- Mr. John Richard Kushel (Alternate Director to Ms. Susan Wagner) Mr. Richard Kushel is Deputy Chief Operating Officer and Senior Managing Director of BlackRock. Mr. Richard Kushel is also a member of the Global Executive Committee of BlackRock. Previously, Mr. Richard Kushel was Head of the Portfolio Management Group of BlackRock from 2010 to 2012 and



- Chairman of BlackRock's International platform from 2009 to 2010. Prior to that, Mr. Kushel headed BlackRock's International Institutional platform and BlackRock's Alternatives and Wealth Management Groups.
- Mr. David Graham [Resigned as Director w.e.f. April 25, 2014] Mr. Graham is currently Managing Director at BlackRock Investment Management (UK) Ltd. He is a member of BlackRock's Global Client Group and is the Head of BlackRock's Family Office, Charities and Endowments business in EMEA. He was previously responsible for BlackRock's joint ventures in India and China.

II. MARKET REVIEW

a. Bond Market: 2013 - 14

FY2014 began on a positive tone as the Reserve Bank of India reduced the Repo Rate by 25 basis points to 7.25% in response to a decline in headline inflation. The benchmark 10Y bond yield declined from 8% level on March 31, 2013 to touch a low of around 7.12% in the last week of May 2013, as market participants began to discount more rate cuts by the Reserve Bank of India.

However, bond market sentiment began to worsen from June 2013 onwards after the FOMC chairman surprised the market by discussing the probability of Fed Tapering by as early as September 2013. This not only led to sudden hardening of bond yields in the US but also in emerging markets. It also resulted in massive outflows from EM bonds, amid sharp weakness in EM currencies.

Indian bond yields hardened and the INR weakened sharply after the Reserve Bank of India took a series of steps in mid July in order to stem the decline in the rupee. However, the market was unmoved by these steps as market participants began to focus on India's worsening current account deficit and the prospects of a further widening of the fiscal deficit. The INR touched a peak of 68.85 against the dollar on Aug 28, 2013 while the benchmark 10Y government bond yield touched a high of 9.50% on August 20, 2013.

Global bond markets got some respite after the FOMC decided to delay their tapering decision amid political uncertainties. This development provided a window of opportunity to both the RBI and the government to address some market concerns and take corrective steps.

The government and the RBI without any delay announced a series of measures to attract FII flows into the country to contain current account deficit. The government announced further curbs on gold imports and initiated a monthly 1% increase in diesel price with the aim of reducing under-recoveries of oil marketing companies. The RBI, under the leadership of Dr. Raghuram Rajan, announced an ambitious deposit program which managed to collect around \$34 billion through the FCNR-B deposit program as well as Tier-1 bank capital borrowing. This amount was higher than market participants' expectations of around \$15 billion.

The last guarter of FY2014 was better for the rupee after the RBI reiterated its focus on containing consumer price inflation and raised the Repo Rate by 75 basis points to 8% and maintained a tight liquidity bias. The rupee closed FY2014 at around 60 per dollar while the benchmark 10Y government bond yield closed at around 8.80% on March 28, 2014.

b. Equity Market: 2013 - 14

The first 6 months of FY2014 were riddled with poor macro-economic data (weak rupee, stubborn inflation and widening current account deficit) and volatile equity markets. The second half of the year was much better with improvements on the economic and policy front, thanks to decisive action by the RBI and progress on the legislative front. On the policy front, some significant decisions announced over the last several months include increase in the subsidized price of diesel, as also the opening up of foreign direct investment limit in various sectors like telecom and defence.

The equity markets closed the year on a positive note with the BSE Sensex gaining 19.7%. This has in part helped by improving sentiments in the run up to the General Elections in May 2014. The rupee had a volatile year and saw a low of around INR 69/USD in August before bouncing back to current levels thanks to various measures announced by the RBI.

III. INVESTMENT OBJECTIVES & PERFORMANCE OF THE SCHEMES

Investment Objectives of the Schemes, one year and since inception performance vis-à-vis its benchmarks, closing Assets under Management ('AuM') as on March 31, 2014 for all open ended schemes of the Fund and DSP BlackRock RGESS Fund - Series 1 are given in **Annexure I** to this Report.

IV. BRIEF COMMENTARY ON ONE YEAR AND SINCE INCEPTION SCHEME PERFORMANCE

EQUITY SCHEMES

a. DSP BLACKROCK EQUITY FUND: The scheme outperformed its benchmark (CNX 500 Index) over the last financial year. The outperformance was largely due to the scheme's stock selection. The sector positions which added to relative performance were underweight in financials and consumer staples and overweight in information technology and industrials. The scheme also outperformed its benchmark since inception

- b. DSP BLACKROCK TECHNOLOGY.COM FUND: The scheme underperformed its benchmark (S&P BSE TEcK Index) over the last financial year. The underperformance may be attributed to the scheme's underweight position in the telecom sector, and underweight in the media sector. However, the scheme has outperformed its benchmark since inception.
- c. DSP BLACKROCK OPPORTUNITIES FUND: The scheme outperformed its benchmark (CNX 500 Index) over the last financial year. The outperformance was largely due to the scheme's stock selection. The sector positions which added to relative performance were underweight in financials and consumer discretionary and overweight in information technology and healthcare. The scheme also outperformed its benchmark since inception.
- d. DSP BLACKROCK TOP 100 EQUITY FUND: The scheme underperformed its benchmark (S&P BSE 100 Index) over the last financial year. The underperformance was largely due to the scheme's stock selections within consumer discretionary and industrials. However, the scheme has outperformed its benchmark since inception.
- e. DSP BLACKROCK INDIA T.I.G.E.R. FUND (The Infrastructure Growth and Economic Reforms Fund): The scheme underperformed its benchmark (S&P BSE 100 Index) over the last financial year. The underperformance was due to the scheme's stock selections within materials and consumer discretionary. Not owning benchmark positions in information technology, healthcare and consumer staples, as per mandate, also detracted from relative performance versus the benchmark. However, the scheme has outperformed its benchmark since inception.
- **DSP BLACKROCK SMALL AND MID CAP FUND:** The scheme outperformed its benchmark (CNX Midcap Index) over the last financial year. The outperformance was largely due to the scheme's stock selection. The sector positions which added to relative performance were underweight in financials and healthcare and overweight in consumer discretionary and information technology. The scheme also outperformed its benchmark since inception.
- g. DSP BLACKROCK TAX SAVER FUND: The scheme outperformed its benchmark (CNX 500 Index) over the last financial year. The outperformance was largely due to the scheme's stock selection. The sector positions which added to relative performance were underweight in financials and consumer discretionary and overweight in healthcare and information technology. The scheme also outperformed its benchmark since inception.
- h. DSP BLACKROCK MICRO CAP FUND: The scheme outperformed its benchmark (S&P BSE Smallcap Index) over the last financial year. The outperformance was largely due to the scheme's stock selection within consumer discretionary, healthcare, information technology and financials. The scheme also outperformed its benchmark since inception.
- DSP BLACKROCK NATURAL RESOURCES AND NEW ENERGY FUND: The scheme underperformed its benchmark (Composite Benchmark comprising 35% S&P BSE Oil & Gas Index, 30% S&P BSE Metals Index, 35% MSCI World Energy Index (net and expressed in INR)) over the last financial year. However, the scheme has outperformed its benchmark since inception.
- **DSP BLACKROCK FOCUS 25 FUND:** The scheme underperformed its benchmark (S&P BSE 200 Index) over the last financial year. The underperformance was largely due to the scheme's stock selection within energy, industrials and telecom. The scheme also underperformed its benchmark since inception.
- DSP BLACKROCK RGESS FUND SERIES 1: The scheme underperformed its benchmark (S&P BSE 100) marginally. The underperformance was due to overweight positions in consumer discretionary and industrials, and underweight positions in materials.

FUND OF FUNDS SCHEMES

- DSP BLACKROCK WORLD GOLD FUND: The scheme outperformed it benchmark (FTSE Gold Mines Index) over the last financial year. This outperformance by Underlying Fund can be attributed to off benchmark positions in royalty companies. Gold royalty companies have been comparatively good performers for some time as the market has shown itself willing to pay for high quality royalty exposure, given concerns over cost inflation and operational risk as well as its more defensive nature. The scheme has also outperformed its benchmark since inception. Given where valuations and margins currently stand, we can say that the beta (between gold equities and gold price) has returned. Moreover, with many new management teams in place, improving capital discipline and operational efficiency and a greater focus on shareholder returns are increasingly evident and should help to rebuild shareholder trust.
- m. DSP BLACKROCK WORLD ENERGY FUND: The scheme underperformed its composite benchmark (Composite Benchmark comprising 70% MSCI World Energy (Net); 30% MSCI World (Net)) over the last financial year. The Underlying Fund's overweight to exploration and production companies hurt relative performance, with positions in Hurricane Energy and Cairn Energy among the top detractors over the period. The team became more positive on the outlook for large-capitalization, integrated oil stocks and as such reduced the Underlying Fund's underweight to the sub-sector. The Underlying Fund's underweight (albeit

reduced underweight) weighed on relative performance as rhetoric from the integrated companies regarding improved capital discipline and increased focus on free-cash-flow helped drive unit price performance of the Underlying Fund. The scheme has also underperformed its benchmark since inception. The sector trades at a significant discount on both price-to-book and price-to-earnings multiples and the fund manager sees a potential for a rerating of certain stocks this year which should contribute to performance.

- n. DSP BLACKROCK WORLD MINING FUND: The scheme outperformed it benchmark (HSBC Global Mining (cap) Index) over the last financial year. The Underlying Fund's outperformance can be primarily attributed to overweight positions in the copper and iron ore sub-sectors, with holdings in Freeport McMoran and iron ore producer Fortescue among the top relative performers. The Underlying Fund's exposure to nickel also aided relative performance as concerns over a potential future supply deficit buoyed the commodity price. However, the scheme has underperformed its benchmark since inception. The global economic backdrop is showing signs of synchronous growth and this has typically been supportive of commodity prices. Mining companies are trading on an undemanding valuation and an attractive dividend yield. With capital expenditure rolling off, management are guiding investors towards rising free cash flows.
- o. DSP BLACKROCK WORLD AGRICULTURE FUND: The scheme outperformed its benchmark (DAX Global Agribusiness Index) over the last financial year. It was a difficult period for most agricultural commodities and as such the Underlying Fund's bias to midstream and downstream sub-sectors helped drive outperformance. The Underlying Fund's overweight to the livestock sub-sector aided relative returns, with a position in US livestock producer Tyson Foods the top-performer. An overweight to the agribusiness sub-sector also buoyed relative returns as the sub-sector enjoyed positive momentum following a recovery in grain volumes and utilization rates. However, the scheme has underperformed its benchmark since inception. Lower crop price levels present opportunities for downstream companies, such as in the livestock and agribusiness sub-sectors. Moreover, in time the market will absorb this volume as demand increases in the face of these lower prices, such that we should return to a scenario of rising commodity prices in order to incentivise supply growth once more.
- p. DSP BLACKROCK US FLEXIBLE EQUITY FUND: The scheme underperformed its benchmark (Russell 1000 Index) over the last financial year. The Underlying Fund's overweight to IT and Financials and underweight to the defensive consumer staples, telecom and utilities were the drivers to the fund performance. The Underlying Funds performance was helped by exposure to a few US companies that benefited from the recovery in the European economy. The scheme has also underperformed its benchmark since inception. The base case assumption is that US underlying corporate fundamentals in US remain constructive. This, coupled with an improving economic outlook in Europe and stable growth trajectory for the US economy, should allow for further, if more measured, equity market appreciation.
- q. DSP BLACKROCK DYNAMIC ASSET ALLOCATION FUND: The scheme was launched in the financial year ending March 31, 2014 (NFO period was from January 17, 2014 to January 31, 2014). The scheme uses the yield gap model to allocate assets between equity and debt. Based on this model, the asset allocation of the scheme (as of April 30, 2014) is as follows: Equity 10%, Debt: 90%. The equity allocation of the scheme has been invested in DSP BlackRock Equity Fund and DSP BlackRock Top 100 Equity Fund and the debt allocation of the scheme has been invested in DSP BlackRock Short Term Fund, DSP BlackRock Strategic Bond Fund and DSP BlackRock Money Manager Fund.

HYBRID SCHEMES

- r. DSP BLACKROCK BALANCED FUND: The scheme has under-performed its benchmark (CRISIL Balanced Fund Index) during the financial year. The underperformance was largely on account of overweight positions in telecom and underweight positions in materials. The units under the scheme were allotted on May 27, 1999 and the benchmark of the scheme was introduced on April 1, 2002. As such, the performance of the scheme vis-a-vis benchmark since inception is not available. However, the scheme has outperformed its benchmark from the date of introduction of benchmark.
- s. DSP BLACKROCK MIP FUND (Monthly income is not assured and is subject to availability of distributable surplus): The scheme has outperformed its benchmark (CRISIL MIP Blended Index) during the financial year. The outperformance was largely on account of stock selection in information technology and healthcare. The scheme also outperformed its benchmark since inception.

INCOME SCHEMES

t. DSP BLACKROCK LIQUIDITY FUND: The scheme outperformed its benchmark (CRISIL Liquid Fund Index) in the first-half during the rising interest rate environment but under-performed it in the second-half when money market rates fell sharply after the RBI took steps to ease systemic liquidity. The scheme's relatively lower average maturity helped mitigate downside risk in a volatile year. The scheme underperformed its benchmark over the last financial year. However, the scheme outperformed its benchmark since inception.

- u. DSP BLACKROCK MONEY MANAGER FUND: The scheme outperformed its benchmark (CRISIL Liquid Fund Index) in the last financial year. Its outperformance can be attributed to its appropriate positioning on the money market yield curve. The scheme's conservative rating profile and relatively lower average maturity also contributed to its better performance. The scheme also outperformed its benchmark since inception.
- v. DSP BLACKROCK STRATEGIC BOND FUND: The scheme outperformed its benchmark (CRISIL Composite Bond Fund Index) in the last financial year. The scheme's outperformance can be attributed to its active duration management and optimal asset allocation amid a volatile interest rate environment during the first-half of the year. The scheme also outperformed its benchmark since inception.
- w. DSP BLACKROCK INCOME OPPORTUNITIES FUND: The scheme underperformed its benchmark (CRISIL Liquid Fund Index) in the last financial year. Its underperformance can be attributed to its relatively higher average maturity in the second-half of the year. However, the scheme has outperformed its benchmark since inception.
- x. DSP BLACKROCK SHORT TERM FUND: The scheme underperformed its benchmark (CRISIL Liquid Fund Index) in the last financial year. Its underperformance can be attributed to its relatively higher average maturity in the second-half of the year. However, the scheme has outperformed its benchmark since inception.
- y. DSP BLACKROCK BOND FUND: The scheme underperformed its benchmark (CRISIL Composite Bond Fund Index) in the last financial year. The scheme's underperformance can be attributed to its relatively higher average maturity amid a volatile interest rate environment during the first-half of the year. The scheme also underperformed its benchmark since inception.
- z. DSP BLACKROCK GOVERNMENT SECURITIES FUND: The scheme underperformed its benchmark (Long ICICI Securities Sovereign Bond Index) in the last financial year. The scheme's underperformance can be attributed to its relatively conservative duration profile in the second-half of the financial year. The scheme also underperformed its benchmark since inception.
- aa. DSP BLACKROCK TREASURY BILL FUND: The scheme outperformed its benchmark (Short ICICI Securities Sovereign Bond Index) in the last financial year. The scheme's outperformance can be attributed to its active duration management in the first-half of the financial year. However the scheme has underperformed its benchmark since inception.
- ab. DSP BLACKROCK BANKING & PSU DEBT FUND: The scheme was launched in September 2013 when money market rates were quite high. The scheme has benefitted by taking advantage of higher money market yields. The scheme has performed reasonably well since its short time span. The direct plan of the scheme has outperformed its benchmark since inception.

FIXED MATURITY PLANS/ FIXED TERM PLANS/ DUAL ADVANTAGE FUNDS (CLOSED-ENDED SCHEMES):

ac. DSPBRMF launched 33 Fixed Maturity Plans (FMPs), 6 Fixed Term Plans (FTPs) and 6 Dual Advantage Funds (DAFs), during the Financial Year 2013-2014. Details of these Schemes are given as Annexure II. FMPs, FTPs, and DAFs performed well and in accordance with their expectations at the time of their launches. However, their performance comparison with their respective benchmarks may vary depending on their tenor, portfolio construction, rating profile as well as sector allocation.

V. FUTURE OUTLOOK

a. Bond Market

We are turning cautiously optimistic regarding our future outlook on interest rates. We believe that the interest rate cycle is closer to its peak. After remaining higher since 2011, we expect the benchmark 10Y government bond yield to gradually decline over the next 12 to 18 months. We expect the RBI to maintain its focus on bringing down inflation. We also expect the government to maintain a contractionary fiscal policy stance in the current fiscal year and focus on addressing supply-side constraints which will help mitigate inflationary pressures over the next two years. A stable inflationary environment as well as contractionary fiscal policies by the new government may pave the way for a sustained decline in interest rates in the long-term.

b. Equity Market

The election verdict has been a truly historic one and we expect economic growth momentum to accelerate in the coming months, we expect to see progress on the economic reforms front, as the new government focuses on critical areas like infrastructure development, enabling industrial growth and kick starting capital investments.

We are optimistic that equity markets will continue to react positively after this landmark event. We see a period of strong earnings growth for Indian companies which should benefit from operating leverage with the revival of economic growth. Valuations are at fair levels for the broad market, and there are attractive investment opportunities in cyclical sectors like energy, financials and industrials, and from a bottom-up perspective in mid and small cap companies with solid fundamentals.



We believe that Indian equity markets are at the cusp of a strong uptrend that should likely deliver attractive returns over the next 3-5 years.

VI. BUSINESS OPERATIONS

Average Assets under Management of the Fund for the guarter ended March 31, 2014 stood at Rs 31,966.12 crore. The Fund managed 27 open ended schemes and 58 closed ended schemes as on March 31, 2014.

The Fund launched DSP BlackRock Dynamic Asset Allocation Fund, an open ended Fund of Funds Scheme, in January 2014 which seeks to dynamically manage the asset allocation between the specified equity schemes and debt schemes of the Fund based on the relative valuation of equity and debt markets. The Scheme collected Rs. 488 crore in the New Fund Offer period and the assets under management of the Scheme as on June 15, 2014 had crossed Rs. 1,000 crore.

VII. INVESTOR SERVICES

The Fund services an investor base of more than 29 lakhs accounts through AMC Offices as well as offices of its Registrar and Transfer Agent, Computer Age Management Services Pvt. Ltd. (CAMS) in about 200 locations across India. Additionally, the AMC has three dedicated Call Centres at Mumbai, New Delhi and Ahmedabad to service investors and distributors.

The Fund continues to provide value added services to investors and distributors with a view to provide easier and better means of transacting, seeking information, etc.

For the convenience of its investors and distributors, the AMC initiated following key facilities during the year:

- a. Introduction of One Time Mandate (OTM) facility, which was the first of its kind in the industry. Through this facility the investor can register a debit mandate for a specified amount through a simple registration process. Thereafter the investor can subscribe into any scheme by sending a sms or through the mutual fund's website or Call Centre or even submit a physical purchase request without a cheque.
- Transacting with the Fund was made simpler for investors who have registered a One Time Mandate by offering facility to start new SIPs, submit redemption and switch request by sending an sms or through its website or Call Centre.
- c. Facility to register SIPs with multiple schemes, amount and dates through a simple SIP Registration Form for investors who have registered a one time
- The Fund now sends sms as well as emails on receipt of transactions i.e. 'Transaction Receipt Alerts' to acknowledge the receipt of transactions and also to alert the investor in case of any fraudulent transactions. This is in addition to the sms and emails which are sent after processing the transactions
- e. The website of the Fund was enhanced for investors to generate their PIN without submitting a physical request and access their portfolio online.
- For the benefit of distributors, the Fund started daily automated emails to inform them about the list of all SIP/STP/SWP/OTM registrations / cancellations and help them to service their investors better.
- Monthly email reminders are sent to investors and distributors informing them about the FMP / FTP / DAF maturities in the following month which will help them plan their investments upon maturity.
- To assist investors awaiting their turn in front office counters, the AMC has put up an Insta Phone facility at most of the AMC Branches, for investors to instantly connect to the Call Centre for query resolutions.

VIII. INVESTOR COMPLAINTS

The Trustees were pleased to note that the grievances, complaints and queries of investors and distributors were resolved promptly by the Client Response Team of the AMC. There were 760 complaints received during the financial year 2013-14 which were all redressed within 30 days. The statement giving details of redressal of complaints received during the financial year is given in Annexure III attached to this Report.

We strongly advise investors to regularly check their account statements of the Fund and verify whether any redemptions or dividends have either not been received by them or not encashed. They can approach any of the AMC offices or contact the Call Centre for claiming the same.

We also advise investors to register their email address and mobile numbers to get alerts on their financial and non financial transactions.

We take this opportunity to encourage investors to provide their valuable feedback by email at service@dspblackrock.com or call us on 1800 200 4499.

IX. SIGNIFICANT ACCOUNTING POLICIES

Accounting policies for preparation of financial statements of all the schemes are in accordance with the Securities Exchange Board of India (Mutual Funds) Regulations, 1996.

DISTRIBUTION OF INCOME

DSPBRMF has declared dividends in various Schemes during the financial year 2013-2014. Details of dividend declared are available on the website.

UNCLAIMED DIVIDENDS AND REDEMPTION AMOUNTS

The Fund sends regular reminders to alert investors and distributors on any unclaimed dividend and redemptions. The Fund also follows up with the investors and distributors for redemption payment instrument not encashed by the investor within 60 days of sending the instrument.

As on March 31, 2014 the Fund had 10,350 unclaimed Dividend warrants amounting to Rs.34,496,243/- and 1,719 unclaimed Redemption warrants amounting to Rs.43,356,351/-. Scheme wise details of the same are given in Annexure IV.

Investors are requested to reconcile their bank account statements with the account statement sent by DSPBRMF and contact the AMC in case of any nonreceipt of dividend / redemption proceeds.

LARGE HOLDING IN THE SCHEMES (I.E. IN EXCESS OF 25% OF THE NET ASSETS) AS ON MARCH 31, 2014

| Scheme | Percentage of Holding | No. of Investors |
|---------------------------------------------|-----------------------|------------------|
| DSP BlackRock Government Securities Fund | 26.92% | 1(One) |

XIII. PROXY VOTING POLICY

- a. In terms of the SEBI circular dated March 15, 2010 and email dated June 23, 2011, the Fund has adopted the Proxy Voting Policy and Procedures ('the Policy') for exercising voting rights in respect of securities held by the Schemes. The Policy is attached as **Annexure V**.
- b. During the FY 2013-2014, the proxy voting was exercised by the AMC for and on behalf of the Fund in 1,457 general meeting resolutions (including postal ballots) of 186 companies.

The details of voting (resolutions) at general meetings (including postal ballots) are as follows:

- Voted FOR 1451
- Voted AGAINST (ii) (iii) Abstained from Voting -2
- c. Please refer to Annexure VI for complete voting details for the period 2013-14.

XIV. STATUTORY DETAILS

DSP BlackRock Mutual Fund was set up as a Trust and the settlers/sponsors are DSP ADIKO Holdings Pvt. Ltd. & DSP HMK Holdings Pvt. Ltd. (collectively) and BlackRock Inc. The Trustee and Investment Manager to the Fund are DSP BlackRock Trustee Company Pvt. Ltd. and DSP BlackRock Investment Managers Pvt. Ltd. respectively. The Sponsors are not responsible or liable for any loss resulting from the operation of the Schemes of the Fund beyond their initial contribution (to the extent contributed) of Rs. 1 lakh for setting up the Fund, and such other accretions/additions to the same.

The price and redemption value of the units, and income from them, can go up as well as down with fluctuations in the market value of its underlying investments in securities.

Full Annual Report shall be disclosed on the website (www.dspblackrock.com) and shall be available for inspection at the Head Office of the Mutual Fund. On written request, present and prospective unit holder/investor can obtain a copy of the trust deed and the full annual report of the AMC and the text of the relevant scheme.

XV. ACKNOWLEDGEMENTS

The Trustees wish to thank the Government of India, the Securities and Exchange Board of India (SEBI), the Reserve Bank of India (RBI) and the Association of Mutual Funds in India (AMFI) for their support and guidance.

The Trustees would also like to thank the Auditors, Custodian, Fund Accountant, Registrar & Transfer Agent, Bankers, Distributors, Brokers, Stock Exchanges, Depositories, KYC Registration Agencies and all other service providers for their valuable support.

The Trustees also wish to thank all the Unitholders for their continued faith in the Fund and their strong support.

For and on behalf of DSP BlackRock Trustee Company Pvt. Ltd.

Sd/-

Shitin D. Desai Chairman DIN No.: 00009905

Place: Mumbai Date: June 19, 2014



Annexure I INVESTMENT OBJECTIVES, ONE YEAR AND SINCE INCEPTION PERFORMANCE VIS-À-VIS BENCHMARKS, CLOSING ASSETS UNDER MANAGEMENT AS ON MARCH 31, 2014 OF ALL OPEN ENDED SCHEMES OF DSP BLACKROCK MUTUAL FUND AND DSP BLACKROCK RGESS FUND - SERIES 1

| Sr. | Name & Nature of the | Investment Objectives | Benchmark | Inception Date/ | 1 Year Pe | rformance | | nception rmance | Net Assets as on March |
|-----|--------------------------------------------------------------------------------|-----------------------------------------------------------------------------------------------------------------------------------------------------------------------------------------------------------------------------------------------------------------------------------------------------------------------------------------------------------------------------------------------------------------------------------------------------------------------------------------------------------------------------------------------------------------------------------------------------------------------------------------------------------------------------------------------------------------------------------------------------------------------------------------------------------------------------------------------------------------------------------------------------------------------------------------------------------------------------------------------------------------------------------------------------------------------------------------------------------------|-------------------------------------------------------------------------------------------------------------------------------|--------------------|-----------|-----------|----------|--------------------|---------------------------|
| No. | Scheme | investment Objectives | Dencimark | Allotment | Scheme^* | Benchmark | Scheme^* | Benchmark | 31, 2014 (Rs. in Cr.) |
| 1 | an open ended growth scheme. | To generate long term capital appreciation, from a portfolio that is substantially constituted of equity securities and equity related securities of issuers domiciled in India. | CNX 500 Index | | 17.75% | 17.56% | 20.66% | 12.68% | 1,788.45 |
| 2 | | To generate long term capital appreciation and the secondary objective is income generation and the distribution of dividend from a portfolio constituted of equity and equity related securities concentrating on the investment focus of the scheme. | S&P BSE TECk Index | 16-May-00 | 23.73% | 25.50% | 10.54% | 6.04% | 44.36 |
| 3 | | To generate long term capital appreciation and whose secondary objective is income generation and the distribution of dividend from a portfolio constituted of equity and equity related securities concentrating on the investment focus of the scheme. | CNX 500 Index | 16-May-00 | 20.26% | 17.56% | 18.13% | 13.16% | 489.72 |
| 4 | | To generate capital appreciation, from a portfolio that is substantially constituted of equity securities and equity related securities of the 100 largest corporates, by market capitalisation, listed in India. | S&P BSE 100 Index | 10-Mar-03 | 15.53% | 17.95% | 24.99% | 19.94% | 2,792.21 |
| 5 | T.I.G.E.R. Fund (The Infrastructure Growth and Economi Reforms Fund), an | To generate capital appreciation, from a portfolio that is substantially constituted of equity securities and equity related securities of corporates, which could benefit from structural changes brought about by continuing liberalization in economic policies by the Government and/or from continuing investments in infrastructure, both by the public and private sector. | S&P BSE 100 Index | 11-Jun-04 | 13.61% | 17.95% | 16.67% | 16.55% | 1,049.99 |
| 6 | Cap Fund, an open ended equity growth scheme. | To generate long term capital appreciation from a portfolio substantially constituted of equity and equity related securities, which are not part of the top 100 stocks by market capitalization. From time to time, the Investment Manager will also seek participation in other equity and equity related securities to achieve optimal portfolio construction. | CNX Midcap Index | 14-Nov-06 | 26.10% | 16.22% | 11.15% | 7.58% | 1,008.75 |
| 7 | | To generate medium to long-term capital appreciation from a diversified portfolio that is substantially constituted of equity and equity related securities of corporates, and to enable investors avail of a deduction from total income, as permitted under the Income Tax Act, 1961 from time to time. | CNX 500 Index | 18-Jan-07 | 22.46% | 17.56% | 11.16% | 6.08% | 757.94 |
| 8 | Fund, an open ended diversified equity growth scheme. | To generate long term capital appreciation from a portfolio that is substantially constituted of equity and equity related securities, which are not part of the top 300 companies by market capitalisation. From time to time, the Investment Manager will also seek participation in other equity and equity related securities to achieve optimal portfolio construction. | S&P BSE Small Cap Index | 14-Jun-07 | 34.81% | 21.64% | 10.76% | -0.51% | 380.81 |
| 9 | Resources and New Energy Fund, an open ended equity growth scheme. | To generate capital appreciation and provide long term growth opportunities by investing in equity and equity related securities of companies domiciled in India whose predominant economic activity is in the (a) discovery, development, production, or distribution of natural resources, viz., energy, mining etc; (b) alternative energy and energy technology sectors, with emphasis given to renewable energy, automotive and on-site power generation, energy storage and enabling energy technologies. The Scheme will also invest a certain portion of its corpus in the equity and equity related securities of companies domiciled overseas, which are principally engaged in the discovery, development, production or distribution of natural resources and alternative energy and/or the units/ shares of BlackRock Global Funds - New Energy Fund (BGF - NEF), BlackRock Global Funds - World Energy Fund (BGF - WEF) and similar other overseas mutual fund schemes. The secondary objective of the scheme is to generate consistent returns by investing in debt and money market securities. | 35% S&P BSE Oil & Gas Index, 30% S&P BSE Metal Index, 35% MSCI World Energy (net as expressed in INR) | 25-Apr-08 | 18.54% | 19.74% | 5.38% | 0.34% | 60.22 |



| Sr. | Name & Nature of the | Investment Objectives | Benchmark | Inception Date/ | 1 Year Pei | rformance | | nception rmance | Net Assets as on March |
|-----|----------------------------------------------------------------------------------------------|--------------------------------------------------------------------------------------------------------------------------------------------------------------------------------------------------------------------------------------------------------------------------------------------------------------------------------------------------------------------------------------------------------------------------------------------------------------------------------------------------------------------------------------------------------------------------------------------------------------------------------------------------------------------------------------------------------------------------------------------------------------------------------------------------------------------------------------------------------------------------|--------------------------------------------------------------|--------------------|------------|-----------|----------|--------------------|---------------------------|
| No. | Scheme | investment objectives | Denemiark | Allotment | Scheme^* | Benchmark | Scheme^* | Benchmark | 31, 2014 (Rs. in Cr.) |
| | Fund, an open ended equity growth scheme. | To generate long term capital growth from a portfolio of equity and equity-related securities including equity derivatives. The portfolio will largely consist of companies, which are amongst the top 200 companies by market capitalisation. The portfolio will limit exposure to companies beyond the top 200 companies by market capitalization to 20% of the net asset value. The Scheme will normally hold equity and equity related securities including equity derivatives, of upto 25 companies. Further, the Scheme will also have at least 95% of the invested amount (excluding investments in debt securities, money market securities and cash and cash equivalents) across the top 25 holdings in the portfolio. The Scheme way also invest in debt and money market securities, for defensive considerations and/or for managing liquidity requirements. | | 10-Jun-10 | 12.84% | 17.04% | 3.47% | 5.90% | 233.06 |
| 11 | Series 1, a close ended equity scheme which shall invest in eligible securities as per | To generate capital appreciation, from a portfolio that is substantially constituted of equity securities which are specified as eligible securities for Rajiv Gandhi Equity Savings Scheme (RGESS). The Scheme may also invest a certain portion of its corpus in cash & cash equivalent and money market instruments from time to time. | Index | 20-Mar-13 | 17.31% | 17.70% | 13.00% | 17.00% | 47.56 |
| 12 | | To generate capital appreciation by investing predominantly in units of BlackRock Global Funds - World Gold Fund (BGF-WGF). The scheme may, at the discretion of the Investment Manager, also invest in the units of other similar overseas mutual fund schemes, which may constitute a significant part of its corpus. The Scheme may also invest a certain portion of its corpus in money market securities and/or money market/liquid schemes of DSP BlackRock Mutual Fund, in order to meet liquidity requirements from time to time. | FTSE Gold Mines (cap) (in INR terms) | 14-Sep-07 | -21.94% | -29.93% | 2.00% | -2.29% | 321.31 |
| 13 | | To generate capital appreciation by investing predominantly in the units of BlackRock Global Funds – World Energy Fund (BGF-WEF) and BlackRock Global Funds-New Energy Fund (BGF-NEF). The Scheme may, at the discretion of the Investment Manager, also invest in the units of other similar overseas mutual fund schemes, which may constitute a significant part of its corpus. The Scheme may also invest a certain portion of its corpus in money market securities and/or money market/liquid schemes of DSP BlackRock Mutual Fund, in order to meet liquidity requirements from time to time. | 70% MSCI World Energy (Net) 30% MSCI World (Net) | 14-Aug-09 | 18.78% | 26.69% | 7.80% | 16.09% | 112.68 |
| | Fund, an open ended Fund of Funds scheme. | To seek to generate capital appreciation by investing predominantly in the units of BlackRock Global Funds - World Mining Fund (BGF - WMF). The scheme may, at the discretion of the Investment Manager, also invest in the units of other similar overseas mutual fund schemes, which may constitute a significant part of its corpus. The scheme may also invest a certain portion of its corpus in money market securities and/or money market/liquid schemes of DSP BlackRock Mutual Fund (Fund), in order to meet liquidity requirements from time to time. | Mining (cap) (in INR terms) | 29-Dec-09 | -2.12% | -4.60% | -3.22% | -2.92% | 24.65 |
| 15 | Agriculture Fund, an open | To generate capital appreciation by investing predominantly in the units of BlackRock Global Funds - World Agriculture Fund (BGF - WAF). The Scheme may, at the discretion of the Investment Manager, also invest in the units of other similar overseas mutual fund schemes, which may constitute a significant part of its corpus. The Scheme may also invest a certain portion of its corpus in money market securities and/or money market/liquid schemes of DSP BlackRock Mutual Fund, in order to meet liquidity requirements from time to time. | Agribusiness Index | 19-Oct-11 | 15.38% | 12.41% | 15.63% | 17.67% | 37.48 |



| Sr. | Name & Nature of the | Investment Objectives | Benchmark | Inception Date/ | 1 Year Pe | rformance | | nception rmance | Net Assets as on March |
|-----|------------------------------------------------------------------|-----------------------------------------------------------------------------------------------------------------------------------------------------------------------------------------------------------------------------------------------------------------------------------------------------------------------------------------------------------------------------------------------------------------------------------------------------------------------------------------------------------------------------------------------------------------------------------------------------------------------------------------------------------------------------------------------------------------------------------------------------------------------------------------------------------|-----------------------------------------------------|--------------------|-----------|-----------|----------|--------------------|---------------------------|
| No. | Scheme | investment objectives | Benefillark | Allotment | Scheme^* | Benchmark | Scheme^* | Benchmark | 31, 2014 (Rs. in Cr.) |
| 16 | Equity Fund, an open ended Fund of Funds scheme. | In primary investment objective of the Scheme quity Fund, an open ended is to seek capital appreciation by investing predominantly in units of BlackRock Global Funds US Flexible Equity Fund (BGF - USFEF). The Scheme may, at the discretion of the Investment Manager, also invest in the units of other similar overseas mutual fund schemes, which may constitute a significant part of its corpus. The Scheme may also invest a certain portion of its corpus in money market securities and/or money market/ liquid schemes of DSP BlackRock Mutual Fund, in order to meet liquidity requirements from time to time. It shall be noted 'similar overseas mutual fund schemes' shall have investment objective, investment strategy and risk profile/consideration similar to those of BGF - USFEF. | | 03-Aug-12 | 31.63% | 33.40% | 27.02% | 28.76% | 121.67 |
| | | signifies that the Investment Manager of the Underlying Fund can invest either in growth or value investment characteristic securities placing an lemphasis as the market outlook warrants. | | | | | | | |
| | Asset Allocation Fund, an Open Ended Fund of Funds scheme. | To generate capital appreciation by managing the asset allocation between specified equity mutual funds schemes and debt mutual funds schemes of DSP BlackRock Mutual Fund. The Scheme will dynamically manage the asset allocation between the specified equity mutual funds schemes and debt mutual funds schemes of DSP BlackRock Mutual Fund based on the relative valuation of equity and debt markets. The Scheme may also invest a certain portion of its corpus in money market securities and/ or money market/liquid schemes of DSP BlackRock Mutual Fund, in order to meet liquidity requirements from time to time. | Crisil Balanced Fund Index | | NA | NA | 2.22% | 7.50% | 679.22 |
| 18 | Fund is an open ended balanced scheme. | To seek to generate long term capital appreciation and current income from a portfolio constituted of equity and equity related securities as well as fixed income securities (debt and money market securities). | Crisil Balanced Fund Index | 27-May-99 | 11.91% | 13.29% | 14.50% | NA | 468.12 |
| 19 | | To generate income, consistent with prudent risk, from a portfolio which is substantially constituted of quality debt securities. The Scheme will also seek to generate capital appreciation by investing a smaller portion of its corpus in equity and equity related securities of issuers domiciled in India. | Crisil MIP Blended Index | 11-Jun-04 | 8.45% | 6.44% | 9.59% | 7.53% | 392.23 |
| 20 | | To generate a reasonable return commensurate with low risk and a high degree of liquidity, from a portfolio constituted of money market securities and high quality debt securities. | Crisil Liquid Fund Index | 23-Nov-05 | 9.29% | 9.46% | 7.53% | 7.24% | 2,385.87 |
| 21 | Manager Fund, an open | To generate returns commensurate with risk from portfolio constituted of money market securities and/or debt securities. | Crisil Liquid Fund Index | 31-Jul-06 | 9.39% | 9.46% | 7.48% | 7.37% | 1,847.53 |
| 22 | | To generate optimal returns with high liquidity through active management of the portfolio by investing in high quality debt and money market securities. | Crisil Composite Bond Fund Index | 12-Nov-08 | 6.21% | 4.32% | 7.15%\$ | 7.12%\$ | 2,034.51 |
| | Opportunities Fund, an open ended income scheme. | To generate returns commensurate with risk from a portfolio constituted of money market securities and/ or debt securities. | Crisil Liquid Fund Index | 13-May-03 | 8.54% | 9.46% | 6.64% | 6.54% | 1,098.50 |
| | Fund, an open ended income scheme. | To generate returns commensurate with risk from a portfolio constituted of money market securities and/or debt securities. | Crisil Liquid Fund Index | 09-Sep-02 | 8.19% | 9.46% | 6.88% | 6.47% | 888.06 |
| | DSP BlackRock Bond Fund, an open ended income scheme. | To generate an attractive return, consistent with prudent risk, from a portfolio which is substantially constituted of high quality debt securities, predominantly of issuers domiciled in India. As a secondary objective, the scheme will seek capital appreciation. | Crisil Composite Bond Fund Index | 29-Apr-97 | 2.97% | 4.32% | 8.30% | NA | 281.28 |
| 26 | | To generate income through investment in Central Government Securities of various maturities. | Long ICICI Securities Sovereign Bond Index | 30-Sep-99 | 0.65% | 1.60% | 9.76% | 10.92% | 230.61 |



| Sr. | Sr. Name & Nature of the | Investment Objectives | Benchmark | Inception Date/ | 1 Year Pei | rformance | Since II perfo | Net Assets as on March | |
|-----|-----------------------------|----------------------------------------------------|----------------|--------------------|------------|-----------|-------------------|------------------------|--------------------------|
| No. | Scheme | investment Objectives | Dentimark | | Scheme^* | Benchmark | Scheme^* | Benchmark | 31, 2014 (Rs. in Cr.) |
| 27 | DSP BlackRock Treasury Bill | To generate income through investment in Treasury | Short ICICI | 30-Sep-99 | 10.11% | 6.61% | 6.81% | 8.04% | 335.08 |
| | Fund, an open ended income | Bills and other Central Government Securities | Securities | | | | | | |
| | scheme. | having maturities of less than or equal to 1 year. | Sovereign Bond | | | | | | |
| | | | Index | | | | | | |
| 28 | DSP BlackRock Banking & | To generate income and capital appreciation by | CRISIL Short- | 14-Sep-13 | NA | NA | 5.69% | 5.81% | 247.44 |
| | PSU Debt Fund, an open | primarily investing in a portfolio of high quality | Term Bond | | | | | | |
| | ended income scheme. | debt and money market securities that are issued | Fund Index | | | | | | |
| | | by banks and public sector entities/undertakings. | | | | | | | |

[^]Past performance may or may not be sustained in the future.

Above returns are compounded annualized (CAGR). 1 Year return are from March 28, 2013 to March 31, 2014.

Returns are calculated on Rs. 10/- / Rs. 1000/- (as applicable) (allotment price per Unit) invested at inception viz. date of allotment.

N.A.: Not Available.

DETAILS OF CLOSED ENDED SCHEMES LAUNCHED DURING FY 2013-14

Fixed Maturity Plans (FMPs) launched during the Financial Year 2013-2014.

The primary investment objective of the FMPs is to seek to generate returns and capital appreciation by investing in a portfolio of debt and money market securities. The FMPs invests only in such securities which mature on or before the date of maturity of the FMP.

| date of maturity of the rivir. | | |
|--------------------------------------|----------------|---------------|
| Scheme Name | Date of Launch | Maturity Date |
| DSP BlackRock FMP - Series 95 -12M | 04-Apr-13 | 15-Apr-14 |
| DSP BlackRock FMP - Series 103 -12M | 04-Jul-13 | 10-Jul-14 |
| DSP BlackRock FMP - Series 104 -12M | 19-Jul-13 | 28-Jul-14 |
| DSP BlackRock FMP - Series 105 -12M | 26-Jul-13 | 05-Aug-14 |
| DSP BlackRock FMP - Series 106 -3M | 29-Jul-13 | 05-Nov-13 |
| DSP BlackRock FMP - Series 107 -12M | 02-Aug-13 | 11-Aug-14 |
| DSP BlackRock FMP - Series 108 -12M | 07-Aug-13 | 19-Aug-14 |
| DSP BlackRock FMP - Series 109 -12M | 08-Aug-13 | 19-Aug-14 |
| DSP BlackRock FMP - Series 110 -12M | 16-Aug-13 | 27-Aug-14 |
| DSP BlackRock FMP - Series 111 -12M | 22-Aug-13 | 01-Sep-14 |
| DSP BlackRock FMP - Series 112 -3M | 26-Aug-13 | 28-Nov-13 |
| DSP BlackRock FMP - Series 113 -12M | 27-Aug-13 | 04-Sep-14 |
| DSP BlackRock FMP - Series 114 -3M | 29-Aug-13 | 03-Dec-13 |
| DSP BlackRock FMP - Series 115 -12M | 06-Sep-13 | 15-Sep-14 |
| DSP BlackRock FMP - Series 116 -3M | 06-Sep-13 | 11-Dec-13 |
| DSP BlackRock FMP - Series 117 -12M | 10-Sep-13 | 22-Sep-14 |
| DSP BlackRock FMP - Series 118 -12M | 12-Sep-13 | 25-Sep-14 |
| DSP BlackRock FMP - Series 119 -12M | 12-Sep-13 | 29-Sep-14 |
| DSP BlackRock FMP - Series 126 -12M | 05-Nov-13 | 26-Nov-14 |
| DSP BlackRock FMP - Series 129 - 12M | 05-Dec-13 | 18-Dec-14 |
| DSP BlackRock FMP - Series 130 - 12M | 12-Dec-13 | 29-Dec-14 |
| DSP BlackRock FMP - Series 144 - 12M | 24-Jan-14 | 09-Feb-15 |
| DSP BlackRock FMP - Series 145 - 12M | 06-Feb-14 | 16-Feb-15 |
| DSP BlackRock FMP - Series 146 - 12M | 12-Feb-14 | 26-Feb-15 |
| DSP BlackRock FMP - Series 147 - 3M | 14-Feb-14 | 19-May-14 |
| DSP BlackRock FMP - Series 148 - 12M | 21-Feb-14 | 03-Mar-15 |
| DSP BlackRock FMP - Series 149 - 12M | 26-Feb-14 | 09-Mar-15 |

Annexure II

| Scheme Name | Date of Launch | Maturity Date |
|----------------------------------------|----------------|---------------|
| DSP BlackRock FMP - Series 150 - 13M | 03-Mar-14 | 06-Apr-15 |
| DSP BlackRock FMP - Series 151 - 12M | 05-Mar-14 | 18-Mar-15 |
| DSP BlackRock FMP - Series 152 - 12.5M | 07-Mar-14 | 06-Apr-15 |
| DSP BlackRock FMP - Series 153 - 12M | 11-Mar-14 | 23-Mar-15 |
| DSP BlackRock FMP - Series 154 - 12.5M | 14-Mar-14 | 06-Apr-15 |
| DSP BlackRock FMP - Series 155 - 12M | 17-Mar-14 | 30-Mar-15 |

b. Fixed Term Plans (FTPs) launched during the Financial Year 2013-2014.

The primary investment objective of the FTPs is to seek to generate returns and capital appreciation by investing in a portfolio of debt and money market securities. The FTPs invests only in such securities which mature on or before the date of maturity of the FTP.

| Scheme Name | Date of Launch | Maturity Date |
|-------------------------------------|----------------|---------------|
| DSP BlackRock FTP - Series 31 - 36M | 07-Aug-13 | 23-Aug-16 |
| DSP BlackRock FTP - Series 32 - 24M | 06-Sep-13 | 21-Sep-15 |
| DSP BlackRock FTP - Series 33 - 24M | 21-Nov-13 | 01-Dec-15 |
| DSP BlackRock FTP - Series 36 - 15M | 08-Jan-14 | 20-Apr-15 |
| DSP BlackRock FTP - Series 37 - 14M | 07-Feb-14 | 20-Apr-15 |
| DSP BlackRock FTP - Series 38 - 25M | 21-Feb-14 | 14-Apr-16 |

Dual Advantage Funds (DAFs) launched during the Financial Year 2013-2014.

The primary investment objective of the DAFs is to generate returns and seek capital appreciation by investing in a portfolio of debt and money market securities. DAFs also seek to invest a portion of the portfolio in equity & equity related securities to achieve capital appreciation. As far as investments in debt and money market securities are concerned, the DAFs invests only in securities which mature on or before the date of maturity of the DAF.

| Scheme Name | Date of Launch | Maturity Date |
|-------------------------------------|----------------|---------------|
| DSP BlackRock DAF - Series 14 - 33M | 08-Apr-13 | 05-Jan-16 |
| DSP BlackRock DAF - Series 15 - 36M | 13-May-13 | 04-Jul-16 |
| DSP BlackRock DAF - Series 16 - 36M | 17-Jun-13 | 04-Jul-16 |
| DSP BlackRock DAF - Series 17 - 35M | 07-Aug-13 | 04-Jul-16 |
| DSP BlackRock DAF - Series 18 – 34M | 16-Sep-13 | 04-Jul-16 |
| DSP BlackRock DAF - Series 19 – 36M | 17-Oct-13 | 08-Nov-16 |

REDRESSAL OF INVESTOR COMPLAINTS DURING FY 2013-2014

Total Number of Folios: 28,92,620 (as on March 31, 2014)

ANNEXURE III

| | | (a) No. of | Action on (a) and (b) | | | | | | | | | |
|-------------------|-----------------------------------------|-------------------|-----------------------|-------------------|---------------|----------------|--------------------|--------------------|-------------------------------|---------------|---------------|----------------|
| | lype of Complaint# | complaints | (b) No. of | | Reso | lved | | | Pending as on 31st March 2014 | | | |
| Complaint Code | | pending at the | during the | Within 30 days | 30-60 days | 60-180 days | Beyond 180 days | Non Actionable* | 0-3 months | 3-6 months | 6-9 months | 9-12 months |
| IA | Non receipt of Dividend on Units | 0 | 2 | 2 | 0 | 0 | 0 | 0 | 0 | 0 | 0 | 0 |
| I B | Interest on delayed payment of Dividend | 0 | 0 | 0 | 0 | 0 | 0 | 0 | 0 | 0 | 0 | 0 |
| 1 1 (| Non receipt of Redemption Proceeds | 0 | 10 | 10 | 0 | 0 | 0 | 0 | 0 | 0 | 0 | 0 |

^{*} Returns are for Regular Plan - Growth Option for all schemes except for DSP BlackRock Equity Fund where returns are for Regular Plan - Reinvestment Dividend Option, DSP BlackRock Liquidity Fund and DSP BlackRock Strategic Bond Fund where returns are for Institutional Plan - Growth Option.

^{\$} The Institutional Plan under DSP BlackRock Strategic Bond Fund was launched on May 9, 2007, however inception returns have been calculated from November 12, 2008 as there were no investors in the Institutional Plan for a significant period before this date.



| | | (a) No. of | Action on (a) and (b) | | | | | | | | | |
|-------------------|--------------------------------------------------------------------------------|---------------------------------|--------------------------------------|-------------------|---------------|----------------|--------------------|--------------------|-------------------------------|---------------|---------------|----------------|
| | | complaints pending at the | (b) No. of | Resolved | | | | | Pending as on 31st March 2014 | | | |
| Complaint Code | Type of Complaint# | | complaints received during the | Within 30 days | 30-60 days | 60-180 days | Beyond 180 days | Non Actionable* | 0-3 months | 3-6 months | 6-9 months | 9-12 months |
| I D | Interest on delayed payment of Redemption | 0 | 0 | 0 | 0 | 0 | 0 | 0 | 0 | 0 | 0 | 0 |
| IIΑ | Non receipt of Statement of Account/Unit Certificate | 0 | 0 | 0 | 0 | 0 | 0 | 0 | 0 | 0 | 0 | 0 |
| II B | Discrepancy in Statement of Account | 0 | 26 | 26 | 0 | 0 | 0 | 0 | 0 | 0 | 0 | 0 |
| II С | Data corrections in Investor details | 0 | 626 | 626 | 0 | 0 | 0 | 0 | 0 | 0 | 0 | 0 |
| II D | Non receipt of Annual Report/ Abridged Summary | 0 | 0 | 0 | 0 | 0 | 0 | 0 | 0 | 0 | 0 | 0 |
| III A | Wrong switch between Schemes | 0 | 5 | 5 | 0 | 0 | 0 | 0 | 0 | 0 | 0 | 0 |
| III B | Unauthorized switch between Schemes | 0 | 0 | 0 | 0 | 0 | 0 | 0 | 0 | 0 | 0 | 0 |
| III C | Deviation from Scheme attributes | 0 | 0 | 0 | 0 | 0 | 0 | 0 | 0 | 0 | 0 | 0 |
| III D | Wrong or excess charges/load | 0 | 3 | 3 | 0 | 0 | 0 | 0 | 0 | 0 | 0 | 0 |
| III E | Non updation of changes viz. address, PAN, bank details, nomination, etc | 0 | 12 | 12 | 0 | 0 | 0 | 0 | 0 | 0 | 0 | 0 |
| IV | Others (SIP related) | 0 | 76 | 76 | 0 | 0 | 0 | 0 | 0 | 0 | 0 | 0 |
| | Total | 0 | 760 | 760 | 0 | 0 | 0 | 0 | 0 | 0 | 0 | 0 |

^{# -} including against its authorized persons / distributors / employees etc.

Annexure IV

UNCLAIMED DIVIDENDS AND REDEMPTION AMOUNTS

Based on the information received from the bankers to the dividend / redemption account, the amount of dividends / redemption declared and remaining unclaimed (for more than six months) as on the balance sheet date is given in the table below:

Apart from the above, a further sum of Rs. 1,504,730/- pertaining to 188 cases is outstanding for more than 3 years and is in the Investor Protection Fund.

| | Unclaim | ed Dividend | Unclaimed Redemption | | |
|-----------------------------------------------------|------------|--------------------------------------------------|----------------------|--------------------------------------------------|--|
| Scheme Name | Amount (₹) | No. of Unclaimed Drafts/ Warrants/ Credits | Amount (₹) | No. of Unclaimed Drafts/ Warrants/ Credits | |
| DSP BlackRock Balanced Fund | 958,102 | 158 | 710,451 | 31 | |
| DSP BlackRock Bond Fund | 1,071,014 | 520 | 139,849 | 9 | |
| DSP BlackRock Equity Fund | 6,196,513 | 944 | 2,264,833 | 96 | |
| DSP BlackRock Income Opportunities Fund | 128,371 | 18 | 33,461 | 20 | |
| DSP BlackRock Focus 25 Fund | - | - | 297,781 | 31 | |
| DSP BlackRock Government Securities Fund | 30,072 | 12 | 225 | 1 | |
| DSP BlackRock India T.I.G.E.R. Fund | 6,342,932 | 2,333 | 13,550,233 | 554 | |
| DSP BlackRock Liquidity Fund | 30,837 | 2 | 2,871 | 11 | |
| DSP BlackRock Micro Cap Fund | - | - | 849,475 | 39 | |
| DSP BlackRock MIP Fund | 714,755 | 976 | 126,034 | 62 | |
| DSP BlackRock Money Manager Fund | - | - | 180,698 | 17 | |
| DSP BlackRock Natural Resources and New Energy Fund | 285,942 | 152 | 484,542 | 32 | |
| DSP BlackRock Opportunities Fund | 5,056,169 | 818 | 4,919,865 | 89 | |
| DSP BlackRock Short Term Fund | 1,240,689 | 39 | 715 | 4 | |
| DSP BlackRock Small and Mid Cap Fund | 3,010,816 | 1,140 | 3,864,414 | 186 | |
| DSP BlackRock Strategic Bond Fund | - | - | 1,910 | 2 | |
| DSP BlackRock Tax Saver Fund | 3,506,454 | 1,756 | 4,418,806 | 224 | |
| DSP BlackRock Technology.com Fund | 970,627 | 164 | 451,665 | 30 | |
| DSP BlackRock Top 100 Equity Fund | 4,036,227 | 1,189 | 7,250,763 | 155 | |
| DSP BlackRock Treasury Bill Fund | - | - | 602 | 1 | |
| DSP BlackRock World Energy Fund | - | - | 188,384 | 9 | |
| DSP BlackRock World Gold Fund | 895,294 | 125 | 3,356,659 | 108 | |
| DSP BlackRock World Mining Fund | - | - | 92,211 | 4 | |
| DSP BlackRock World Agriculture Fund | - | - | 1,471 | 1 | |
| DSP BlackRock Banking & PSU Debt Fund | - | - | 103,233 | 1 | |
| DSP BlackRock FMP - Series 12 - 12M | 304 | 1 | 12,047 | 1 | |
| DSP BlackRock FMP - Series 4 - 13M | - | - | 53,153 | 1 | |
| DSP BlackRock FMP - Series 16 - 12M | 6,803 | 2 | - | - | |
| DSP BlackRock FMP - Series 28 - 3M | 14,322 | 1 | - | - | |
| Grand Total: | 34,496,243 | 10,350 | 43,356,351 | 1,719 | |

^{*} Non actionable - means the complaint that are incomplete / outside the scope of the Mutual Fund.

Annexure V

PROXY VOTING POLICY

INTRODUCTION

The Corporate Governance Committee ('the Committee') of DSP BlackRock Investment Manager Pvt. Ltd. ('DSPBRIM'), Asset Management Company to DSP BlackRock Mutual Fund ('Fund'), interalia addresses proxy voting issues on behalf of all the Schemes of the Fund. The Committee comprises of the President & Chief Investment Officer, Senior Fund Managers from the Investment team, Head of Risk, Chief Administrative Officer and the Compliance Officer. In keeping with its fiduciary responsibilities, the Committee reviews all proposals put up for voting even though they may be considered to be routine matters and exercises the votes in the best interest of its unitholders. Each proposal is considered based on the relevant facts and circumstances. From time to time, the Committee can avail/engage professional Proxy Voting advisory firms to obtain research and voting recommendations on resolutions proposed by investee companies. The Committee shall not be bound by the recommendations and shall act at its discretion keeping unitholders interest paramount. The Committee may deviate from the general policies and procedures when it determines the particular facts and circumstances that warrant such deviation to protect the interest of the unitholders.

PROXY VOTING POLICY

Corporate Governance

Matters (including changes in the state of incorporation, merger, acquisitions and other corporate restructuring and anti-takeover provisions) will be subject to careful review by the research analyst to determine whether they would be beneficial to shareholders. DSPBRIM will analyze various economic and strategic factors in making the final decision on a merger or acquisition resolution. Corporate restructuring proposals are also subject to a thorough examination on a case-by-case basis.

Capital Structure

These proposals relate to various requests, principally from management, for approval of amendments that would alter the capital structure of the Company, such as an increase in authorized shares. As a general matter, DSPBRIM will support requests that it believes enhance the rights of common shareholders and oppose requests that appear to be unreasonably dilutive.

C. Compensation and Benefits

We generally support proposals for employee equity compensation plans and other employee ownership plans provided our research does not indicate that approval of the plan would be against shareholder interest. These proposals concern those issues submitted to shareholders related to management compensation and employee benefits. As a general matter, we favor disclosure of a Company's compensation and benefit policies and oppose excessive compensation, but believe that compensation matters are normally best determined by a corporation's Board of Directors, rather than shareholders. Proposals to "micro-manage" a Company's compensation practices or to set arbitrary restrictions on compensation or benefits would therefore generally not be supported.

D. Social and Corporate Social Responsibilities

These are shareholder proposals addressing either corporate social and environmental policies or requesting specific reporting on these issues. We generally do not support proposals on social issues that lack a demonstrable economic benefit to the issuer and the Fund investing in such issuer. DSPBRIM seeks to make proxy voting decisions in the manner most likely to protect and promote the long term economic value of the securities held in the scheme's accounts. We intend to support economically advantageous corporate practices while leaving direct oversight of the Company management and strategy to the Board of Directors. We seek to avoid micromanagement of Companies, as we believe that the Company's Board of Directors is best positioned to represent shareholders and oversee management on shareholders behalf. Issues of corporate social and environmental responsibility are evaluated on a case-bycase basis within the framework.

E. Board of Directors

DSPBRIM generally supports the Board's nominees in the election of Directors and generally supports proposals that strengthen the independence of the Board of Directors. As a general matter, we believe that a Company's Board of Directors (rather than shareholders) is most likely to have access to important, non-public information regarding a Company's business and prospects, and is therefore best-positioned to set corporate policy and oversee management. We therefore believe that the foundation of good corporate governance is the selection of responsible, qualified, independent corporate Directors who are likely to diligently represent the interest of the shareholders and oversee management of the corporation in the manner that will seek to maximize shareholder value over time. In individual cases, consideration may be given to a Director nominee's history of representing shareholder interests as a Director of the company issuing the proxy or other companies, or other factors to the extent deemed relevant by the Committee.

Other issues

(a) Auditors:

These proposals concern those issues submitted to shareholders related to the selection of the auditors. As a general matter, we believe that corporate auditors have a responsibility to represent the interest of shareholders and provide an independent view on the propriety of financial reporting decisions of corporate management. While we will generally defer to a corporation's choice of auditor, in individual cases, consideration may be given to an auditors' history of representing shareholder interests as auditor of the Company issuing the proxy or other Companies, to the extent deemed relevant.

(b) Corporate Charter and By-Laws:

These proposals relate to various requests for approval of amendments to a corporation's charter or by-laws. We generally vote against anti-takeover proposals and proposals that would create additional barriers and costs to corporate transactions that are likely to deliver premiums to shareholders.

(c) Conflict of Interest and governance measures for investment in group companies of AMC and investment in companies that have subscribed to the units of any scheme of DSP BlackRock Mutual Fund (Fund):

DSPBRIM is an affiliate of a large, diverse financial services firm with many affiliates and makes its best efforts to avoid conflicts of interest. However, conflict of interest can arise in certain situations. Few examples of such

- Investee Company is a client of DSPBRIM or its affiliates
- Investee Company is an entity participating to a material extent in the distribution of products managed or advised by DSPBRIM
- Investee Company has subscribed to the units of any of the schemes of Fund

None of the schemes of the Fund shall invest in group companies of DSPBRIM. Further, DSPBRIM shall endeavour to resolve conflicts of interest in the interest of the unitholders. Nonetheless, even though a potential conflict of interest exists, DSPBRIM may vote in opposition to the recommendations of an investee company's management.

(d) Internal Control Mechanism:

Internal controls and checks are in place at various key steps in the process of exercise of votes as considered relevant/material by DSPBRIM. The Committee, periodically reviews the implementation of the policy and disclosure requirements.

III. REPORTS TO THE BOARD

DSPBRIM will report to the Trustee Company on proxy votes it has made on behalf of the Fund at least annually.



Annexure VI

DETAILS OF ACTUAL EXERCISE OF PROXY VOTES DURING THE FY2013-2014:

| Meeting Date | Company Name | Type of Meeting [AGM/EGM/ Court Convened (CRT)/Postal Ballot (PB)] | Resolution/Proposal | Management recommen- dation | Vote (For Against / Abstain) |
|--------------------------|-------------------------------------------------------|--------------------------------------------------------------------------------|------------------------------------------------------------------------------------------------------------------------------------------------------------------------------------------------------------------------------------------------------------------------------------------------------------------------------------------------------------------------------------------------------------------------------------------------------------------------------------------------------------------------------------------|-----------------------------------|---------------------------------|
| 6-Apr-13 | Havells India Ltd. | PB | To Increase The Limit of Shareholding By Registered FIIs to 40% In the paid up Shares Capital of the Company | FOI | For |
| 6-Apr-13 | Havells India Ltd. | PB | Alteration of MOA | For | For |
| 6-Apr-13 11-Apr-13 | Havells India Ltd. WABCO India Ltd. | PB PB | Alteration of MOA To keep the documents of the company at the new address of the Share Transfer Agent Sundaram Clayton Ltd, Jayalakshmi Estates, No | | For For |
| 17-Apr-13 | Godrej Properties Ltd. | PB | 29, Haddows Road, Chennai 600006 To make investment(s) in any security(ies) of and/or to make loan(s) to or place inter-corporate deposit(s) with and/or provide any other form of debt and/or to provide any security(ies) in connection with loan(s) and/or give guarantee(s) in connection with loan(s) given by any other person to Dream World Landmarks LLP, a limited liability partnership, for the forthcoming project of the Company, located at Undri, Pune, for an amount not exceeding ₹ 80 Crores (Rupees Eighty Crores). | For | For |
| 18-Apr-13 | CRISIL Ltd. | AGM | Adoption of accounts | For | For |
| 18-Apr-13 | CRISIL Ltd. | AGM | Declaration of dividend | For | For |
| 18-Apr-13 | CRISIL Ltd. | AGM | Re-appointment of Mr. B V Bhargava | For | For |
| 18-Apr-13 | CRISIL Ltd. | AGM | Re-appointment of Mr. H N Sinor | For | For |
| 18-Apr-13 | CRISIL Ltd. | AGM | Appointment of auditors | For | For |
| 18-Apr-13 | CRISIL Ltd. | AGM | Payment of Commission to Non-Executive Directors | For | For |
| 22-Apr-13 | Power Grid Corporation of India Ltd. | PB | Alteration of AOA (Insertion of new article) | For | For |
| 22-Apr-13 | Power Grid Corporation of India Ltd. | PB | Alteration of AOA (Amendment of existing article) | For | For |
| 26-Apr-13 | Castrol India Ltd. | AGM | Adoption of accounts | For | For |
| 26-Apr-13 | Castrol India Ltd. | AGM | Declaration of dividend | For | For |
| 26-Apr-13 | Castrol India Ltd. | AGM | Appointment of Director in place of Mr. R. Gopalakrishnan | For | For |
| 26-Apr-13 | Castrol India Ltd. | AGM | Appointment of Director in place of Mr. S Vaidya | For | For |
| 26-Apr-13 | Castrol India Ltd. | AGM | Appointment of S. R. Batliboi & Co., Chartered Accountants as auditor of the company | For | For |
| 26-Apr-13 | Castrol India Ltd. | AGM | Appointment of Director in place of Mr. Bijay Kamath | For | For |
| 26-Apr-13 | Castrol India Ltd. | AGM AGM | Appointment of Mr. Bijay Kamath as a Wholetime Director of the Company Adoption of accounts | For For | For |
| 30-Apr-13 30-Apr-13 | Hexaware Technologies Ltd. Hexaware Technologies Ltd. | AGM | Declaration of dividend | For | For For |
| 30-Apr-13 | Hexaware Technologies Ltd. | AGM | To appoint a Director in place of Mr. Ashish Dhawan | For | For |
| 30-Apr-13 | Hexaware Technologies Ltd. | AGM | To appoint a Director in place of Mr. S Doreswamy | For | For |
| 30-Apr-13 | Hexaware Technologies Ltd. | AGM | To appoint a Director in place of Mr. P R Chandrasekar | For | For |
| 30-Apr-13 | Hexaware Technologies Ltd. | AGM | To re-appoint Statutory Auditors Messrs Deloitte Haskins & Sells be and are hereby re-appointed as the Statutory Auditors of the Company | | For |
| 30-Apr-13 | Hexaware Technologies Ltd. | AGM | Sum not exceeding 1% (one per cent) per annum of the net profits of the Company calculated in accordance with the provisions of Section 198, 349, 350 of the Act, be paid to and distributed amongst the Non-Wholetime Directors of the Company | For | For |
| 2-May-2013 | Bajaj Finance Ltd. | PB | Alteration of objects in Memorandum of Association | For | For |
| 2-May-2013 | Bajaj Finance Ltd. | PB | Approval for commencement of new business and activities as included in new sub-clause 3B of clause IIIA of the Objects Clause of the memorandum of association of the company. | For | For |
| 2-May-2013 | Gujarat Pipavav Port Ltd. | AGM | Adoption of accounts | For | For |
| | Gujarat Pipavav Port Ltd. | i | To appoint a Director in place of Mr. Dinesh Lal who retires by | | _ |
| 2-May-2013 2-May-2013 | | AGM AGM | rotation and being eligible, offers himself for re-appointment. To appoint a Director in place of Mr. Pankaj Kumar, IAS who retires | 101 | For |
| 2-May-2013 | | AGM | by rotation and being eligible, offers himself for reappointment. To appoint a Director in place of Mr. Martin Gaard Christiansen who retires by rotation and being eligible, offers himself for re- | For | For |
| 2-May 2012 | Gujarat Pipavav Port Ltd. | AGM | appointment. To appoint Auditors and fix their remuneration. | For | For |
| | Gujarat Pipavav Port Ltd. | AGM | Appointment of Mr. Henrik Lundgaard Pedersen as Director of the | For | For |
| | , | | Company Appointment of Mr. Bradeen Mallick as Director of the Company | | |
| | Gujarat Pipavav Port Ltd. | AGM | Appointment of Mr. Pradeep Mallick as Director of the Company Appointment of Mr. Tejpreet Singh Chopra as Director of the | For | For |
| 2-May-2013 | , | AGM | Company Approve Remuneration to Managing Director Mr. Prakash Tulsiani | FOI | For |
| 3-May-2013 | Gujarat Pipavav Port Ltd. Godrej Properties Ltd. | AGM PB | Approve Sub-division of each equity share of the Company of nominal value of ₹ 10 to 2 equity shares of nominal value of ₹ 5 and the consequent division of the authorised capital of the Company of ₹ 100,00,00,000 into 20,00,00,000 equity shares of ₹ 5 each. | For | For For |
| 3-May-2013 | Godrej Properties Ltd. | РВ | Approve Amendment to the Memorandum of Association of the Company to give effect to the Sub-division - replacing existing Clause V of the Memorandum of Association with a new clause, with an authorised share capital of the Company of ₹ 100,00,00,000 divided into 20,00,00,000 equity shares of nominal value of ₹ 5 each. | For | For |



| Meeting Date | Company Name | Type of Meeting [AGM/EGM/ Court Convened (CRT)/Postal Ballot (PB)] | Resolution/Proposal | Management recommen- dation | Vote (For / Against / Abstain) |
|-----------------|--------------------------------|--------------------------------------------------------------------------------|-------------------------------------------------------------------------------------------------------------------------------------------------------------------------------------------------------------------------------------------------------------------------------------------------------------------------------------------------------------------------------------------------------------------------------------|-----------------------------------|--------------------------------------|
| 3-May-2013 | Godrej Properties Ltd. | PB | Amendment to the Articles of Association of the Company to give effect to the Sub-division - replacing existing Clause 3 of the Articles of Association with a new clause, with an authorised share capital of the Company of ₹ 100,00,00,000 divided into 20,00,00,000 equity shares of nominal value of ₹ 5 each. | For | For |
| 8-May-2013 | Pantaloon Retail (India) Ltd. | AGM | To receive, consider and adopt the audited Profit & Loss Account for the period ended December 31, 2012 and the Balance Sheet as at that date together with the reports of Auditors and Directors thereon | For | For |
| 8-May-2013 | Pantaloon Retail (India) Ltd. | AGM | To declare dividend | For | For |
| 8-May-2013 | Pantaloon Retail (India) Ltd. | AGM | To appoint a Director in place of Mr. Shailesh Haribhakti who retires by rotation and being eligible offers himself for re-appointment | For | For |
| 8-May-2013 | Pantaloon Retail (India) Ltd. | AGM | To appoint a Director in place of Mr. S. Doreswamy who retires by rotation and being eligible offers himself for re-appointment | For | For |
| 8-May-2013 | Pantaloon Retail (India) Ltd. | AGM | To appoint a Director in place of Mr. Gopikishan Biyani who retires by rotation and being eligible offers himself for re-appointment. | For | For |
| 8-May-2013 | Pantaloon Retail (India) Ltd. | AGM | To appoint Auditors to hold office from the conclusion of this meeting until the conclusion of the next Annual General Meeting and to fix their remuneration | For | For |
| 8-May-2013 | Nestle India Ltd. | AGM | To receive, consider and adopt the audited Balance Sheet as at 31st December, 2012 and the Profit and Loss Statement for the year ended on that date together with the Reports of the Directors and Auditors thereon. | For | For |
| 8-May-2013 | Nestle India Ltd. | AGM | To confirm the three interim dividends, aggregating to ₹ 48.50 per equity share, for the year ended 31st December, 2012 | For | For |
| 8-May-2013 | Nestle India Ltd. | AGM | To appoint a director in place of Dr. (Mrs.) Swati A. Piramal, who retires by rotation and being eligible, offers herself for reappointment. | For | For |
| 8-May-2013 | Nestle India Ltd. | AGM | To appoint M/s A.F. Ferguson & Co., Chartered Accountants (ICAI Registration No.112066W) as statutory auditors of the Company and fix their remuneration. | For | For |
| 8-May-2013 | Nestle India Ltd. | AGM | To appoint a director in place of Mr. Aristides Protonotarios, who retires by rotation and being eligible, offers himself for reappointment. | For | For |
| 8-May-2013 | Nestle India Ltd. | AGM | To fix remuneration of Mr. Aristides Protonotarios | For | For |
| 9-May-2013 | Kotak Mahindra Bank Ltd. | EGM | To issue and allot 2,00,00,000 equity shares to Heliconia Pte Ltd, a private company Ltd. on a preferential basis | For | For |
| 11-May-2013 | Adani Power Ltd. | PB | Preferential issue of shares to the Promoter and/or Promoter Group of the Company | For | For |
| 13-May-2013 | Colgate Palmolive (India) Ltd. | РВ | To authorise Board of Directors of the Company to sell and transfer the Company's Global Shared Services Organisation Division, along with all employees as well as assets and liabilities including all licences, permits, consents and approvals as a going concern and by way of a slump sale to Colgate Global Business Services Private Ltd, a 100% subsidiary of its ultimate holding company, Colgate Palmolive Company, USA | | For |
| 16-May-2013 | Disa India Ltd | AGM | To receive, consider and adopt the audited Balance Sheet as at 31st December, 2012 and the Profit and Loss Statement for the year ended on that date together with the Reports of the Directors and Auditors thereon. | For | For |
| 16-May-2013 | Disa India Ltd. | AGM | To elect a Director in place of Ms. Deepa Hingorani, who retires by rotation and is eligible for re-appointment. | For | For |
| 16-May-2013 | Disa India Ltd. | AGM | To elect a Director in place of Mr. Jan Johansen, who retires by rotation and is eligible for re-appointment. | For | For |
| 16-May-2013 | Disa India Ltd. | AGM | To declare dividend | For | For |
| 16-May-2013 | Disa India Ltd. | AGM | To appoint Auditors of the company to hold office from the conclusion of this meeting until the conclusion of the next AGM and to fix their remuneration. Messrs M K Dandekar & Co Chartered Accountants have expressed their intent not seek reappointment as Auditors for the year 2013 and it is proposed to appoint Messrs Deloitte, Haskins & Sells Chartered Accountants. | For | For |
| 16-May-2013 | Disa India Ltd. | AGM | To appoint Mr. Viraj Naidu as Managing Director of the Company with effect from 6th February, 2013 to 31st March, 2013 & fix his remuneration | | For |
| 16-May-2013 | Disa India Ltd. | AGM | To fix remuneration of non-whole time directors of the company | For | For |
| 20-May-2013 | EID Parry India Ltd. | PB | To Increase in borrowing Limits & for creation of charge / mort age on the Assets of the Company | FOI | For |
| | EID Parry India Ltd. | PB | Creation of charge/ mortgage(s) on the assets / properties of the company | For | For |
| 20-May-2013 | EID Parry India Ltd. | PB | Appointment of Mr. Gopalakrishnan as Manager | For | For |
| • | Aditya Birla Nuvo Ltd. | PB | To sell/transfer Company's 3 manufacturing Hi-Tech Carbon black Units in India at Gummidipoondi, Patalganga and Renukoot To approve the Scheme of Amalgamation of NTPC Hydro Ltd., a | FOI | For |
| 24-May-2013 | NTPC Ltd. | CRT | wholly owned subsidiary of NTPC Ltd. with NTPC Ltd. | For | For |



| Seward Trust Employee Stock Purchaser Pein 2013 For | Meeting Date | Company Name | Type of Meeting [AGM/EGM/ Court Convened (CRT)/Postal Ballot (PB)] | Resolution/Proposal | Management recommen- dation | Vote (For / Against / Abstain) |
|--------------------------------------------------------------------------------------------------------------------------------------------------------------------------------------------------------------------------------------------------------------------------------------------------------------------------------------------------------------------------------------------------------------------------------------------------------------------------------------------------------------------------------------------------------------------------------------------------------------------------------------------------------------------------------------------------------------------------------------------------------------------------------------------------------------------------------------------------------------------------------------------------------------------------------------------------------------------------------------------------------------------------------------------------------------------------------------------------------------------------------------------------------------------------------------------------------------------------------------------------------------------------------------------------------------------------------------------------------------------------------------------------------------------------------------------------------------------------------------------------------------------------------------------------------------------------------------------------------------------------------------------------------------------------------------------------------------------------------------------------------------------------------------------------------------------------------------------------------------------------------------------------------------------------------------------------------------------------------------------------------------------------------------------------------------------------------------------------------------------------------|-----------------|---------------------------------|--------------------------------------------------------------------------------|--------------------------------------------------------------------------------------------------------------------------------------------------------------------------------------------------------------------------------------------------------------------|-----------------------------------|--------------------------------------|
| 31-May-2013 Shrinam City Union Finance Ltd. ESM Endowe 2015 Shrinam City Union Finance Ltd. ESM Endowe 2015 Shrinam City Union Finance Ltd. ESM Endowe 2015 Shrinam City Union Finance Ltd. ESM Approval of Employees Stock Dotton Scheme 2013 to the employees of Shrinam City Union Finance Ltd. ESM Approval of grant of Employees Stock Dotton Scheme 2013 to the employees of Shrinam City Union Finance Ltd. ESM Approval of Brandpere Stock Option Scheme 2013 to the employees of Shrinam City Union Finance Ltd. ESM Approval of Brandpere Stock Option Scheme 2013 to the employees of Shrinam City Union Finance Ltd. EsM Approval of Brandpere Stock Option Scheme 2013 to the employees of Shrinam City Union Finance Ltd. EsM Approval of Brandpere Stock Option Scheme 2013 to the employees of Shrinam City Union Finance Ltd. EsM ASM Endowed Individual City City Scheme City City Scheme City City City City Scheme City City City Scheme City City City City City City City City | 29-May-2013 | Wipro Ltd. | РВ | To grant the share options to the employees under Wipro Equity Reward Trust Employee Stock Purchase Plan 2013 | For | For |
| 3-Indept 2013 Settlam City Union Finance Ltd. 56M Discrease Fill westment limits in the Company not exceeding 1985 for For For Shakes 2013 Settlam City Union Finance Ltd. 56M Discrease Fill westment limits in the Company not exceeding 1985 for For For For Shakes 2013 Settlam City Union Finance Ltd. 56M Approach of Engloyee Stock Option Scheme 2013 to the employees Stock Option Scheme 2013 to the Scheme | 31-May-2013 | Shriram City Union Finance Ltd. | EGM | | For | For |
| shidwy2013 Shimam Cuy Union Finance Id. Find Appointment of Mr. S. Sundaranjan as MD. For | 31-May-2013 | Shriram City Union Finance Ltd. | EGM | ₹ 1000 crores | For | For |
| 31-May-2013 Simmar City Union Finance Ltd. ESM Approval of Employees Stock Option Scheme 2013 on For For 19-May-2013 eClerk Services Ltd. PB Alteration of ADA. An Alternative Companies of Part Alternative Companies C | 31-May-2013 | Shriram City Union Finance Ltd. | EGM | | For | For |
| 31-May-2013 Striam City Union Finance Ltd. PB Alteration of AGA 13-May-2013 Beta India Ltd. PB Alteration of AGA 14-Jun-2013 Beta India Ltd. AGA 15-Jun-2013 Beta India Ltd. AGA 15-Jun-2014 Beta India Ltd. AGA 15-Jun-2015 Beta | | | | | | |
| Section Sect | | | | | | |
| Source S | | | | employees of subsidiary companies | | |
| Author A | 31-May-2013 | eClerx Services Ltd. | PB | To receive, consider and adopt the Balance Sheet of the Company | | For |
| 4-Jun-2013 Bata India Ltd. AGM To declare a dividend. AGM To elect. Directors in place of those who retire by rotation. AGM M. Uday Khanna and Mr. Atul Singh retire by rotation. AGM In appoint Auditors and to fix their remuneration. AGM In appoint Auditors and to fix their remuneration. AGM In appoint Auditors and to fix their remuneration. AGM Approve appointment Meass. S. R. Batiblo & G., Chartered Accounter to the Port & Port Auditors and to fix their remuneration. AGM Approve appointment Meass. S. R. Batiblo & G., Chartered Accounter to the Port & Port Auditors of the Company and to determine the remuneration papelle to the Auditors of the Company and to determine the remuneration papelle to the Auditors of the Company and to determine the remuneration papelle to the Auditors of the Company and to determine the financial year ended as on that date along with Auditors' and Directors' Advinced and Administration of the Company and to determine the financial year ended as on that date along with Auditors' and Directors' Administration of the Company and to determine the financial year ended as on that date along with Auditors' and Directors' Administration of the Company and to determine the financial year ended as on that date along with Auditors' and Directors' and the statement of the Port & Loss for the financial year ended as on that date along with Auditors' and Directors' Administration of the Auditors' and Directors' Administration of the Auditors' and Directors' Administration of the Auditors' Administration of the Auditors | 4-Jun-2013 | Bata India Ltd. | AGM | year ended on that date, Notes on Accounts, Auditors' Report and | For | For |
| 4-Jun-2013 Bata India Ltd. AGM Mr. Uday Khanna and Mr. Atul Singh retire by rotation and being for For Advin-2013 Bata India Ltd. AGM To appoint Auditors and to fix their remuneration For For Approve appointment Messrs. S. R. Ballboix & Co., Chartered Accountants (Registration No.: 301003E), be and are hereby returned to the Auditors. Accountants (Registration No.: 301003E), be and are hereby returned to the Auditors. The Auditors of the Company and to determine the remuneration apposite to the Auditors. 4-Jun-2013 Kajaria Ceramics Ltd. AGM To receive, consider and adopt the Auditors. The Auditors of the Company and to determine the remuneration apposite to the Auditors. The Auditors of the Company and to determine the remuneration apposite to the Auditors. The Auditors of the Company and to determine the remuneration apposite to the Auditors. The Auditors of the Auditors of the Auditors of the Auditors. The Auditors of the Auditors of the Auditors of the Auditors. The Auditors of the Auditors of the Auditors of the Auditors of the Auditors. The Auditors of the Auditors. The Auditors of the Auditors | 4-Jun-2013 | Bata India Ltd. | AGM | | For | For |
| AJun-2013 Rata India Ltd. AGM ACcountants (Registration No. 3) 301035), be an erebrety re-appointed as Auditors of the Company and to determine the remuneration papable to the Auditors. To received, consider and adopt the Audited Balance Sheet as at 31st March, 2013 and the statement of the Profit & Loss for the financial year ended as on that date along with Auditors' and Director's Report thereon. AGM John-2013 Kajaria Ceramics Ltd. AGM To appoint a Director in place of Shri R. R. Bagri, who reture by ror For Advin-2013 Kajaria Ceramics Ltd. AGM To appoint a Director in place of Shri R. R. Bagri, who reture by ror For For Shun-2013 Kajaria Ceramics Ltd. AGM To appoint a Director in place of Shri R. R. Bagri, who reture by ror For Shun-2013 Kajaria Ceramics Ltd. AGM To appoint a Director in place of Shri R. R. Bagri, who reture by ror For For Shun-2013 Kajaria Ceramics Ltd. AGM To appoint a Director in place of Shri R. R. Bagri, who reture by ror For For Shun-2013 Kajaria Ceramics Ltd. AGM To appoint AGM O. P. Bagli & Co., Chartered Accountants as Auditors to hold office from the conclusion of the should be conclusion of the next Annual General Meeting until the conclusion of the next Annual General Meeting until the conclusion of the next Annual General Meeting until the conclusion of the next Annual General Meeting until the conclusion of the next Annual General Meeting ountil the conclusion of the next Annual General Meeting ountil the conclusion of the next Annual General Meeting ountil the conclusion of the next Annual General Meeting ountil the conclusion of the next Annual General Meeting ountil the conclusion of the next Annual General Meeting ountil the conclusion of the next Annual General Meeting ountil the conclusion of the next Annual General Meeting ountil the conclusion of the next Annual General Meeting ountil the conclusion of the next Annual General Meeting ountil the conclusion of the next Annual General Meeting ountil the conclusion of the next Annual General Meeting ountil the con | 4-Jun-2013 | Bata India Ltd. | AGM | Mr. Uday Khanna and Mr. Atul Singh retire by rotation and being | For | For |
| 4-Jun-2013 Rajaria Ceramics Ltd. AGM roll of the propriet and selection by the Auditors of the | 4-Jun-2013 | Bata India Ltd. | AGM | To appoint Auditors and to fix their remuneration | For | For |
| 4-Jun-2013 Kajaria Ceramics Ltd. AGM Directors' Report thereon. AGM To declare dividend on Equity Shares. AGM To appoint a Director in place of Shri. B. K. Sinha, who retires by rotation and being eligible offers himself for re-appointment. 4-Jun-2013 Kajaria Ceramics Ltd. AGM To appoint a Director in place of Shri. B. K. Sinha, who retires by rotation and being eligible offers himself for re-appointment. 4-Jun-2013 Kajaria Ceramics Ltd. AGM To appoint a Director in place of Shri. B. K. Sinha, who retires by rotation and being eligible offers himself for re-appointment. 4-Jun-2013 Kajaria Ceramics Ltd. AGM To appoint a Director in place of Shri. B. K. Sinha, who retires by rotation and being eligible offers himself for re-appointment. 4-Jun-2013 Kajaria Ceramics Ltd. AGM Re-appointment of Mr. B. K. Sinha as Director - Technical For For Shun-2013 Bharti Airtel Ltd. EGM Amendment in Articles of Association of The Company For For For S-Jun-2013 Bharti Airtel Ltd. EGM Amendment in Articles of Association of The Company For For For S-Jun-2013 DCB BANK Ltd. AGM Baria Articles of Association of The Company For For For For S-Jun-2013 DCB BANK Ltd. AGM To appoint a Director in place of Mr. Subhal Nathani, who retires by rotation and being eligible, offers himself for re-appointment. For | 4-Jun-2013 | Bata India Ltd. | AGM | Accountants (Registration No.: 301003E), be and are hereby reappointed as Auditors of the Company and to determine the remuneration payable to the Auditors. | For | For |
| 4-Jun-2013 Kajaria Ceramics Ltd. AGM To declare dividend on Equity Shares. For For For For Institution and being eligible offers himself for re-appointment. AGM To appoint a Director in place of Shir R. R. Bagri, who retires by rotation and being eligible offers himself for re-appointment. AGM To appoint a Director in place of Shir R. R. Sagri, who retires by rotation and being eligible offers himself for re-appointment. AGM To appoint a Director in place of Shir R. R. Sinha, who retires by rotation and being eligible offers himself for re-appointment as Auditors to hold office from the conclusion of this Annual General Meeting until the conclusion of the next Annual General Meeting of the conclusion of the next Annual General Meeting and to authorize the Board to fix their remuneration. AGM Re-appointment of Mr. B. K. Sinha as Director-Technical For For For Shun-2013 Bharti Airtel Ltd. EGM Preferential Allotment of Equity Shares For For For For Shun-2013 Bharti Airtel Ltd. EGM Preferential Allotment of Equity Shares For For For For For For Shun-2013 DCB BANK Ltd. AGM Barti Airtel Audited Poliance Sheet as at March 31, 2013 and the Audited Poliance Sheet as at March 31, 2013 and the Audited Poliance Sheet as at March 31, 2013 and the Audited Poliance Sheet as at Shun-2013 DCB BANK Ltd. AGM Appoint a Director in place of Mr. Suhail Nathani, who retires by rotation and being eligible, offers himself for re-appointment. For For Shun-2013 DCB BANK Ltd. AGM Appoint a Director in place of Mr. Anni Maneka, who retires by rotation and being eligible, offers himself for re-appointment. For For For Shun-2013 DCB BANK Ltd. AGM Appointment of Director Mr. Kali Baria For F | 4-Jun-2013 | Kajaria Ceramics Ltd. | AGM | 31st March, 2013 and the statement of the Profit & Loss for the financial year ended as on that date along with Auditors' and | For | For |
| 4-Jun-2013 Kajaria Ceramics Ltd. 5-Jun-2013 Bharti Airtel Ltd. 5-Jun-2013 Bharti Airtel Ltd. 5-Jun-2013 Bharti Airtel Ltd. 5-Jun-2013 CEB BANK Ltd. 4-GM Ean March 13-Lun-2014 Ceramics Ltd. 4-GM Ean March 14-Lun-2014 Ce | 4-Jun-2013 | Kajaria Ceramics Ltd. | AGM | To declare dividend on Equity Shares. | For | For |
| rotation and being eligible offers himself for re-appointment. 4-Jun-2013 Kajaria Ceramics Ltd. AGM AGM AGM AGM AGM AGM AGM AG | 4-Jun-2013 | Kajaria Ceramics Ltd. | AGM | rotation and being eligible offers himself for re-appointment. | For | For |
| 4-Jun-2013 Kajaria Ceramics Ltd. AGM until the conclusion of this Annual General Meeting and to authorize the Board to fix their remuneration. 4-Jun-2013 Rajaria Ceramics Ltd. AGM Reappointment of Mr. B. K. Sina ab Director -Technical For For S-Jun-2013 Bharti Airtel Ltd. EGM Preferential Allotment of Equity Shares For For For S-Jun-2013 Bharti Airtel Ltd. EGM Preferential Allotment of Equity Shares For For For For S-Jun-2013 Bharti Airtel Ltd. AGM Reappointment of Articles of Association of the Company For receive, consider and adopt the Audited Balance Sheet as at March 31, 2013 and the Audited Profit and Loss Account of the Bank for the financial year ended on that date and the Reports of the Directors and Auditors thereon. 5-Jun-2013 DCB BANK Ltd. AGM To appoint a Director in place of Mr. Suhail Nathani, who retires by rotation and being eligible, offers himself for re-appointment. 5-Jun-2013 DCB BANK Ltd. AGM To appoint a Director in place of Mr. Suhail Nathani, who retires by rotation and being eligible, offers himself for re-appointment. 5-Jun-2013 DCB BANK Ltd. AGM To appoint a Director in place of Mr. Suhail Nathani, who retires by rotation and being eligible, offers himself for re-appointment. 5-Jun-2013 DCB BANK Ltd. AGM To appoint a Director in place of Mr. Suhail Nathani, who retires by rotation and being eligible, offers himself for re-appointment. 5-Jun-2013 DCB BANK Ltd. AGM AGM Appointment of Director in R. Reki Elavia For For S-Jun-2013 DCB BANK Ltd. AGM Appointment of Director Mr. Invariant Contractor For For S-Jun-2013 DCB BANK Ltd. AGM Appointment of Director Mr. Reki Elavia For For For For S-Jun-2013 DCB BANK Ltd. AGM Appointment of Director Mr. Invariantment For For For S-Jun-2013 DCB BANK Ltd. AGM Appointment of Director Mr. Invariantment For | 4-Jun-2013 | Kajaria Ceramics Ltd. | AGM | rotation and being eligible offers himself for re-appointment. | For | For |
| 4-Jun-2013 Kajaria Ceramics Ltd. AGM Re-appointment of Mr. B. K. Sinha as Director -Technical For For S-Jun-2013 Bharti Airtel Ltd. EGM Preferential Allotment of Equity Shares For For For S-Jun-2013 Bharti Airtel Ltd. EGM Amendment in Articles of Association of The Company For For For S-Jun-2013 Bharti Airtel Ltd. EGM Amendment in Articles of Association of The Company For For For For S-Jun-2013 Bharti Airtel Ltd. AGM Amendment in Articles of Association of The Company For For For For Bank Ltd. AGM To receive, consider and adopt the Audited Balance Sheet as at March 31, 2013 and the Audited Profit 1 and Loss Account of the Bank for the financial year ended on that date and the Reports of the Directors and Auditors thereon. 5-Jun-2013 DCB BANK Ltd. AGM To appoint a Director in place of Mr. Suhail Nathani, who retires by rotation and being eligible, offers himself for re-appointment. 5-Jun-2013 DCB BANK Ltd. AGM Extractors Auditors of the Bank and authorize the Board of Directors of the Bank and authorize the Board of Directors of the Bank and authorize the Board of Directors of the Bank Loft Statutory Auditors For For For S-Jun-2013 DCB BANK Ltd. AGM Appointment of Director Mr. Imran Contractor For For S-Jun-2013 DCB BANK Ltd. AGM Appointment of Director Mr. Imran Contractor For For S-Jun-2013 DCB BANK Ltd. AGM Appointment of Director Mr. Keki Elavia For For For S-Jun-2013 DCB BANK Ltd. AGM Appointment of Director Mr. Nalin Shah For For For S-Jun-2013 DCB BANK Ltd. AGM Appointment of Director Mr. Nalin Shah For For For S-Jun-2013 DCB BANK Ltd. AGM Appointment of Director Mr. Nalin Shah For For For S-Jun-2013 DCB BANK Ltd. AGM Appointment of Director Mr. S. Sridhar For For For S-Jun-2013 DCB BANK Ltd. AGM Appointment of Director Mr. S. Sridhar For For For S-Jun-2013 Bosch Ltd. AGM Appointment of Director Mr. S. Sridhar For For For For S-Jun-2013 Bosch Ltd. AGM Appointment of Director Mr. S. Sridhar For For For For For For For For For Fo | 4-Jun-2013 | Kajaria Ceramics Ltd. | AGM | to hold office from the conclusion of this Annual General Meeting until the conclusion of the next Annual General Meeting and to | For | For |
| S-Jun-2013 Bharti Airtel Ltd. EGM Amendment In Articles of Association of The Company For For | | | AGM | Re-appointment of Mr. B. K. Sinha as Director -Technical | For | For |
| To receive, consider and adopt the Audited Balance Sheet as at March 31, 2013 and the Audited Profit and Loss Account of the Bank for the financial year ended on that date and the Reports of the Directors and Auditors thereon. | | | | | | |
| 5-Jun-2013 DCB BANK Ltd. AGM March 31, 2013 and the Audited Profit and Loss Account of the Bank for the financial year ended on that date and the Reports of the Directors and Auditors thereon. 5-Jun-2013 DCB BANK Ltd. AGM To appoint a Director in place of Mr. Suhail Nathani, who retires by rotation and being eligible, offers himself for re-appointment. 5-Jun-2013 DCB BANK Ltd. AGM To appoint a Director in place of Mr. Amin Manekia, who retires by rotation and being eligible, offers himself for re-appointment. 5-Jun-2013 DCB BANK Ltd. AGM To appoint Statutory Auditors of the Bank and authorize the Board of Directors of the Bank to fix their remuneration. 5-Jun-2013 DCB BANK Ltd. AGM Appointment of Branch Auditors 5-Jun-2013 DCB BANK Ltd. AGM Appointment of Director Mr. Imran Contractor 5-Jun-2013 DCB BANK Ltd. AGM Appointment of Director Mr. Keki Elavia 5-Jun-2013 DCB BANK Ltd. AGM Appointment of Director Mr. C. Narasimhan For For For S-Jun-2013 DCB BANK Ltd. AGM Appointment of Director Mr. S. Sridhar 5-Jun-2013 DCB BANK Ltd. AGM Appointment of Director Mr. S. Sridhar For For For S-Jun-2013 DCB BANK Ltd. AGM Appointment of Director Mr. S. Sridhar For For For For S-Jun-2013 DCB BANK Ltd. AGM Appointment of Director Mr. S. Sridhar For For For For For S-Jun-2013 DCB BANK Ltd. AGM Appointment of Director Mr. S. Sridhar For | 5-Jun-2013 | Bharti Airtel Ltd. | EGM | | For | For |
| For Por Por Por Por Por Por Por Por Por P | 5-Jun-2013 | DCB BANK Ltd. | AGM | March 31, 2013 and the Audited Profi t and Loss Account of the Bank for the financial year ended on that date and the Reports of the Directors and Auditors thereon. | For | For |
| Political Science Poli | 5-Jun-2013 | DCB BANK Ltd. | AGM | | For | For |
| 5-Jun-2013DCB BANK Ltd.AGMTo appoint Statutory Auditors of the Bank and authorize the Board of Directors of the Bank to fix their remuneration.ForFor5-Jun-2013DCB BANK Ltd.AGMAppointment of Branch AuditorsForFor5-Jun-2013DCB BANK Ltd.AGMAppointment of Director Mr. Imran ContractorForFor5-Jun-2013DCB BANK Ltd.AGMAppointment of Director Mr. C. NarasimhanForFor5-Jun-2013DCB BANK Ltd.AGMAppointment of Director Mr. Nalin ShahForFor5-Jun-2013DCB BANK Ltd.AGMAppointment of Director Mr. S. SridharForFor5-Jun-2013DCB BANK Ltd.AGMAppointment of Director Mr. Jamal PradhanForFor5-Jun-2013DCB BANK Ltd.AGMAppointment of Director Mr. Jamal PradhanForFor5-Jun-2013Bosch Ltd.AGMDecember, 2012 and Statement of Profit and Loss for the year ended on that date and the Report of the Directors and Auditors thereon.For5-Jun-2013Bosch Ltd.AGMTo appoint a Director in place of Dr. A. Hieronimus, who retires by rotation and being eligible offers himself for re-appointment.For5-Jun-2013Bosch Ltd.AGMTo appoint a Director in place of Mr. B. Steinruecke, who retires by rotation and being eligible offers himself for re-appointment.For5-Jun-2013Bosch Ltd.AGMTo appoint a Director in place of Mr. B. Steinruecke, who retires by rotation and being eligible offers himself for re-appointment.For5-Jun-2013Bosch Ltd.< | 5-Jun-2013 | DCB BANK Ltd. | AGM | | For | For |
| 5-Jun-2013DCB BANK Ltd.AGMAppointment of Director Mr. Imran ContractorForFor5-Jun-2013DCB BANK Ltd.AGMAppointment of Director Mr. Keki ElaviaForFor5-Jun-2013DCB BANK Ltd.AGMAppointment of Director Mr. C. NarasimhanForFor5-Jun-2013DCB BANK Ltd.AGMAppointment of Director Mr. Nalin ShahForFor5-Jun-2013DCB BANK Ltd.AGMAppointment of Director Mr. S. SridharForFor5-Jun-2013DCB BANK Ltd.AGMAppointment of Director Mr. Jamal PradhanForFor5-Jun-2013Bosch Ltd.AGMAppointment of Director Mr. Jamal PradhanForFor5-Jun-2013Bosch Ltd.AGMDecember, 2012 and Statement of Profit and Loss for the year ended on that date and the Report of the Directors and Auditors thereon.ForFor5-Jun-2013Bosch Ltd.AGMTo declare a dividend.ForFor5-Jun-2013Bosch Ltd.AGMTo appoint a Director in place of Dr. A. Hieronimus, who retires by rotation and being eligible offers himself for re-appointment.ForFor5-Jun-2013Bosch Ltd.AGMTo appoint a Director in place of Mr. B. Steinruecke, who retires by rotation and being eligible offers himself for re-appointment.ForFor5-Jun-2013Bosch Ltd.AGMTo appoint a Director in place of Mr. B. Steinruecke, who retires by rotation and being eligible offers himself for re-appointment.ForFor5-Jun-2013Bosch Ltd.AGMTo appoint a Director in plac | 5-Jun-2013 | DCB BANK Ltd. | AGM | | For | For |
| 5-Jun-2013 DCB BANK Ltd. AGM Appointment of Director Mr. Keki Elavia For For 5-Jun-2013 DCB BANK Ltd. AGM Appointment of Director Mr. C. Narasimhan For For For 5-Jun-2013 DCB BANK Ltd. AGM Appointment of Director Mr. Nalin Shah For For For 5-Jun-2013 DCB BANK Ltd. AGM Appointment of Director Mr. S. Sridhar For For 5-Jun-2013 DCB BANK Ltd. AGM Appointment of Director Mr. S. Sridhar For For For 5-Jun-2013 DCB BANK Ltd. AGM Appointment of Director Mr. Jamal Pradhan For | | | | Appointment of Branch Auditors | | |
| 5-Jun-2013 DCB BANK Ltd. AGM Appointment of Director Mr. C. Narasimhan For For 5-Jun-2013 DCB BANK Ltd. AGM Appointment of Director Mr. Nalin Shah For For 5-Jun-2013 DCB BANK Ltd. AGM Appointment of Director Mr. S. Sridhar For For 5-Jun-2013 DCB BANK Ltd. AGM Appointment of Director Mr. S. Sridhar For For For 5-Jun-2013 DCB BANK Ltd. AGM Appointment of Director Mr. Jamal Pradhan For For For For 5-Jun-2013 Bosch Ltd. AGM Appointment of Director Mr. Jamal Pradhan For For For For For For 5-Jun-2013 Bosch Ltd. AGM December, 2012 and Statement of Profit and Loss for the year ended on that date and the Report of the Directors and Auditors thereon. For For 5-Jun-2013 Bosch Ltd. AGM To appoint a Director in place of Dr. A. Hieronimus, who retires by rotation and being eligible offers himself for re-appointment. For For 5-Jun-2013 Bosch Ltd. AGM To appoint a Director in place of Mr. B. Steinruecke, who retires by rotation and being eligible offers himself for re-appointment. For 5-Jun-2013 Bosch Ltd. AGM To appoint a Director in place of Dr. Accountants, (Registration No.007567 S) as Auditors of the Company for the financial year ending 31st December, 2013, to hold office until the conclusion of the next Annual General Meeting on remuneration to be fixed by the Board of Directors. For For For For S-Jun-2013 Bosch Ltd. AGM To appoint a Director in place of Dr. Steffen Berns For | | | | | | |
| 5-Jun-2013 DCB BANK Ltd. AGM Appointment of Director Mr. Nalin Shah For For 5-Jun-2013 DCB BANK Ltd. AGM Appointment of Director Mr. S. Sridhar For For 5-Jun-2013 DCB BANK Ltd. AGM Appointment of Director Mr. S. Sridhar For For For 5-Jun-2013 DCB BANK Ltd. AGM Appointment of Director Mr. Jamal Pradhan For For For For 5-Jun-2013 Bosch Ltd. AGM December, 2012 and Statement of Profit and Loss for the year ended on that date and the Report of the Directors and Auditors thereon. For For 5-Jun-2013 Bosch Ltd. AGM To declare a dividend. For For For 5-Jun-2013 Bosch Ltd. AGM To appoint a Director in place of Dr. A. Hieronimus, who retires by rotation and being eligible offers himself for re-appointment. For For 5-Jun-2013 Bosch Ltd. AGM To appoint a Director in place of Mr. B. Steinruecke, who retires by rotation and being eligible offers himself for re-appointment. For For 5-Jun-2013 Bosch Ltd. AGM To appoint a Director in the next Annual General Meeting on remuneration to be fixed by the Board of Directors. For For 5-Jun-2013 Bosch Ltd. AGM To appoint a Director in place of Dr. Steffen Berns For For For For 5-Jun-2013 Bosch Ltd. AGM To appoint a Director in place of Dr. Steffen Berns For For For For For For 5-Jun-2013 Bosch Ltd. AGM To appoint a Director in place of Dr. Steffen Berns For For For For For For 5-Jun-2013 Bosch Ltd. AGM To appoint a Director in place of Dr. Steffen Berns For | | | | | | |
| 5-Jun-2013 DCB BANK Ltd. AGM Appointment of Director Mr. S. Sridhar For For 5-Jun-2013 DCB BANK Ltd. AGM Appointment of Director Mr. Jamal Pradhan For For For 5-Jun-2013 Bosch Ltd. AGM December, 2012 and Statement of Profit and Loss for the year ended on that date and the Report of the Directors and Auditors thereon. 5-Jun-2013 Bosch Ltd. AGM To declare a dividend. For For 5-Jun-2013 Bosch Ltd. AGM To appoint a Director in place of Dr. A. Hieronimus, who retires by rotation and being eligible offers himself for re-appointment. For For 5-Jun-2013 Bosch Ltd. AGM To appoint a Director in place of Mr. B. Steinruecke, who retires by rotation and being eligible offers himself for re-appointment. For For 5-Jun-2013 Bosch Ltd. AGM To approve appintment of Price Waterhouse & Co., Bangalore, Chartered Accountants, (Registration No.007567 S) as Auditors of the Company for the financial year ending 31st December, 2013, to hold office until the conclusion of the next Annual General Meeting on remuneration to be fixed by the Board of Directors. For For For For For S-Jun-2013 Bosch Ltd. AGM To appoint a Director in place of Dr. Steffen Berns For | | | | | | |
| To receive, consider and adopt the audited Balance Sheet as at 31st December, 2012 and Statement of Profit and Loss for the year ended on that date and the Report of the Directors and Auditors thereon. For For S-Jun-2013 Bosch Ltd. AGM To declare a dividend. For For For S-Jun-2013 Bosch Ltd. AGM To appoint a Director in place of Dr. A. Hieronimus, who retires by rotation and being eligible offers himself for re-appointment. For For S-Jun-2013 Bosch Ltd. AGM To appoint a Director in place of Mr. B. Steinruecke, who retires by rotation and being eligible offers himself for re-appointment. For For S-Jun-2013 Bosch Ltd. AGM To appoint a Director in place of Mr. B. Steinruecke, who retires by rotation and being eligible offers himself for re-appointment. For For S-Jun-2013 Bosch Ltd. AGM To approve appintment of Price Waterhouse & Co., Bangalore, Chartered Accountants, (Registration No.007567 S) as Auditors of the Company for the financial year ending 31st December, 2013, to hold office until the conclusion of the next Annual General Meeting on remuneration to be fixed by the Board of Directors. For For For S-Jun-2013 Bosch Ltd. AGM To appoint a Director in place of Dr. Steffen Berns For | 5-Jun-2013 | DCB BANK Ltd. | AGM | Appointment of Director Mr. S. Sridhar | For | For |
| 5-Jun-2013 Bosch Ltd. AGM December, 2012 and Statement of Profit and Loss for the year ended on that date and the Report of the Directors and Auditors thereon. 5-Jun-2013 Bosch Ltd. AGM To declare a dividend. For For For For 5-Jun-2013 Bosch Ltd. AGM To appoint a Director in place of Dr. A. Hieronimus, who retires by rotation and being eligible offers himself for re-appointment. For For For 5-Jun-2013 Bosch Ltd. AGM To appoint a Director in place of Mr. B. Steinruecke, who retires by rotation and being eligible offers himself for re-appointment. For For 5-Jun-2013 Bosch Ltd. AGM To appoint a Director in place of Mr. B. Steinruecke, who retires by rotation and being eligible offers himself for re-appointment. For For 5-Jun-2013 Bosch Ltd. AGM To appoint a Director in place of Dr. Steffen Berns For | 5-Jun-2013 | DCB BANK Ltd. | AGM | | For | For |
| 5-Jun-2013 Bosch Ltd. AGM To declare a dividend. For For For 5-Jun-2013 Bosch Ltd. AGM To appoint a Director in place of Dr. A. Hieronimus, who retires by rotation and being eligible offers himself for re-appointment. For For 5-Jun-2013 Bosch Ltd. AGM To appoint a Director in place of Mr. B. Steinruecke, who retires by rotation and being eligible offers himself for re-appointment. For For 5-Jun-2013 Bosch Ltd. AGM To appoint a Director in place of Mr. B. Steinruecke, who retires by rotation and being eligible offers himself for re-appointment. For For 5-Jun-2013 Bosch Ltd. AGM To appoint a Director in place of Dr. A. Hieronimus, who retires by rotation and being eligible offers himself for re-appointment. For 5-Jun-2013 Bosch Ltd. AGM To appoint a Director in place of Dr. Steffen Berns For 5-Jun-2013 Bosch Ltd. AGM To appoint a Director in place of Dr. Steffen Berns For 5-Jun-2013 Bosch Ltd. AGM To appoint a Director in place of Dr. Steffen Berns For 5-Jun-2013 Bosch Ltd. AGM To appoint a Director in place of Dr. Steffen Berns For 5-Jun-2013 Bosch Ltd. AGM To appoint a Director in place of Dr. Steffen Berns For 5-Jun-2013 Bosch Ltd. | 5-Jun-2013 | Bosch Ltd. | AGM | December, 2012 and Statement of Profit and Loss for the year ended | For | For |
| 5-Jun-2013 Bosch Ltd. AGM rotation and being eligible offers himself for re-appointment. To appoint a Director in place of Mr. B. Steinruecke, who retires by rotation and being eligible offers himself for re-appointment. To appoint a Director in place of Mr. B. Steinruecke, who retires by rotation and being eligible offers himself for re-appointment. To approve appintment of Price Waterhouse & Co., Bangalore, Chartered Accountants, (Registration No.007567 S) as Auditors of the Company for the financial year ending 31st December, 2013, to hold office until the conclusion of the next Annual General Meeting on remuneration to be fixed by the Board of Directors. 5-Jun-2013 Bosch Ltd. AGM To appoint a Director in place of Dr. Steffen Berns For For | 5-Jun-2013 | Bosch Ltd. | AGM | To declare a dividend. | For | For |
| 5-Jun-2013 Bosch Ltd. AGM rotation and being eligible offers himself for re-appointment. To approve appintment of Price Waterhouse & Co., Bangalore, Chartered Accountants, (Registration No.007567 S) as Auditors of the Company for the financial year ending 31st December, 2013, to hold office until the conclusion of the next Annual General Meeting on remuneration to be fixed by the Board of Directors. 5-Jun-2013 Bosch Ltd. AGM To appoint a Director in place of Dr. Steffen Berns For For | 5-Jun-2013 | Bosch Ltd. | AGM | rotation and being eligible offers himself for re-appointment. | For | For |
| To approve appintment of Price Waterhouse & Co., Bangalore, Chartered Accountants, (Registration No.007567 S) as Auditors of the Company for the financial year ending 31st December, 2013, to hold office until the conclusion of the next Annual General Meeting on remuneration to be fixed by the Board of Directors. 5-Jun-2013 Bosch Ltd. AGM To appoint a Director in place of Dr. Steffen Berns For For | 5-Jun-2013 | Bosch Ltd. | AGM | | For | For |
| 5-Jun-2013 Bosch Ltd. AGM To appoint a Director in place of Dr. Steffen Berns For For | | | AGM | To approve appintment of Price Waterhouse & Co., Bangalore, Chartered Accountants, (Registration No.007567 S) as Auditors of the Company for the financial year ending 31st December, 2013, to hold office until the conclusion of the next Annual General Meeting | | For |
| 5-Jun-2013 Bosch Ltd. AGM To appoint a Director in place of Mr. Soumitra Bhattacharya For For | | | | To appoint a Director in place of Dr. Steffen Berns | For | For |



| Meeting Date | Company Name | Type of Meeting [AGM/EGM/ Court Convened (CRT)/Postal Ballot (PB)] | Resolution/Proposal | Management recommen- dation | Vote (For / Against / Abstain) |
|----------------------------|---------------------------------------------------|--------------------------------------------------------------------------------|--------------------------------------------------------------------------------------------------------------------------------------------------------------------------------------------------------------------------------------------------------------------------------------------------------------------------------------------------------------------------------------------------------------------------------------------------------------------------------------------------------------------------------------------------------------------------------------------------------|-----------------------------------|--------------------------------------|
| 5-Jun-2013 | Bosch Ltd. | AGM | To appoint a Director in place of Mr. Bhaskar Bhat | For | For |
| 5-Jun-2013 | Bosch Ltd. | AGM | To approve under the provisions of Sections 198, 269, 309 and other applicable provisions, if any, of the Companies Act, 1956, read with Schedule XIII to the said Act and pursuant to Article 72 and 105 of the Articles of Association of the Company, appointment of Dr. Steffen Berns as Managing Director of the Company for a period of 4 years from 01.01.2013 to 31.12.2016 and for the payment of remuneration as set out in the Agreement dated 07.12.2012 entered into between the Company and Dr. Steffen Berns. | For | For |
| 5-Jun-2013 | Bosch Ltd. | AGM | To approve under the provisions of Sections 198, 269, 309 and other applicable provisions, if any, of the Companies Act, 1956, read with Schedule XIII to the said Act and pursuant to Article 72 and 105 of the Articles of Association of the Company, appointment of Mr. Soumitra Bhattacharya as Joint Managing Director of the Company for a period of 4 years from 01.01.2013 to 31.12.2016 and for the payment of remuneration as set out in the Agreement dated 07.12.2012 entered into between the Company and Mr. Soumitra Bhattacharya | | For |
| 5-Jun-2013 | Bosch Ltd. | AGM | To approve under the provisions of sections 309, 314 and other applicable provisions, if any, of the Companies Act, 1956, Mr. V.K. Viswanathan, Non-Executive Director and Vice Chairman of the Company, who possesses the requisite qualifications for practice of the profession, be and is hereby appointed as Management Consultant of the Company for a period of nine months from 01.01.2013 to 30.09.2013 on the terms of the consultancy agreement dated 07.01.2013 entered into between the Company and Mr. V.K. Viswanathan. | For | For |
| 6-Jun-2013 | Reliance Industries Ltd. | AGM | Adoption of Accounts, Reports of the Board of Directors and Auditors | For | For |
| 6-Jun-2013 | Reliance Industries Ltd. | AGM | Declaration of Dividend on Equity Shares | For | For |
| 6-Jun-2013 | Reliance Industries Ltd. | AGM | Re-appointment of the following Directors retiring by rotation:Shri Mahesh P. Modi | For | For |
| | Reliance Industries Ltd. | AGM | To appoint Dr. Dharam Vir Kapur as Director | For | For |
| | Reliance Industries Ltd. | AGM | To appoint Dr. Raghunath A. Mashelkar as Director | For | For |
| | Reliance Industries Ltd. Reliance Industries Ltd. | AGM AGM | To appoint Shri Pawan Kumar Kapil as Director Appointment of Auditors | For For | For For |
| | Reliance Industries Ltd. | AGM | Commission to Non-Executive Directors | For | For |
| 10-Jun-2013 | Future Retail Ltd. | CRT | Scheme of amalgamation | For | For |
| 10-Jun-2013 | Strides Arcolab Ltd. | AGM | To consider and adopt the Profit and Loss account for the year ended December 31, 2012, the Balance Sheet as at that date and the Reports of the Auditors and Directors thereon. | For | For |
| 10-Jun-2013 | Strides Arcolab Ltd. | AGM | To declare dividend on equity shares. | For | For |
| 10-Jun-2013 | Strides Arcolab Ltd. | AGM | To elect a Director in place of Mr. Deepak Vaidya, who retires by rotation and being eligible, offers himself for re-election. | For | For |
| 10-Jun-2013 | Strides Arcolab Ltd. | AGM | To elect a Director in place of Mr. M R Umarji, who retires by rotation and being eligible, offers himself for re-election. | For | For |
| 10-Jun-2013 | Strides Arcolab Ltd. | AGM | To appoint Deloitte Haskins & Sells, Chartered Accountants, Bangalore as Statutory Auditors of the Company and to authorise the Board of Directors/Audit Committee to fix their remuneration. | For | For |
| 10-Jun-2013 | Strides Arcolab Ltd. | AGM | To consider and, if thought fit, to pass with or without modification(s), the following resolution as a Special Resolution: - Mr. Mohana Kumar Pillai, who is a relative of Mr. Arun Kumar, Managing Director of the Company, to hold an office or place of profit under the Company as CEO - Pharma | For | For |
| 10-Jun-2013 | Strides Arcolab Ltd. | AGM | Appointment of Mr. Mohana Kumar Pillai as CEO - Pharma | For | For |
| 14-Jun-2013 | JM Financial Ltd. | EGM | To offer, issue and allot, on a preferential basis, up to 23,293,878 warrants ("Warrants") to the investors with a right to them to apply for and get allotted one equity share ("Equity Share") of the face value of ₹ 1/- (Rupee One only) each for every Warrant held by them within a period of 18 (Eighteen) months from the date of allotment of Warrants at ₹ 19.05 (Rupees Nineteen and Paise Five only) per Equity Share as determined in accordance with the SEBI Regulations and upon such other terms and conditions as may be deemed appropriate by the Board at its absolute discretion. | For | For |
| 15-Jun-2013 | Infosys Ltd. | AGM | Adoption of Accounts, Reports of the Board of Directors and Auditors | For | For |
| 15-Jun-2013 | Infosys Ltd. | AGM | Declaration of Dividend on Equity Shares | For | For |
| 15-Jun-2013 | | AGM | Re-appointment of S D Shibulal | For | For |
| 15-Jun-2013 15-Jun-2013 | Infosys Ltd. | AGM | Re-appointment of Srinath Batni | For | For |
| 15-Jun-2013 15-Jun-2013 | | AGM AGM | Re-appointment of Deepak M Re-appointment of Omkar Goswami | For For | For For |
| 15-Jun-2013 | Infosys Ltd. | AGM | Re-appointment of Seshasyee | For | For |
| 15-Jun-2013 | Infosys Ltd. | AGM | Re-appointment of auditors | For | For |



| Meeting Date | Company Name | Type of Meeting [AGM/EGM/ Court Convened (CRT)/Postal Ballot (PB)] | Resolution/Proposal | Management recommen- dation | Against / Abstain) |
|-----------------|----------------------|--------------------------------------------------------------------------------|-----------------------------------------------------------------------------------------------------------------------------------------------------------------------------------------------------------------------------------------------------------------------------------------------------------------------------------------------------------------------------------|-----------------------------------|-----------------------|
| 15-Jun-2013 | | AGM | Appointment of Leo Puri as Director | For | For |
| 15-Jun-2013 | i ' | AGM | Appointment of Mr. N.R. Narayan Murthy as director Scheme of amalgamation of Future Value Retail Ltd. with Future | For | For |
| 16-Jun-2013 | Future Retail Ltd. | PB | Retail Ltd. and their respective shareholders and creditors | For | For |
| 21-Jun-2013 | State Bank of India | AGM | Balance Sheet and P&L adoption | For | For |
| 24-Jun-2013 | ICICI Bank Ltd. | AGM | To receive, consider and adopt the audited Profit and Loss Account for the financial year ended March 31, 2013 and Balance Sheet as at that date together with the Reports of the Directors and the Auditors. | | For |
| 24-Jun-2013 | ICICI Bank Ltd. | AGM | To declare dividend on preference shares. | For | For |
| 24-Jun-2013 | ICICI Bank Ltd. | AGM | To declare dividend on equity shares. | For | For |
| 24-Jun-2013 | ICICI Bank Ltd. | AGM | To appoint a director in place of Mr. K. V. Kamath, who retires by rotation and, being eligible, offers himself for re-appointment. | FOr | For |
| 24-Jun-2013 | ICICI Bank Ltd. | AGM | To appoint a director in place of Dr. Tushaar Shah, who retires by rotation and, being eligible, offers himself for re-appointment. | For | For |
| 24-Jun-2013 | ICICI Bank Ltd. | AGM | To appoint a director in place of Mr. Rajiv Sabharwal, who retires by rotation and, being eligible, offers himself for re-appointment. | For | For |
| 24 lun 2012 | ICICI Book Ltd | ACM | Appointment of M/s. S. R. Batliboi & Co. LLP, Chartered Accountants | Гои | Гои |
| 24-Jun-2013 | ICICI Bank Ltd. | AGM | (registration No. 301003E), as statutory auditors of the Company. | FOI | For |
| 24-Jun-2013 | ICICI Bank Ltd. | AGM | To authorise the Board of Directors of the Company to appoint branch auditors, as and when required, in consultation with the statutory auditors, to audit the accounts in respect of the Company's branches/offices in India and abroad and to fix their terms and conditions of appointment and remuneration. | For | For |
| | ICICI Bank Ltd. | AGM | Appointment of Mr. Dileep Choksi as a Director | For | For |
| 24-Jun-2013 | ICICI Bank Ltd. | AGM | Appointment of Mr. K. V. Kamath as a Director | For | For |
| 24-Jun-2013 | ICICI Bank Ltd. | AGM | To approve revision in remuneration of Ms. Chanda Kochhar, Managing Director & CEO | For | For |
| 24-Jun-2013 | ICICI Bank Ltd. | AGM | To approve revision in remuneration of Mr. N. S. Kannan, Executive Director & Chief Financial Officer | For | For |
| 24-Jun-2013 | ICICI Bank Ltd. | AGM | To approve revision in remuneration of Mr. K. Ramkumar, Executive Director | For | For |
| 24-Jun-2013 | ICICI Bank Ltd. | AGM | To approve revision in remuneration of Mr. Rajiv Sabharwal, Executive Director | FOI | For |
| 24-Jun-2013 | Ashoka Buildcon Ltd. | AGM | To receive, consider and adopt the Balance Sheet as at 31st that date along with the reports of the Board of Directors and Auditors thereon. | | For |
| 24-Jun-2013 | Ashoka Buildcon Ltd. | AGM | Final Dividend | For | For |
| 24-Jun-2013 | Ashoka Buildcon Ltd. | AGM | To appoint a Director in place of Mr. Sharadchandra Abhyankar, who retires by rotation and being eligible offers himself for reappointment. | For | For |
| 24-Jun-2013 | Ashoka Buildcon Ltd. | AGM | To appoint a Director in place of Mr. Michael Pinto who retires by rotation and being eligible offers himself for Re-appointment. | For | For |
| 24-Jun-2013 | Ashoka Buildcon Ltd. | AGM | Statutiory auditors appointment | For | For |
| 24-Jun-2013 | Ashoka Buildcon Ltd. | AGM | To appoint Mr. Gyan Chand Daga, as a Director of the Company, liable to retire by rotation. | FOr | For |
| 24-Jun-2013 | Ashoka Buildcon Ltd. | AGM | Appointment of Mrs. Astha Ashish Katariya, Daugther-in-Law of Mr. Ashok Katariya as Deputy General Manager- (Accounts), of the Company. | | For |
| 24-Jun-2013 | Ashoka Buildcon Ltd. | AGM | Appointment of Mr. Aditya Satish Parakh, son of Mr. S. D. Parakh as Sr. Manager- (Business Monitoring), of the Company. | FOI | For |
| 24-Jun-2013 | Ashoka Buildcon Ltd. | AGM | Revision of the remuneration to Mr. Ashok Motilal Katariya, Whole Time Director, designated as the Chairman. | For | For |
| 24-Jun-2013 | Ashoka Buildcon Ltd. | AGM | Revision of the remuneration to Mr. Satish Dhondulal Parakh, Managing Director. | For | For |
| 24-Jun-2013 | Ashoka Buildcon Ltd. | AGM | Revision of the remuneration to Mr. Sanjay Prabhakar Londhe, Whole Time Director. | For | For |
| 24-Jun-2013 | Ashoka Buildcon Ltd. | AGM | Re-classification into 1,71,00,000 Equity Shares of ₹ 10/- each and the existing Clause V of the Management of Association of the Company be and is hereby altered and substituted by new Clause V. | | For |
| 24-Jun-2013 | Ashoka Buildcon Ltd. | AGM | Sub-division of Equity Shares of the Company, including Paidup shares, such that, each existing fully paid-up of 5,26,51,030 Equity Shares of nominal value of ₹10/- each be sub-divided into 10,53,02,060 Equity Shares of nominal value ₹ 5/- each and consequently, the authorized share capital of ₹ 81,10,00,000/-would comprise of 16,22,00,000 Equity Shares of ₹ 5/-each. | For | For |
| 24-Jun-2013 | Ashoka Buildcon Ltd. | AGM | Alteration and Subsituition of the existing Clause V of the | For | For |
| | Ashoka Buildcon Ltd. | AGM | Memorandum of the Association of the Company. To capitalise an amount of ₹ 26,32,55,150/- standing to the credit of the Company's Securities Premium Account/General Reserve / Profit and Loss accounts as are permissible to be utilized for the purpose, not exceeding 5,26,51,030 Equity Share of ₹ 5/- each in the capital of the Company. | For | For |



| Meeting Date | Company Name | Type of Meeting [AGM/EGM/ Court Convened (CRT)/Postal Ballot (PB)] | Resolution/Proposal | Management recommen- dation | Vote (For / Against / Abstain) |
|-----------------|----------------------|--------------------------------------------------------------------------------|----------------------------------------------------------------------------------------------------------------------------------------------------------------------------------------------------------------------------------------------------------------------------------------------------------------------------------------------------------------------------------------------------------------------------------------------------------------------------------------------------------------------------------------------------------------------------------------------------------------------------------------------------------------------------------------------------------------------------------------------------------------------|-----------------------------------|--------------------------------------|
| 24-Jun-2013 | Ashoka Buildcon Ltd. | AGM | To suitably amend the existing Employee Stock Option Scheme of the Company provided in the explanatory statement annexed to this notice, as per the applicable laws, guidelines, regulations and subject to necessary approvals as may be required. | For | For |
| 25-Jun-2013 | ING Vysya Bank Ltd. | AGM | To receive, consider and adopt the Balance Sheet as at March 31, 2013, Profit and Loss Account for the year ended on that date together with the Auditors' Report thereon and the Directors' Report attached thereto for that year. | For | For |
| 25-Jun-2013 | ING Vysya Bank Ltd. | AGM | To declare a dividend on equity shares for the year ended March 31, 2013. | For | For |
| 25-Jun-2013 | ING Vysya Bank Ltd. | AGM | To appoint a Director in place of Mr. Richard Cox who retires by rotation and being eligible, offers himself for | For | For |
| 25-Jun-2013 | ING Vysya Bank Ltd. | AGM | To appoint a Director in place of Mr. Meleveetil Damodaran who retires by rotation and being eligible, offers himself for reappointment. | For | For |
| 25-Jun-2013 | ING Vysya Bank Ltd. | AGM | To appoint a Director in place of Mr. Vikram Talwar who retires by rotation and being eligible, offers himself for re-appointment. | For | For |
| 25-Jun-2013 | ING Vysya Bank Ltd. | AGM | To re-appoint M/s BSR & Co., Chartered Accountants, as the Auditors of the Bank and authorize the Board of Directors to fix their remuneration. | For | For |
| 25-Jun-2013 | ING Vysya Bank Ltd. | AGM | Appointment of Mr. Sanjeev Aga as Director | For | For |
| 25-Jun-2013 | ING Vysya Bank Ltd. | AGM | To create, issue, offer or allot such number of stock options, to or for the benefit of such person or persons as are in the permanent employment of the Bank, including any Directors of the Bank, whether whole-time or otherwise, as may be decided by the Board of Directors, at any time, as are convertible into not more than 7,500,000 equity shares of the Bank under an Employee Stock Option Scheme titled "ESOS 2013", in one or more tranches and on such terms and conditions as the Board of Directors may decide; each stock option shall be convertible into one equity share (of a face value of ₹ 10/- per share) of the Bank | For | For |
| 25-Jun-2013 | ING Vysya Bank Ltd. | AGM | To create, issue, offer or allot such number of stock options, to or for the benefit of such person or persons as are in the permanent employment of any subsidiary companies of the Bank including any Directors of the Companies, whether whole-time or otherwise, as may be decided by the Board of Directors, at any time, as are convertible into not more than 7,500,000 equity shares of the Bank under an Employee Stock Option Scheme titled "ESOS 2013", in one or more tranches and on such terms and conditions as the Board of Directors may decide; each stock option shall be convertible into one equity share (of a face value of ₹ 10/- per share) of the Bank. | For | For |
| 25-Jun-2013 | ING Vysya Bank Ltd. | AGM | To create, offer, issue and allot (including with provisions for reservation on firm and/or competitive basis of such part of issue and for such categories of persons including employees of the Bank as may be permitted), with or without a green shoe option, either in India or in the course of international offering(s) in one or more foreign markets such number of equity shares of the Bank ("Equity Shares"), Global Depository Receipts ("GDRs"), Foreign Currency Convertible Bonds ("FCCBs"), and/or any other financial instruments, convertible into Equity Shares, to any eligible person, as may be decided by the Board in its discretion and permitted under applicable laws, up to 30,000,000 Equity Shares or Securities equivalent thereto. | | For |
| 25-Jun-2013 | ING Vysya Bank Ltd. | AGM | To approve re-appointment of Mr. Shailendra Bhandari as Managing Director and Chief Executive Officer of ING Vysya Bank Limited, for a period of three years with effect from August 5, 2012 as approved by the Reserve Bank of India under Section 35B of the Banking Regulation Act, 1949, vide its letter No. DBOD No.1710/08.57.001/2012-13 dated July 31, 2012, at the remuneration to be advised by RBI in due course | For | For |
| 26-Jun-2013 | CMC Ltd. | AGM | Adoption of Accounts, Reports of the Board of Directors and Auditors | For | For |
| 26-Jun-2013 | | AGM | Declaration of Dividend on Equity Shares | For | For |
| 26-Jun-2013 | | AGM | To appoint Director- S. Ramadorai | For | For |
| 26-Jun-2013 | | AGM | To appoint Director- Kalpana Morparia | For | For |
| 26-Jun-2013 | | AGM | Statutiory auditors appointment | For | For |
| 26-Jun-2013 | | AGM | To appoint Director- S. Ananth | For | For |
| 26-Jun-2013 | | AGM | To appoint Director - Ashok Sinha | For | For |
| 26-Jun-2013 | CMC Ltd. | AGM | To appoint Director- Ramanan | For | For |
| | Union Bank of India | AGM | Adoption of Accounts, Reports of the Board of Directors and Auditors | FOr | Abstain |
| 26-Jun-2013 | Union Bank of India | AGM | Declaration of Dividend on Equity Shares | For | Abstain |



| Meeting Date | Company Name | Type of Meeting [AGM/EGM/ Court Convened (CRT)/Postal Ballot (PB)] | Resolution/Proposal | Management recommen- dation | Vote (For / Against / Abstain) |
|----------------------|---------------------------------------------------------------|--------------------------------------------------------------------------------|----------------------------------------------------------------------------------------------------------------------------------------------------------------------------------------------------------------------------------------------------------------------------------------------------------------------|-----------------------------------|--------------------------------------|
| 27-Jun-2013 | HDFC Bank Ltd. | AGM | To receive, consider and adopt the audited Balance Sheet as at March 31, 2013, Profit and Loss Account for the year ended on that date and reports of the Board of Directors and Auditors thereon. | For | For |
| 27-Jun-2013 | HDFC Bank Ltd. | AGM | To declare a dividend on equity shares. | For | For |
| 27-Jun-2013 | HDFC Bank Ltd. | AGM | To appoint a Director in place of Mr. Bobby Parikh, who retires by rotation and, being eligible, offers himself for re-appointment. | For | For |
| 27-Jun-2013 | HDFC Bank Ltd. | AGM | To appoint a Director in place of Mr. A. N. Roy, who retires by rotation and, being eligible, offers himself for re-appointment. | For | For |
| 27-Jun-2013 | HDFC Bank Ltd. | AGM | To approve appointment of M/s. BSR & Co., Chartered Accountants as the Auditors of the Bank to hold office from the conclusion of this Annual General Meeting until the conclusion of the next Annual General Meeting, at an annual remuneration of ₹ 1,05,60,000/- | For | For |
| | HDFC Bank Ltd. | AGM | To approve appointment of Mr. Vijay Merchant as Director of the Bank | FOI | For |
| | HDFC Bank Ltd. | AGM | To grant ESOS to the employers of the company | For | For |
| | HDFC Bank Ltd. Indusind Bank Ltd. | AGM AGM | Re-appointment of Mr. Paresh Sukthankar as executive director To consider and adopt the Balance Sheet as at March 31, 2013 and the Profit and Loss Account for the year ended March 31, 2013 together with the Reports of the Directors and Auditors thereon. | For For | For For |
| 28-Jun-2013 | Indusind Bank Ltd. | AGM | To declare Dividend for the year. | For | For |
| 28-Jun-2013 | Indusind Bank Ltd. | AGM | To appoint a Director in place of Mr. S. C. Tripathi, who retires by rotation and, being eligible, offers himself for re-appointment. | For | For |
| 28-Jun-2013 | Indusind Bank Ltd. | AGM | To appoint a Director in place of Dr. T. T. Ram Mohan, who retires by rotation and, being eligible, offers himself for reappointment. | For | For |
| 28-Jun-2013 | Indusind Bank Ltd. | AGM | Approval of M/s B S R & Co., Chartered Accountants, Mumbai, ICAl Registration No.042554 / Firm's Registration No.101248W, as the Statutory Auditors of the Bank | For | For |
| 28-Jun-2013 | Indusind Bank Ltd. | AGM | To the approve re-appointment of Mr. R. Seshasayee as Part-time Chairman of the Bank, not subject to retirement by rotation, for a further period of two years, w.e.f. July 24, 2013, on such terms and conditions as may be approved by the Reserve Bank of India. | FOR | For |
| 28-Jun-2013 | Indusind Bank Ltd. | AGM | To approve Re-appointment of Mr. Romesh Sobti as Managing Director and CEO | For | For |
| 28-Jun-2013 | Tata Consultancy Services Ltd. | AGM | To receive, consider and adopt the Audited Statement of Profit and Loss for the year ended March 31, 2013 and the Balance Sheet as at that date together with the Reports of the Board of Directors and the Auditors thereon. | For | For |
| 28-Jun-2013 | Tata Consultancy Services Ltd. | AGM | To confirm the payment of Interim Dividends on Equity Shares for the financial year 2012-13 and to declare a Final Dividend on Equity Shares for the financial year 2012-13. | For | For |
| 28-Jun-2013 | Tata Consultancy Services Ltd. | AGM | To declare Dividend on Redeemable Preference Shares for the financial year 2012-13. | For | For |
| 28-Jun-2013 | Tata Consultancy Services Ltd. | AGM | To appoint a Director in place of Dr. Vijay Kelkar, who retires by rotation, and being eligible offers himself for re-appointment. | FOI | For |
| 28-Jun-2013 | Tata Consultancy Services Ltd. | AGM | To appoint a Director in place of Mr. Ishaat Hussain, who retires by rotation, and being eligible offers himself for re-appointment. | For | For |
| | Tata Consultancy Services Ltd. | AGM | To appoint a Director in place of Mr. Aman Mehta, who retires by rotation, and being eligible offers himself for re-appointment. | For | For |
| | Tata Consultancy Services Ltd. Tata Consultancy Services Ltd. | AGM AGM | To appoint Auditors and fix their remuneration. Revision in terms of remuneration of Mr. N. Chandrasekaran, Chief Executive Officer and Managing Director | For For | For For |
| 28-Jun-2013 | Tata Consultancy Services Ltd. | AGM | Re-appointment of Mr. S. Mahalingam as Chief Financial Officer land Executive Director of the Company until his retirement | For | For |
| 28-Jun-2013 | Tata Consultancy Services Ltd. | AGM | Appointment of Branch Auditors | For | For |
| 29-Jun-2013 | Punjab National Bank | AGM | To discuss, approve and adopt the Audited Balance Sheet and Profit & Loss Account of the Bank for the year ended 31st March, 2013, the Report of the Board of Directors on the working and activities of the Bank for the period covered by the Accounts and the Auditors' Report on the Balance Sheet and Accounts. | For | For |
| | Punjab National Bank | AGM | To declare Annual Dividend on Equity Shares for the Financial Year 2012-13. | For | For |
| 1-Jul-13 | NIIT Technologies Ltd. | AGM | Adoption of Accounts | For | For |
| 1-Jul-13 1-Jul-13 | NIIT Technologies Ltd. NIIT Technologies Ltd. | AGM | Declaration of Dividend Re-appointment of Mr. Vijay K Thandani as Director | For | For |
| 1-Jul-13 | NIIT Technologies Ltd. | AGM AGM | Re-appointment of Mr. Vijay K. Inandani as Director Re-appointment of Mr. Amit Sharma as Director Re-appointment of M/s Price Waterhouse, Chartered Accountants | For For | For For |
| 1-Jul-13 | NIIT Technologies Ltd. | AGM | as Auditors | FUI | For |
| 2-Jul-13 2-Jul-13 | Tata Coffee Ltd. Tata Coffee Ltd. | AGM AGM | Adoption of accounts Declaration of dividend | For For | For For |
| 2-Jul-13 2-Jul-13 | Tata Coffee Ltd. | AGM | Appointment of Mr. R. K. Krishna Kumar as director | For | For |
| 2-Jul-13 | Tata Coffee Ltd. | AGM | Appointment of Prof Arun Monappa as director | For | For |
| 2-Jul-13 | Tata Coffee Ltd. | AGM | Retirement of Mr. U. Mahesh Rao as director | For | For |
| 2-Jul-13 | Tata Coffee Ltd. Tata Coffee Ltd. | AGM | Appointment of auditors Appointment of Mr. Harish Bhat as director | For | For |
| 2-Jul-13 2-Jul-13 | Tata Coffee Ltd. | AGM AGM | Appointment of Mr. Harish Bhat as director Appointment of Mr. Hameed Hug as MD | For For | For For |



| Meeting Date | Company Name | Type of Meeting [AGM/EGM/ Court Convened (CRT)/Postal Ballot (PB)] | Resolution/Proposal | Management recommen- dation | Vote (For / Against / Abstain) |
|------------------------|---------------------------------------------------------------|--------------------------------------------------------------------------------|---------------------------------------------------------------------------------------------------------------------------------------------------------------------------------------------------------------|-----------------------------------|--------------------------------------|
| 3-Jul-13 | Jaiprakash Associates Ltd. | РВ | To provide security to the lenders of Jaypee Karcham Wangtoo Hydero Electric Project, a division of Jaiprakash Power Ventures Limited | For | For |
| 3-Jul-13 | Jaiprakash Associates Ltd. | PB | To create security by way of pledge of equity shares of Jaypee Infratech Limited (JIL), a subsidiary of the Company, held by the Company and also to provide undertakings and guarantee to the lenders of JIL | For | For |
| 5-Jul-13 | Havells India Ltd. | AGM | Adoption of Accounts | For | For |
| 5-Jul-13 | Havells India Ltd. | AGM | Declaration of dividend | For | For |
| 5-Jul-13 | Havells India Ltd. | AGM | Re-appointment of Mr. Surender Kumar Tuteja as Director | For | For |
| 5-Jul-13 | Havells India Ltd. | AGM | Re-appointment of Dr. Adarsh Kishore as Director | For | For |
| 5-Jul-13 | Havells India Ltd. | AGM | Re-appointment of M/s V. R. Bansal & Associates, Chartered Accountants and M/s S. R. Batliboi & Co, LLP, Chartered Accountants as Auditors | For | For |
| 5-Jul-13 | Havells India Ltd. | AGM | Re-appointment of Mr. Qimat Rai Gupta as Chairman & MD for 5 years effective 01.04.2014 | For | For |
| 5-Jul-13 | Havells India Ltd. | AGM | Re-appointment of Mr. Anil Rai Gupta as Joint MD for 5 years effective 01.04.2014 | For | For |
| 5-Jul-13 | Havells India Ltd. | AGM | To vary the terms of remuneration of Mr. Rajesh Gupta, Wholetime Director (Finance) | For | For |
| 5-Jul-13 | Sobha Developers Ltd. | AGM | Adoption of Accounts | For | For |
| 5-Jul-13 | Sobha Developers Ltd. | AGM | Declaration of dividend | For | For |
| 5-Jul-13 | Sobha Developers Ltd. | AGM | Re-appointment of Dr. S. K. Gupta as Director | For | For |
| 5-Jul-13 5-Jul-13 | Sobha Developers Ltd. Sobha Developers Ltd. | AGM AGM | Re-appointment of Mr. R. V. S. Rao as Director Appointment of M/s S. R. Batliboi & Associates LLP, Chartered | For For | For For |
| 6-Jul-13 | Jaiprakash Power Ventures Ltd. | AGM | Accountants as Auditors Adoption of Accounts | For | For |
| 6-Jul-13 | Jaiprakash Power Ventures Ltd. | AGM | Re-appointment of Mr. A. K. Goswami as Director | For | For |
| 6-Jul-13 | Jaiprakash Power Ventures Ltd. | AGM | Re-appointment of Mr. R. N. Goswann as Director | For | For |
| 6-Jul-13 | Jaiprakash Power Ventures Ltd. | AGM | Re-appointment of Mr. S. C. Bhargava as Director | For | For |
| 6-Jul-13 | Jaiprakash Power Ventures Ltd. | AGM | Re-appointment of Mr. Suren Jain as Director | For | For |
| 6-Jul-13 | Jaiprakash Power Ventures Ltd. | AGM | Re-appointment of Mr. Praveen Kumar Singh as Director | For | For |
| 6-Jul-13 | Jaiprakash Power Ventures Ltd. | AGM | Re-appointment of Lt. Gen. (Retd.) Ravindra Mohan Chadha as Director | For | For |
| 6-Jul-13 | Jaiprakash Power Ventures Ltd. | AGM | Appointment of M/s R Nagpal Associates, Chartered Accountants as Auditors | For | For |
| 6-Jul-13 | Jaiprakash Power Ventures Ltd. | AGM | Re-appointment of Mr. Suresh Chandra as Wholetime Director | For | For |
| 6-Jul-13 | Jaiprakash Power Ventures Ltd. | AGM | To create Securities in favor of lenders | For | For |
| 6-Jul-13 6-Jul-13 | Jaiprakash Power Ventures Ltd. Jaiprakash Power Ventures Ltd. | AGM AGM | To raise Funds upto an aggregate of ₹ 2500 crores Appointment to hold a office or place of profit by Mr. D. P. Goyal, | <u>For</u> | For For |
| | KPIT Cummins Infosystems | | Non-Executive Director | | |
| 12-Jul-13 12-Jul-13 | KPIT Cummins infosystems KPIT Cummins Infosystems | AGM AGM | Adoption of accounts Declaration of dividend | For For | For For |
| 12-Jul-13 | KPIT Cummins Infosystems | AGM | Appointment of Mr. Anant Talauticar as director | For | For |
| 12-Jul-13 | KPIT Cummins Infosystems | AGM | Appointment of Mr. Amit Kalyani as director | For | For |
| 12-Jul-13 | KPIT Cummins Infosystems | AGM | Appointment of M/s B S R & Co, chartered accountants as auditors | For | For |
| 12-Jul-13 | KPIT Cummins Infosystems | AGM | Appointment of Mr. Sanjay Kukreja as director | For | For |
| 12-Jul-13 | KPIT Cummins Infosystems | AGM | Appointment of Mr. B V R Subbu as director To change the name of the company from KPIT CUMMINS | For | For |
| 12-Jul-13 12-Jul-13 | KPIT Cummins Infosystems KPIT Cummins Infosystems | AGM AGM | INFOSYSTEMS Ltd. to KPIT TECHNOLOGIES LTD Alteration of AOA | For | For For |
| 12-Jul-13 12-Jul-13 | KPIT Cummins Infosystems | AGM | To grant ESOS 2013 to the employees of the company and its subsidiaries | For | For |
| 13-Jul-13 | Sun Pharmaceuticals Industries Ltd. | PB | To increase the authorised Share Capital from ₹ 1,500,000,000 to ₹ 3,000,000,000 | For | For |
| 13-Jul-13 | Sun Pharmaceuticals Industries Ltd. | PB | Alteration of MOA | For | For |
| 13-Jul-13 | Sun Pharmaceuticals Industries Ltd. | PB | Alteration of AOA | For | For |
| 13-Jul-13 | Sun Pharmaceuticals Industries Ltd. | PB | To issue bonus in the ratio of 1:1 | For | For |
| 15-Jul-13 | Tata Global Beverages Ltd. | AGM | Adoption of Accounts | For | For |
| 15-Jul-13 | Tata Global Beverages Ltd. | AGM | Declaration of Dividend | For | For |
| 15-Jul-13 | Tata Global Beverages Ltd. | AGM | Re-appointment of Mr. F. K. Kavarana as Director | For | For |
| 15-Jul-13 | Tata Global Beverages Ltd. | AGM | Re-appointment of Mrs. Ranjana Kumar as Director | For | For |
| 15-Jul-13 | Tata Global Beverages Ltd. | AGM | Re-appointment of Mrs. Mallika Srinivasan as Director | For | For |
| 15-Jul-13 | Tata Global Beverages Ltd. | AGM | Appointment of Auditors | For | For |
| 15-Jul-13 15-Jul-13 | Tata Global Beverages Ltd. Tata Global Beverages Ltd. | AGM | Appointment of Mr. L. Krishnakumar as a Director Appointment of Mr. S. Santhanakrishnan as a Director | For | For |
| 15-Jul-13 15-Jul-13 | Tata Global Beverages Ltd. | AGM AGM | Appointment and remuneration of Mr. L. Krishnakumar as | For For | For For |
| 15-Jul-13 | Tata Global Beverages Ltd. | AGM | Wholetime Executive Director Revision in terms of remuneration of Mr. Harish Bhat, Managing Director | For | For |
| 15-Jul-13 | Tata Global Beverages Ltd. | AGM | Revision in terms of remuneration of Mr. Ajoy Misra, Wholetime | For | For |



| Meeting Date | Company Name | Type of Meeting [AGM/EGM/ Court Convened (CRT)/Postal Ballot (PB)] | | Management recommen- dation | Vote (For / Against / Abstain) |
|------------------------|---------------------------------------------------|--------------------------------------------------------------------------------|----------------------------------------------------------------------------------------------------------------------------------------------------------------------------------------------------------------------------------|-----------------------------------|--------------------------------------|
| 15-Jul-13 | Oberoi Realty Ltd. | AGM | Adoption of Accounts | For | For |
| 15-Jul-13 | Oberoi Realty Ltd. | AGM | Declaration of dividend | For | For |
| 15-Jul-13 | Oberoi Realty Ltd. | AGM | Re-appointment of Mr. T. P. Ostwal as Director | For | For |
| 15-Jul-13 | Oberoi Realty Ltd. | AGM | Re-appointment of M/s P. Raj & Co, Chartered Accountants as Auditors | For | For |
| 16-Jul-13 | Sabero Organics Gujarat Ltd. | AGM | Adoption of Accounts | For | For |
| 16-Jul-13 | Sabero Organics Gujarat Ltd. | AGM | Re-appointment of Mr. Jayesh Gandhi as Director | For | For |
| 16-Jul-13 | Sabero Organics Gujarat Ltd. | AGM | Re-appointment of Mr. Sujal Shah as Director | For | For |
| 16-Jul-13 | Sabero Organics Gujarat Ltd. | AGM | Appointment of M/s Deloitte Haskins & Sells as Auditors | For | For |
| 16-Jul-13 16-Jul-13 | Exide Industries Ltd. Exide Industries Ltd. | AGM AGM | Adoption of Accounts Declaration of dividend | For For | For For |
| 16-Jul-13 | Exide Industries Ltd. | AGM | Re-appointment of Mr. S. B. Raheja as a Director | For | For |
| 16-Jul-13 | Exide Industries Ltd. | AGM | Re-appointment of Ms. Mona N. Desai as a Director | For | For |
| 16-Jul-13 | Exide Industries Ltd. | AGM | Appointment of Auditors and fix their remunertion | For | For |
| 16-Jul-13 | Exide Industries Ltd. | AGM | Appointment of Mr. Sudhir Chand as Director | For | For |
| 16-Jul-13 | Exide Industries Ltd. | AGM | Appointment of Mr. P. K. Kataky as Managing Director for 3 years with effect from 1.5.2013 | For | For |
| 16-Jul-13 | Exide Industries Ltd. | AGM | Appointment of Mr. G. Chatterjee as Joint Managing Director for 3 years with effect from 1.5.2013 | FOr | For |
| 16-Jul-13 | Exide Industries Ltd. | AGM | Appointment of Mr. A. K. Mukherjee as Director - Finance and CFO with effect from 1.5.2013 | For | For |
| 16-Jul-13 | Exide Industries Ltd. | AGM | Appointment of Mr. Nadeem Kazim as Director - HR & Personnel with effect from 1.5.2013 | For | For |
| 16-Jul-13 | Exide Industries Ltd. | AGM | Appointment of Mr. Subir Chakraborty as Director - Industrial with effect from 1.5.2013 for 5 years | FOr | For |
| 16-Jul-13 | Exide Industries Ltd. | AGM | Payment of remuneration by way of commission of upto 1% of the net profits of the Company | FOI | For |
| 18-Jul-13 | Kotak Mahindra Bank Ltd. | AGM | Adoption of Accounts | For | For |
| 18-Jul-13 | Kotak Mahindra Bank Ltd. | AGM | Declaration of Dividend | For | For |
| 18-Jul-13 18-Jul-13 | Kotak Mahindra Bank Ltd. Kotak Mahindra Bank Ltd. | AGM AGM | Re-appointment of Mr. Asim Ghosh Parekh as a Director | For For | For For |
| 18-Jul-13 | Kotak Mahindra Bank Ltd. | AGM | Re-appointment of Mr. Prakash Apte as a Director Re-appointment of M/s S. B. Billiomoria & Co, Chartered Accountants as Auditors | | For |
| 18-Jul-13 | Kotak Mahindra Bank Ltd. | AGM | Appointment of Prof S. Mahendra Dev as a Director | For | For |
| 18-Jul-13 | Kotak Mahindra Bank Ltd. | AGM | To increase authorised Share Capital from ₹ 400 crores to ₹ 500 crores | | For |
| 18-Jul-13 | Kotak Mahindra Bank Ltd. | AGM | Alteration of MOA | For | For |
| 18-Jul-13 | Kotak Mahindra Bank Ltd. | AGM | To increase the ceiling limit on total holdings of FIIs from 35% to 37% | For | For |
| 18-Jul-13 | Bajaj Finance Ltd. | AGM | Adoption of Accounts | For | For |
| 18-Jul-13 18-Jul-13 | Bajaj Finance Ltd. Bajaj Finance Ltd. | AGM AGM | Declaration of dividend Re-appointment of Mr. Nanoo Pamnani as Director | For | For |
| 18-Jul-13 | Bajaj Finance Ltd. | AGM | Re-appointment of Mr. D. J. Balaji Rao as Director | For For | For For |
| 18-Jul-13 | Bajaj Finance Ltd. | AGM | Re-appointment of Mr. Dipak Poddar as Director | For | For |
| 18-Jul-13 | Bajaj Finance Ltd. | AGM | Appointment of Auditors and fix their remuneration | For | For |
| 18-Jul-13 | Bajaj Finserv Ltd. | AGM | Adoption of Accounts | For | For |
| 18-Jul-13 | Bajaj Finserv Ltd. | AGM | Declaration of dividend | For | For |
| 18-Jul-13 | Bajaj Finserv Ltd. | AGM | Re-appointment of D. J. Balaji Rao as Director | For | For |
| 18-Jul-13 | Bajaj Finserv Ltd. | AGM | Re-appointment of S. H. Khan as Director | For | For |
| 18-Jul-13 18-Jul-13 | Bajaj Finserv Ltd. Sundaram Finance Ltd. | AGM AGM | Appointment of Auditors Adoption of Accounts | For For | For For |
| 18-Jul-13 18-Jul-13 | Sundaram Finance Ltd. Sundaram Finance Ltd. | AGM | Declaration of director | For | For |
| 18-Jul-13 | Sundaram Finance Ltd. | AGM | Re-appointment of Mr. S. Ram, Mr. Srinivas Acharya and Mr. T. T. Srinicasaraghavan as Director | | For |
| 18-Jul-13 | Sundaram Finance Ltd. | AGM | Re-appointment of M/s Brahmayya & Company, Chartered Accountants as Auditors | For | For |
| 18-Jul-13 | Sundaram Finance Ltd. | AGM | To pay remuneration by way of commission to the Directors (other than Managing Director and Wholetime Directors of the Company) upto 1% of the net profits of the company for a period of five years commencing from 01.04.2014. | For | For |
| 19-Jul-13 | Max India Ltd. | PB | To transfer of Max speciality Films Division (MSF division) of the Company to Max speciality Films Ltd, a 99% owned subsidiary of the Company | | For |
| 19-Jul-13 | Max India Ltd. | PB | To invest in security(ies) and make loans to Max speciality films Ltd. for an amount upto ₹ 400 crores | For | For |
| 19-Jul-13 | Unichem Laboratories Ltd. | AGM | Adoption of accounts | For | For |
| 19-Jul-13 | Unichem Laboratories Ltd. | AGM | Declaration of dividend | For | For |
| 19-Jul-13 | Unichem Laboratories Ltd. | AGM | Appointment of Mr. Prafull Anubhai as director | For | For |
| 19-Jul-13 | Unichem Laboratories Ltd. | AGM | Appointment of Mr. Anand Mahajan as director Appointment of M/s B. D. Jokhakar & Co, chartered accountants | For | For |
| 19-Jul-13 | Unichem Laboratories Ltd. | AGM | as auditors | For | For |



| Meeting Date | Company Name | Type of Meeting [AGM/EGM/ Court Convened (CRT)/Postal Ballot (PB)] | Resolution/Proposal | Management recommen- dation | Vote (For / Against / Abstain) |
|------------------------|--------------------------------------------------------------------------------|--------------------------------------------------------------------------------|-----------------------------------------------------------------------------------------------------------------------|-----------------------------------|--------------------------------------|
| 19-Jul-13 | Unichem Laboratories Ltd. | AGM | Re-appointment of Dr. Prakash A Mody as Chairman and MD for 5 years | For | For |
| 19-Jul-13 | Bajaj Auto Ltd. | AGM | Adoption of Accounts | For | For |
| 19-Jul-13 | Bajaj Auto Ltd. | AGM | Declaration of dividend | For | For |
| 19-Jul-13 | Bajaj Auto Ltd. | AGM | Re-appointment of Mr. J. N. Godrej as Director | For | For |
| | Bajaj Auto Ltd. | AGM AGM | Re-appointment of Mr. S. H. Khan as Director Re-appointment of Mr. Suman Kirloskar as Director | For | For |
| 19-Jul-13 19-Jul-13 | Bajaj Auto Ltd. Bajaj Auto Ltd. | AGM | Re-appointment of Mr. Naresh Chandra as Director | For For | For For |
| 19-Jul-13 | Bajaj Auto Ltd. | AGM | Appointment of Auditors | For | For |
| 19-Jul-13 | Housing Development Finance Corporation Ltd. | AGM | Adoption of Accounts | For | For |
| 19-Jul-13 | Housing Development Finance Corporation Ltd. | AGM | Declaration of dividend | For | For |
| 19-Jul-13 | Housing Development Finance Corporation Ltd. | AGM | Re-appointment of Mr. Deepak S. Parekh as a Director | For | For |
| 19-Jul-13 | Housing Development Finance Corporation Ltd. | AGM | Re-appointment of Mr. Keshub Mahindra as a Director | For | For |
| 19-Jul-13 | Housing Development Finance Corporation Ltd. | AGM | Re-appointment of Mr. D. M. S. Sukthankar as a Director | For | For |
| 19-Jul-13 | Housing Development Finance Corporation Ltd. Housing Development Finance | AGM | Re-appointment of Mr. Naseer Munjee as a Director Appointment of M/s Deloitte Haskins & Sells. Chartered Accountants | For | For |
| 19-Jul-13 | Corporation Ltd. Housing Development Finance Housing Development Finance | AGM | as Auditors | For | For |
| 19-Jul-13 | Corporation Ltd. Housing Development Finance | AGM | Appointment of M/s PKF, Chartered Accountants as Brach Auditors | For | For |
| 19-Jul-13 22-Jul-13 | Corporation Ltd. Hathway Cable & Datacom Ltd. | AGM PB | To increase borrowing limit not exceeding ₹ 3,00,000 crores | For | For For |
| 22-Jul-13 22-Jul-13 | Hathway Cable & Datacom Ltd. Hathway Cable & Datacom Ltd. | PB | To increase the borrowing powers upto ₹ 1400 crores To secure loans/borrowinsq upto ₹ 1400 crores | For | For |
| 23-Jul-13 | 3M India Ltd. | AGM | Adoption of Accounts | For | For |
| 23-Jul-13 | 3M India Ltd. | AGM | Re-appointment of Mr. B. S. Iyer as Director | For | For |
| 23-Jul-13 | 3M India Ltd. | AGM | Re-appointment of Mr. B. C. Prabhakar as Director | For | For |
| 23-Jul-13 | 3M India Ltd. | AGM | Re-appointment of M/s Lovelock & Lewes, Chartered Accountants as Auditors | For | For |
| 23-Jul-13 | 3M India Ltd. | AGM | Appointment of Mr. Frank R. Little as Director | For | For |
| 23-Jul-13 | 3M India Ltd. | AGM | Appointment of Mr. John R. Houle as Director | For | For |
| 23-Jul-13 | Coromandel International Ltd. | AGM | Adoption of accounts | For | For |
| 23-Jul-13 23-Jul-13 | Coromandel International Ltd. Coromandel International Ltd. | AGM AGM | Declaration of dividend Appointment of Mrs. Ranjana Kumar as director | For For | For For |
| 23-Jul-13 23-Jul-13 | Coromandel International Ltd. | AGM | Appointment of Mr. A. Vellayan as director | For | For |
| 23-Jul-13 | Coromandel International Ltd. | AGM | Retirement of Mr. K Balasubramanian as director | For | For |
| 23-Jul-13 | Coromandel International Ltd. | AGM | Appointment of M/s Deloitte Haskins & Sells, Chartered accountants as auditors | For | For |
| 23-Jul-13 | Coromandel International Ltd. | AGM | Appointment of Mr. Uday Chander Khanna as director | For | For |
| 23-Jul-13 | Coromandel International Ltd. | AGM | Payment of commission to non-executive directors | For | For |
| 23-Jul-13 | Blue Dart Express Ltd. | AGM | Adoption of accounts | For | For |
| 23-Jul-13 | Blue Dart Express Ltd. | AGM | Declaration of dividend | For | For |
| 23-Jul-13 23-Jul-13 | Blue Dart Express Ltd. | AGM | Appointment of Mr. Sharad Upasani as director | For | For |
| 23-Jul-13 23-Jul-13 | Blue Dart Express Ltd. Blue Dart Express Ltd. | AGM AGM | Appointment of auditors Revision of remuneration to Mr. Anil Khanna, MD | For For | For For |
| 23-Jul-13 | Pidilite Industries Ltd. | AGM | Adoption of accounts | For | For |
| 23-Jul-13 | Pidilite Industries Ltd. | AGM | Declaration of dividend | For | For |
| 23-Jul-13 | Pidilite Industries Ltd. | AGM | Appointment of Mr. Yash Mahajan as director | For | For |
| 23-Jul-13 | Pidilite Industries Ltd. | AGM | Appointment of Mr. N. J. Jhaveri as director | For | For |
| 23-Jul-13 | Pidilite Industries Ltd. | AGM | Appointment of Mr. S. K. Parekh as director | For | For |
| 23-Jul-13 23-Jul-13 | Pidilite Industries Ltd. Pidilite Industries Ltd. | AGM AGM | Appointment of Mr. A. N. Parekh as director Appointment of M/s Deloitte Haskins & Sells, Chartered accountants | For For | For For |
| 23-Jul-13 | Pidilite Industries Ltd. | AGM | as auditors Appointment of Mr. M. B. Parekh as MD for 5 years | For | For |
| 23-Jul-13 | Pidilite Industries Ltd. | AGM | Appointment of Mr. N. K. Parekh as Joint MD for 5 years | For | For |
| 23-Jul-13 23-Jul-13 | Pidilite Industries Ltd. Pidilite Industries Ltd. | AGM AGM | Appointment of Mr. A. B. Parekh as wholetime director for 5 years Payment of commission to non executive directors | For For | For For |
| 24-Jul-13 | Hathway Cable & Datacom Ltd. | AGM | Adoption of Accounts | For | For |
| 24-Jul-13 24-Jul-13 | Hathway Cable & Datacom Ltd. Hathway Cable & Datacom Ltd. | AGM | Re-appointment of Mr. Vinayak Aggarwal as a Director | For | For |
| 24-Jul-13 | Hathway Cable & Datacom Ltd. | AGM | Re-appointment of Mr. Sridhar Gorthi as a Director | For | For |
| 24-Jul-13 | Hathway Cable & Datacom Ltd. | AGM | Re-appointment of Mr. Devendra Shrotri as a Director | For | For |
| 24-Jul-13 | Hathway Cable & Datacom Ltd. | AGM | Appointment of M/s G. M. Kapadia & Co, Chartered Accountants as Auditors | For | For |
| 24-Jul-13 24-Jul-13 | Hathway Cable & Datacom Ltd. Cairn India Ltd. | AGM AGM | Appointment of Mr. Jagdish Kumar G. Pillai as a Director Adoption of Accounts | For For | For For |
| 24-Jul-13 | Cairn India Ltd. | AGM | Declaration of dividend | For | For |
| 24-Jul-13 | Cairn India Ltd. | AGM | Re-appointment of Mr. Naresh Chandra as Director | For | For |



| Meeting Date | Company Name | Type of Meeting [AGM/EGM/ Court Convened (CRT)/Postal Ballot (PB)] | | Management recommen- dation | Vote (For / Against / Abstain) |
|------------------------|------------------------------------------------|--------------------------------------------------------------------------------|------------------------------------------------------------------------------------------------------------------------------------------------------------------|-----------------------------------|--------------------------------------|
| 24-Jul-13 | Cairn India Ltd. | AGM | Re-appointment of Mr. Edward T. Story as Director | For | For |
| 24-Jul-13 | Cairn India Ltd. | AGM | Appointment of M/s S. R. Batliboi & Co LLP, Chartered Accountants as Auditors | For | For |
| 24-Jul-13 | Cairn India Ltd. | AGM | Appointment Mr. P Elango as Whole Time Director of the Company with effect from 21.01.2013 | For | For |
| 24-Jul-13 | Kaveri Seed Company Ltd. | РВ | To approve and consent for transfer of Microteck division to Kaveri Microteck Private Limited, a 100% subsidiary of the Company at abook value of ₹ 14,52,63,600 | | For |
| 25-Jul-13 | JSW Energy Ltd. | AGM | Adoption of Accounts | For | For |
| 25-Jul-13 | JSW Energy Ltd. | AGM | Declaration of dividend | For | For |
| 25-Jul-13 | JSW Energy Ltd. | AGM | Re-appointment of Mr. Nirmal Kumar Jain as Director | For | For |
| 25-Jul-13 | JSW Energy Ltd. | AGM | Re-appointment of Mr. Chandan Bhattacharya as Director | For | For |
| 25-Jul-13 | JSW Energy Ltd. | AGM | Appointment of M/s Lodha & Co, Chartered Accountants as Auditors | For | For |
| 25-Jul-13 | JSW Energy Ltd. | AGM | Appointment of M/s Shah Gupta & Co, Chartered Accountants as Auditors | For | For |
| 25-Jul-13 | JSW Energy Ltd. | AGM | Appointment of Mr. Sanjay Sagar as Director | For | For |
| 25-Jul-13 | JSW Energy Ltd. | AGM | Appointment of Mr. Sanjay Sagar as Wholetime Director & CEO for | For | For |
| | 3, | | 5 years effective 21.07.2012 | | |
| 25-Jul-13 | JSW Energy Ltd. | AGM | Appointment of Mr. Pramod Menon as Director | For | For |
| 25-Jul-13 | JSW Energy Ltd. | AGM | Appointment of Mr. Pramod Menon as Wholetime Director designated as Director Finance for 5 years effective 03.05.2013 | For | For |
| 25-Jul-13 | JSW Energy Ltd. | AGM | To amend for ESOP 2010 & ESOP 2012 for the employees of the Company | For | For |
| 25-Jul-13 | JSW Energy Ltd. | AGM | To amend ESOP 2010 & ESOP 2012 for the employees of the subsidiary Companies | For | For |
| 25-Jul-13 | Mahindra & Mahindra Financial Services Ltd. | AGM | Adoption of Accounts | For | For |
| 25-Jul-13 | Mahindra & Mahindra Financial Services Ltd. | AGM | Declaration of dividend | For | For |
| 25-Jul-13 | Mahindra & Mahindra Financial Services Ltd. | AGM | Re-appointment of Mr. Bharat Doshi as Director | For | For |
| 25-Jul-13 | Mahindra & Mahindra Financial Services Ltd. | AGM | Re-appointment of Mr. Dhananjay Mungale as Director | For | For |
| 25-Jul-13 | Mahindra & Mahindra Financial Services Ltd. | AGM | Re-appointment of M/s B K Khare & Co, Chartered Accountants as Auditors | For | For |
| 25-Jul-13 | Thermax Ltd. | AGM | Adoption of Accounts | For | For |
| 25-Jul-13 | Thermax Ltd. | AGM | Declaration of dividend | For | For |
| 25-Jul-13 | Thermax Ltd. | AGM | Re-appointment of Mr. Pheroz N Pudumjee as a Director | For | For |
| 25-Jul-13 25-Jul-13 | Thermax Ltd. Thermax Ltd. | AGM AGM | Re-appointment of Dr. Jairam Varadaraj as a Director Appointment of M/s B. K. Khare & Co, Chartered Accountants as | For For | For For |
| 25-Jul-13 | Kalpataru Power Transmission Ltd. | AGM | Adoption of Accounts | For | For |
| 25-Jul-13 25-Jul-13 | Kalpataru Power Transmission Ltd. | AGM | Declaration of Dividend | For | For |
| 25-Jul-13 | Kalpataru Power Transmission Ltd. | AGM | Re-appointment of Mr. Mofatraj P. Munot as Director | For | For |
| 25-Jul-13 | Kalpataru Power Transmission Ltd. | AGM | Re-appointment of Mr. Sajjanraj Mehta as Director | For | For |
| 25-Jul-13 | Kalpataru Power Transmission Ltd. | AGM | Re-appointment of M/s Deloitte Haskins & Sells, Chartered Accountants as Auditors | | For |
| 25-Jul-13 | Kalpataru Power Transmission Ltd. | AGM | Appointment of Mr. Ranjit Singh as Director | For | For |
| 25-Jul-13 | Kalpataru Power Transmission Ltd. | AGM | Appointment of Mr. Ranjit Singh as Managing Director for 5 years with effect from 1.11.2012 | | For |
| 25-Jul-13 | Kalpataru Power Transmission Ltd. | AGM | Appointment of Mr. Umang Golecha to hold an Office or place of profit as Deputy GM (International Business) for 1 year with effect from 1.4.2013 | | For |
| 25-Jul-13 | Kalpataru Power Transmission Ltd. | AGM | Payment of remuneration by way of commission commencing 1.4.2013 not exceeding 1% of net ptofit to Directors | For | For |
| 25-Jul-13 | Shriram City Union Finance Ltd. | AGM | Adoption of Accounts | For | For |
| 25-Jul-13 | Shriram City Union Finance Ltd. | AGM | Declaration of Dividend | For | For |
| 25-Jul-13 | Shriram City Union Finance Ltd. | AGM | Re-appointment of Mrs. Lakshmi Pranesh as Director | For | For |
| 25-Jul-13 | Shriram City Union Finance Ltd. | AGM | Re-appointment of Mr. S. Krishnamurthy as Director | For | For |
| 25-Jul-13 | Shriram City Union Finance Ltd. | AGM | Appointment of M/s Pijush Gupta & Co, Chartered Accountants as Auditors | For | For |
| 25-Jul-13 | Shriram City Union Finance Ltd. | AGM | Appointment of Mr. Vipen Kapur as Director | For | For |
| 25-Jul-13 | Shriram City Union Finance Ltd. | AGM | Appointment of Mr. Pranab Prakash Pattanayak as Director | For | For |
| 26-Jul-13 | SRF Ltd. | AGM | Adoption of Accounts | For | For |
| 26-Jul-13 | SRF Ltd. | AGM | Re-appointment of Mr. Vinayak Chaterjee as Director | For | For |
| 26-Jul-13 | SRF Ltd. | AGM | Re-appointment of Mr. Tejpreet Singh as Director | For | For |
| 26-Jul-13 | SRF Ltd. | AGM | Re-appointment of M/s Deloitte Haskins & Sells, Chartered Accountants as Auditors | FOI | For |
| 26-Jul-13 | SRF Ltd. | AGM | Appointment of Mr. Pramod Bhasin as Director | For | For |
| 26-Jul-13 | SRF Ltd. | AGM | Re-appointment of Mr. Arun Bharat Ram as Chairman with Executive Powers | For | For |
| 26-Jul-13 | Tata Communications Ltd. | AGM | Adoption of Accounts | For | For |



| Meeting Date | Company Name | Type of Meeting [AGM/EGM/ Court Convened (CRT)/Postal Ballot (PB)] | Resolution/Proposal | Management recommen- dation | Against / Abstain) |
|------------------------|---------------------------------------------------|--------------------------------------------------------------------------------|--------------------------------------------------------------------------------------------------------------------------------------------------------------------------------------------------------|-----------------------------------|-----------------------|
| 26-Jul-13 | Tata Communications Ltd. | AGM | Declaration of dividend on equity share | For | For |
| 26-Jul-13 | Tata Communications Ltd. | AGM | Re-appointment of Mr. Srinath Narasimhan as a Director | For | For |
| 26-Jul-13 26-Jul-13 | Tata Communications Ltd. Tata Communications Ltd. | AGM AGM | Re-appointment of Mr. Subodh Bhargava as a Director | For For | For For |
| | | | Re-appointment of Mr. Kishore Chaukar as a Director Appointment of M/s S. B. Billimoria & Co, Chartered Accountants | | |
| 26-Jul-13 | Tata Communications Ltd. | AGM | as as Auditors To receive, consider and adopt the Balance Sheet as on March 31, | For | For |
| 26-Jul-13 | Atul Ltd. | AGM | 2013 and the Profit and Loss Account for the year ended on that date together with the reports of the Directors and the Auditors thereon | | For |
| 26-Jul-13 | Atul Ltd. | AGM | To declare dividend | For | For |
| 26-Jul-13 | Atul Ltd. | AGM | To appoint a Director in place of Dr. S. S. Baijal who retires by rotation and being eligible, offers himself for reappointment | For | For |
| 26-Jul-13 | Atul Ltd. | AGM | To appoint a Director in place of Mr. S. M. Datta who retires by rotation and being eligible, offers himself for reappointment | For | For |
| 26-Jul-13 | Atul Ltd. | AGM | To appoint a Director in place of Mr. V. S. Rangan who retires by rotation and being eligible, offers himself for reappointment | FOI | For |
| 26-Jul-13 | Atul Ltd. | AGM | To appoint Dalal & Shah as the Statutory Auditors from the conclusion of this Annual General Meeting until the conclusion of the next Annual General Meeting of the Company and fix their remuneration | For | For |
| 26-Jul-13 | Atul Ltd. | AGM | To appoint Mr. R A Shah as a Director of the company | For | For |
| 26-Jul-13 26-Jul-13 | Atul Ltd. Atul Ltd. | AGM AGM | To fix remuneration of the directors. Re-appointment of Mr. S. S. Lalbhai as the Chairman and Managing | For For | For For |
| 26-Jul-13 | Phillips Carbon Black Ltd. | AGM | Director (CMD) of the Company & fix remuneration. Adoption of Accounts | For | For |
| 26-Jul-13 26-Jul-13 | Phillips Carbon Black Ltd. | AGM | Declaration of Dividend | For | For |
| 26-Jul-13 | Phillips Carbon Black Ltd. | AGM | Re-appointment of Mr. C. R. Paul as Director | For | For |
| 26-Jul-13 | Phillips Carbon Black Ltd. | AGM | Re-appointment of Mr. Paras K. Chowdhury as Director | For | For |
| 26-Jul-13 | Phillips Carbon Black Ltd. | AGM | Appointment of Auditors | For | For |
| 26-Jul-13 | Phillips Carbon Black Ltd. | AGM | Re-appointment of Mr. Ashok Goyal as Managing Director for the period from 23.10.2012 to 31.03.2014 | For | For |
| 26-Jul-13 | Phillips Carbon Black Ltd. | AGM | Appointment of Mr. Kaushik Roy as Managing Director (Carbon Black Business) for 3 years effective 05.02.2013 | FOI | For |
| 26-Jul-13 | CESC Ltd. | AGM | Adoption of Accounts | For | For |
| 26-Jul-13 26-Jul-13 | CESC Ltd. CESC Ltd. | AGM AGM | Declaration of Dividend Re-appointment of Mr. B. M. Khaitan as a Director | For For | For For |
| 26-Jul-13 | CESC Ltd. | AGM | Re-appointment of Mr. P. K. Khaitan as a Director | For | For |
| 26-Jul-13 | CESC Ltd. | AGM | Re-appointment of M/s Lovelock & Lewes, Chartered Accountants as Auditors | | For |
| 26-Jul-13 | CESC Ltd. | AGM | To mortgage and/or charge any or all of the properties of the Company | For | For |
| 26-Jul-13 | CESC Ltd. | AGM | Appointment of Mr. Anirudhha Basu as a Director | For | For |
| 26-Jul-13 | CESC Ltd. | AGM | Appointment and renumeration of Mr. Anirudhha Basu as Wholetime Director for a periodf of 28.5.2013 to 31.7.2013 and MD from 1.8.2013 till 27.5.2018 | For | For |
| 26-Jul-13 | CESC Ltd. | AGM | Payment of Commission to Directors not exceeding 3% of net profit of the Company | FOr | Against |
| | CESC Ltd. | AGM | Delisting of the equity shares from London Stock Exchange | For | For |
| 26-Jul-13 | Hindustan Unilever Ltd. | AGM | Adoption of Accounts Confirmation of Interim dividend and Special Dividend and | For | For |
| 26-Jul-13 26-Jul-13 | Hindustan Unilever Ltd. Hindustan Unilever Ltd. | AGM AGM | declaration of Final Dividend Appointment of Directors in place of retiring Directors | For For | For For |
| | | | Appointment of M/s Lovelock & Lewes, Chartered Accountants as | | |
| 26-Jul-13 | Hindustan Unilever Ltd. | AGM | Auditors Appointment of Dr. Sanjay Misra as a Director | FOr | For |
| 26-Jul-13 26-Jul-13 | Hindustan Unilever Ltd. Hindustan Unilever Ltd. | AGM AGM | Approve Payment of commission to Directors other than MD for a period of 5 years with effect from 1.4.2013 not exceeding 1% of | For For | For For |
| 29-Jul-13 | Madras Cements | AGM | net profits Adoption of Accounts | For | For |
| 29-Jul-13 | Madras Cements | AGM | Declaration of Dividend | For | For |
| 29-Jul-13 | Madras Cements | AGM | Re-appointment of Dr. A Ramakrishna as Director | For | For |
| 29-Jul-13 | Madras Cements | AGM | Appointment of M/s M. S. Jagannathan & N. Krishnaswami, Chartered Accountants & M/s CNGSN & Associates, Chartered Accountants as Joint Auditors | For | For |
| 29-Jul-13 | Madras Cements | AGM | Change in the name of the Company to The Ramco Cements Ltd, subject to necessary approvals | For | For |
| 29-Jul-13 | Jaypee Infratech Ltd. | AGM | Adoption of Accounts | For | For |
| 29-Jul-13 | Jaypee Infratech Ltd. | AGM | Declaration of Dividend | For | For |
| 29-Jul-13 29-Jul-13 | Jaypee Infratech Ltd. Jaypee Infratech Ltd. | AGM AGM | Re-appointment of Mr. Manoj Gaur as Director Re-appointment of Mr. Sunil Kumar Sharma as Director | For For | For For |
| 29-Jul-13 29-Jul-13 | Jaypee Infratech Ltd. | AGM | Re-appointment of Mr. B. K. Goswani as Director | For | For |
| 29-Jul-13 | Jaypee Infratech Ltd. | AGM | Re-appointment of Mr. S. C. Gupta as Director | For | For |



| Meeting Date | Company Name | Type of Meeting [AGM/EGM/ Court Convened (CRT)/Postal Ballot (PB)] | Resolution/Proposal | Management recommen- dation | Against / Abstain) |
|--------------------------|---------------------------------------------------|--------------------------------------------------------------------------------|----------------------------------------------------------------------------------------------------------------------------------------------------------------------------------------------------------------------------------------------------------------------------------------------------------------------------------------------------------------------------------------------------------------------------------------------------------------------|-----------------------------------|-----------------------|
| 29-Jul-13 | Jaypee Infratech Ltd. | AGM | Re-appointment of Mrs. Rekha Dixit as Director | For | For |
| 29-Jul-13 | Jaypee Infratech Ltd. | AGM | Appointment of M/s R. Nagpal Associates, Chartered Accountants as Auditors | For | For |
| 29-Jul-13 | Jaypee Infratech Ltd. | AGM | Appointment of Mr. Anand Bordia as Director | For | For |
| 29-Jul-13 | Jaypee Infratech Ltd. | AGM | Re-appointment of Mr. Sachin Gaur as Wholetime Director for 3 years effective 10.09.2013 | | For |
| 29-Jul-13 | Jaypee Infratech Ltd. | AGM | Re-appointment of Mrs. Rekha Dixit as Wholetime Director for 3 years effective 01.06.2013 | For | For |
| 29-Jul-13 | Jaiprakash Associates Ltd. | AGM | Adoption of Accounts | For | For |
| 29-Jul-13 | Jaiprakash Associates Ltd. | AGM | Declaration of Dividend | For | For |
| 29-Jul-13 | Jaiprakash Associates Ltd. | AGM | Re-appointment of Mr. Pankaj Gaur as Director | For | For |
| 29-Jul-13 | Jaiprakash Associates Ltd. | AGM | Re-appointment of Mr. V. K. Chopra as Director | For | For |
| 29-Jul-13 | Jaiprakash Associates Ltd. | AGM | Re-appointment of Dr. B. Samal as Director | For | For |
| 29-Jul-13 | Jaiprakash Associates Ltd. | AGM | Re-appointment of Mr. Sunny Gaur as Director | For | For |
| 29-Jul-13 | Jaiprakash Associates Ltd. | AGM | Re-appointment of Mr. B. K Goswami as Director Appointment of M/s M. P. Singh & Associates, Chartered | For | For |
| 29-Jul-13 | Jaiprakash Associates Ltd. | AGM | Accountants as Auditors | FOr | For |
| 30-Jul-13 | IPCA Laboratories Ltd. | AGM | Adoption of Accounts | For | For |
| 30-Jul-13 | IPCA Laboratories Ltd. | AGM AGM | Declaration of Dividend Re-appointment of Mr. Babulal Jain as Director | For | For For |
| 30-Jul-13 30-Jul-13 | IPCA Laboratories Ltd. IPCA Laboratories Ltd. | AGM | Re-appointment of Mr. Anand T. Kusre as Director | For For | For |
| | | | Re-appointment of Mr. Anand T. Ruste as Director Re-appointment of Dr. V. V. Subba Rao as Director | | - |
| 30-Jul-13 | IPCA Laboratories Ltd. | AGM | Appointment of Dr. v. v. Subba Rao as Director Appointment of Auditors | For | For |
| 30-Jul-13 30-Jul-13 | IPCA Laboratories Ltd. IPCA Laboratories Ltd. | AGM AGM | Re-appointment of Mr. Premchand Godha as Managing Director for | For For | For For |
| 30-Jul-13 | IPCA Laboratories Ltd. | AGM | 5 years effective 01.04.2013 Appointment of Dr. Ramakanta M. Panda as Director | For | For |
| 31-Jul-13 | Cholamandalam Investment and Finance Company Ltd. | AGM | Adoption of Accounts | For | For |
| 31-Jul-13 | Cholamandalam Investment and Finance Company Ltd. | AGM | Confirmation of payment of Interim Dividend and Declaration of Final Dividend on equity shares | For | For |
| 31-Jul-13 | Cholamandalam Investment and Finance Company Ltd. | AGM | Re-appointment of Mr. M. B. N. Rao as a Director | For | For |
| 31-Jul-13 | Cholamandalam Investment and Finance Company Ltd. | AGM | Not filling of vaccancy caused by retirement as Mr. R. V. Kanoria as a Director | For | For |
| 31-Jul-13 | Cholamandalam Investment and Finance Company Ltd. | AGM | Appointment of M/s Deloitte Haskins & Sells, Chartered Accountants as Auditors | For | For |
| 31-Jul-13 | Cholamandalam Investment and Finance Company Ltd. | AGM | To approve the to borrow from time to time such sum or sums of money as they may deem fit notwithstanding however, that the total borrowings exceed the aggregate of paid-up capital and free reserves of the company, provided however that the aggregate of amounts so borrowed and outstanding at any one time (apart from temporary loans obtained from the company's bankers in the ordinary course of business) shall not exceed an amount of ₹ 40,000 crores. | For | For |
| 31-Jul-13 | Dr. Reddy's Laboratories Ltd. | AGM | Adoption of Accounts | For | For |
| 31-Jul-13 | Dr. Reddy's Laboratories Ltd. | AGM | Declaration of Dividend | For | For |
| 31-Jul-13 | Dr. Reddy's Laboratories Ltd. | AGM | Re-appointment of Dr. Ashok S. Ganguly as a Director | For | For |
| 31-Jul-13 | Dr. Reddy's Laboratories Ltd. | AGM | Re-appointment of Dr. J. P. Moreau as a Director | For | For |
| 31-Jul-13 | Dr. Reddy's Laboratories Ltd. | AGM | Re-appointment of Ms. Kalpana Morparia as a Director | For | For |
| 31-Jul-13 | Dr. Reddy's Laboratories Ltd. | AGM | Re-appointment of M/s B. S. R. & Co, Chartered Accountants as Auditors | For | For |
| 31-Jul-13 | Dr. Reddy's Laboratories Ltd. | AGM | Re-designation of Mr. G. V. Prasad, wholetime Director as Chairman and CEO | For | For |
| 31-Jul-13 | Dr. Reddy's Laboratories Ltd. | AGM | Re-designation of Mr. Satish Reddy, Wholetime Director as vice Chairman, in addition to MD and COO | For | For |
| | Cummins India Ltd. | AGM | Adoption of Accounts | For | For |
| | Cummins India Ltd. | AGM | Declaration of dividend | For | For |
| | Cummins India Ltd. | AGM | Re-appointment of Mr. James Kelly as Director | For | For |
| | Cummins India Ltd. | AGM | Re-appointment of Mr. Rajeev Bakshi as Director | For | For |
| | Cummins India Ltd. | AGM | Re-appointment of Mr. Venu Srinivasan as Director | For | For |
| | Cummins India Ltd. | AGM | Appointment of Auditors | For | For |
| | Cummins India Ltd. | AGM | Appointment of Mr. Antonio Leitao as Director | For | For |
| | Cummins India Ltd. | AGM | Appointment of Mr. Prakash Telang as Director | For | For |
| 1-Aug-2013 1-Aug-2013 | Cummins India Ltd. Cummins India Ltd. | AGM AGM | Appointment of Mr. Edward Phillip Pence as Director Re-appointment of Mr. Ajay J. Talaulicar as MD for 5 years effective | For For | For For |
| 1-Aug-2013 | | AGM | 25.04.2013 Appointment of Mr. Pradeep Bhargava, Alternate Director to Mr. Patrick Ward, to act as advisor on retainership basis for 13 months effective 01.04.2013 | | For |
| 1-Aug-2013 | Triveni Turbine Ltd. | AGM | To receive, consider and adopt the Balance Sheet as at March 31, 2013, the Statement of Profit and Loss for the financial year ended on that date and the Reports of the Directors and Auditors thereon | For | For |



| Meeting Date | Company Name | Type of Meeting [AGM/EGM/ Court Convened (CRT)/Postal Ballot (PB)] | Resolution/Proposal | Management recommen- dation | Vote (For / Against / Abstain) |
|-----------------|-------------------------------------------------------------|--------------------------------------------------------------------------------|--------------------------------------------------------------------------------------------------------------------------------------------------------------------------------------------------------------------------------------------------------------------------------------------------------------------------------------------------------------------------------------------------------------------------------------------------------------------------------------------------------------------------------------------------------------------------------------------------------------------------------------------------------------------------------------------------------------------------------------------------------------------------------------------------------------------------------------------------------|-----------------------------------|--------------------------------------|
| 1-Aug-2013 | Triveni Turbine Ltd. | AGM | To declare dividend on the Cumulative Redeemable Preference Shares of the Company for the financial year ended March 31, 2013 and pro-rata dividend from April 01, 2013 to May 31, 2013 (being the date of redemption) | For | For |
| 1-Aug-2013 | Triveni Turbine Ltd. | AGM | To confirm the interim dividend already paid to the equity shareholders and declare the final dividend on equity shares for the financial year ended March 31, 2013 | For | For |
| 1-Aug-2013 | Triveni Turbine Ltd. | AGM | To appoint a Director in place of Mr. Tarun Sawhney, who retires by rotation, and being eligible, offers himself for re-appointment | For | For |
| 1-Aug-2013 | Triveni Turbine Ltd. | AGM | To appoint a Director in place of Lt. Gen. K. K. Hazari (Retd), who retires by rotation, and being eligible, offers himself for reappointment | For | For |
| 1-Aug-2013 | Triveni Turbine Ltd. | AGM | To appoint M/s J. C. Bhalla & Co. Chartered Accountants, (FRN: 001111N) as Statutory Auditors and to authorize the Board of Directors to fix their remuneration | For | For |
| 1-Aug-2013 | Triveni Turbine Ltd. | AGM | To approve Mr. Shekhar Datta as a Director of the Company liable to retire by rotation. | For | For |
| 1-Aug-2013 | Triveni Turbine Ltd. | AGM | To approve Appointment of Mr. Arun Prabhakar Mote as Whole- time Director and fix his remuneration | For | For |
| 1-Aug-2013 | Triveni Turbine Ltd. | AGM | To create, offer, issue, grant and allot over a period of time to and for the benefit of the permanent employees and Directors of the Company, existing and future under a Scheme titled "Triveni Turbine Ltd. ESOP 2013" (TTL- ESOP 2013), such number of equity shares and/or equity linked instruments including Options/Warrants and/or any other instruments or securities, which upon exercise could give rise to the issue of equity shares (hereinafter collectively referred to as "Securities") of the Company, not exceeding in aggregate 30,00,000 equity shares of ₹ 1/- each in one or more tranches at such price or prices and in such manner and on such terms & conditions as may be fixed or determined by the Board in accordance with the guidelines or other applicable provisions of any law as may be prevailing at that time. | | For |
| 1-Aug-2013 | Triveni Turbine Ltd. | AGM | To accord to the Board to extend the benefit of the Triveni Turbine Ltd. ESOP 2013 (TTL ESOP 2013) referred to in the resolution under item No. 10 (a) of the notice to the benefit of such persons who are in permanent employment of the Subsidiary Company(ies), by way of grant of such number of equity shares and/or equity linked instruments including Options/Warrants and/or any other instruments or securities, which upon exercise could give rise to the issue of equity shares under TTL ESOP 2013 not exceeding in aggregate 30,00,000 equity shares of ₹ 1/- each in one or more tranches at such price and in such manner and on such terms & conditions as may be fixed or determined by the Board in accordance with the guidelines or other applicable provisions of any law as may be prevailing at that time. | For | For |
| | Bajaj Corp Ltd. | AGM | Adoption of accounts | For | For |
| | Bajaj Corp Ltd. | AGM AGM | Declaration of dividend | For | For |
| | Bajaj Corp Ltd. Bajaj Corp Ltd. | AGM | Appointment of Mr. Sumit Malhotra as director Appointment of Mr. Haigreve Khaitan as director | For For | For For |
| | Bajaj Corp Ltd. | AGM | Appointment of M/s R. S. Dani & Co, Chartered Accountants as auditors | For | For |
| 2-Aug-2013 | Bajaj Corp Ltd. | AGM | Appointment of Mr. Sumit Malhotra as MD | For | For |
| 2-Aug-2013 | Bajaj Corp Ltd. | AGM | Revision of remuneration to Mr. Jimmy Rustom Anklesaria, Wholetime director | For | For |
| 2-Aug-2013 | Bajaj Corp Ltd. | AGM | To vary the utilization of IPO proceeds | For | For |
| | Bajaj Corp Ltd. | AGM | To issue securities upto ₹ 1,000 crore | For | For |
| | Glenmark Pharmaceuticals Ltd. | AGM | Adoption of Accounts | For | For |
| | Glenmark Pharmaceuticals Ltd. | AGM | Declaration of Dividend | For | For |
| | Glenmark Pharmaceuticals Ltd. Glenmark Pharmaceuticals Ltd. | AGM AGM | Re-appointment of Mr. D. R. Mehta as Director Re-appointment of Mr. Sridhar Gorthi as Director | For For | For For |
| 2-Aug-2013 | Glenmark Pharmaceuticals Ltd. | AGM | Re-appointment of Mr. J. F. Ribeiro as Director | For | For |
| 2-Aug-2013 | Glenmark Pharmaceuticals Ltd. | AGM | Appointment of M/s Walker, Chandiok & Co, Chartered Accountants as Auditors | For | For |
| | JK Lakshmi Cement Ltd. | AGM | Adoption of Accounts | For | For |
| | JK Lakshmi Cement Ltd. | AGM | Declaration of Dividend | For | For |
| | JK Lakshmi Cement Ltd. | AGM | Re-appointment of Mr. N. G. Khaitan as Director | For | For |
| | JK Lakshmi Cement Ltd. JK Lakshmi Cement Ltd. | AGM AGM | Re-appointment of Mr. Sushil Kumar Wali as Director Re-appointment of Mr. B. V. Bhargava as Director | For For | For For |
| | JK Lakshmi Cement Ltd. JK Lakshmi Cement Ltd. | AGM | Appointment of M/s Lodha & Co, Chartered Accountants as Auditors | For | For |
| | JK Lakshmi Cement Ltd. | AGM | Re-appointment of Mr. Sushil Kumar Wali as Wholetime Director for 3 years with effect from 1.8.2013 | | For |
| _ | JK Lakshmi Cement Ltd. | AGM | Re-appointment of Dr. Shailendra Chouksey as Wholetime Director for 3 years with effect from 1.8.2013 | For | For |
| 2-Aug-2013 | JK Lakshmi Cement Ltd. | AGM | Amendment of AoA | For | For |



| Meeting Date | Company Name | Type of Meeting [AGM/EGM/ Court Convened (CRT)/Postal Ballot (PB)] | · | Management recommen- dation | Vote (For / Against / Abstain) |
|--------------------------|-------------------------------------------------------------------|--------------------------------------------------------------------------------|------------------------------------------------------------------------------------------------------------------------------------------------------------------------------------------------------------------------------------------------------------------------------------------------------------------------------------------------------------------------------------------------------------------------------------------------------------------------------------------------------------------------------------------------------------------------------------------|-----------------------------------|--------------------------------------|
| 3-Aug-2013 | Infosys Ltd. | EGM | Appointment of Mr. N. R. Narayana Murthy as wholetime Director for 5 years with effect from 1.5.2013 | For | For |
| 3-Aug-2013 | Strides Arcolab Ltd. | EGM | Increase in FII's holding not exceeding 74% of the paid up equity capital of the Company | For | For |
| | Bombay Dyeing & Mfg Company Ltd. | AGM | Adoption of Accounts | For | For |
| | Bombay Dyeing & Mfg Company Ltd. | AGM | Declaration of Dividend | For | For |
| | Bombay Dyeing & Mfg Company Ltd. | AGM | Re-appointment of Mr. Kesub Mahindra as Director | For | For |
| | Bombay Dyeing & Mfg Company Ltd. | AGM | Re-appointment of Mr. Ishaat Hussain as Director | For | For |
| | Bombay Dyeing & Mfg Company Ltd. Bombay Dyeing & Mfg Company Ltd. | AGM AGM | Re-appointment of Mr. Ness N. Wadia as Director Appointment of M/s Kalyaniwalla & Mistry, Chartered Accountants | For For | For For |
| 6-Aug-2013 | Shalimar Paints Ltd. | AGM | as Auditors To receive, consider and adopt the audited Statement of Profit and Loss for the year ended 31st March, 2013 and the Balance Sheet as | For | For |
| | | | at that date together with the Reports of the Directors and Auditors thereon. To appoint a Director in place of Mr. Girish Jhunjhnuwala, who retires | | |
| 6-Aug-2013 | Shalimar Paints Ltd. | AGM | by rotation and being eligible, offers himself for re-appointment To appoint a Director in place of Mr. A. V. Lodha, who retires by | FOI | For |
| 6-Aug-2013 | | AGM | rotation and being eligible, offers himself for re-appointment | FOr | For |
| | Shalimar Paints Ltd. | AGM | To appoint Auditors and to fix their remuneration | For | For |
| 6-Aug-2013 | Shalimar Paints Ltd. | AGM | To appoint Mr. Sameer Nagpal as Director of the Company | For | For |
| 6-Aug-2013 | Shalimar Paints Ltd. | AGM | To appoint and fix remuneration of Mr. Sameer Nagpal as the Managing Director of the Company for a period of three years from 25th May, 2013 | For | For |
| 6-Aug-2013 | Shalimar Paints Ltd. | AGM | To accord the Consent of the Board of Directors of the Company to create, offer, issue and allot at any time to or to the benefit of such person(s) who are in permanent employment of the Company options exercisable into such number of equity shares being not more than 5% of the Paid-up Equity Share Capital of the Company. Each option when exercised would be converted into one Equity Share of ₹ 2 each fully paid-up. | For | Against |
| 6-Aug-2013 | Shalimar Paints Ltd. | AGM | To extend the benefits of one or more Employee Stock Option Schemes of the Company as proposed in the Resolution No. 7 in this Notice to such person(s) who are in permanent employment of the following subsidiaries, whether working in India or out of India, including any Director, whether whole-time or otherwise (Shalimar Adhunik Nirman Limited, Eastern Speciality Paints & Coatings Private Limited), on such terms and conditions as may be fixed or determined by the Board in accordance with the provisions of the law or guidelines issued by the relevant Authorities. | For | For |
| 6-Aug-2013 | Shalimar Paints Ltd. | AGM | To appoint Mr. Sameer Nagpal as Managing Director and Chief Executive Officer of the company | For | For |
| 7-Aug-2013 | Aurobindo Pharma Ltd. | AGM | Adoption of Accounts | For | For |
| 7-Aug-2013 | Aurobindo Pharma Ltd. | AGM | Declaration of Dividend | For | For |
| | Aurobindo Pharma Ltd. | AGM | Re-appointment of Mr. P. Sarath Chandra Reddy as Director | For | For |
| | Aurobindo Pharma Ltd. | AGM | Re-appointment of Mr. K. Raghunathan as Director | For | For |
| | Aurobindo Pharma Ltd. | AGM | Re-appointment of Dr. M. Sivakumaran as Director Appointment of M/s S. R. Batliboi & Associates LLP, Chartered | For | For |
| 7-Aug-2013 7-Aug-2013 | Aurobindo Pharma Ltd. | AGM AGM | Accountants as Auditors Adoption of Accounts | For For | For For |
| 7-Aug-2013 7-Aug-2013 | | AGM | Declaration of Dividend | For | For |
| 7-Aug-2013 | | AGM | Re-appointment of Mr. Amit Kiran Deb as Director | For | For |
| 7-Aug-2013 | | AGM | Re-appointment of Mr. Y. P. Trivedi as Director | For | For |
| 7-Aug-2013 | | AGM | Re-appointment of Mrs. Priti V. Sireka as Director | For | For |
| 7-Aug-2013 | Emami Ltd. | AGM | Re-appointment of Mr. H. V. Agarwal as Director | For | For |
| 7-Aug-2013 | | AGM | Appointment of Auditors | For | For |
| 7-Aug-2013 | | AGM | Appointment of Mr. Pradip K. R. Khaitan as Director | For | For |
| 7-Aug-2013 | | AGM | Adoption of Accounts | For | For |
| 7-Aug-2013 | | AGM | Declaration of Dividend | For | For |
| 7-Aug-2013 | | AGM | Re-appointment of Dr. Kamal K. Sharma as a Director | For | For |
| 7-Aug-2013 | | AGM | Re-appointment of Ms. Vinita Gupta as a Director | For | For |
| 7-Aug-2013 7-Aug-2013 | | AGM AGM | Re-appointment of Mr. Nilesh Gupta as a Director Re-appointment of M/s Deloitte Haskins & Sells, Chartered Accountants as Auditors | For For | For For |
| 7-Aug-2013 | Lupin Ltd. | AGM | Appointment of Mr. Dileep C. Choksi as a Director | For | For |
| 7-Aug-2013 | | AGM | Investment by Flls upto 49% of the paid up share capital | For | For |
| 8-Aug-2013 | Adani Ports and Special Economic Zone Ltd. | AGM | Adoption of Accounts | For | For |
| 8-Aug-2013 | Adani Ports and Special Economic Zone Ltd. | AGM | Declaration of Dividend on Preference Shares | For | For |
| 8-Aug-2013 | Adani Ports and Special Economic Zone Ltd. | AGM | Declaration of Dividend on equity shares | For | For |



| Adain Ports and Special Economic AGM Re-appointment Adain Ports and Special Economic AGM Appointment Adain Ports and Special Economic AGM Appointment Accountants as Adain Ports and Special Economic AGM Appointment Accountants as Adain Ports and Special Economic AGM Appointment Accountants as Adain Ports and Special Economic AGM Appointment Adain Enterprises Ltd. AGM Adoption of AGM Adain Enterprises Ltd. AGM Adoption of AGM Adain Enterprises Ltd. AGM Adoption of AGM Acay Adain Enterprises Ltd. AGM Re-appointment Acay Adain Enterprises Ltd. AGM Re-appointment Acay Adain Enterprises Ltd. AGM Re-appointment Acay Adain Enterprises Ltd. AGM Appointment Acay Adain Adain Power Ltd. AGM Adoption of Acay Adain Adain Power Ltd. AGM Adain Adain Adain Adain Power Ltd. AGM Re-appointment Acay Adain Adain Power Ltd. AGM Re-appointment Acay Adain Power Ltd. AGM Acay Adain Acay Adain Adain Power Ltd. AGM Acay Acay Acay Acay Adain Power Ltd. AGM Acay | Resolution/Proposal | Management recommen- dation | Vote (For / Against / Abstain) |
|--------------------------------------------------------------------------------------------------------------------------------------------------------------------------------------------------------------------------------------------------------------------------------------------------------------------------------------------------------------------------------------------------------------------------------------------------------------------------------------------------------------------------------------------------------------------------------------------------------------------------------------------------------------------------------------------------------------------------------------------------------------------------------------------------------------------------------------------------------------------------------------------------------------------------------------------------------------------------------------------------------------------------------------------------------------------------------------------------------------------------------------------------------------------------------------------------------------------------------------------------------------------------------------------------------------------------------------------------------------------------------------------------------------------------------------------------------------------------------------------------------------------------------------------------------------------------------------------------------------------------------------------------------------------------------------------------------------------------------------------------------------------------------------------------------------------------------------------------------------------------------------------------------------------------------------------------------------------------------------------------------------------------------------------------------------------------------------------------------------------------------|-------------------------------------------------------------------------------------------------------------------|-----------------------------------|--------------------------------------|
| 8-Aug-2013 Adani Ports and Special Economic Zone Ltd. AGM Appointment Accountants at Secial Economic Zone Ltd. AGM Appointment of Zone Ltd. AGM Adoption of Accountants at Zone Ltd. AGM Re-appointment of Zone Ltd. AGM Adoption of Zone Ltd. AGM Appointment of Zone Ltd. AGM Adoption of Zone Ltd. AGM Adoption of Zone Zone Ltd. AGM Adoption of Zone Zone Ltd. AGM Adoption of Zone Zone Ltd. AGM Re-appointment of Zone Zone Ltd. AGM Adoption of Zone Zone Zone Ltd. AGM Adoption of Zone Zone Zone Ltd. AGM Re-appointment of Zone Zone Zone Zone Zone Zone Zone Zone | ent of Mr. Rajeeva Sinha as Director | For | For |
| 8-Aug-2013 Adani Ports and Special Economic Zone Ltd. AGM Appointment of Zone Ltd. AGM Adoption of AGM Re-appointment of Zone Ltd. AGM Adoption of AGM Re-appointment of Zone Ltd. AGM Appointment of Zone Ltd. AGM Appointment of Zone Ltd. AGM Appointment of Zone Ltd. AGM Re-appointment of Zone Ltd. AGM Appointment of Zone Ltd. AGM Re-appointment of Zone Ltd. AGM Ap | ent of Mr. D. T. Joseph as Director | For | For |
| 8-Aug-2013 Adani Ports and Special Economic Zone Ltd. AGM Appointment of S-Aug-2013 Adani Ports and Special Economic Zone Ltd. AGM Adoption of A AGM Adoption of A AGM S-Aug-2013 Adani Enterprises Ltd. AGM Re-appointment of S-Aug-2013 Adani Enterprises Ltd. AGM Re-appointment AGM Adani Enterprises Ltd. AGM Re-appointment AGM Adani Enterprises Ltd. AGM Re-appointment AGM AGM Adani Enterprises Ltd. AGM AGM Appointment ACCOUNTAINS AGM AGM AGM ACCOUNTAINS AGM | of M/s S. R. Batliboi & Associates LLP, Chartered as Auditors | For | For |
| S-Aug-2013 Adani Enterprises Ltd. AGM Adoption of As Aug-2013 Adani Enterprises Ltd. AGM Re-appointment S-Aug-2013 Adani Enterprises Ltd. AGM Re-appointment S-Aug-2013 Adani Enterprises Ltd. AGM Re-appointment Accountants S-Aug-2013 Adani Enterprises Ltd. AGM Re-appointment Accountants S-Aug-2013 Adani Enterprises Ltd. AGM Appointment the Company of S-Aug-2013 Adani Enterprises Ltd. AGM Re-appointment the Company of S-Aug-2013 Adani Power Ltd. AGM Re-appointment S-Aug-2013 Adani Power Ltd. AGM Appointment S-Aug-2013 Adani Power Ltd. AGM Appointment S-Aug-2013 Adani Power Ltd. AGM Appointment S-Aug-2013 Adani Power Ltd. AGM Agmointment S-Aug-2013 IL&FS Transportation Networks Ltd. AGM Re-appointment S-Aug-2013 IL&FS Transportation Networks Ltd. AGM Declaration of R-Aug-2013 IL&FS Transportation Networks Ltd. AGM Re-appointment S-Aug-2013 IL&FS Transportation Networks Ltd. AGM Appointment S-Aug-2013 Polaris Financial Technology Ltd. AGM Appointme | of Mr. G. K. Pillai as Director | For | For |
| 8-Aug-2013 Adani Enterprises Ltd. AGM Re-appointmer Adani Enterprises Ltd. AGM Re-appointmer Adani Enterprises Ltd. AGM Re-appointmer Adani Enterprises Ltd. AGM Re-appointment Accountants at Re-Aug-2013 Adani Enterprises Ltd. AGM Appointment Accountants at Re-Aug-2013 Adani Enterprises Ltd. AGM Appointment Accountants at Re-Aug-2013 Adani Enterprises Ltd. AGM Appointment Company in Adani Enterprises Ltd. AGM Appointment Company in Adani Enterprises Ltd. AGM Appointment Company in Adani Enterprises Ltd. AGM AdM Adoption of Accountants at Adani Enterprises Ltd. AGM AdM Adoption of Accountants at Adani Power Ltd. AGM Adoption of Accountants at Adani Power Ltd. AGM Re-appointment Company in Adani Power Ltd. AGM Re-appointment Company in Adani Power Ltd. AGM Adoption of Accountants at Adani Power Ltd. AGM Appointment Company in Adani Power Ltd. AGM Re-appointment Company in Adani Power Ltd. AGM Adoption of Accountant Adami Power Ltd. AGM Re-appointment Company in Adami Power Ltd. AGM Re-appointment Company in Adami Power Ltd. AGM Re-appointment Company in Adami Power Ltd. AGM Re-appointment Company Italiant Adami Power Ltd. AGM Appointment Company Italiant Power Ltd. AGM Appoint | of Mr. Sanjay Lalbhai as Director | For | For |
| 8-Aug-2013 Adani Enterprises Ltd. AGM Re-appointmer 8-Aug-2013 Adani Enterprises Ltd. AGM Appointment of 8-Aug-2013 Adani Enterprises Ltd. AGM Re-appointment 8-Aug-2013 Adani Power Ltd. AGM Appointment of 8-Aug-2013 Adani Power Ltd. AGM Appointment 8-Aug-2013 Adani Power Ltd. AGM Appointment 8-Aug-2013 IL&FS Transportation Networks Ltd. AGM Re-appointment 8-Aug-2013 IL&FS Transportation Networks Ltd. AGM Adoption of Active Sea Aug-2013 IL&FS Transportation Networks Ltd. AGM Re-appointment 8-Aug-2013 IL&FS Transportation Networks Ltd. AGM Appointment of Aug-2013 Polaris Financial Technology Ltd. AGM Appointment of Aug-2013 Godre Industries Ltd. AGM Re-appointment of Aug-2013 Godre Indust | | For | For |
| 8-Aug-2013 Adani Enterprises Ltd. AGM Re-appointment Accountants as 8-Aug-2013 Adani Enterprises Ltd. AGM Appointment Accountants as 8-Aug-2013 Adani Enterprises Ltd. AGM Appointment of Re-appointment of Re-appointment of Accountants as 4-Aug-2013 Adani Enterprises Ltd. AGM Appointment of Re-appointment of Re-appoint | | For | For |
| 8-Aug-2013 Adani Enterprises Ltd. AGM Appointment Accountants at 8-Aug-2013 Adani Enterprises Ltd. AGM Appointment C 8-Aug-2013 Adani Enterprises Ltd. AGM Appointment C 8-Aug-2013 Adani Enterprises Ltd. AGM Re-appointment C 8-Aug-2013 Adani Enterprises Ltd. AGM Re-appointment C 8-Aug-2013 Adani Enterprises Ltd. AGM Re-appointment C 8-Aug-2013 Adani Power Ltd. AGM Appointment C 8-Aug-2013 Adani Power Ltd. AGM Appointment C 8-Aug-2013 Adani Power Ltd. AGM Appointment C 8-Aug-2013 IL&FS Transportation Networks Ltd. AGM Re-appointment C 8-Aug-2013 IL&FS Transportation Networks Ltd. AGM Appointment C 8-Aug-2013 IL&FS Transportation Networks Ltd. AGM Adoption of AGM 8-Aug-2013 IL&FS Transportation Networks Ltd. AGM Re-appointment C 8-Aug-2013 IL&FS Transportation Networks Ltd. AGM Appointment C 8-Aug-2013 IL&FS Transportation Networks Ltd. AGM AGM Re-appointment C 8-Aug-2013 IL&FS Transportation Networks Ltd. AGM AgM Increase in Aug Agmintment C 9-Aug-2013 Polaris Financial Technology Ltd. AGM Appointment C 8-Aug-2013 Polaris Financial Technology Ltd. AGM Appointment C AGM Appointment C 9-Aug-2013 Polaris Financial Technology Ltd. AGM Appointment C 10-Aug-2013 Polaris Financial Technology Ltd. AGM Appointment C 10-Aug-2013 Godrej Industries Ltd. AGM Re-appointment C | ent of Mr. Vasant S. Adani as Director | For | For |
| 8-Aug-2013 Adani Enterprises Ltd. AGM Appointment of AGM Agmontal of AGM Agmontal of AGM Agmontment of AGM Agmontal of AGM Agmontment of AGM Agmontment of AGM Admile Enterprises Ltd. AGM AGM Admile Newer Ltd. AGM Agmontment of AGM Agmontme | ent of Mr. Anil Ahuja as Director | For | For |
| 8-Aug-2013 Adani Enterprises Ltd. AGM Re-appointment of Re-Aug-2013 Adani Enterprises Ltd. AGM Re-appointment of Re-Aug-2013 Adani Power Ltd. AGM Appointment of Re-Aug-2013 Il.8FS Transportation Networks Ltd. AGM Appointment of Re-Aug-2013 Il.8FS Transportation Networks Ltd. AGM Re-appointment of Re-Aug-2013 Il.8FS Transportation Networks Ltd. AGM AGM Increase in Aug Aga Aug-2013 Polaris Financial Technology Ltd. AGM AGM Adoption of act Re-Aug-2013 Polaris Financial Technology Ltd. AGM Appointment of Re-Aug-2013 Godrei Industries Ltd. AGM Re-Aug-2013 Godrei Industries Ltd. AGM Re-Aug-2013 Godrei Industries Ltd. AGM Re-A | | For | For |
| 8-Aug-2013 Adani Enterprises Ltd. AGM Re-appointment the Company of A 8-Aug-2013 Adani Power Ltd. AGM Re-appointment A 8-Aug-2013 Adani Power Ltd. AGM Re-appointment Re-Aug-2013 Adani Power Ltd. AGM Re-appointment Re-Aug-2013 Adani Power Ltd. AGM Re-appointment Re-Aug-2013 Adani Power Ltd. AGM Appointment as Auditors as Auditors Agmin Power Ltd. AGM Appointment Re-Aug-2013 Adani Power Ltd. AGM Appointment Re-Aug-2013 Adani Power Ltd. AGM Appointment Re-Aug-2013 Adani Power Ltd. AGM Appointment Re-Aug-2013 IL&FS Transportation Networks Ltd. AGM Re-appointment Re-Aug-2013 Polaris Financial Technology Ltd. AGM Adoption of act Re-Aug-2013 Polaris Financial Technology Ltd. AGM Adoption of act Re-Aug-2013 Polaris Financial Technology Ltd. AGM Appointment Re-Aug-2013 Godrej Industries Ltd. AGM Re-appointment Re-Aug-2013 Godrej Industries Ltd. AGM Re-appointment Re-Aug-2013 Godrej Industries Ltd. AGM Re-appointment Re-Aug-2013 Godrej Indu | of Dr. Ravindra Dholakia as Director | For | For |
| 8-Aug-2013 Adani Power Ltd. AGM Adoption of Are Re-appointment of Aug-2013 Adani Power Ltd. AGM Re-appointment of Agmillage and Adani Power Ltd. AGM Appointment of Re-appointment of Agmillage and Adani Power Ltd. AGM Appointment of Agmillage and Adani Power Ltd. AGM Appointment of Agmillage and Adani Power Ltd. AGM Appointment of Agmillage and Adaption of Agmillage and Adaption of Agmillage and Adaption of Agmillage and Agmillage a | of Mr. Berjis Desai as Director ent of Mr. Gautam S. Adani as Executive Chairman of | For | For |
| 8-Aug-2013 Adani Power Ltd. AGM Re-appointmer 8-Aug-2013 Adani Power Ltd. AGM Re-appointmer 8-Aug-2013 Adani Power Ltd. AGM Appointment of as Auditors 8-Aug-2013 Adani Power Ltd. AGM Appointment of as Auditors 8-Aug-2013 Adani Power Ltd. AGM Appointment of as Auditors 8-Aug-2013 Adani Power Ltd. AGM Appointment of as Auditors 8-Aug-2013 IL&FS Transportation Networks Ltd. AGM Adoption of Act and Again Power Ltd. AGM Re-appointmer 8-Aug-2013 IL&FS Transportation Networks Ltd. AGM Re-appointment as Auditors 8-Aug-2013 IL&FS Transportation Networks Ltd. AGM Re-appointment of Appointment of Again Power Ltd. AGM Re-appointment of Appointment of Again Power Ltd. AGM Re-appointment of Again Power Re-Aug-2013 Polaris Financial Technology Ltd. AGM Appointment of Appointment of Re-Aug-2013 Polaris Financial Technology Ltd. AGM Appointment of Re-Aug-2013 Polaris Financial Technology Ltd. AGM Appointment of Appointment of Polaris Financial Technology Ltd. AGM Appointment of Polaris Financial Technology Ltd. AGM Appointment of Agm Appointment o | for a period of five years with effect from 1.12.2013 | For | For |
| 8-Aug-2013 Adani Power Ltd. AGM Re-appointment of as Auditors 8-Aug-2013 Adani Power Ltd. AGM Appointment of as Auditors 8-Aug-2013 Adani Power Ltd. AGM Appointment of as Auditors 8-Aug-2013 IL&FS Transportation Networks Ltd. AGM Adoption of Ar Adoption Networks Ltd. AGM Re-appointmen Adoption of Ar Adoption of Ar Adoption Metworks Ltd. 8-Aug-2013 IL&FS Transportation Networks Ltd. AGM Re-appointmen Adoption Metworks Ltd. 8-Aug-2013 IL&FS Transportation Networks Ltd. AGM Re-appointmen Adoption Metworks Ltd. 8-Aug-2013 IL&FS Transportation Networks Ltd. AGM Re-appointmen Agoption Metworks Ltd. 8-Aug-2013 IL&FS Transportation Networks Ltd. AGM Re-appointmen Agoption Metworks Ltd. 8-Aug-2013 IL&FS Transportation Networks Ltd. AGM Re-appointmen Agoption Metworks Ltd. 8-Aug-2013 IL&FS Transportation Networks Ltd. AGM AGM Re-appointmen Agoption Metworks Ltd. 8-Aug-2013 IL&FS Transportation Networks Ltd. AGM AGM Appointment Agoption Metworks Ltd. </td <td></td> <td>For</td> <td>For</td> | | For | For |
| 8-Aug-2013 Adani Power Ltd. 8-Aug-2013 IL&FS Transportation Networks Ltd. 8-Aug-2013 Polaris Financial Technology Ltd. 8-Aug-2013 Godrej Industries Ltd. AGM Appointment Conductives Ltd. AGM Appointment Conductives Ltd. AGM Appointment Conductives Ltd | ent of Mr. Vijay Ranchan as Director | For | For |
| 8-Aug-2013 Adani Power Ltd. AGM Appointment of Re-appointment of R | ent of Mr. B. B. Tandon as Director | For | For |
| 8-Aug-2013 IL&FS Transportation Networks Ltd. AGM Re-appointmer years effective 8-Aug-2013 IL&FS Transportation Networks Ltd. AGM Declaration of Agnug-2013 IL&FS Transportation Networks Ltd. AGM Re-appointmer 8-Aug-2013 IL&FS Transportation Networks Ltd. AGM Re-appointment Cas Auditors 8-Aug-2013 IL&FS Transportation Networks Ltd. AGM Re-appointment Cas Auditors 8-Aug-2013 IL&FS Transportation Networks Ltd. AGM Re-appointment Cas Auditors 8-Aug-2013 IL&FS Transportation Networks Ltd. AGM Re-appointment Cas Auditors 8-Aug-2013 IL&FS Transportation Networks Ltd. AGM Re-appointment Cas Auditors 8-Aug-2013 IL&FS Transportation Networks Ltd. AGM Increase in Auditors 8-Aug-2013 Polaris Financial Technology Ltd. AGM Adoption of Agnug-2013 Polaris Financial Technology Ltd. AGM Declaration of Re-Aug-2013 Polaris Financial Technology Ltd. AGM Appointment Cas Aug-2013 Polaris Financial Technology Ltd. AGM Agmointment Cas Aug-2013 Polaris Financial Technology Ltd. AGM Re-appointment Cas Aug-2013 Godre Industries Ltd. AGM Appointment Cas Aug-2013 Godre Industries Ltd. AGM Appointment Cas Aug-2013 Godre Industries Ltd. AGM Appoint | of M/s Deloitte Haskins & Sells, Chartered Accountants | For | For |
| 8-Aug-2013 L&FS Transportation Networks Ltd. AGM Adoption of AGM 8-Aug-2013 L&FS Transportation Networks Ltd. AGM Re-appointmer 8-Aug-2013 L&FS Transportation Networks Ltd. AGM Appointment or 8-Aug-2013 L&FS Transportation Networks Ltd. AGM Re-appointmer 9-Aug-2013 Polaris Financial Technology Ltd. AGM Adoption of account 8-Aug-2013 Polaris Financial Technology Ltd. AGM Adoption of account 8-Aug-2013 Polaris Financial Technology Ltd. AGM Appointment 9-Aug-2013 AGM Agmaintment AGM Appointment 10-Aug-2013 Godrej Industries Ltd. AGM Agmaintment 10-Aug-2013 Godrej Industries Ltd. AGM Re-appointment 10-Aug-2013 Godrej Industries Ltd. AGM Appointment 10-Aug-2013 Agmaintment AGM Appointment 10-Aug-2013 Agmaintment Agmaintment Agmaintment Agmaintment | of Mr. C. P. Jain as Director | For | For |
| 8-Aug-2013 IL&FS Transportation Networks Ltd. AGM Adoption of Act | ent of Mr. Rajesh S. Adani as Managing Director for 5 to 01.04.2013 | For | For |
| 8-Aug-2013 IL&FS Transportation Networks Ltd. AGM Re-appointmer 8-Aug-2013 IL&FS Transportation Networks Ltd. AGM Re-appointmer 8-Aug-2013 IL&FS Transportation Networks Ltd. AGM Re-appointmer 8-Aug-2013 IL&FS Transportation Networks Ltd. AGM Appointment Cast Auditors AGM Appointment Cast Auditors AGM Appointment Cast Auditors AGM Appointment Cast Auditors AGM AGM Re-appointment Cast Auditors AGM Re-appointment Cast Auditors AGM Re-appointment Cast Auditors AGM Re-appointment Cast Aug-2013 IL&FS Transportation Networks Ltd. AGM Re-appointment Cast Aug-2013 IL&FS Transportation Networks Ltd. AGM AGM Re-appointment Cast Aug-2013 IL&FS Transportation Networks Ltd. AGM AGM Adoption of Act Aug-2013 Polaris Financial Technology Ltd. AGM Adoption of Act Aug-2013 Polaris Financial Technology Ltd. AGM Appointment Cast Aug-2013 Polaris Financial Technology Ltd. AGM Agmointment Cast Aug-2013 Polaris Financial Technology Ltd. AGM Appointment Cast Aug-2013 Adoption of Aug-2013 Adoption Aug-2013 Ad | Accounts | For | For |
| 8-Aug-2013 IL&FS Transportation Networks Ltd. AGM Re-appointmer 8-Aug-2013 IL&FS Transportation Networks Ltd. AGM Re-appointmer 8-Aug-2013 IL&FS Transportation Networks Ltd. AGM Appointment of as Auditors 8-Aug-2013 IL&FS Transportation Networks Ltd. AGM Re-appointmer 9-Aug-2013 IL&FS Transportation Networks Ltd. AGM Re-appointmer 10-Aug-2013 IL&FS Transportation Networks Ltd. AGM Re-appointmer 10-Aug-2013 IL&FS Transportation Networks Ltd. AGM Re-appointmer 10-Aug-2013 Polaris Financial Technology Ltd. AGM Adoption of accountants as accountants as accountants and appointment of accountants and accountants and appointment of accountants and accountants and accountants and appointment of accountants and ac | | For | For |
| 8-Aug-2013 IL&FS Transportation Networks Ltd. AGM Re-appointment of as Auditors 8-Aug-2013 IL&FS Transportation Networks Ltd. AGM Re-appointment of as Auditors 8-Aug-2013 IL&FS Transportation Networks Ltd. AGM Re-appointment of as Auditors 8-Aug-2013 IL&FS Transportation Networks Ltd. AGM Re-appointment of Results of MOA Re-appointment of MOA Results of MOA Increase in Auditors 8-Aug-2013 IL&FS Transportation Networks Ltd. AGM Increase in Auditors of MOA Results of MOA Appointment | ent of Mr. Arun K. Saha as a Director | For | For For |
| 8-Aug-2013 IL&FS Transportation Networks Ltd. AGM Re-appointment of as Auditors 8-Aug-2013 IL&FS Transportation Networks Ltd. AGM Re-appointment of Reappointment of Reappointm | ent of Mr. R. C. Sinha as a Director ent of Mr. H. P. Jamdar as a Director | For For | For |
| 8-Aug-2013 IL&FS Transportation Networks Ltd. AGM Re-appointment of MOA 8-Aug-2013 IL&FS Transportation Networks Ltd. AGM Re-appointment of MOA 8-Aug-2013 IL&FS Transportation Networks Ltd. AGM Re-appointment of MOA 8-Aug-2013 IL&FS Transportation Networks Ltd. AGM Increase in Aurof MOA 8-Aug-2013 Polaris Financial Technology Ltd. AGM Adoption of act Re-aug-2013 Polaris Financial Technology Ltd. AGM Appointment of Re-Aug-2013 Polaris Financial Technology Ltd. AGM Payment of column of Re-Aug-2013 Polaris Financial Technology Ltd. AGM Appointment of Polaris Financial Technology Ltd. AGM Payment of column of Re-Aug-2013 Polaris Financial Technology Ltd. AGM Payment of column of Re-Aug-2013 Godrej Industries Ltd. AGM AGM Adoption of Action-Aug-2013 Godrej Industries Ltd. AGM Re-appointment of Re-Aug-2013 Godrej Industries Ltd. AGM Appointment of Re-A | of M/s Deloitte Haskins & Sells, Chartered Accountants | | |
| 8-Aug-2013 IL&FS Transportation Networks Ltd. AGM Re-appointmer years with effe Re-aug-2013 IL&FS Transportation Networks Ltd. AGM Re-appointmer years with effe Re-aug-2013 IL&FS Transportation Networks Ltd. AGM Increase in Augorian | ent of Mr. K. Ramchand as Managing Director for 5 | For | For |
| 8-Aug-2013 Polaris Financial Technology Ltd. AGM Appointment of B-Aug-2013 Polaris Financial Technology Ltd. AGM Appointment of Polaris Financial Technology Ltd. AGM Appointment of Polaris Financial Technology Ltd. AGM Payment of column of Polaris Financial Technology Ltd. AGM Appointment of Polaris Financial Technology Ltd. AGM Adoption of Acceptation of Polaris Financial Technology Ltd. AGM Adoption of Acceptation of Polaris Financial Technology Ltd. AGM Re-appointment On-Aug-2013 Godrej Industries Ltd. AGM Appointment On-Aug-2013 Godrej Industries Ltd. AGM Appointmen | ect from 1.4.2013 ent of Mr. Mukund Sapre as Wholetime Director for 5 | For | For |
| 8-Aug-2013 Polaris Financial Technology Ltd. AGM Adoption of ac 8-Aug-2013 Polaris Financial Technology Ltd. AGM Appointment of 8-Aug-2013 Polaris Financial Technology Ltd. AGM Payment of cor Appointment of 10-Aug-2013 Polaris Financial Technology Ltd. AGM Payment of 20-Aug-2013 Polaris Financial Technology Ltd. AGM Agmointment of 20-Aug-2013 Polaris Financial Technology Ltd. AGM Agmointment of 20-Aug-2013 Godrej Industries Ltd. AGM Adoption of Agmointment of 20-Aug-2013 Godrej Industries Ltd. AGM Re-appointment 10-Aug-2013 Godrej Industries Ltd. AGM Appointment 0 as Auditors 10-Aug-2013 Godrej Industries Ltd. AGM Appointment 0 as Auditors 10-Aug-2013 Godrej Industries Ltd. AGM Appointment 0 as Auditors 10-Aug-2013 Godrej Industries Ltd. AGM Appointment 0 as Auditors 10-Aug-2013 Godrej Industries Ltd. AGM Appointment 0 as Auditors 10-Aug-2013 Godrej Industries Ltd. AGM Appointment 0 as Auditors 10-Aug-2013 Godrej Industries Ltd. AGM Appointment 0 as Auditors 10-Aug-2013 Godrej Industries Ltd. AGM Appointment 0 as Auditors 10-Aug-2013 Godrej Industries Ltd. AGM Appointment 0 as Auditors 10-Aug-2013 Godrej Industries Ltd. AGM Appointment 0 | ect from 1.4.2013 uthorised share Capital and amendment to Clause V | For | For |
| 8-Aug-2013 Polaris Financial Technology Ltd. AGM Appointment of Reaugraph Polaris Financial Technology Ltd. AGM Appointment of Reaugraph Polaris Financial Technology Ltd. AGM Appointment of Reaugraph Polaris Financial Technology Ltd. AGM Appointment of AGM AGM Appointment of AGM AGM Appointment of AGM AGM AGM AGM ADPOINTMENT of AGM | <u> </u> | For | For |
| 8-Aug-2013 Polaris Financial Technology Ltd. AGM Appointment of Agmin Agmin Agmin Agmin Appointment of Agmin Ag | | For | For |
| 8-Aug-2013 Polaris Financial Technology Ltd. AGM Appointment of accountants as 8-Aug-2013 Polaris Financial Technology Ltd. AGM Appointment of 8-Aug-2013 Polaris Financial Technology Ltd. AGM Appointment of 8-Aug-2013 Polaris Financial Technology Ltd. AGM Appointment of 8-Aug-2013 Polaris Financial Technology Ltd. AGM Payment of column Aground Agrointment of Agmin Agrointment of Polaris Financial Technology Ltd. AGM Payment of column Agmin Agrointment of Polaris Financial Technology Ltd. AGM Payment of Column Agmin Agrointment of Polaris Financial Technology Ltd. AGM Agmin Agrointment of Polaris Financial Technology Ltd. AGM Agmin Agrointment of Polaris Financial Technology Ltd. AGM Adoption of Agmin Agmin Adoption of Agmin Agmi | of Mr. Arvind Kumar as director | For For | For For |
| 8-Aug-2013 Polaris Financial Technology Ltd. AGM Appointment accountants as 8-Aug-2013 Polaris Financial Technology Ltd. AGM Appointment of 8-Aug-2013 Polaris Financial Technology Ltd. AGM Appointment of 8-Aug-2013 Polaris Financial Technology Ltd. AGM Appointment of 20-Aug-2013 Polaris Financial Technology Ltd. AGM Payment of column of 20-Aug-2013 Polaris Financial Technology Ltd. AGM Payment of 20-Aug-2013 Polaris Financial Technology Ltd. AGM Payment of 20-Aug-2013 Polaris Financial Technology Ltd. AGM Payment of 20-Aug-2013 Godrej Industries Ltd. AGM Adoption of Agrointment of 20-Aug-2013 Godrej Industries Ltd. AGM Payment of 20-Aug-2013 Godrej Industries Ltd. AGM Re-appointment 10-Aug-2013 Godrej Industries Ltd. AGM Agmointment of 20-Aug-2013 Godrej Industries Ltd. AGM Appointment of 20-A | of Mr. Satya Pal as director | For | For |
| 8-Aug-2013 Polaris Financial Technology Ltd. AGM Appointment of 8-Aug-2013 Polaris Financial Technology Ltd. AGM Appointment of 8-Aug-2013 Polaris Financial Technology Ltd. AGM Payment of color Appointment of Polaris Financial Technology Ltd. AGM Payment of color Appointment of Polaris Financial Technology Ltd. AGM Polaris Financial Technology Ltd. AGM Agmointment of Polaris Financial Technology Ltd. AGM Appointment of Polaris Financial Technology Ltd. AGM Appointment of Polaris Financial Technology Ltd. AGM Adoption of Agmointment of Polaris Financial Technology Ltd. AGM Adoption of Agmointment of Polaris Financial Technology Ltd. AGM Adoption of Agmointment of Polaris Financial Technology Ltd. AGM Agmointment of Polaris Financial Technology Ltd. AGM Re-appointment of Polaris Financial Technology Ltd. AGM Appointment of Polaris Financial Techn | of M/s S. R. Batliboi & Associates, LLP Chartered | For | For |
| 8-Aug-2013 Polaris Financial Technology Ltd. AGM Payment of col 8-Aug-2013 Polaris Financial Technology Ltd. AGM place of profit Software Lab II 8-Aug-2013 Polaris Financial Technology Ltd. AGM Appointment of place of profit Software Lab II 10-Aug-2013 Godrei Industries Ltd. AGM Adoption of Act Aug-2013 Godrei Industries Ltd. AGM Declaration of 10-Aug-2013 Godrei Industries Ltd. AGM Re-appointment of 10-Aug-2013 Godrei Industries Ltd. AGM Re-appointment of 10-Aug-2013 Godrei Industries Ltd. AGM Re-appointment 10-Aug-2013 Godrei Industries Ltd. AGM Re-appointment 10-Aug-2013 Godrei Industries Ltd. AGM Re-appointment of 10-Aug-2013 Godrei Industries Ltd. AGM Re-appointment of 10-Aug-2013 Godrei Industries Ltd. AGM AGM Re-appointment of 10-Aug-2013 Godrei Industries Ltd. AGM AGM Appointment of 10-Aug-2013 Godrei Industries Ltd. AGM AgM Appointment of 10-Aug-2013 Godrei Industries Ltd. AGM AgM Appointme | of Mr. Rajesh Mehta as director | For | For |
| 8-Aug-2013 Polaris Financial Technology Ltd. AGM place of profit Software Lab II 8-Aug-2013 Polaris Financial Technology Ltd. AGM Appointment of place of profit 10-Aug-2013 Godrej Industries Ltd. AGM Adoption of Act 10-Aug-2013 Godrej Industries Ltd. AGM Declaration of 10-Aug-2013 Godrej Industries Ltd. AGM Re-appointment 10-Aug-2013 Godrej Industries Ltd. AGM Appointment of as Auditors 10-Aug-2013 Godrej Industries Ltd. AGM Appointment of AGM Appointment 10-Aug-2013 Godrej Industries Ltd. AGM AgM Appointment 10-Aug-2013 Godrej Industries Ltd. A | of Mr. V. Balaram as director | For | For |
| 8-Aug-2013 Polaris Financial Technology Ltd. AGM place of profit Software Lab II 8-Aug-2013 Polaris Financial Technology Ltd. AGM Appointment of place of profit 10-Aug-2013 Godrej Industries Ltd. AGM Adoption of Act 10-Aug-2013 Godrej Industries Ltd. AGM Declaration of 10-Aug-2013 Godrej Industries Ltd. AGM Re-appointment 10-Aug-2013 Godrej Industries Ltd. AGM Appointment of as Auditors 10-Aug-2013 Godrej Industries Ltd. AGM Appointment of Agpointment 10-Aug-2013 Godrej Industries Ltd. AGM Appointment 0-Aug-2013 Godrej I | ommission to non executive directors | For | For |
| 8-Aug-2013 Polaris Financial Technology Ltd. AGM place of profit 10-Aug-2013 Godrei Industries Ltd. AGM Adoption of Ai 10-Aug-2013 Godrei Industries Ltd. AGM Re-appointmer 10-Aug-2013 Godrei Industries Ltd. AGM Appointment of as Auditors 10-Aug-2013 Godrei Industries Ltd. AGM Appointment of a 10-Aug-2013 AGM Agmain a 10-Aug-2013 AGM Agmai | | | For |
| 10-Aug-2013 Godrej Industries Ltd. AGM Adoption of Industries Ltd. AGM Re-appointmen Industries Ltd. AGM Appointment Industries Ltd. | of Ms. Ruchira Gupta, relative of the director to hold a sa assistant Manager - MIS | For | For |
| 10-Aug-2013 Godrej Industries Ltd. AGM Re-appointmer 10-Aug-2013 Godrej Industries Ltd. AGM Appointment of as Auditors 10-Aug-2013 Godrej Industries Ltd. AGM Appointment of Appointment of Agm 10-Aug-2013 Godrej Industries Ltd. AGM Appointment of Appointment of Agm 10-Aug-2013 Godrej Industries Ltd. AGM Appointment of Agm | Accounts | For | For |
| 10-Aug-2013 Godrej Industries Ltd. AGM Re-appointmer 10-Aug-2013 Godrej Industries Ltd. AGM Re-appointmer 10-Aug-2013 Godrej Industries Ltd. AGM Re-appointmer 10-Aug-2013 Godrej Industries Ltd. AGM Appointment of as Auditors 10-Aug-2013 Godrej Industries Ltd. AGM Appointment of Appointment of Agm 10-Aug-2013 Godrej Industries Ltd. AGM Appointment of Appointment of Agm | | For | For |
| 10-Aug-2013 Godrej Industries Ltd. AGM Re-appointmer 10-Aug-2013 Godrej Industries Ltd. AGM Re-appointmer 10-Aug-2013 Godrej Industries Ltd. AGM Appointment of as Auditors 10-Aug-2013 Godrej Industries Ltd. AGM Appointment of Appointment of Agm 10-Aug-2013 Godrej Industries Ltd. AGM Appointment of Appointment of Agm 10-Aug-2013 Godrej Industries Ltd. AGM Appointment of Agm | ent of Mr. K. K. Dastur as Director | For | For |
| 10-Aug-2013 Godrej Industries Ltd. AGM Re-appointment of Appointment of Appointment of Appointment of AgM 10-Aug-2013 Godrej Industries Ltd. AGM Appointment of Appointment of Appointment of Appointment of Agm 10-Aug-2013 Godrej Industries Ltd. AGM Appointment of App | ent of Mr. A. B. Godrej as Director | For | For |
| 10-Aug-2013 Godrej Industries Ltd. AGM Appointment of as Auditors 10-Aug-2013 Godrej Industries Ltd. AGM Appointment of AGM ADM ADM ADM AGM ADM ADM ADM ADM ADM ADM ADM ADM ADM AD | ent of Mr. A. B. Chaudhury as Director ent of Mr. V. M. Crishna as Director | For For | For For |
| 10-Aug-2013 Godrej Industries Ltd. AGM Appointment of 10-Aug-2013 Godrej Industries Ltd. AGM Appointment of 10-Aug-2013 Godrej Industries Ltd. | of M/s Kalyaniwalla & Mistry, Chartered Accountants | For | For |
| 10-Aug-2013 Godrej Industries Ltd. AGM Appointment of | of Mr. K. M. Elavia as Director | For | For |
| | of Mr. N. S. Nabar as Director | For | For |
| 10-Aug-2013 Godrej Industries Ltd. AGM as ED & Pre 31.03.2016 | of Mr. N. S. Nabar as Wholetime Director designated esident (Chemicals) effective from 01.05.2013 to | For | For |
| to 31.03.2017 | | For | For |
| | of Godrej Industries Ltd. Employee Stock Option Plan I of Godrej Industries Ltd. Employee Stock Option Plan II | For For | For |



| Meeting Date | Company Name | Type of Meeting [AGM/EGM/ Court Convened (CRT)/Postal Ballot (PB)] | Resolution/Proposal | Management recommen- dation | Against / Abstain) |
|-----------------|---------------------------------------------------------------------------------|--------------------------------------------------------------------------------|-----------------------------------------------------------------------------------------------------------------------------------------------------------------------------------------------------------------------------------------------------------|-----------------------------------|-----------------------|
| | Britannia Industries Ltd. | AGM | Adoption of Accounts | For | For |
| 12-Aug-2013 | Britannia Industries Ltd. | AGM | Declaration of Dividend | For | For |
| 12-Aug-2013 | Britannia Industries Ltd. | AGM | Re-appointment of Mr. Nasser Munjee as Director | For | For |
| 12-Aug-2013 | Britannia Industries Ltd. | AGM | Re-appointment of Mr. Ness N. Wadia as Director | For | For |
| 12-Aug-2013 | Britannia Industries Ltd. | AGM | Re-appointment of Dr. Vijay L. Kelkar as Director | For | For |
| | Britannia Industries Ltd. | AGM | Re-appointment of Mr. Nusli N. Wadia as Director | For | For |
| | Britannia Industries Ltd. | AGM | Appointment of M/s BSR & Co, Chartered Accountants as Auditors | For | For |
| | Jyothy Laboratories Ltd. | AGM | Adoption of Accounts | For | For |
| | Jyothy Laboratories Ltd. | AGM | Declaration of Dividend | For | For |
| | Jyothy Laboratories Ltd. | AGM | Re-appointment of Mr. K. P. Padmakumar as a Director | For | For |
| | Jyothy Laboratories Ltd. | AGM | Re-appointment of Mr. Ripin R. Shah as a Director | For | For |
| • | Jyothy Laboratories Ltd. | AGM | Re-appointment of M/s S. R. Batliboi & Associates LLP, Chartered | For | For |
| 12-Aug-2013 | Jyothy Laboratories Ltd. | AGM | Accountants as Auditors Ratification of payment of remuneration to Mr. M. P. Ramachandran, MD | For | For |
| 12-Aug-2013 | Jyothy Laboratories Ltd. | AGM | Ratification of payment of remuneration to Mr. K. Ullas Kamath, Joint MD | For | For |
| 12-Aug-2013 | Jyothy Laboratories Ltd. | AGM | Ratification of payment of remuneration to Ms. M. R. Jyothy, Wholetime Director | For | For |
| 12-Aug-2013 | Jyothy Laboratories Ltd. | AGM | Ratification of payment of remuneration to Mr. S. Raghunandan, Wholetime Director | For | For |
| 12-Aug-2013 | Larsen & Toubro Ltd. | CRT | To approve the proposed scheme of arrangement between Larsen & | For | For |
| | Oracle Financial Services Software Ltd. | AGM | Toubro Limited and L&T Hydrocarbon Engineering Limited Adoption of Accounts | For | For |
| | Oracle Financial Services Software Ltd. | AGM | Re-appointment of Mr. Derek H. Williams as Director | For | For |
| | Oracle Financial Services Software Ltd. | AGM | Re-appointment of Mr. Chaitanya Kamat as Director | For | For |
| | Oracle Financial Services Software Ltd. | AGM | Appointment of Auditors | | |
| | | | | For | For |
| | Oracle Financial Services Software Ltd. | AGM | Appointment of Branch Auditors | For | For |
| | Oracle Financial Services Software Ltd. | AGM | Appointment of Mr. Richard Jackson as Director | For | For |
| | Oracle Financial Services Software Ltd. | AGM | Appointment of Ms. Samantha Wellington as Director | For | For |
| | Oracle Financial Services Software Ltd. Oracle Financial Services Software Ltd. | AGM AGM | Appointment of Mr. Harinder Singh as Director Re-appointment of Mr. Chaitanya Kamat as MD & CEO for 3 years | For For | For For |
| 14-Aug-2013 | Tata Steel Ltd. | AGM | effective 25.10.2013 Adoption of Accounts | For | For |
| | Tata Steel Ltd. | AGM | Declaration of Dividend | For | For |
| | Tata Steel Ltd. | AGM | Re-appointment of Mr. Nusli N Wadia as Director | For | For |
| 14-Aug-2013 | Tata Steel Ltd. | AGM | Re-appointment of Mr. Subodh Bhargava as Director | For | For |
| 14-Aug-2013 | Tata Steel Ltd. | AGM | Re-appointment of Mr. Jacobus Schraven as Director | For | For |
| 14-Aug-2013 | Tata Steel Ltd. | AGM | Re-appointment of Dr. Karl-Ulrich Koehler as Director | For | For |
| 14-Aug-2013 | Tata Steel Ltd. | AGM | Appointment of Auditors | For | For |
| 14-Aug-2013 | Tata Steel Ltd. | AGM | Appointment of Mr. D K. Mehrotra as Director | For | For |
| 14-Aug-2013 | Tata Steel Ltd. | AGM | Appointment of Mr. Koushik Chatterjee as Director | For | For |
| | Tata Steel Ltd. | AGM | Appointment of Mr. O. P. Bhatt as Director | For | For |
| | Tata Steel Ltd. | AGM | Appointment of Mr. Koushik Chatterjee as Executive Director & Group CFO for 5 years effective 09.11.2012 | For | For |
| 16-Aug-2013 | Tata Power Company Ltd. | AGM | Adoption of Accounts | For | For |
| | Tata Power Company Ltd. | AGM | Declaration of Dividend | For | For |
| | Tata Power Company Ltd. | AGM | Re-appointment of Mr. R. Gopalakrishnan as Director | For | For |
| | Tata Power Company Ltd. | AGM | Re-appointment of Mr. N. H. Mirza as Director | For | For |
| | Tata Power Company Ltd. | AGM | Re-appointment of Mr. Thomas Mathew T as Director | For | For |
| | Tata Power Company Ltd. | AGM | Appointment of Auditors | For | For |
| 16-Aug-2013 | Tata Power Company Ltd. | AGM | Appointment of Mr. Vishakha Mulye as Director Re-appointment of Mr. S. Padmanabhan as Executive Director for 5 | For | For |
| | Tata Power Company Ltd. | AGM | years effective 06.02.2013 | For | For |
| | Tata Power Company Ltd. | AGM | Commission to Non-Executive Directors | For | For |
| | Tata Power Company Ltd. | AGM | Appointment of Branch Auditors | For | For |
| | Grasim Industries Ltd. | AGM | Adoption of accounts | For | For |
| | Grasim Industries Ltd. | AGM | Declaration of dividend | For | For |
| | Grasim Industries Ltd. | AGM | Appointment of Mr. Shailendra K. Jain as director | For | For |
| | Grasim Industries Ltd. | AGM | Appointment of Dr. Thomas M. Connelly as director | For | For |
| | Grasim Industries Ltd. | AGM | Appointment of Mr. M. L. Apte as director | For | For |
| | Grasim Industries Ltd. | AGM | Appointment of Mr. R. C. Bhargava as director | For | For |
| 17-Aug-2013 | Grasim Industries Ltd. | AGM | Appointment of auditors | For | For |
| 17-Aug-2013 | Grasim Industries Ltd. | AGM | Appointment of M/s Vidyarthi & Sons, Chartered accountants as branch auditors | For | For |
| 17-Aug-2013 | Grasim Industries Ltd. | AGM | To grant Grasim Industries Limited Employee Stock Option Scheme - 2013 to the employees of the company | For | For |
| 17-Aug-2013 | Grasim Industries Ltd. | AGM | To grant Grasim Industries Limited Employee Stock Option Scheme - 2013 to the employees of the subsidiary of the company | For | For |
| 19-Aug-2013 | Hathway Cable & Datacom Ltd. | EGM | To create, offer, issue and allot, for cash, 38,70,000 fully paid up equity shares to P6 Asia Holding Investments IV (Mauritius) Limited at a price of ₹ 284, including premium of ₹ 274 aggregating upto ₹ 109,90,80,000 on preferential allotment basis | For | For |



| Meeting Date | Company Name | Type of Meeting [AGM/EGM/ Court Convened (CRT)/Postal Ballot (PB)] | Resolution/Proposal | Management recommen- dation | Vote (For / Against / Abstain) |
|----------------------------|---------------------------------------------------------------------|--------------------------------------------------------------------------------|------------------------------------------------------------------------------------------------------------------------------------------------------------------------------------------------------------------------------------|-----------------------------------|--------------------------------------|
| 19-Aug-2013 | Hathway Cable & Datacom Ltd. | EGM | To create, offer, issue and allot, for cash, 14,05,000 fully paid up equity shares tp Hathway Investments Pvt Ltd. at a price of ₹ 284, including premium of ₹ 274 aggregating upto ₹ 39,90,20,000 on preferential allotment basis | For | For |
| | PTC India Financial Services Ltd. | AGM | Adoption of Accounts | For | For |
| | PTC India Financial Services Ltd. | AGM | Declaration of dividend @ 16% | For | For |
| | PTC India Financial Services Ltd. PTC India Financial Services Ltd. | AGM AGM | Re-appointment of Mr. I. J. Kapoor as a Director | For For | For |
| | PTC India Financial Services Ltd. PTC India Financial Services Ltd. | AGM | Re-appointment of Mr. Hemant Bhargava as a Director Re-appointment of Mr. Ved Jain as a Director | For | For For |
| | PTC India Financial Services Ltd. | AGM | Re-appointment of Mr. Deepak Chatterjee as a Director | For | For |
| | PTC India Financial Services Ltd. | AGM | Appointment of M/s K. G. Somani & Co, Chartered Accountants as Auditors | For | For |
| 19-Aug-2013 | PTC India Financial Services Ltd. | AGM | Appointment of Mr. M. S. Babu as a Director | For | For |
| | PTC India Financial Services Ltd. | AGM | Appointment of Mr. S. N. Goel as Wholetime Director for 5 years with effect from 27.9.2013 | For | For |
| 19-Aug-2013 | PTC India Financial Services Ltd. | AGM | Appointment of Mr. Deepak Amitabh as Chairman and Managing Director for 5 years with effect from 16.10.2012 | For | For |
| 19-Aug-2013 | PTC India Financial Services Ltd. | AGM | Appointment of Mr. Pallav Kapoor as Employee holding office or place of profit | For | For |
| 19-Aug-2013 | | AGM | Adoption of Accounts | For | For |
| 19-Aug-2013 | | AGM | Declaration of Dividend | For | For |
| 19-Aug-2013 | | AGM | Re-appointment of Mr. Nasser Munjee as Director | For | For |
| 19-Aug-2013 | | AGM AGM | Re-appointment of Mr. Nani Javeri as Director Re-appointment of Mr. N. N. Tata as Director | For For | For For |
| 19-Aug-2013 19-Aug-2013 | | AGM | Appointment of Mr. Thomas Mathew T as Director | For | For |
| 19-Aug-2013 | | AGM | Re-appointment of M/s Deloitte Haskins & Sells, Chartered Accountants as Auditors | For | For |
| 21-Aug-2013 | KEC International Ltd. | AGM | Adoption of accounts | For | For |
| 21-Aug-2013 | KEC International Ltd. | AGM | Declaration of dividend | For | For |
| | KEC International Ltd. | AGM | Appointment of Mr. S. M. Kulkarni as director | For | For |
| | KEC International Ltd. | AGM | Retirement of Mr. J. M. Kothary as director | For | For |
| | KEC International Ltd. KEC International Ltd. | AGM AGM | Retirement of Mr. P. A. Makwana as director Appointment of M/s Deloitte Haskins & Sells, Chartered Accountants | For For | For For |
| | KEC International Ltd. | AGM | as auditors Appointment of branch auditors | For | For |
| | KEC International Ltd. | AGM | Appointment of branch additions Appointment of Mr. S. M. Trehan as director | For | For |
| 21-Aug-2013 | KEC International Ltd. | AGM | To borrow upto ₹ 16,000 crore | For | For |
| 21-Aug-2013 | KEC International Ltd. | AGM | Revision of remuneration to Mr. R. D. Chandak, MD | For | For |
| | Tata Motors Ltd. | AGM | Adoption of accounts | For | For |
| | Tata Motors Ltd. | AGM | Declaration of dividend | For | For |
| | Tata Motors Ltd. Tata Motors Ltd. | AGM AGM | Appointment of Mr. Nusli Wadia as director Appointment of Dr. Raghunath A. Mashelkar as director | For For | For For |
| | Tata Motors Ltd. | AGM | Appointment of Dr. Ragnunath A. Masheikar as director Appointment of auditors | For | For |
| | Tata Motors Ltd. | AGM | Appointment of additions Appointment of Ms. Falguni S. Nayar as director | For | For |
| | Tata Motors Ltd. | AGM | Appointment of Mr. Karl J. Slym as director | For | For |
| | Tata Motors Ltd. | AGM | Appointment of Mr. Karl J. Slym as MD for 5 years | For | For |
| | Tata Motors Ltd. | AGM | Payment of commission to non wholetime directors | For | For |
| | Tata Motors Ltd. | AGM | To increase the limit of FII holding for ordinary shares | For | For |
| | Tata Motors Ltd. Tata Motors Ltd. | AGM AGM | Adoption of Accounts Declaration of dividend | For For | For For |
| | Tata Motors Ltd. | AGM | Re-appointment of Mr. Nulsi Wadia as a Director | For | For |
| 21-Aug-2013 | Tata Motors Ltd. | AGM | Re-appointment of Dr. Raghunath A. Mashekar as a Director | For | For |
| 21-Aug-2013 | Tata Motors Ltd. | AGM | Appointment of Auditors | For | For |
| 21-Aug-2013 | Tata Motors Ltd. | AGM | Appointment of Ms. Falguni S. Nayar as a Director | For | For |
| | Tata Motors Ltd. Tata Motors Ltd. | AGM AGM | Appointment of Mr. Karl J. Slym as a Director Appointment of Mr. Karl J. Slym as Managing Director for 5 years | For For | For For |
| | Tata Motors Ltd. | AGM | with effect from 13.9.2012 Payment of Commission to Non Wholetime Directors | For | For |
| | Tata Motors Ltd. | AGM | Increase in the limit for holding by registered FIIs for 'A' Ordinary shares | For | For |
| | Kewal Kiran Clothing Ltd. | AGM | Adoption of accounts | For | For |
| | Kewal Kiran Clothing Ltd. | AGM | Declaration of dividend | For | For |
| | Kewal Kiran Clothing Ltd. | AGM | Appointment of Mr. Hemant P. Jain as director | For | For |
| | Kewal Kiran Clothing Ltd. Kewal Kiran Clothing Ltd. | AGM AGM | Appointment of Mr. Vikas P. Jain as director Appointment of Dr. Prakash A. Mody as director | For For | For For |
| | Kewal Kiran Clothing Ltd. | AGM | Appointment of M/s Jain & Trivedi, Chartered accountants as lauditors | For | For |
| 22-Aug-2013 | Kewal Kiran Clothing Ltd. | AGM | Appointment of M/s N. A. Shah Associates, Chartered accountants as joint statutory auditors | For | For |
| 22-Aug-2013 | Kewal Kiran Clothing Ltd. | AGM | Appointment of Mr. Yogesh Thar as director | For | For |
| | Kewal Kiran Clothing Ltd. | AGM | Revision of remuneration payable to Mr. Pankaj Jain, relative of the director and is holding a place of profit as President - Retail | | For |



| Meeting Date | Company Name | Type of Meeting [AGM/EGM/ Court Convened (CRT)/Postal Ballot (PB)] | Resolution/Proposal | Management recommen- dation | Vote (For / Against / Abstain) |
|-----------------|-----------------------------------------------------------|--------------------------------------------------------------------------------|--------------------------------------------------------------------------------------------------------------------------------------|-----------------------------------|--------------------------------------|
| 22-Aug-2013 | Kewal Kiran Clothing Ltd. | AGM | Revision of remuneration payable to Mr. Hitendra Jain, relative of the | For | For |
| | Larsen & Toubro Ltd. | AGM | director and is holding a place of profit as Manager Adoption of Accounts | For | For |
| | Larsen & Toubro Ltd. | AGM | Declaration of Dividend | For | For |
| 22-Aug-2013 | Larsen & Toubro Ltd. | AGM | Retirement of Mrs. Bhagyam Ramani from Directorship | For | For |
| 22-Aug-2013 | Larsen & Toubro Ltd. | AGM | Re-appointment of Mr. Subodh Bhargava as Director | For | For |
| | Larsen & Toubro Ltd. Larsen & Toubro Ltd. | AGM AGM | Appointment of Mr. Shailendra Roy as Director Appointment of Mr. R. Shankar Raman as Director | For For | For For |
| | Larsen & Toubro Ltd. | AGM | Re-appointment of Mr. M. M. Chitale as Director | For | For |
| 22-Aug-2013 | Larsen & Toubro Ltd. | AGM | Appointment of Mr. M. Damodaran as Director | For | For |
| | Larsen & Toubro Ltd. | AGM | Appointment of Mr. Vikram Singh Mehta as Director | For | For |
| | Larsen & Toubro Ltd. | AGM | To issue of securities not exceeding US\$ 600 million or ₹ 3,200 crore Fixing Commissions on the operating net profits after tax for | | For |
| | Larsen & Toubro Ltd. | AGM | Executive Chairman, CEO & MD, Dep. MD and Wholetime Directors Re-appointment of M/s Sharp & Tannan, Chartered Accountants as | FOF | For |
| | Larsen & Toubro Ltd. | AGM | Auditors To approve the Scheme of Arrangement between Tata | For | For |
| | Tata Communications Ltd. Dish TV India Ltd. | CRT AGM | Communications Ltd. with S&A Internet Services Private Limited Adoption of accounts | For For | For For |
| | Dish TV India Ltd. | AGM | Appointment of Mr. Subhash Chandra as director | For | For |
| 23-Aug-2013 | Dish TV India Ltd. | AGM | Appointment of Mr. Eric Louis Zinterhofer as director | For | For |
| | Dish TV India Ltd. | AGM | Appointment of M/s BSR & CO, Chartered accountants as auditors | For | For |
| | Engineers India Ltd. | AGM | Adoption of accounts | For | For |
| | Engineers India Ltd. Engineers India Ltd. | AGM AGM | Declaration of dividend Appointment of Mr. D. Moudgil as director | For For | For For |
| | Engineers India Ltd. | AGM | Appointment of Mr. Sanjay Gupta as director | For | For |
| 23-Aug-2013 | Engineers India Ltd. | AGM | Appointment of Dr. J. P. Gupta as director | For | For |
| 23-Aug-2013 | Engineers India Ltd. | AGM | Appointment of Mr. Binoy Chatterjee as director | For | For |
| | Engineers India Ltd. Engineers India Ltd. | AGM AGM | Appointment of auditors by CAG of India Appointment of Dr. Archana S. Mathur as director | For For | For For |
| | Engineers India Ltd. | AGM | Appointment of Ms. Veena Swarup as director | For | For |
| | Engineers India Ltd. | AGM | Appointment of Mr. Ajay N. Deshpande as director | For | For |
| | Engineers India Ltd. | AGM | Appointment of Mr. R. N. Choubey as director | For | For |
| | Gujarat Fluorochemicals Ltd. Gujarat Fluorochemicals Ltd. | AGM AGM | Adoption of accounts Declaration of dividend | For For | For For |
| | Gujarat Fluorochemicals Ltd. | AGM | Appointment of Mr. Pavan Kumar Jain as director | For | For |
| | Gujarat Fluorochemicals Ltd. | AGM | Appointment of Mr. Om Prakash Lohia as director | For | For |
| 23-Aug-2013 | Gujarat Fluorochemicals Ltd. | AGM | Appointment of auditors | For | For |
| 23-Aug-2013 | Gujarat Fluorochemicals Ltd. | AGM | Re-appointment of Mr. Dinesh Kumar Sachdeva as wholetime director for 1 year | For | For |
| | Gujarat Fluorochemicals Ltd. | AGM | Re-appointment of Mr. Jitendra Singh Bedi as wholetime director for 1 year | FOI | For |
| | Jubilant Life Sciences Ltd. | AGM | Adoption of Accounts | For | For |
| | Jubilant Life Sciences Ltd. Jubilant Life Sciences Ltd. | AGM AGM | Declaration of Dividend Re-appointment of Mr. Shyam S. Bhartia as Director | For For | For For |
| | Jubilant Life Sciences Ltd. | AGM | Re-appointment of Mr. Shardul S. Shroff as Director | For | For |
| | Jubilant Life Sciences Ltd. | AGM | Appointment of M/s BSR & Co, Chartered Accountants as Auditors | For | For |
| 27-Aug-2013 | Jubilant Life Sciences Ltd. | AGM | Appointment of Mr. Shyamsunder Bang as ED for 5 years effective 01.11.2013 | FOr | For |
| 27-Aug-2013 | Jubilant Life Sciences Ltd. | AGM | Modification of JLL Employees Stock Option Plan 2005 & JLL Employees Stock Option Plan 2011 | For | For |
| | Jubilant Life Sciences Ltd. | AGM | Appointment of Mr. S Sridhar as Director | For | For |
| | Maruti Suzuki India Ltd. Maruti Suzuki India Ltd. | AGM AGM | Adoption of accounts Declaration of dividend | For For | For For |
| | Maruti Suzuki India Ltd. | AGM | Appointment of Mr. D. S. Brar as director | For | For |
| | Maruti Suzuki India Ltd. | AGM | Appointment of Mr. Amal Ganguli as director | For | For |
| 27-Aug-2013 | Maruti Suzuki India Ltd. | AGM | Appointment of Mr. Keiichi Asai as director | For | For |
| | Maruti Suzuki India Ltd. | AGM | Appointment of M/s Price Waterhouse, Chartered accountants as auditors | FOr | For |
| 27-Aug-2013 | Maruti Suzuki India Ltd. | AGM | Appointment of Mr. Menichi Ayukawa as MD & CEO | For | For |
| | Maruti Suzuki India Ltd. Maruti Suzuki India Ltd. | AGM AGM | Appointment of Mr. Toshiaki Hasuike as Joint MD Appointment of Mr. R. P. Singh as director | For For | For For |
| 7 | Maruti Suzuki India Ltd. | AGM | Payment towards stay and other expenses to Mr. Shinzo Nakanishi, Director | | For |
| 27-Aug-2013 | Reliance Infrastructure Ltd. | AGM | Adoption of accounts | For | For |
| | Reliance Infrastructure Ltd. | AGM | Declaration of dividend | For | For |
| | Reliance Infrastructure Ltd. | AGM | Appointment of Mr. R. R. Rai as director | For | For |
| | Reliance Infrastructure Ltd. Reliance Infrastructure Ltd. | AGM AGM | Appointment of Mr. K. Ravikumar as director Appointment of M/s Haribhakti & Co, chartered accountants as | For For | For For |
| 27-Aug-2013 | Reliance Infrastructure Ltd. | AGM | auditors To issue securities to QIB | For | For |
| 27-Aug-2013 | Reliance Power Ltd. | AGM | Adoption of accounts | For | For |



| | | Type of Meeting | | | |
|-------------|-----------------------------------------------|-----------------|------------------------------------------------------------------------------------------------------------------------------------------------------------|------------|-------------|
| _ | | [AGM/EGM/ | | Management | Vote (For / |
| Meeting | Company Name | Court Convened | Resolution/Proposal | recommen- | Against / |
| Date | , | (CRT)/Postal | | dation | Abstain) |
| | | Ballot (PB)] | | | , |
| 27-Aug-2013 | Reliance Power Ltd. | AGM | Appointment of Mr. J. L. Bajaj as director | For | For |
| 27-Aug-2013 | Reliance Power Ltd. | AGM | Appointment of M/s Chaturvedi & Shah, Chartered accountants as | For | For |
| | | | auditors | | |
| | Reliance Power Ltd. | AGM | To issue securities to QIB | For | For |
| | Bayer Cropscience Ltd. | AGM | Adoption of Accounts | For | For |
| | Bayer Cropscience Ltd. Bayer Cropscience Ltd. | AGM | Declaration of Dividend | For | For |
| | Bayer Cropscience Ltd. | AGM AGM | Re-appointment of Dr. Vijay Mallya as Director Re-appointment of Mr. A. K. R. Nedungadi as Director | For For | For For |
| 29-Aug-2013 | Bayer Cropscience Ltd. | AGM | Appointment of Mil. A. K. N. Neddingadi as Director | For | For |
| | | | Appointment of Additions Appointment of Additions | | |
| 29-Aug-2013 | Bayer Cropscience Ltd. | AGM | years effective 02.04.2013 | For | For |
| 30-Aug-2013 | APL Apollo Tubes Ltd. | AGM | Adoption of Accounts | For | For |
| | APL Apollo Tubes Ltd. | AGM | Declaration of Dividend | For | For |
| 30-Aug-2013 | APL Apollo Tubes Ltd. | AGM | Re-appointment of Mr. Sameer Gupta as a Director | For | For |
| | APL Apollo Tubes Ltd. | AGM | Re-appointment of Mr. Aniq Husain as a Director | For | For |
| | APL Apollo Tubes Ltd. | AGM | Appointment of M/s VAPS & Co, Chartered Accountants as Auditors | For | For |
| | APL Apollo Tubes Ltd. | AGM | Appointment of Mr. Rakesh Jinsi as a Director | For | For |
| | APL Apollo Tubes Ltd. | AGM | Amendment of Object Clause of MOA | For | For |
| 30-Aug-2013 | APL Apollo Tubes Ltd. | AGM | Revision of remuneration payable to Mr. Sanjay Gupta, chairman | For | For |
| 30-Aug-2013 | APL Apollo Tubes Ltd. | AGM | Revision of remuneration payable to Mr. Ashok K. Gupta, Managing | For | For |
| 20 Aug 2012 | City Union Bank Ltd. | AGM | Director Adoption of Accounts | For | For |
| | City Union Bank Ltd. | AGM | Re-appointment of Prof. V. Kamakoti as a Director | For | For |
| | City Union Bank Ltd. | AGM | Re-appointment of 1101. V. Karnakoti as a Director | For | For |
| | City Union Bank Ltd. | AGM | Re-appointment of Mr. C. R. Muralidharan as a Director | For | For |
| | • | | Re-appointment of M/s P. chandrasekar, Chartered Accountants as | | |
| 30-Aug-2013 | City Union Bank Ltd. | AGM | Auditors | For | For |
| 30-Aug-2013 | City Union Bank Ltd. | AGM | Appointment of Branch Auditors | For | For |
| | City Union Bank Ltd. | AGM | Appointment of Mr. S. Mahalingam as a Director | For | For |
| 30-Aug-2013 | City Union Bank Ltd. | AGM | Amendment of AoA | For | For |
| | City Union Bank Ltd. | AGM | To issue Securities by way of QIP to QIB | For | For |
| | Siti Cable Network Ltd. | AGM | Adoption of Accounts | For | For |
| 30-Aug-2013 | Siti Cable Network Ltd. | AGM | Re-appointment of Mr. Subhash Chandra as Director | For | For |
| 30-Aug-2013 | Siti Cable Network Ltd. | AGM | Appointment of M/s Walker Chandiok & Co, Chartered Accountants | For | For |
| 20 Aug 2012 | Siti Cable Network Ltd. | AGM | as Auditors Appointment of Mr. Subodh Kumar, IAS (Retd.) as Director | For | For |
| | Siti Cable Network Ltd. | AGM | Appointment of Mr. V. D. Wadhwa as Director | For | For |
| 30-Aug-2013 | Siti Cable Network Etd. | AGIVI | Appointment of Mr. V. D. Wadhwa as the Whole Time Director of | 101 | 101 |
| 20 4 2012 | Citi Calala Naturada Ltd | A.C.N.4 | the Company, subject to the superintendence, control and direction | Fax | Fa., |
| 30-Aug-2013 | Siti Cable Network Ltd. | AGM | of the Board of Directors from time to time, for a period of three | For | For |
| | | | years with effect from 1.6.2013 | | |
| | Motherson Sumi Systems Ltd. | AGM | Adoption of accounts | For | For |
| | Motherson Sumi Systems Ltd. | AGM | Declaration of dividend | For | For |
| | Motherson Sumi Systems Ltd. | AGM | Appointment of Maj Gen Amarjit Singh (Retd.) as director | For | For |
| 31-Aug-2013 | Motherson Sumi Systems Ltd. | AGM | Appointment of Mr. Arjun Puri as director | For | For |
| 31-Aug-2013 | Motherson Sumi Systems Ltd. | AGM | Appointment of M/s Price Waterhouse, Chartered accountants as auditors | For | For |
| 21 Aug 2012 | Motherson Sumi Systems Ltd. | AGM | Appointment of Mr. Sushil Chandra Tripathi, IAS (Retd) as director | For | For |
| | Motherson Sumi Systems Ltd. | AGM | Appointment of Mr. Gautam Mukherjee as director | For | For |
| | Indraprastha Gas Ltd. | AGM | Adoption of Accounts | For | FOR |
| | Indraprastha Gas Ltd. | AGM | Declaration of Dividend | For | FOR |
| | Indraprastha Gas Ltd. | AGM | Re-appointment of Prof V. Ranganathan as Director | For | FOR |
| | • | | Appointment of M/s Deloitte Haskins & Sells, Chartered Accountants | | |
| · | Indraprastha Gas Ltd. | AGM | as Auditors | For | FOR |
| 2-Sep-2013 | Indraprastha Gas Ltd. | AGM | Appointment of Mr. Narendra Kumar as Director | For | FOR |
| 2-Sep-2013 | Indraprastha Gas Ltd. | AGM | Appointment of Mr. Narendra Kumar as Managing Director for 3 | For | FOR |
| · | | | years effective 18.04.2013 | | |
| 2-Sep-2013 | Indraprastha Gas Ltd. | AGM | Appointment of Mr. Rajesh Chaturvedi as Director | For | FOR |
| 2-Sep-2013 | Indraprastha Gas Ltd. | AGM | Appointment of Mr. Rajesh Chaturvedi as Director (Commercial) | For | FOR |
| · | Indraprastha Gas Ltd. | AGM | effective 1.12.2012 Appointment of Mr. Rajeev Kumar Mathur as Director | For | FOR |
| | Indraprastna Gas Ltd. Indraprastha Gas Ltd. | AGM | Appointment of Mr. Rajeev Kumar Iviathur as Director Appointment of Mr. Puneet Kumar Goel as Director | For | FOR |
| | Indraprastha Gas Ltd. | AGM | Appointment of Mr. Puneet Kumar Goel as Director Appointment of Mr. Santosh Kumar Bajpai as Director | For | FOR |
| | Somany Ceramics Ltd. | AGM | Adoption of Accounts | For | FOR |
| | Somany Ceramics Ltd. | AGM | Declaration of Dividend | For | FOR |
| | • | | To appoint a Director in place of Shri Salil Singhal, who retires by | | |
| | Somany Ceramics Ltd. | AGM | rotation and being eligible, offers himself for re-appointment | For | FOR |
| 2-Sep-2013 | Somany Ceramics Ltd. | AGM | To appoint a Director in place of Dr. Y. K. Alagh, who retires by | For | FOR |
| · | | | rotation and being eligible, offers himself for re-appointment | | |
| | Somany Ceramics Ltd. | AGM | To appoint Auditors and to fix their remuneration | For | FOR |
| | Somany Ceramics Ltd. | AGM | Remuneration by way of Commission to Non-Executive Directors | For | FOR |
| 5-Sep-2013 | Hindustan Petroleum Corporation Ltd. | AGM | Adoption of Accounts | For | FOR |



| Meeting Date | Company Name | Type of Meeting [AGM/EGM/ Court Convened (CRT)/Postal Ballot (PB)] | Resolution/Proposal | Management recommen- dation | Against / Abstain) |
|-----------------|----------------------------------------------------------|--------------------------------------------------------------------------------|---------------------------------------------------------------------------------------------------------------------------------------------------------------------------------------------|-----------------------------------|-----------------------|
| | Hindustan Petroleum Corporation Ltd. | AGM | Declaration of Dividend | For | FOR |
| | Hindustan Petroleum Corporation Ltd. | AGM | Re-appointment of Mr. S. K. Roongta as Director | For | FOR |
| | Hindustan Petroleum Corporation Ltd. | AGM | Re-appointment of Mrs. Nishi Vasudeva as Director | For | FOR |
| | Hindustan Petroleum Corporation Ltd. | AGM | Re-appointment of Mr. Anil Razdan as Director | For | FOR |
| | Hindustan Petroleum Corporation Ltd. | AGM | Re-appointment of Mr. G. K. Pillai as Director | For | FOR |
| | Hindustan Petroleum Corporation Ltd. | AGM | Appointment of Dr. Gitesh K. Shah as Director | For | FOR |
| | Hindustan Petroleum Corporation Ltd. | AGM | Appointment of Mr. K. V. Rao as Director | For | FOR |
| | Hindustan Petroleum Corporation Ltd. | AGM | Appointment of Mr. R. K. Singh as Director | For | FOR |
| | Hindustan Petroleum Corporation Ltd. | AGM | Appointment of Mr. B. K. Namdeo as Director | For | FOR |
| | Bharti Airtel Ltd. | AGM | Adoption of Accounts | For | FOR |
| 5-Sep-2013 | Bharti Airtel Ltd. | AGM | Declaration of Dividend | For | FOR |
| | Bharti Airtel Ltd. | AGM | Re-appointment of Mr. Ajay Lal as Director | For | FOR |
| 5-Sep-2013 | Bharti Airtel Ltd. | AGM | Re-appointment of Mr. Tan Yong Chooas Director | For | FOR |
| 5-Sep-2013 | Bharti Airtel Ltd. | AGM | Non filling of vacancy cause by retirement of Mr. Pulak Prasad as a | For | FOR |
| | Bharti Airtel Ltd. | AGM | Director Appointment of M/s S. R. Batliboi & Associates LLP, Chartered | | FOR |
| | | _ | Accountants as Auditors | | _ |
| | Bharti Airtel Ltd. | AGM | Appointment of Mr. Manish Kejriwal as Director | For | FOR |
| | Bharti Airtel Ltd. | AGM | Appointment of Ms. Obiageli Katryn Exekwesili as Director | For | FOR |
| | Prestige Estates Projects Ltd. | AGM | Adoption of accounts | For | FOR |
| | Prestige Estates Projects Ltd. | AGM | Declaration of dividend | For | FOR |
| | Prestige Estates Projects Ltd. | AGM | Appointment of Mr. Rezwan Razack as joint managing director | For | FOR |
| | Prestige Estates Projects Ltd. | AGM | Appointment of Mr. Noaman Razack as director | For | FOR |
| 5-Sep-2013 | Prestige Estates Projects Ltd. | AGM | Appointment of auditors | For | FOR |
| 5-Sep-2013 | Prestige Estates Projects Ltd. | AGM | Revision of remuneration to Ms. Uzma Irfan, executive director (Corporate Communications) | For | FOR |
| 5-Sep-2013 | Prestige Estates Projects Ltd. | AGM | Revision of remuneration to Mr. Faiz Rezwan, executive director (Contacts & Projects) | For | FOR |
| 5-Sep-2013 | Prestige Estates Projects Ltd. | AGM | Revision of remuneration to Mr. Zaid Sadiq, executive director (Liasoning & Hospitality) | For | FOR |
| 5-Sep-2013 | Prestige Estates Projects Ltd. | AGM | Revision of remuneration to Ms. Sana Rezwan, Executive Director (Retail) | For | FOR |
| 6-Sep-2013 | Aditya Birla Nuvo Ltd. | AGM | Adoption of Accounts | For | FOR |
| | Aditya Birla Nuvo Ltd. | AGM | Declaration of Dividend on Preference and equity shares | For | FOR |
| 6-Sep-2013 | Aditya Birla Nuvo Ltd. | AGM | Re-appointment of Mr. Kumar Mangalam Birla as a Director | For | FOR |
| | Aditya Birla Nuvo Ltd. | AGM | Re-appointment of Mr. G. P. Gupta as a Director | For | FOR |
| 6-Sep-2013 | Aditya Birla Nuvo Ltd. | AGM | Re-appointment of Mr. T. Chattopadhyay as a Director | For | FOR |
| 6-Sep-2013 | Aditya Birla Nuvo Ltd. | AGM | Re-appointment of M/s Khimji Kunverji & Co and M/s S R Batliboi & Co LLP, Chartered Accountants as Joint Auditors | For | FOR |
| 6-Sep-2013 | Aditya Birla Nuvo Ltd. | AGM | Appointment of branch auditors | For | FOR |
| | Aditya Birla Nuvo Ltd. | AGM | Appointment of Mr. Lalit Naik as a Director | For | FOR |
| 6-Sep-2013 | | AGM | Introduce and implement the 'Aditya Birla Nuvo Limited Employee Stock Option Scheme 2013' whrein the options exercisable are upto a limit not exceeding 3,50,000 equity shares of ₹ 10 each | | FOR |
| 6-Sep-2013 | Aditya Birla Nuvo Ltd. | AGM | Extending the benefits of 'Aditya Birla Nuvo Limited Employee Stock Option Scheme 2013' to employees of subsidiary companies | For | FOR |
| 7-Sep-2013 | Bayer Cropscience Ltd. | PB | Buy back of equity shares of the Company not exceeding 28,79,746 at a price of ₹ 1,580 per share | For | FOR |
| 10-Sep-2013 | Hindalco Industries Ltd. | AGM | Adoption of Accounts | For | FOR |
| | Hindalco Industries Ltd. | AGM | Declaration of Dividend | For | FOR |
| 10-Sep-2013 | Hindalco Industries Ltd. | AGM | Re-appointment of Mr. Kumar Mangalam Birla as a Director | For | FOR |
| | Hindalco Industries Ltd. | AGM | Re-appointment of Mr. A. K. Agarwala as a Director | For | FOR |
| 10-Sep-2013 | Hindalco Industries Ltd. | AGM | Re-appointment of M/s Singhi & Co, Chartered Accountants as Auditors | For | FOR |
| 10-Sep-2013 | Hindalco Industries Ltd. | AGM | Appointment of Mr. Jagdish Khattar as a Director | For | FOR |
| 10-Sep-2013 | Hindalco Industries Ltd. | AGM | Re-appointment of Mr. D. Bhattacharya as the Managing Director of the Company for a period of five years with effect from 30.9.2013 | For | FOR |
| · · | Hindalco Industries Ltd. | AGM | Appointment of Mr. Satish Pai as a Director To grant the Hindalco Industries Limited Employee Stock Option | For | FOR |
| | Hindalco Industries Ltd. | AGM | Scheme 2013 to the employees of the company and its subsidiaries | For | FOR |
| | Hero MotoCorp Ltd. | AGM | Adoption of accounts | For | FOR |
| | Hero MotoCorp Ltd. | AGM | Declaration of dividend | For | FOR |
| | Hero MotoCorp Ltd. | AGM | Appointment of Dr. Pritam Singh as director | For | FOR |
| | Hero MotoCorp Ltd. | AGM | Appointment of Mr. M Damodaran as director | For | FOR |
| · · | Hero MotoCorp Ltd. Hero MotoCorp Ltd. | AGM AGM | Appointment of Mr. Paul Edgerley as director Appointment of M/s Deloitte Haskins & Sells, Chartered accountants | For For | FOR FOR |
| | Hero MotoCorp Ltd. | AGM | as auditors Payment of commission to non executive directors | | FOR |
| | Solar Industries India Ltd. | AGM | Adoption of Accounts | For For | FOR |
| | Solar Industries India Ltd. Solar Industries India Ltd. | AGM | Declaration of Dividend | For | FOR |
| | Solar Industries India Etd. Solar Industries India Etd. | AGM | Re-appointment of Mr. Anant Sagar as Director | For | FOR |
| | Solar Industries India Etd. Solar Industries India Etd. | AGM | Re-appointment of Mr. Dilip Patel as Director | For | FOR |
| | Solar Industries India Ltd. Solar Industries India Ltd. | AGM | Re-appointment of Mr. Satish Chander Gupta as Director | For | FOR |
| 11-3ep-2013 | Journal Huustries Hiuld Llu. | IVIDA | Ine-appointment of Ivii. Satish Chander Gupta as Director | I LOI | I FUK |



| Meeting Date | Company Name | Type of Meeting [AGM/EGM/ Court Convened (CRT)/Postal Ballot (PB)] | | Management recommen- dation | Vote (For / Against / Abstain) |
|----------------------------------------------------------|-------------------------------------------------------------------------|--------------------------------------------------------------------------------|-----------------------------------------------------------------------------------------------------------------------------------------------------------------------------------------------------------------------------------------------------------------------------------------------------------------------------------------------------------|-----------------------------------|--------------------------------------|
| 11-Sep-2013 | Solar Industries India Ltd. | AGM | Re-appointment of Mr. Ajai Nigam as Director | For | FOR |
| 11-Sen-2013 | Solar Industries India Ltd. | AGM | Appointment of M/s Gandhi Rathi & Co, Chartered Accountants as | For | FOR |
| | | | Auditors | | |
| | Solar Industries India Ltd. | AGM | Appointment of Mr. Amrendra Verma as Non Executive Director | For | FOR |
| | Solar Industries India Ltd. | AGM | Borrow up to an amount not exceeding ₹ 1000 crores To mortgage(s) and/or charge(s) on assets of the Company for a sum | For | FOR |
| 11-Sep-2013 | Solar Industries India Ltd. | AGM | not exceeding ₹ 1000 crores | For | FOR |
| 12-Sep-2013 | United Breweries Ltd. | AGM | Adoption of Accounts | For | FOR |
| | United Breweries Ltd. | AGM | Declaration of Dividend | For | FOR |
| | United Breweries Ltd. | AGM | Re-appointment of Mr. Chhaganlal Jain as Director | For | FOR |
| | United Breweries Ltd. | AGM | Re-appointment of Mr. Duco Reinout Hooft Graafland as Director | For | FOR |
| | United Breweries Ltd. | AGM | Re-appointment of Mr. Stephan Gerlich as Director | For | FOR |
| | United Breweries Ltd. | AGM | Appointment of Auditors | For | FOR |
| 12-Sep-2013 | United Breweries Ltd. | AGM | Appointment of Mr. Henricus Petrus van Zonas as a Director | For | FOR |
| 12-Sep-2013 | United Breweries Ltd. | AGM | Appointment of Mr. Henricus Petrus van Zonas as a Director and CFO for 3 years with effect from 1.1.2013 | For | FOR |
| 12-Sep-2013 | Havells India Ltd. | PB | Amendment of AOA | For | FOR |
| 12-Sep-2013 | | РВ | Scheme of amalgamation and arrangement between Landmark Limited and Flora Link Road Properties Limited and Trexa ADMC Private Limited and the Company | For | FOR |
| 12-Sep-2013 | Trent Ltd. | PB | Utilisation of the Securities Premium Account | For | FOR |
| 13-Sep-2013 | | AGM | Adoption of Accounts | For | FOR |
| 13-Sep-2013 | | AGM | Declaration of Dividend | For | FOR |
| 13-Sep-2013 | | AGM | Re-appointment of Mr. Kanwal Nath as Director | For | FOR |
| 13-Sep-2013 | | AGM | Re-appointment of Prof. Ramesh Bhat as Director | For | FOR |
| 13-Sep-2013 | | AGM | Re-appointment of Prof. S. Sadagopan as Director | For | FOR |
| 13-Sep-2013 | | AGM | Re-appointment of Mr. C. N. Durgesh as Director | For | FOR |
| 13-Sep-2013 13-Sep-2013 | | AGM | Appointment of Auditors Appointment of Mr. P. Dwarkanath as Chairman and Managing Director, Mr. C. Balakrishanan as Non-official Independent Director, Mr. N. P. Gupta as Non-official Independent Director, Mr. Suhas Anand Bhat as Non-official Independent Director, Mr. P K Mishra as Part Time Governemnt Director, Mr. D. K. Hota as Director (HR) | For | FOR FOR |
| 13-Sep-2013 | BEML Ltd. | AGM | Alteration of AoA for Buy Back of shares | For | FOR |
| 13-Sep-2013 | | PB | To sell and Transfer of its Postal and Parcel Logistics Technologies and airport Logistice Technologics businesses to Siemens Airport Logistics Technologies Private Limited a new 100% subsidiary of Siemens Aktiengesellschaft, Germany | | FOR |
| 16-Sep-2013 | Idea Cellular Ltd. | AGM | Adoption of Accounts | For | FOR |
| 16-Sep-2013 | Idea Cellular Ltd. | AGM | Declaration of Dividend on equity shares | For | FOR |
| 16-Sep-2013 | Idea Cellular Ltd. | AGM | Re-appointment of Mrs. Rajashree Birla as Director | For | FOR |
| | Idea Cellular Ltd. | AGM | Re-appointment of Mr. Tarjani Vakil as Director | For | FOR |
| | Idea Cellular Ltd. | AGM | Re-appointment of Mr. Biswajit A Subramanian as Director | For | FOR |
| 16-Sep-2013 | Idea Cellular Ltd. | AGM | Re-appointment of Dr. Rakesh Jain as Director | For | FOR |
| 16-Sep-2013 | Idea Cellular Ltd. | AGM | Appointment of M/s Deloitte Haskins & Sells, Chartered Accountants as Auditors | FOr | FOR |
| 16-Sep-2013 | ldea Cellular Ltd. | AGM | Appointment of Dr. Shridhar Sariputta Hansa Wijayasuriya as a Director | For | FOR |
| 16-Sep-2013 | ldea Cellular Ltd. | AGM | To issue Securities under Employees Stock Option Scheme, comprising of option exercisable not more than 35,549,000 equity shares of ₹ 10 each | | FOR |
| 16-Sep-2013 | ldea Cellular Ltd. | AGM | To extend benefits of the ESOP to the employees of subsidiary / holding company(ies) | FOr | FOR |
| | ldea Cellular Ltd. | AGM | To issue equity shares for an aggregate amount not exceeding ₹ 3000 crores To issue Non Convertible Redeemable Preference Shares aggregating | FOI | FOR |
| ' | IL&FS Transportation Networks Ltd. | PB | to a nominal amount not exceeding ₹ 1000 crores | FOr | FOR |
| 16-Sep-2013 | KPIT Technologies Ltd. | PB | Alteration of Object Clause of MoA | For | FOR |
| | KPIT Technologies Ltd. | РВ | To approve the scheme of Amalgamation of Sparta Infotech India Private Limited, a wholly owned subsidiary of the Company with the Company | | FOR |
| | Supreme Industries Ltd. | AGM | Adoption of accounts | For | FOR |
| | Supreme Industries Ltd. | AGM | Declaration of dividend | For | FOR |
| 17-Sen-2013 | Supreme Industries Ltd. | AGM | Appointment of Mr. H. S. Parikh as director | For | FOR |
| | Supreme Industries Ltd. | AGM | Appointment of Mr. Y. P. Trivedi as director | For | FOR |
| 17-Sep-2013 | | 1 | Appointment of auditors | For | FOR |
| 17-Sep-2013 17-Sep-2013 | Supreme Industries Ltd. | AGM | | | |
| 17-Sep-2013 17-Sep-2013 17-Sep-2013 | Supreme Industries Ltd. | AGM | Appointment of Mr. MP Taparia as MD for 5 years | For | FOR |
| 17-Sep-2013 17-Sep-2013 17-Sep-2013 17-Sep-2013 | Supreme Industries Ltd. Supreme Industries Ltd. | AGM AGM | Appointment of Mr. MP Taparia as MD for 5 years Re-appointment of Mr. S. J. Taparia as executive director for 5 years | For For | FOR |
| 17-Sep-2013 17-Sep-2013 17-Sep-2013 17-Sep-2013 | Supreme Industries Ltd. Supreme Industries Ltd. Supreme Industries Ltd. | AGM | Appointment of Mr. MP Taparia as MD for 5 years | For | |



| Meeting Date | Company Name | Type of Meeting [AGM/EGM/ Court Convened (CRT)/Postal Ballot (PB)] | | Management recommen- dation | Vote (For / Against / Abstain) |
|----------------------------|----------------------------------------------------------------------------|--------------------------------------------------------------------------------|-------------------------------------------------------------------------------------------------------------------------------------------------------------------|-----------------------------------|--------------------------------------|
| 17-Sep-2013 | | AGM | Re-appointment of Mr. A. K. Singhal as a Director | For | FOR |
| 17-Sep-2013 | | AGM | Re-appointment of Mr. N. M. Misra as a Director | For | FOR |
| 17-Sep-2013 17-Sep-2013 | | AGM AGM | Re-appointment of Mr. S. B. Ghosh Dastidar as a Director | For | FOR FOR |
| 17-Sep-2013 | | AGM | Re-appointment of Mr. R. S. Sahoo as a Director Appointment of Auditors | For For | FOR |
| 17-Sep-2013 | | AGM | Appointment of Additors Appointment of Dr. A. Didar Singh as a Director | For | FOR |
| 17-Sep-2013 | | AGM | Appointment of Mr. U. P. Pani as a Director | For | FOR |
| 17-Sep-2013 | NTPC Ltd. | AGM | Appointment of Mr. Prashant Mehta as a Director | For | FOR |
| | Coal India Ltd. | AGM | Adoption of Accounts | For | FOR |
| | Coal India Ltd. | AGM | Confirmation of Interim Dividend and Declaration of Final Dividend | For | FOR |
| | Coal India Ltd. | AGM | Appointment of Dr. A. K. Dubey as Director | For | FOR |
| | Coal India Ltd. Coal India Ltd. | AGM AGM | Appointment of Mrs. Sujata Prasad as Director Appointment of Mr. A. Chatterjee as Director | For For | FOR FOR |
| | Deep Industries Ltd. | AGM | Adoption of accounts | For | FOR |
| | Deep Industries Ltd. | AGM | Appointment of Mr. Vijaykumar R. Shah as director | For | FOR |
| 19-Sep-2013 | Deep Industries Ltd. | AGM | Appointment of Mr. Dharen S. Savla as director | For | FOR |
| 19-Sep-2013 | Deep Industries Ltd. | AGM | Appointment of auditors | For | FOR |
| 19-Sep-2013 | Deep Industries Ltd. | AGM | Declaration of dividend | For | FOR |
| | Power Grid Corporation of India Ltd. | AGM | Adoption of Accounts | For | FOR |
| | Power Grid Corporation of India Ltd. | AGM | Payment of interim Dividend and declaration of Final Dividend | For | FOR |
| | Power Grid Corporation of India Ltd. Power Grid Corporation of India Ltd. | AGM AGM | Re-appointment of Mr. Santosh Saraf as a Director Re-appointment of Ms. Rita Sinha as a Director | For For | FOR FOR |
| | Power Grid Corporation of India Ltd. | AGM | Appointment of Mis. Rita Sirina as a Director | For | FOR |
| | Power Grid Corporation of India Ltd. | AGM | Appointment of Mr. R. K. Gupta as a Director | For | FOR |
| | Power Grid Corporation of India Ltd. | AGM | Appointment of Dr. K. Ramalingam as a Director | For | FOR |
| | Power Grid Corporation of India Ltd. | AGM | Appointment of Mr. R. Krishnamoorthy as a Director | For | FOR |
| | Power Grid Corporation of India Ltd. | AGM | Appointment of Mr. Ajay Kumar Mittal as a Director | For | FOR |
| | Power Grid Corporation of India Ltd. | AGM | Appointment of Mr. Mahesh Shah as a Director | For | FOR |
| | Power Grid Corporation of India Ltd. Power Grid Corporation of India Ltd. | AGM | Appointment of Mr. Ravi P. Singh as a Director - Personnel | For | FOR |
| | Power Grid Corporation of India Ltd. Power Grid Corporation of India Ltd. | AGM AGM | Appointment of Mr. R P Sasmal as a Director - Operations To offer, issue and allot 69,44,58,802 equity shares subject to the approval of the Government of India | For For | FOR FOR |
| 20-Sep-2013 | Bharat Petroleum Corporation Ltd. | AGM | Adoption of Accounts | For | FOR |
| | Bharat Petroleum Corporation Ltd. | AGM | Declaration of Dividend | For | FOR |
| 20-Sep-2013 | Bharat Petroleum Corporation Ltd. | AGM | Re-appointment of Mr. K. K. Gupta as Director | For | FOR |
| 20-Sep-2013 | Bharat Petroleum Corporation Ltd. | AGM | Re-appointment of Mr. B. K Datta as Director | For | FOR |
| | Bharat Petroleum Corporation Ltd. | AGM | Appointment of Mr. Tom Jose as Director | For | FOR |
| | Bharat Petroleum Corporation Ltd. | AGM | Appointment of Dr. Niraj Mittal as Director | For | FOR |
| 21-Sep-2013 | Zuari Agro Chemicals Ltd. | PB AGM | Alteration of MOA Adoption of Accounts | For For | FOR FOR |
| 21-Sep-2013 | | AGM | Declaration of Dividend | For | FOR |
| 21-Sep-2013 | | AGM | Re-appointment of Mr. T. K. Ananth Kumar as Director | For | FOR |
| 21-Sep-2013 | | AGM | Re-appointment of Mrs. Rashmi Aggarwal as Director | For | FOR |
| 21-Sep-2013 | | AGM | Appointment to Auditors | For | FOR |
| 21-Sep-2013 | Oil India Ltd. | AGM | Appointment of Mr. Anup Mukerji as Non-Official Part-time Director | | FOR |
| 21-Sep-2013 | Oil India Ltd. | AGM | Appointment of Mr. Suresh Chand Gupta as Non-Official Part-time Director | FOr | FOR |
| 21-Sep-2013 | Oil India Ltd. | AGM | Appointment of Mr. Bhaskar Ramamurthi as Non-Official Part-time Director | For | FOR |
| 21-Sep-2013 | | AGM | Appointment of Mr. Shekhar Chaudhari as Non-Official Part-time Director | FOr | FOR |
| 21-Sep-2013 21-Sep-2013 | | AGM AGM | Appointment of Mr. Gautam Barua as Non-Official Part-time Director Appointment of Mr. Nalin Kumar Srivastava as Governemt and Nominee Director | | FOR FOR |
| 21-Sen-2013 | Career Point Ltd. | AGM | Adoption of accounts | For | FOR |
| | Career Point Ltd. | AGM | Appointment of Mr. Pawan Kumar Lalpuna as director | For | FOR |
| | Career Point Ltd. | AGM | Appointment of Mr. Pritam Kumar Goswami as director | For | FOR |
| | Career Point Ltd. | AGM | Appointment of M/s Sharp & Tannan, Chartered accountants as auditors | For | FOR |
| | Career Point Ltd. | AGM | To grant ESOP 2013 to the employees of the company | For | FOR |
| 21-Sep-2013 | Career Point Ltd. | AGM | To grant ESOP 2013 to the employees of the subsidiary company | For | FOR |
| 23-Sep-2013 | Mangalore Refinery and Petrochemicals Ltd. | AGM | Adoption of accounts | For | FOR |
| 23-Sep-2013 | Mangalore Refinery and Petrochemicals Ltd. | AGM | Appointment of Mr. Sudhir Vasudeva as director | For | FOR |
| 23-Sep-2013 | Mangalore Refinery and Petrochemicals Ltd. | AGM | Appointment of Mr. P. Kalyanasundaram as director | For | FOR |
| 23-Sep-2013 | Mangalore Refinery and Petrochemicals Ltd. Mangalore Refinery and | AGM | Appointment of auditors | For | FOR |
| 24-Sep-2013 | Petrochemicals Ltd. | AGM | Adoption of accounts | For | FOR |



| 24-Sep-2013 | 1 | (CRT)/Postal Ballot (PB)] | | dation | Against / Abstain) |
|-------------------------------------------|-----------------------------------------------------|------------------------------|-------------------------------------------------------------------------------------------------------------------------------------------------------------------------------------------------------------------------------------------------------------------------------------------|------------|-----------------------|
| | Mangalore Refinery and Petrochemicals Ltd. | AGM | Declaration of Dividend | For | FOR |
| 24-Sep-2013 | Mangalore Refinery and Petrochemicals Ltd. | AGM | Appointment of Mr. S. R. Gupte as director | For | FOR |
| 24-Sep-2013 | Mangalore Refinery and Petrochemicals Ltd. | AGM | Appointment of Mr. N. Sunder Rajan as director | For | FOR |
| 24-Sep-2013 | Mangalore Refinery and Petrochemicals Ltd. | AGM | Appointment of M/s. K. P. Rao & Company as Auditors | For | FOR |
| 24-Sep-2013 | Mangalore Refinery and Petrochemicals Ltd. | AGM | Reappointment of Mr. Deepak Anand as Managing Director of the Company for a further period of two years from 1.10.2012 or till the date he continues to be the nominee of the UB Group on the Board of the Company, whichever is earlier, on a token salary of \$\frac{1}{7}\$-per month. | For | FOR |
| 24-Sep-2013 | Max India Ltd. | AGM | Adoption of Accounts | For | FOR |
| 24-Sep-2013 | Max India Ltd. | AGM | Confirm payment of Interim Dividend and Declaration of Final Dividend | For | FOR |
| | Max India Ltd. | AGM | Re-appointment of Mr. Anuroop Singh as Director | For | FOR |
| | Max India Ltd. | AGM | Re-appointment of Mr. N. C. Singhal as Director | For | FOR |
| | Max India Ltd. | AGM | Re-appointment of Dr. Subhash Bijlani as Director | For | FOR |
| 24-Sep-2013 | Max India Ltd. | AGM | Re-appointment of Mr. Aman Mehta as Director | For | FOR |
| | Max India Ltd. | AGM | Appointment of M/s S. R. Batliboi & Co LLP, Chartered Accountants as Auditors | For | FOR |
| | Max India Ltd. | AGM | Appointment of Dr. Dipankar Gupta as Director | For | FOR |
| | Max India Ltd. | AGM | Appointment of Dr. Ajit Singh as Director | For | FOR |
| 24-Sep-2013 | Max India Ltd. | AGM | Appointment of Mr. Ashok Kacker as Director | For | FOR |
| 24-Sep-2013 | Max India Ltd. | AGM | To make investment of an amount up to ₹ 200 crores in equity shares of Max Bupa Health Insurance Company Limited | For | FOR |
| 24-Sep-2013 | Max India Ltd. | AGM | Payment of renumeration to Mr. Rahul Khosla, MD for the period 1.4.2013 till 31.3.2016 | For | FOR |
| 24-Sep-2013 | Max India Ltd. | AGM | To sell Company's property at N-31, 1st Floor, Panchshila Park, New Delhi to Mr. Rahul Khosla, MD | For | FOR |
| | Max India Ltd. | AGM | Payment of renumeration to Mr. Analjit Singh, Chairman from 30.10.2013 till 29.10.2015 | For | FOR |
| | Max India Ltd. | AGM | Amendment to AOA | For | FOR |
| | Kaveri Seed Company Ltd. | AGM | Adoption of Accounts | For | FOR |
| | Kaveri Seed Company Ltd. | AGM | Declaration of Final Dividend | For | FOR |
| | Kaveri Seed Company Ltd. | AGM | Re-appointment of Mr. C. Vansheedhar as Director | For | FOR |
| | Kaveri Seed Company Ltd. | AGM | Re-appointment of Mr. C. Mithun Chand as Director | For | FOR |
| | Kaveri Seed Company Ltd. Kaveri Seed Company Ltd. | AGM AGM | Re-appointment of Mr. V. Varaprasad Rao as Director Re-appointment of M/s P. R. Reddy & CO., Chartered Accountants | For For | FOR FOR |
| | ' ' | | as Auditors | - | _ |
| | Kaveri Seed Company Ltd. | AGM | Appointment of Mr. K. Puroshotham as a Director | For | FOR |
| | Zuari Agro Chemicals Ltd. | AGM | Adoption of Accounts | For | FOR |
| | Zuari Agro Chemicals Ltd. | AGM | Declaration of Dividend | For | FOR |
| | Zuari Agro Chemicals Ltd. Zuari Agro Chemicals Ltd. | AGM AGM | Re-appointment of Mr. S K Poddar as Director Re-appointment of MrJ N Godbole as Director | For For | FOR FOR |
| | Zuari Agro Chemicals Ltd. | AGM | Re-appointment of Mr. Marco Wadia as Director | For | FOR |
| | Zuari Agro Chemicals Ltd. | AGM | To re-appoint M/s S. R. Batliboi * Co LLP, Chartered Accountants, as | For | FOR |
| 24 San 2012 | Zuari Agro Chemicals Ltd. | AGM | Statutory Auditors of the Company Re-appointment of Mr. Gopal Krishna Pillai as Director | For | FOR |
| · | Zuari Agro Chemicals Ltd. | AGM | To amend the object Clause contained in Clause III (C) of the | | FOR |
| 24-Sep-2013 | Zuari Agro Chemicals Ltd. | AGM | Memorandum of Association of the Company To accord approval pursuant to Section 149 (2A) and other provisions, if any, of the Companies Act, 1956 to the Company | For | FOR |
| 24-Sep-2013 | Zuari Agro Chemicals Ltd. | AGM | To appoint Mr. N. Suresh Krishnan as Managing Director of the Company for a period of five years from 1st April, 2012 | For | FOR |
| 24-Sep-2013 | Zuari Agro Chemicals Ltd. | AGM | To accord consent to the Board of Directors of the Company to borrow from time to time, as it may consider fit, any sum or sums of money not exceeding ₹ 8000 crores. | For | FOR |
| 24-Sep-2013 | United Spirits Ltd. | AGM | Adoption of accounts | For | FOR |
| | United Spirits Ltd. | AGM | Declaration of dividend | For | FOR |
| | United Spirits Ltd. | AGM | Appointment of Dr. Vijay Mallya as director | For | FOR |
| | United Spirits Ltd. | AGM | Appointment of M/s BSR & Co, Chartered accountants as auditors | For | FOR |
| | United Spirits Ltd. | AGM | Appointment of Mr. Gilbert Ghostine as director | For | FOR |
| | United Spirits Ltd. | AGM | Appointment of Mr. Ravi Rajagopal as director | For | FOR |
| | United Spirits Ltd. | AGM | Appointment of Mr. P. A. Murali as director | For | FOR |
| | United Spirits Ltd. | AGM | Appointment of Mr. P. A. Murali as executive director | For | FOR |
| | United Spirits Ltd. | AGM | Appointment of Mr. Arunkumar Ramanlal Gandhi as director | For | FOR |
| 24-Sep-2013 | | | | | |
| 24-Sep-2013 24-Sep-2013 | United Spirits Ltd. | AGM | Appointment of Mr. Sudhakar Rao as director | For | FOR |
| 24-Sep-2013 24-Sep-2013 24-Sep-2013 | | AGM AGM AGM | Appointment of Mr. Sudhakar Rao as director Appointment of Mr. Sivanandhan Dhanushkodi as director Appointment of Ms. Renu Sud Karnak as director | For For | FOR FOR |



| Meeting Date | Company Name | Type of Meeting [AGM/EGM/ Court Convened (CRT)/Postal Ballot (PB)] | Resolution/Proposal | Management recommen- dation | Against / Abstain) |
|----------------------------|-----------------------------------------------------------------------|--------------------------------------------------------------------------------|------------------------------------------------------------------------------------------------------------------------------------------------------------------------------------------------------------------------------------------------------------------------------------------------------------------------------------------------------------------------------------------------------|-----------------------------------|-----------------------|
| | United Spirits Ltd. | AGM | Appointment of Mr. Vikram Singh Mehta as director | For | FOR |
| | United Spirits Ltd. | AGM | Revision of remuneration to Mr. Ashok Capoor, MD | For | FOR |
| 24-Sep-2013 | United Spirits Ltd. | AGM | Alteration of AOA | For | FOR |
| | GAIL (India) Ltd. | AGM AGM | Adoption of accounts Declaration of dividend | For | FOR FOR |
| | GAIL (India) Ltd. GAIL (India) Ltd. | AGM | Appointment of Mr. S. Venkatraman as director | For For | FOR |
| 25-Sep-2013 | GAIL (India) Ltd. GAIL (India) Ltd. | AGM | Appointment of Mr. P. K. Jain as director | For | FOR |
| 25-Sep-2013 | GAIL (India) Ltd. | AGM | Appointment of Mr. Arun Agrawal as director | For | FOR |
| | GAIL (India) Ltd. | AGM | Appointment of auditors | For | FOR |
| | GAIL (India) Ltd. | AGM | Appointment of Mr. P. K. Singh as director | For | FOR |
| | GAIL (India) Ltd. | AGM | Appointment of Mr. M. Ravindran as director | For | FOR |
| 25-Sep-2013 | GAIL (India) Ltd. | AGM | Appointment of Mr. Rajive Kumar as director | For | FOR |
| | Oil & Natural Gas Corporation Ltd. | AGM | Adoption of accounts | For | FOR |
| | Oil & Natural Gas Corporation Ltd. | AGM | Declaration of dividend | For | FOR |
| | Oil & Natural Gas Corporation Ltd. | AGM | Appointment of Dr. D. Chandrasekharam as director | For | FOR |
| | Oil & Natural Gas Corporation Ltd. | AGM | Appointment of Mr. K. S. Jamestin as director | For | FOR |
| | Oil & Natural Gas Corporation Ltd. | AGM | Appointment of auditors | For | FOR |
| | Oil & Natural Gas Corporation Ltd. Oil & Natural Gas Corporation Ltd. | AGM | Appointment of Mr. Pronip Kumar Borthakur as director | For | FOR |
| | Oil & Natural Gas Corporation Ltd. Oil & Natural Gas Corporation Ltd. | AGM AGM | Appointment of Mr. Shashi Shanker as director Appointment of Mr. Narasimha Murthy as director | For For | FOR FOR |
| | Oil & Natural Gas Corporation Ltd. | AGM | Appointment of Mr. Narasimna Murthy as director Appointment of Mr. Narendra kumar Verma as director | For | FOR |
| 25-Sep-2013 | | AGM | Adoption of Accounts | For | FOR |
| 25-Sep-2013 | | AGM | Declaration of Dividend | For | FOR |
| 25-Sep-2013 | | AGM | Re-appointment of Mr. C. S. Verma as Chaiman & MD, Mr. N. K. Nanda as Director (Technical), Mr. S. Thiagarajan as Director (Finance), Mr. S. Bose as Director (Production), Mr. S. K Das as Director (Commercial), Mr. Rabindra Singh as Director (Personnel), Mr. R. N. Aga as Director, Mrs. Parminder H. Mathur as Director (Commercial), Mr. D. Rath as Director and Mr. S. J. Sibal as Director | | FOR |
| 25-Sep-2013 | NMDC Ltd. | AGM | Appointment of Auditors | For | FOR |
| 25-Sep-2013 | | AGM | Appointment of Mr. Vinod Kumar Thakral as Director | For | FOR |
| 25-Sep-2013 | NMDC Ltd. | AGM | Appointment of Mr. Syedain Abbasi as Director | For | FOR |
| 25-Sep-2013 | NMDC Ltd. | AGM | Appointment of Dr. Noor Mohammad as Director | For | FOR |
| 25-Sep-2013 | | AGM | Appointment of Mr. Vinai Kumar Agarwal as Director | For | FOR |
| 25-Sep-2013 | | AGM | Appointment of Mr. Mahesh Shah as Director | For | FOR |
| 25-Sep-2013 | | AGM | Adoption of Accounts | For | FOR |
| 25-Sep-2013 | | AGM | Re-appointment of Mr. Nicholas Martin as Director | For | FOR |
| 25-Sep-2013 25-Sep-2013 | ' | AGM AGM | Re-appointment of Mr. R. Ravivenkatesh as Director Re-appointment of M/s S. R. Batliboi & Associates LLP, Chartered Accountants as Auditors | For For | FOR FOR |
| 26-Sen-2013 | Power Finance Corporation Ltd. | AGM | Adoption of accounts | For | FOR |
| | Power Finance Corporation Ltd. | AGM | Declaration of dividend | For | FOR |
| | Power Finance Corporation Ltd. | AGM | Appointment of Mr. M. K. Goel as director | For | FOR |
| 26-Sep-2013 | Power Finance Corporation Ltd. | AGM | Appointment of Mr. Krishna Mohan Sahni as director | For | FOR |
| 26-Sep-2013 | Power Finance Corporation Ltd. | AGM | Appointment of auditors | For | FOR |
| 26-Sep-2013 | Tech Mahindra Ltd. | AGM | Adoption of Accounts | For | FOR |
| | Tech Mahindra Ltd. | AGM | Declaration of Dividend | For | FOR |
| | Tech Mahindra Ltd. | AGM | Re-appointment of Mr. Anupam Puri as Director | For | FOR |
| | Tech Mahindra Ltd. | AGM | Re-appointment of Mr. Paul Zuckerman as Director | For | FOR |
| | Tech Mahindra Ltd. Tech Mahindra Ltd. | AGM AGM | Re-appointment of Mr. Ulhas N Yargop as Director Appointment of M/s Deloitte Haskins & Sells, Chartered Accountants | For For | FOR FOR |
| 26-Sep-2013 | Tech Mahindra Ltd. | AGM | as Auditors Appointment of Mr. C. P. Gurnani as Director | For | FOR |
| | Tech Mahindra Ltd. | AGM | Appointment of Mr. C. P. Gurnani as Managing Director for 5 years with effect from 10.8.2012 | | FOR |
| · . | Tech Mahindra Ltd. | AGM | Appointment of Mr. Vineet Nayyar as Executive Vice Chairman for 3 years with effect from 10.8.2012 | For | FOR |
| | Tech Mahindra Ltd. | AGM | Appointment of Mr. Anand G Mahindra as Director | For | FOR |
| | Tech Mahindra Ltd. | AGM | Appointment of Mr. Bharat N Doshi as Director | For | FOR |
| | Tech Mahindra Ltd. | AGM | Appointment of Mr. T. N. Manoharan as Director | For | FOR |
| | Tech Mahindra Ltd. | AGM | Appointment of Mrs. M. Rajyalakshmi Rao as Director | For | FOR |
| | Tech Mahindra Ltd. Tech Mahindra Ltd. | AGM | Amendment of AOA | For | FOR |
| | Tech Mahindra Ltd. | AGM | Increase the investment by FIIs to a limit not exceeding 49% To increase the maximum number of restricted stock units per Associate / Employees/ Director from existing 0.5% to 2% in any financial year and from existing 2% to 4% in aggregate, of the total number of RSUs reserved under Restricted Stock Unit plan, with effect from 1.1.2013 | For | FOR FOR |
| 26-Sep-2013 | Tech Mahindra Ltd. | AGM | To amend the exercise price for the purposes of the grant of Options as decided by the Compensation & Nominations Committee at the | | FOR |
| · | Hathway Cable & Datacom Ltd. | EGM | time of grant of Options to the employees / directors To issue equity shares on preferential basis | | |



| Meeting Date | Company Name | Type of Meeting [AGM/EGM/ Court Convened (CRT)/Postal Ballot (PB)] | Resolution/Proposal | Management recommen- dation | Vote (For / Against / Abstain) |
|----------------------------|-------------------------------------------------|--------------------------------------------------------------------------------|------------------------------------------------------------------------------------------------------------------------------------------------------------------------------------------|-----------------------------------|--------------------------------------|
| 26-Sep-2013 | Lupin Ltd. | PB | Approving the terms of appointments of Dr. Kamal K Sharma, as Vice Chairman of the Company, with effect from 1.9.2013 | For | FOR |
| 26-Sep-2013 | Lupin Ltd. | PB | Approving the terms of appointments of Ms. Vinita Gupta, as Chief Executive Officer of the Company. with effect from 01.09.2013 | For | FOR |
| 26-Sep-2013 | · | РВ | Approving the terms of appointments of Mr. Nilesh Gupta, as Managing Director of the Company with effect from 1.9.2013 | For | FOR |
| 27-Sep-2013 | Gujarat Mineral Development Corporation Ltd. | AGM | Adoption of accounts | For | FOR |
| 27-Sep-2013 | Gujarat Mineral Development Corporation Ltd. | AGM | Declaration of dividend | For | FOR |
| 27-Sep-2013 | Gujarat Mineral Development Corporation Ltd. | AGM | Appointment of auditors | For | FOR |
| | Gujarat State Petronet Ltd. | AGM | Adoption of Accounts | For | FOR |
| | Gujarat State Petronet Ltd. | AGM | Declaration of Dividend | For | FOR |
| | Gujarat State Petronet Ltd. | AGM | Re-appointment of Dr. Vaidyanathan as Director | For | FOR |
| | Gujarat State Petronet Ltd. | AGM | Appointment of Auditors | For | FOR |
| 27-Sep-2013 | Gujarat State Petronet Ltd. | AGM | Appointment of Dr. Hasmukh Adhia IAS as Director | For | FOR |
| | Gujarat State Petronet Ltd. | AGM | Appointment of Prof. Yogesh Singh as Director | For | FOR |
| 27-Sep-2013 | Gujarat State Petronet Ltd. | AGM | Appointment of Mr. Yogesh B. Sinha as Director | For | FOR |
| ' | Gujarat State Petronet Ltd. | AGM | Payment of monthly salary derived on the basis of 'last pay drawn minus pension' to Shri M. M. Srivastava, IAS (Retd) with effect from 27.8.2012 | For | FOR |
| 27-Sep-2013 | Gateway Distriparks Ltd. | AGM | Adoption of Accounts | For | FOR |
| 27-Sep-2013 | Gateway Distriparks Ltd. | AGM | Declaration of Interim Dividend | For | FOR |
| | Gateway Distriparks Ltd. | AGM | Re-appointment of Mr. Shabbir Hassanbhai as Director | For | FOR |
| | Gateway Distriparks Ltd. | AGM | Re-appointment of Mr. SatPal Khattar as Director | For | FOR |
| 27-Sep-2013 | Gateway Distriparks Ltd. | AGM | Re-appointment of Mr. Arun Agarwal as Director | For | FOR |
| · | Gateway Distriparks Ltd. | AGM | Re-appointment of M/s Price Waterhouse, Chartered Accountants as Auditors | For | FOR |
| 27-Sep-2013 | | AGM | Adoption of Accounts | For | FOR |
| 27-Sep-2013 | | AGM | Declaration of Dividend on equity shares | For | FOR |
| 27-Sep-2013 | | AGM | Re-appointment of Mr. P. Abraham as Director | For | FOR |
| 27-Sep-2013 | NCC Lta. | AGM | Re-appointment of Mr. A. V. N. Raju as Director | For | FOR |
| 27-Sep-2013 | | AGM | Re-appointment of M/s M. Bhaskara Rao & CO. and M/s Deloitte Haskins & Sells, Chartered Accountants as Joint Auditors Non filling of vaccancy cause by retirement of Dr. Rakesh R. | FOF | FOR |
| 27-Sep-2013 27-Sep-2013 | | AGM AGM | Appointment of Mr. Anil P. Gupta as a Director | For For | FOR FOR |
| 27-Sep-2013 | NCC Ltd. | AGM | Appointment of Mr. T. N. Manoharan as a Director | For | FOR |
| | Natco Pharma Ltd. | AGM | Adoption of accounts | For | FOR |
| | Natco Pharma Ltd. | AGM | Declaration of dividend | For | FOR |
| 28 Son 2012 | Natco Pharma Ltd. | AGM | Appointment of Mr. Rajeev Nannapaneni as director | For | FOR |
| | Natco Pharma Ltd. | AGM | Appointment of Mr. Rajeev Nathrapanerii as director Appointment of Dr. P. Bhaskara Narayana as director | For | FOR |
| | Natco Pharma Ltd. | AGM | | 1 | FOR |
| · | Natco Pharma Ltd. | AGM | Appointment of Dr. A. K. S. Bhujanga Rao as director Appointment of M/s Walker, Chandiok & Co, Chartered Accountants as auditors | For For | FOR |
| 28-Sep-2013 | Natco Pharma Ltd. | AGM | To reclassify and increase the authorized share capital of the company | For | FOR |
| 28-Sep-2013 | Natco Pharma Ltd. | AGM | To issue and allot securities | For | FOR |
| | | ĺ | To revise the remuneration to Dr. P. Bhaskara Narayana, Director & | | |
| | Natco Pharma Ltd. Natco Pharma Ltd. | AGM | CFO Revision of remuneration to Dr. A. K. S. Bhujanga Rao, President | For | FOR FOR |
| | Bharti Airtel Ltd. | PB | (R&D and Technical) To approve slump Sale of Data Center and Managed Services Business to Nxtra Data Limited, a Wholly Owned Subsidiary of Bharti | | FOR |
| 20.6 | 0.19.11.11. | | Airtel Limited for a consideration not less than ₹ 1,771 million | _ | |
| | Cadila Healthcare Ltd. | AGM | Adoption of Accounts | For | FOR |
| | Cadila Healthcare Ltd. | AGM | Confirmation of Interim Dividend | For | FOR |
| | Cadila Healthcare Ltd. | AGM | Re-appointment of Mr. Mukesh M. Patel as Director | For | FOR |
| | Cadila Healthcare Ltd. | AGM | Appointment of Auditors | For | FOR |
| | Cadila Healthcare Ltd. | AGM | Payment of commission to Non-Executive Directors | For | FOR |
| | Sun Pharmaceuticals Industries Ltd. | AGM | Adoption of Accounts | For | FOR |
| | Sun Pharmaceuticals Industries Ltd. | AGM | Declaration of Dividend | For | FOR |
| | Sun Pharmaceuticals Industries Ltd. | AGM | Re-appointment of Mr. Dilip S. Sanghvi as Director | For | FOR |
| | Sun Pharmaceuticals Industries Ltd. | AGM | Re-appointment of Mr. Shailesh T. Desai as Director | For | FOR |
| 30-Sep-2013 | Sun Pharmaceuticals Industries Ltd. | AGM | Re-appointment of Mr. Hasmukh S. Shah as Director | For | FOR |
| 30-Sep-2013 | Sun Pharmaceuticals Industries Ltd. | AGM | Re-appointment of M/s Deloitte Haskins & Sells, Chartered Accountants as Auditors | For | FOR |
| 30-Sep-2013 | Sun Pharmaceuticals Industries Ltd. | AGM | Revision in remuneration of Mr. Sudhir V. Valia, Wholetime Director effective 01.04.2013 | For | FOR |
| 30-Sep-2013 | Sun Pharmaceuticals Industries Ltd. | AGM | Re-appointment of Mr. Sudhir V. Valia as Wholetime Director for 5 years effective 01.04.2014 | For | FOR |



| Meeting Date | Company Name | Type of Meeting [AGM/EGM/ Court Convened (CRT)/Postal Ballot (PB)] | · | Management recommen- dation | Vote (For / Against / Abstain) |
|-----------------|-------------------------------------------------------------------------|--------------------------------------------------------------------------------|--------------------------------------------------------------------------------------------------------------------------------------------------------------------------------------------------------------------------------------------------------------------------------------------------------------------------------------------------------|-----------------------------------|--------------------------------------|
| 30-Sep-2013 | Sun Pharmaceuticals Industries Ltd. | AGM | Re-appointment of Mr. Shailesh T. Desai as Wholetime Director for 5 years effective 01.04.2014 | For | FOR |
| 30-Sep-2013 | Sun Pharmaceuticals Industries Ltd. | AGM | Appointment of Mr. Aalok D. Sanghvi as Senior General Manager - International Business | For | FOR |
| | Sun Pharmaceuticals Industries Ltd. Sun Pharmaceuticals Industries Ltd. | AGM AGM | To issue, offer and allot securities not exceeding ₹ 120 billion To borrow upto ₹ 500 billion | For For | FOR FOR |
| 30-Sep-2013 | Sun Pharmaceuticals Industries Ltd. | AGM | To make loan(s) &/or give guarantee(s) / provide any security(ies) in connection with loan(s) made to and to make investments in Shares, Debentures &/or any other securities of other body corporates upto maximum amount of ₹ 500 billion | For | FOR |
| | Sadbhav Engineering Ltd. | AGM | Adoption of Accounts | For | FOR |
| | Sadbhav Engineering Ltd. | AGM | Declaration of Dividend | For | FOR |
| | Sadbhav Engineering Ltd. | AGM | Re-appointment of Mr. Nitin R. Patel as Director | For | FOR |
| | Sadbhay Engineering Ltd. | AGM | Re-appointment of Mr. Amarsinh J. Veghela as Director | For | FOR FOR |
| 30-Sep-2013 | Sadbhav Engineering Ltd. Sadbhav Engineering Ltd. | AGM AGM | Re-appointment of Mr. Sanip V. Patel as Director Appointment of Auditors | For For | FOR |
| | Sadbhav Engineering Ltd. | AGM | Appointment of Additors Appointment of Mr. Arunbhai S. Patel as Director | For | FOR |
| | Sadbhav Engineering Ltd. | AGM | Appointment of Mr. Hemendra C. Shah as Director | For | FOR |
| | Sadbhav Engineering Ltd. | AGM | Appointment of Mr. Vasistha C. Patel as Director | For | FOR |
| • | Sadbhav Engineering Ltd. | AGM | Appointment of Mr. Vasistha C. Patel as Wholetime Director for 5 years with effect from 1.10.2012 | | FOR |
| 30-Sep-2013 | Sadbhav Engineering Ltd. | AGM | Appointment of Mr. Vikramkumar R Patel as Director | For | FOR |
| · | Sadbhav Engineering Ltd. | AGM | Appointment of Mr. Vikramkumar R Patel as Wholetime Director, designaated as Executive Director for 5 years with effect from 1.10.2012 | For | FOR |
| 30-Sep-2013 | | AGM | Adoption of Accounts | For | FOR |
| 30-Sep-2013 | Just Dial Ltd. | AGM | Re-appointment of Mr. B. Anand as Director | For | FOR |
| 30-Sep-2013 | Just Dial Ltd. Just Dial Ltd. | AGM AGM | Re-appointment of Mr. Sanjay Bahadur as Director Appointment of M/s S. R. Batliboi & associates LLP, Chartered | For For | FOR FOR |
| | | | Accountants as Auditors | | |
| 30-Sep-2013 | | AGM | To alter Articles of Association of the Company To offer, issue and allot up to 3,50,000 (Three Lakhs Fifty Thousand | For | FOR |
| 30-Sep-2013 | Just Dial Ltd. | AGM | only) Equity Shares under Equity Stock Options Scheme (ESOS) | For | FOR |
| 30-Sep-2013 | Just Dial Ltd. | AGM | To make investment, in one or more tranches, by way of subscription, purchase or otherwise, in any securities, namely equity shares, preference shares, debentures whether convertible or non-convertible, or any other financial instruments of any body(ies) corporate, government securities or any other securities | For | FOR |
| 30-Sep-2013 | Just Dial Ltd. | AGM | To pay a sum not exceeding ₹ 7,00,000/- per annum to each Non-Executive Director of the Company or 1% (One Per Cent) of the net profit of the Company to all Non-Executive Directors, cumulatively, which ever is lower, be paid to Non-Executive Directors of the Company, for a period of five years starting from April 1, 2013 till March 31, 2018 | For | FOR |
| 30-Sep-2013 | Steel Strips Wheels Ltd. | AGM | Adoption of accounts | For | FOR |
| 30-Sep-2013 | Steel Strips Wheels Ltd. | AGM | Declaration of dividend | For | FOR |
| | Steel Strips Wheels Ltd. | AGM | Appointment of Mr. R. K. Garg as director | For | FOR |
| | Steel Strips Wheels Ltd. | AGM | Appointment of Mr. S. S. Grewal as director | For | FOR |
| | Steel Strips Wheels Ltd. | AGM | Appointment of Mr. S. S. Jha as director Appointment of M/s S. C. Dewan & Co, Chartered Accountants as | For | FOR |
| 30-Sep-2013 | Steel Strips Wheels Ltd. | AGM | auditors | For | FOR |
| | Steel Strips Wheels Ltd. | AGM | Appointment of Mr. Vijay Narayan Bedekar as director | For | FOR |
| | Steel Strips Wheels Ltd. | AGM | Appointment of Mr. Ajit Singh Chatha as director | For | FOR |
| · | Steel Strips Wheels Ltd. | AGM | Appointment of Mr. Manohar Lal Jain as director Appointment of Mr. A. V. Unnikarishnan as Deputy Managing | For | FOR |
| | Steel Strips Wheels Ltd. | AGM | Director for 5 years | FOr | FOR |
| | Steel Strips Wheels Ltd. Tecpro Systems Ltd. | AGM AGM | To grant DMD ESOS 2013 to the employees of the company Adoption of accounts | For For | FOR FOR |
| | Tecpro Systems Ltd. | AGM | Appointment of Mr. Aditya Gabrani as director | For | FOR |
| | Tecpro Systems Ltd. | AGM | Appointment of Mr. Anunay Kumar as director | For | FOR |
| | Tecpro Systems Ltd. | AGM | Appointment of Mr. Satvinder Jeet Singh Sodhi as director | For | FOR |
| 30-Sep-2013 | Tecpro Systems Ltd. | AGM | Appointment of M/s BSR & Co, Chartered Accountants as auditors | For | FOR |
| · | Tecpro Systems Ltd. | AGM | Appointment of Mr. Amar Banerjee as Wholetime director for 2 years | FOr | FOR |
| 30-Sep-2013 | Tecpro Systems Ltd. | AGM | Alteration of MOA | For | FOR |
| 3-Oct-13 | Jaiprakash Associates Ltd. | PB | To provide security to lenders of Jaiprakash Ventures Ltd, a subsidiary of the Company | FOr | For |
| 3-Oct-13 | Jaiprakash Associates Ltd. | PB | To provide security / guarantee / undertaking to lender of MP Jaypee Coal Ltd, a joint venture Company | FOr | For |
| 3-Oct-13 | Jaiprakash Associates Ltd. | PB | To make additional investment of upto ₹ 40 crore in Bhilai Jaypee Cement Ltd. and Bokaro Jaypee Cement Ltd, joint venture subsidiaries of the Company | | For |



| Meeting Date | Company Name | Type of Meeting [AGM/EGM/ Court Convened (CRT)/Postal Ballot (PB)] | Resolution/Proposal | Management recommen- dation | Vote (For / Against / Abstain) |
|-----------------|---------------------------------------------|--------------------------------------------------------------------------------|------------------------------------------------------------------------------------------------------------------------------------------------------------------------------------------------------------------------------------------|-----------------------------------|--------------------------------------|
| 3-Oct-13 . | Jaiprakash Associates Ltd. | PB | To provide undertaking to lenders of Kanpur Fertilizers & Cement LTd, A joint venture Company | For | For |
| 3-Oct-13 | The Karur Vysya Bank Ltd. | PB | To issue Equity Shares under Qualified Institutions Placement (QIP) to Qualified Institutional Buyers (QIBs) | For | For |
| 3-Oct-13 | The Karur Vysya Bank Ltd. | PB | To increase the FII holding limit in the Bank upto 40% of the Paid- up Capital | For | For |
| | Castrol India Ltd. | PB | To approve Capital reduction from the present face values of ₹ 10 to ₹ 5 per equity share | FOr | For |
| | Castrol India Ltd. | PB | Alteration of Capital Clause in MOA & AOA | For | For |
| | Castrol India Ltd. | PB | Alteration of Clause V of MOA | For | For |
| | Castrol India Ltd. | PB | Alteration of Article 3 of AOA To invest in the securities of Godrej Consumer Products Limited upto | For | For |
| | Godrej Industries Ltd. | PB | a sum of ₹ 150 crore To approve change of name of the Bank from Development Credit | For | For |
| 7-Oct-13 | DCB BANK Ltd. | PB | Bank Ltd. to DCB Bank Ltd | For | For |
| 14-Oct-13 | Zee Entertainment Enterprises Ltd. | CRT | To approve the Scheme of Arrangement under Sections 391 read with Sections 16, 94 and any other applicable provisions of the Companies Act, 1956 between the Company and its equity shareholders for issuance of Bonus Preference Shares | For | For |
| | KEC International Ltd. | PB | Re-appointment of Mr. Ramesh D Chandak as Managiing director | For | For |
| | Shree Cements Ltd. | AGM | Adoption of accounts | For | For |
| | Shree Cements Ltd. | AGM | Payment of interim dividend | For | For |
| | Shree Cements Ltd. | AGM | Declaration of dividend | For | For |
| | Shree Cements Ltd. | AGM | Appointment of Dr. Y. A. Alagh as Director | For | For |
| 25-Oct-13 | Shree Cements Ltd. | AGM | Appointment of Mr. Shreekant Somany as Director | For | For |
| | Shree Cements Ltd. | AGM | Appointment of M/s B. R. Maheswari & Company, chartered accountants as Auditors | For | For |
| 25-Oct-13 | Shree Cements Ltd. | AGM | Appointment of Dr. Leena Srivastava as director | For | For |
| | Shree Cements Ltd. | AGM | Payment of remuneration to Mr. Prashant Bangur, Wholetime Director | FOI | For |
| | Shree Cements Ltd. DLF Ltd. | AGM PB | Payment of remuneration to Mr. Mahendra Singhi, Executive Director Alteration of AOA | For For | For For |
| | DLF Ltd. | PB | Re-appointment of Dr. K. P. Singh as Wholetime Director designated as Chairman for 5 years effective 01.10.2013 | 101 | For |
| | Kennametal India Ltd. | AGM | Adoption of accounts | For | For |
| | Kennametal India Ltd. | AGM | Appointment of Mr. John Chang as Director | For | For |
| İ | Kennametal India Ltd. Kennametal India Ltd. | AGM AGM | Appointment of Mr. Vinayak K. Deshpande as Director Appointment of M/s Price Waterhouse & Co, Chartered Accountants | For For | For For |
| | | | as Auditors | | - |
| | Kennametal India Ltd. | AGM | Payment of remuneration to Mr. Santanoo Medhi, MD | For | For |
| 5-Nov-2013 | Kennametal India Ltd. | AGM | To increase the number of directors to 7 | For | For |
| | Godrej Properties Ltd. | PB | Sub-division of each equity share of nominal value of ₹ 10 of the Company into 2 (two) equity shares of nominal value of ₹ 5 each | 101 | For |
| 8-Nov-2013 | Godrej Properties Ltd. | PB | Alteration of the MOA and AOA | For | For |
| 11-Nov-2013 | Tecpro Systems Ltd. | EGM | Appointment of M/s M. S. Krishnaswami & Rajan, Chartered Accountants as Auditors | For | For |
| 14-Nov-2013 | Natco Pharma Ltd. | EGM | To issue of equity shares of 24,00,000 of ₹ 10 each on preferential allotment basis | For | For |
| 14-Nov-2013 | Natco Pharma Ltd. | EGM | To increase the limit of shareholding by NRI/ PIO and Registered Foreign Institutional Investors (FIIs) upto 24/49% of the paidup capital of the Company | | For |
| 19-Nov-2013 | Jyothy Laboratories Ltd. | EGM | To create, offer, issue and allot 1,50,00,000 equity shares of Re 1 each on preferential allotment basis | For | For |
| 29-Nov-2013 | IPCA Laboratories Ltd. | EGM | Re-appointment of Mr. Pranay Godha as Executive Director for 5 years with effect from 11.11.2013 | For | For |
| | IPCA Laboratories Ltd. | EGM | To increase the investment limit by FIIs in the equity share capital of the Company | For | For |
| 2-Dec-2013 . | | PB | Alteration of MoA | For | For |
| 2-Dec-2013 | Just Dial Ltd. | PB | Renumeration to Non-Executive Directors of the Company | For | For |
| 3-Dec-2013 | Oriental Bank of Commerce | EGM | To create, offer, issue and allot 80,87,561 equiyy shares of ₹ 10 each for cash at an Issue Price, inluding premium of ₹ 185.47 by way of preferential allotment to the Government of India (President of India) | For | For |
| 3-Dec-2013 | SKS Microfinance Ltd. | AGM | Adoption of Accounts | For | For |
| 3-Dec-2013 | SKS Microfinance Ltd. | AGM | Re-appointment of Dr. Tarun Khanna as Director | For | For |
| | CVC Missofinance Ltd | AGM | Re-appointment of Mr. Geoffery Tanner Wolley as Director | For | For |
| 3-Dec-2013 | SKS MICIOIINANCE LLG. | 7 (0111 | | | |
| | SKS Microfinance Ltd. | AGM | Re-appointment of M/s S. R. Batliboi & Co LLP, Chartered Accountants as Auditors | For | For |
| 3-Dec-2013 | | | | FOr | For For |



| Meeting Date | Company Name | Type of Meeting [AGM/EGM/ Court Convened (CRT)/Postal Ballot (PB)] | · | Management recommen- dation | Vote (For / Against / Abstain) |
|-----------------|-----------------------------------------------|--------------------------------------------------------------------------------|----------------------------------------------------------------------------------------------------------------------------------------------------------------------------------------------------------------------------------------------------------------------------------------------------------------------------------------------------------------------------------------------------------------------------------------------------------------------------------------------------------------------------------------------------------------------------------------------------|-----------------------------------|--------------------------------------|
| 3-Dec-2013 | SKS Microfinance Ltd. | AGM | Payment of commission to Non-Executive Directors not exceeding ₹ 10 lacs per Independent Director in a financial year or collectively upto 1% of the net profits of the Company | | For |
| 5-Dec-2013 | Max India Ltd. | EGM | To approve resolution under Sections 198,269,309,310, Schedule XIII and other applicable provisions of the Companies Act, 1956 and provisions of the Companies Act, 2013 for grant Stock Options to Mr. Rahul Khosla, Managing Director under Max Employee Stock Option Plan - 2003 for a value not exceeding ₹ 7,60,00,000/- per annum, in two tranches for the financial year 2014-15 & 2015-16 and authorize the Remuneration Committee to determine and regulate grant of stock options within the aforesaid limit. | For | For |
| 5-Dec-2013 | Max India Ltd. | EGM | To approve resolution under sections 198,269,309,310, Schedule XIII and other applciable provisions of the Companies Act, 1956 and provisions of the Companies Act, 2013 for the revised remuneration limit to Mr. Mohit Talwar, Deputy Managing Director of the Company for the three year period from November 1, 2013 until October 31, 2016 and authorize the Remuneration Committee to determine and regulate such remuneration within the approved limit. | For | For |
| 6-Dec-2013 | Adhunik Metaliks Ltd. | AGM | Adoption of accounts | For | For |
| | Adhunik Metaliks Ltd. | AGM | Appointment of Mr. Mukesh Kumar Agarwal as Director | For | For |
| | Adhunik Metaliks Ltd. | AGM | Appointment of Mr. Mohan Lal Agarwal as Director | For | For |
| | Adhunik Metaliks Ltd. | AGM | Appointment of Dr. Ramgopal Agarwala as Director | For | For |
| 6-Dec-2013 | Adhunik Metaliks Ltd. | AGM | Appointment of Mr. Raghaw Sharan Pandey as Director | For | For |
| 6-Dec-2013 | Adhunik Metaliks Ltd. | AGM | Appointment of M/s Das & Prasad, Chartered Accountants as auditors | For | For |
| 9-Dec-2013 | Procter & Gamble Hygiene and Health Care Ltd. | AGM | Adoption of Accounts | For | For |
| 9-Dec-2013 | Procter & Gamble Hygiene and Health Care Ltd. | AGM | Declaration of Dividend | For | For |
| 9-Dec-2013 | Procter & Gamble Hygiene and Health Care Ltd. | AGM | Re-appointment of Mr. B. S. Mehta as a Director | For | For |
| 9-Dec-2013 | Procter & Gamble Hygiene and Health Care Ltd. | AGM | Appointment of M/s Deloitte Haskins & Sells, Chartered Accountants as Auditors | For | For |
| 9-Dec-2013 | Procter & Gamble Hygiene and Health Care Ltd. | AGM | Appointment of Mr. Anil Kumar Gupta as a Director | For | For |
| 10-Dec-2013 | Motherson Sumi Systems Ltd. | PB | To issue bonus shares in the ratio of 1:2 | For | For |
| 10-Dec-2013 | Motherson Sumi Systems Ltd. | РВ | To make investments in the form of capital and/or provide loan/ guarantee up to ₹ 350 Crores in Samvardhana Motherson Polymers Limited | For | For |
| 10-Dec-2013 | Motherson Sumi Systems Ltd. | РВ | To provide Corporate Guarantee in favour of State Bank of India, Frankfurt Branch, Germany up to Euro 30.60 Million provided to SM Automotive Exterior GmbH, Germany | For | For |
| 10-Dec-2013 | Motherson Sumi Systems Ltd. | РВ | To make investments in the form of capital and/or provide loan/ guarantee up to ₹ 4.45 Crores in Samvardhana Motherson Nippisun Technology Ltd | | For |
| 12-Dec-2013 | IL&FS Transportation Networks Ltd. | РВ | Increase in the Authorised Share Capital from ₹ 1250,00,00,000 to ₹ 1500,00,00,000 | For | For |
| 12-Dec-2013 | IL&FS Transportation Networks Ltd. | PB | Alteration of AOA | For | For |
| 14-Dec-2013 | TVS Motor Company Ltd. | PB | To give loan to any body corporate / person | For | For |
| 14-Dec-2013 | TVS Motor Company Ltd. | РВ | To give guarantee or provide security in connection with a loan to any body corporate / person | For | For |
| 14-Dec-2013 | TVS Motor Company Ltd. | PB | To acquire by way of subscription, purchase or otherwise, securities of any body corporate | For | For |
| 14-Dec-2013 | Union Bank of India | EGM | To create, offer and allot upto 3,35,12,064 equity shares of ₹ 10 each at an issue price of ₹ 149.20 and to create, issue and allot by conversion of ₹ 11.10 crore PNCPS (Perpetual Non-Cumulative Preferential shares) of ₹ 10 each into 74,39,678 equity shares of ₹ 10 each at an conversion price of ₹ 149.20 to Government of India | For | For |
| 14-Dec-2013 | Union Bank of India | EGM | To create, offer, issue and allot by way of QIP to QIBs for an aggregate amount not exceeding ₹ 1,386 crore | For | For |
| 16-Dec-2013 | Future Lifestyle Fashions Ltd. | EGM | To create, grant, offer, issue and allot to the permanent employees of the Company and also to such eligible employees transferred from Future Value Retail Ltd, Future Retail Ltd. and Future Ventures India Ltd. pursuant to te Composite Scheme of Arrrangement and Amalgamation sanctioned by the Hon'ble Bombay High Court on May 10, 2013, and also to the Directors of the Company (excluding director who is promoter or from the promoter group and independent directors) under Employees' Stock Option Scheme, 15,00,000 options convertible into 15,00,000 equity shares of ₹ 2/- each | For | For |



| Meeting Date | Company Name | Type of Meeting [AGM/EGM/ Court Convened (CRT)/Postal Ballot (PB)] | | Management recommen- dation | Vote (For / Against / Abstain) |
|-----------------|---------------------------------------------|--------------------------------------------------------------------------------|----------------------------------------------------------------------------------------------------------------------------------------------------------------------------------------------------------------------------------------------------------------------------------------------------------------------------------------------------------------------------------------------------------------------------------------------------------------------------------------------------------------------------------------------------------------------------------------------------------------------|-----------------------------------|--------------------------------------|
| 16-Dec-2013 | Future Lifestyle Fashions Ltd. | EGM | To create, grant, offer, issue and allot to the permanent employees of present and future subsidiaries of the Company and also to the Directors of such subsidiaries (excluding its director who is promoter or from the promoter group and its independent directors) under Employees' Stock Option Scheme, within overall ceiling of 15,00,000 options convertible into 15,00,000 equity shares of ₹ 2/each, mentioned in resolution 1 above | For | For |
| 16-Dec-2013 | Future Lifestyle Fashions Ltd. | EGM | To approve u/s 198, 269, 309 and all other applicable provisions, if any, of the companies Act, 1956 read with Schedule XIII to the said Act, and subject to the approval of the Central Government, appointment of and payment of remuneration upto ₹ 2,23,20,000/to Mr. Kishore Biyani as MD of the Company, for a period of 3 years effective June 25, 2013 | For | For |
| 16-Dec-2013 | Future Lifestyle Fashions Ltd. | EGM | To approve u/s 198, 269, 309 and all other applicable provisions, if any, of the companies Act, 1956 read with Schedule XIII to the said Act, and subject to the approval of the Central Government, appointment of and payment of remuneration in the scale of ₹1,70,00,000/- to ₹2,10,00,000/- per annum to Mr. C. P. Toshniwal as Executive Director & CFO of the Company, for a period of 3 years effective Nov 1, 2013 | For | For |
| 17-Dec-2013 | Symphony Ltd. | AGM | To receive, consider and adopt audited Statement of Profit and Loss for the financial year ended 30th June 2013, Balance Sheet as at that date and the Report of the Board of Directors and Auditors thereon | For | For |
| 17-Dec-2013 | Symphony Ltd. | AGM | To declare a dividend of ₹ 6.50/- on Equity Shares (325%) | For | For |
| 17-Dec-2013 | Symphony Ltd. | AGM | To appoint a Director in place of Mr. Himanshu Shah, who retires by rotation, and being eligible, offers himself for re-appointment. | For | For |
| 17-Dec-2013 | Symphony Ltd. | AGM | To appoint Auditor M/s. Shah & Dalal, and to fix their remuneration | For | For |
| 17-Dec-2013 | Symphony Ltd. | AGM | To appoint Auditor of company and / or any person qualified, in consultation with Auditor of the company, as Branch Auditor of any branch of the company whether existing and / or to be opened hereinafter, in India or outside India, on such remuneration including any other terms and conditions for carrying out audit. | For | For |
| 17-Dec-2013 | Symphony Ltd. | AGM | To approve investment through subscription, purchase or otherwise in subsidiary companies / body corporate, in any securities including mutual fund schemes and / or provide loan to subsidiary companies, any person or body corporate and / or provide guarantee or security in favour of any lender who have granted loans to subsidiary companies, any person or body corporate not exceeding ₹ 500 crore at any point of time notwithstanding that the aggregate amount of the investments, loans, guarantees and securities whether present or future may exceed the limits prescribed under the said section. | For | For |
| 17-Dec-2013 | Symphony Ltd. | AGM | To create, offer, issue, allot and grant at any time or from time to time such number of options, exercisable into equity shares (hereinafter collectively referred to as "Shares") and / or equity shares to or to the benefit of such person(s) who are in permanent employment of the company, or directors of the company, under 'Symphony Employee Stock Option Plan – 2013' ('ESOP') not exceeding 27,98,280 Shares and / or 'Symphony Employee Stock Purchase Plan – 2013' ('ESPP') not exceeding 6,99,570 Shares. | For | For |
| 23-Dec-2013 | Power Grid Corporation of India Ltd. | PB | To increase the borrowing limits from ₹ 1,00,000 to ₹ 1,30,000 | For | For |
| 23-Dec-2013 | Power Grid Corporation of India Ltd. | PB | To increase the shareholding limit for FIIs from 24% to 30% of the paid up capital of POWERGRID | For | For |
| 26-Dec-2013 | ldea Cellular Ltd. | EGM | Increase in the aggregate investment limit of Foreign Institutional Investors (FlIs) from 24% to 49% of the paid-up equity capital of the Company | | For |
| | Idea Cellular Ltd. | EGM | Increase in renumeration of MD | For | For |
| | HCL Technologies Ltd. | AGM | Adoption of Accounts | For | For |
| | HCL Technologies Ltd. HCL Technologies Ltd. | AGM AGM | Re-appointment of Mr. Amal Ganguli as Director Re-appointment of Mr. Vineet Nayar as Director | For For | For For |
| | HCL Technologies Ltd. | AGM | Retirement of Mr. Subroto Bhattacharya as Director | For | For |
| 27-Dec-2013 | HCL Technologies Ltd. | AGM | Re-appointment of M/s S. R. Batliboi & Co LLP, Chartered Accountants as Auditors | For | For |
| | HCL Technologies Ltd. | AGM | Declaration of Dividend | For | For |
| | HCL Technologies Ltd. | AGM | Appointment of Mr. Subramanian Madhavan as a Director | For | For |
| | HCL Technologies Ltd. | AGM | Appointment of Mr. Keki Mistry as a Director | For | For |
| | HCL Technologies Ltd. HCL Technologies Ltd. | AGM AGM | Appointment of Ms. Roshni Nadar Malhotra as a Director Approval for payment of Commission to Non-Executive Directors | For For | For For |
| | Cairn India Ltd. | PB | To approve for payment of Commission to Non-Executive Directors. To approve purchase by the Company of its fully paid-up equity shares with face value of INR 10 each (hereinafter referred to as 'equity shares') at a price not exceeding INR 335 ('Maximum Buyback Price') per equity share out of free reserves and/or securities premium account, from the open market through the Stock Exchanges (hereinafter referred to as 'Buy-Back'). | For | For |



| Meeting Date | Company Name | Type of Meeting [AGM/EGM/ Court Convened (CRT)/Postal Ballot (PB)] | Resolution/Proposal | Management recommen- dation | Vote (For / Against / Abstain) |
|--------------------------|--------------------------------------------|--------------------------------------------------------------------------------|---------------------------------------------------------------------------------------------------------------------------------------------------------------------------------------------------------------------------------------------------------------------------------------------------------------------------------------------------------------------------------------------------|-----------------------------------|--------------------------------------|
| 8-Jan-2014 | Kaveri Seed Company Ltd. | PB | To approve Sub division of 1 equity share of ₹ 10 each into 5 equity shares of ₹ 2 each | For | For |
| | Kaveri Seed Company Ltd. | PB | Alteration of Clause V of MoA | For | For |
| 8-Jan-2014 | Kaveri Seed Company Ltd. | PB | Alteration of Article 3 of AoA | For | For |
| 10-Jan-2014 | Coromandel International Ltd. | CRT | To consider and approve the Scheme of Amalgamation for merger of Liberty Phosphate Limited and Liberty Urvarak Limited, with Coromandel International Limited. | For | For |
| 15-Jan-2014 | Bank of Baroda | EGM | To approve Issue of Equity Shares of face value of ₹ 10 each, for cash at a premium to be determined in accordance with SEBI (ICDR) Regulations aggregating upto ₹ 550 crores, on preferential basis to Government of India | For | For |
| 17-Jan-2014 | The Great Eastern Shipping Company Ltd. | PB | Increase in investment limit by FII upto 33% of the paid up equity share capital of the Company | For | For |
| 17-Jan-2014 | The Great Eastern Shipping Company Ltd. | РВ | Appointment of Ms. Ketaki Sheth to hod office or place of profit with effect from 1.9.2013. | For | For |
| 18-Jan-2014 | Sesa Sterlite Ltd. | РВ | To increase the borrowing powers of the Company for an aggregate amount not exceeding ₹ 60,000 crore | For | For |
| 18-Jan-2014 | Sesa Sterlite Ltd. | PB | To create charge on the properties of the Company | For | For |
| | Sesa Sterlite Ltd. | РВ | Appointment and remuneration of Mr. Navin Agarwal as Wholetme Director designated as Executive Vice Chairman of the Company | | For |
| 18-Jan-2014 | Sesa Sterlite Ltd. | PB | Appointment and remuneration of Mr. Mahendra Singh Mehta as Wholetime Director designated as CEO of the Company | For | For |
| 18-Jan-2014 | Sesa Sterlite Ltd. | PB | To change the designation of Mr. P. K. Mukherjee from MD to ED, Iron Ore Business and change in the terms of remuneration | For | For |
| 29-Jan-2014 | IDFC Ltd. | РВ | Reduction in the ceiling limit on the aggregate shareholding of Foreign Institutional Investors (FIIs) / SEBI approved sub-accounts of FIIs, Foreign Direct Investment (FDI), Foreign Nationals, Non-resident Indians (NRIs) and Overseas Corporate Bodies (OCBs) [collectively referred to as the 'Foreign Shareholding'] from 54% to 49.90% of the total paid-up equity capital of the Company. | For | For |
| 30-Jan-2014 | Siemens Ltd. | AGM | Adoption of Accounts | For | For |
| 30-Jan-2014 | Siemens Ltd. | AGM | Declaration of Dividend | For | For |
| | Siemens Ltd. | AGM | Re-appointment of Mr. Deepak S. Parekh as a Director | For | For |
| | Siemens Ltd. | AGM | Re-appointment of Mr. Keki B. Dadiseth as a Director | For | For |
| | Siemens Ltd. Siemens Ltd. | AGM AGM | Re-appointment of Mr. Pradip V. Nayak as a Director Re-appointment of M/s S. R. Batliboi & Associates LLP, Chartered | For For | For For |
| | | | Accountants as Auditors | - | |
| | Siemens Ltd. | AGM AGM | Appointment of Ms. Mariel von Drathen as a Director Appointment of Mr. Johannes Apitzsch as a Director | For For | For For |
| | Siemens Ltd. | AGM | Re-appointment of Mr. Sunil Mathur as Executive Director & CFO with effect from 22.7.2013 till 31.12.2013 | | For |
| 30-Jan-2014 | Siemens Ltd. | AGM | Appointment of Mr. Sunil Mathur as Managing Director & CFO with effect from 1.1.2014 till 31.12.2018 | For | For |
| 5-Feb-2014 | Mphasis Ltd. | AGM | Adoption of Accounts | For | For |
| | Mphasis Ltd. | AGM | Declaration of Dividend on equity share | For | For |
| | Mphasis Ltd. | AGM | Re-appointment of Dr. Friedrich Froeschl as Director | For | For |
| | Mphasis Ltd. Mphasis Ltd. | AGM | Re-appointment of Mr. V. Ravichandran as Director Re-appointment of Mr. Chandrakant D. Patel as Director | For For | For |
| | Mphasis Ltd. | AGM AGM | Re-appointment of M/s S. R. Batliboi & Associates LLP, Chartered Accountants as Auditors | | For For |
| 5-Feb-2014 | Mphasis Ltd. | AGM | Appointment of Mr. Narayanan Kumar as Director | For | For |
| | Mphasis Ltd. | AGM | Appointment of Mr. James Mark Merritt as Director | For | For |
| 5-Feb-2014 | Mphasis Ltd. | AGM | Appointment of Mr. Lakshmikanth K. Ananth as Director Appointment of Mr. Shankar Maitra as a Director of the Company, | For | For |
| 5-Feb-2014 6-Feb-2014 | Mphasis Ltd. | AGM AGM | whose period of office shall be liable for retirement by rotation. Adoption of Accounts | For For | For For |
| 6-Feb-2014 | | AGM | Declaration of Dividend | For | For |
| 6-Feb-2014 | | AGM | Re-appointment of Mr. Vijay R Kirloskar as Director | For | For |
| 6-Feb-2014 | MRF Ltd. | AGM | Re-appointment of Mr. K. M Philip as Director | For | For |
| 6-Feb-2014 | | AGM | Re-appointment of Mr. S. S. Vaidya as Director | For | For |
| 6-Feb-2014 6-Feb-2014 | MRF Ltd. | AGM AGM | Re-appointment of Mr. N. Kumar as Director Re-appointment of M/s Sastri & Shah and M. M. Nissim & Co as | For For | For For |
| 6-Feb-2014 | MRF Ltd. | AGM | Auditors To approve payment of revised remuneration with effect from 01.04.2014 to Mrs. Meera Mammen, a relative if some of the Directors holding Office of Profit under the Company as Vice President, Welfare | For | For |
| 6-Feb-2014 | MRF Ltd. | AGM | To approve appointment of Mr. Samir Thariyan Mappillai, a relative of some of the Directors holding and Office or Place of Profit under Company as General Manager, Marketing | | For |



| Meeting Date | Company Name | Type of Meeting [AGM/EGM/ Court Convened (CRT)/Postal Ballot (PB)] | | Management recommen- dation | Vote (For / Against / Abstain) |
|-----------------|-------------------------------------|--------------------------------------------------------------------------------|-------------------------------------------------------------------------------------------------------------------------------------------------------------------------------------------------------------------------------------------------------------------------------------------------------------------------------------------------------------------------------------------------------------------------------------------------------------------------------------------------------------------------------------------------------------------------------------------------------------------------------------------------------------|-----------------------------------|--------------------------------------|
| 10-Feb-2014 | Indian Bank | EGM | To approve conversion of the Perpetual Non-Cumulative Preference Shares (PNCPS) (4,00,00,000 Perpetual Non-Cumulative Preference Shares of ₹ 100 each aggregating to ₹ 400.00 crore), held by Government of India, into such number of equity shares in favour of Government of India pursuant to compliance with Chapter VII of SEBI (Issue of Capital and Disclosure Requirements) Regulations, 2009 and subject to approval of shareholders and other regulatory/statutory authorities. | | For |
| | Somany Ceramics Ltd. | EGM | Issue and allotment of Equity shares on preferential basis | For | For |
| 14-Feb-2014 | IndusInd Bank Ltd. | PB | Alteration of MoA | For | For |
| | Financial Technologies (India) Ltd. | AGM | To receive, consider and adopt the audited Balance Sheet as at March 31st, 2013 and the Profit & Loss for the financial year ended on that date together with the schedules attached thereto, and the reports of the board of Directors' and Auditors'thereon. | For | For |
| 21-Feb-2014 | Financial Technologies (India) Ltd. | AGM | To declare a final dividend ₹ 3/- Per Equity Share | For | For |
| 21-Feb-2014 | Financial Technologies (India) Ltd. | AGM | To appoint M/s Deloitte Haskins & sells LLP as Statutory Auditors of the company and to fix their remuneration Payment of Commission to Non-Executive Directors of the Company | For | Against |
| | Financial Technologies (India) Ltd. | AGM | upto 1% of the company's net profits. | For | Against |
| | Bajaj Finance Ltd. | PB | Increase in borrowing limit upto ₹ 30,000 crores. Creating charge on the assets of the Company upto a maximum | For | For _ |
| | Bajaj Finance Ltd. | PB PB | limit of ₹ 30,000 crores. | For For | For |
| | HDFC Bank Ltd. HDFC Bank Ltd. | PB PB | Appointment of Mr. Paresh Sukthankar as Deputy Managing Director Appointment of Mr. Kaizad Bharucha as Executive Director | For | For For |
| | HDFC Bank Ltd. | PB | Appointment of Mr. C. M. Vasudev as part time Chairman | For | For |
| 6-Mar-2014 | HDFC Bank Ltd. | PB | To borrow money pursuant to section 180(1)(c) of the Companies Act, 2013 by way of special resolution. | For | For |
| 6-Mar-2014 | Muthoot Finance Ltd. | PB | To approve special resolution under Section 81 A of the Companies Act, 1956 for further issue of Shares/ Securities | For | For |
| 7-Mar-2014 | Godrej Properties Ltd. | РВ | To make investment(s) in/acquire, by way of subscription, purchase or otherwise, any security(ies) of and/or to make loan(s) to or place inter-corporate deposit(s) with and/or provide any other form of debt and/or to provide any security(ies) in connection with loan(s) and/or give guarantee(s) in connection with loan(s) given by any other person to a body corporate or any other permissible form of entity(ies) or organisation(s) to be formed or incorporated for the development of the proposed project of the Company located at Keshav Nagar, Mundhwa, Pune, for an amount not exceeding ₹ 100 Crore. | For | For |
| 7-Mar-2014 | Godrej Properties Ltd. | РВ | To make investment(s) in/acquire, by way of subscription, purchase or otherwise, any security(ies) of and/or to make loan(s) to or place inter-corporate deposit(s) with and/or provide any other form of debt and/or to provide any security(ies) in connection with loan(s) and/or give guarantee(s) in connection with loan(s) given by any other person to a body corporate or any other permissible form of entity(ies) or organisation(s) to be formed or incorporated for the development of the proposed project of the Company located at Village Khanawale, Panvel and Village Talegaon, Khalapur, for an amount not exceeding ₹ 100 Crore. | For | For |
| 7-Mar-2014 | Godrej Properties Ltd. | PB | To make investment(s) in/acquire, by way of subscription, purchase or otherwise, any security(ies) of and/or to make loan(s) to or place inter-corporate deposit(s) with and/or provide any other form of debt and/or to provide any security(ies) in connection with loan(s) and/or give guarantee(s) in connection with loan(s) given by any other person to a body corporate or any other permissible form of entity(ies) or organisation(s) to be formed or incorporated for the development of the proposed project of the Company located at Padur and Kazhipattur Villages, Kanchipuram District, Tamilnadu, for an amount not exceeding ₹ 45 Crore. | For | For |
| 7-Mar-2014 | Godrej Properties Ltd. | РВ | To make investment(s) in/acquire, by way of subscription, purchase or otherwise, any security(ies) of and/or to make loan(s) to or place inter-corporate deposit(s) with and/or provide any other form of debt and/or to provide any security(ies) in connection with loan(s) and/or give guarantee(s) in connection with loan(s) given by any other person to a body corporate or any other permissible form of entity(ies) or organisation(s) to be formed or incorporated for the development of the proposed project of the Company located at Devanahalli, Near Bengaluru International Airport, Bengaluru, for an amount not exceeding ₹ 70 Crore. | For | For |




| Meeting Date | Company Name | Type of Meeting [AGM/EGM/ Court Convened (CRT)/Postal Ballot (PB)] | Resolution/Proposal | Management recommen- dation | Vote (For / Against / Abstain) |
|-----------------|---------------------------------------|--------------------------------------------------------------------------------|---------------------------------------------------------------------------------------------------------------------------------------------------------------------------------------------------------------------------------------------------------------------------------------------------------------------------------------------------------------------------------------------------------------------------------------------------------------------------------------------------------------------------------------------------------------------------|-----------------------------------|--------------------------------------|
| 7-Mar-2014 | Godrej Properties Ltd. | PB | To make investment(s) in any security(ies) of and/or to make loan(s) to or place inter-corporate deposit(s) with and/or provide any other form of debt and/or provide any security(ies) in connection with loan(s) and/or give guarantee(s) in connection with loan(s) given by any other person to Happy Highrises Limited, a subsidiary of the Company for an amount of ₹ 200 Crore, in addition to an amount of ₹ 250 Crore approved by members of the Company vide resolution dated 17.5.2010, with the cumulative approved amount not exceeding ₹ 450 Crore. | For | For |
| 7-Mar-2014 | Godrej Properties Ltd. | PB | To make investment(s) in any security(ies) of and/or to make loan(s) to or place inter-corporate deposit(s) with and/or provide any other form of debt and/or provide any security(ies) in connection with loan(s) and/or give guarantee(s) in connection with loan(s) given by any other person to Godrej Buildwell Private Limited, a subsidiary of the Company for an amount of ₹ 50 Crore, in addition to an amount of ₹ 200 Crore approved by members of the Company vide resolution dated 17.6.2013, with the cumulative approved amount not exceeding ₹ 250 Crore. | For | For |
| 11-Mar-2014 | Manappuram Finance Ltd. | EGM | Appointment of Mr. Sooraj Nandan as Senior Vice President effective 07.02.2014. | For | For |
| 11-Mar-2014 | Credit Analysis And Research Ltd. | EGM | To approve resolution for increasing the limit of investment by FII including their sub- accounts in the shares and convertible debentures of the Company by subscription or acquisition up to 74 % of the paid up equity share capital or paid up value of each series of convertible debentures of the Company | For | For |
| 18-Mar-2014 | Piramal Glass Ltd. | PB | Voluntary delisting of shares from BSE Ltd. and National Stock Exchange of India Ltd | For | For |
| 18-Mar-2014 | United Spirits Ltd. | EGM | Scheme of Amalgamation between Tern Distilleries Private Limited and the Company. | For | For |
| 18-Mar-2014 | Bharti Infratel Ltd. | PB | Appointment of Akhil Gupta as Executive Chairman of the company w.e.f. April 1, 2014 | For | For |
| 18-Mar-2014 | Bharti Infratel Ltd. | PB | Appointment of Devendra Singh Rawat as MD and CEO of the | For | For |
| 19-Mar-2014 | ITC Ltd. | PB | company for a period of 3 years w.e.f April 1, 2014 To approve scheme of Arrangement between Wimco Limited and | For | For |
| 20-Mar-2014 | Jubilant Life Sciences Ltd. | РВ | ITC Limited and their respective shareholders. To approve transfer and vesting of two business undertakings namely (i) Active Pharmaceuticals Ingredients (API) Business and (ii) Dosage Forms Business of the Company to Jubilant Generics Ltd, a wholly owned subsidiary of Jubilant Pharma Ltd, Singapore (which is wholly owned subsidiary of the Company) on a going concern basis, by way of a slump sale for a lump sum consideration of ₹ 929.30 crore | For | For |
| 20-Mar-2014 | Jubilant Life Sciences Ltd. | РВ | To approve transfer of 200 shares representing 18% share capital of Jubilant Pharma Holdings Inc, USA and 1,39,00,000 shares representing 77.65% share capital of Jubilant Pharma NV, Belgium held by the Company to Jubilant Generics Ltd, a wholly owned subsidiary of Jubilant Pharma Ltd, Singapore (which is wholly owned subsidiary of the Company) for a cash consideration (net of debtof ₹ 189.70 crores) of ₹ 215.80 crore | For | For |
| 20-Mar-2014 | Jubilant Life Sciences Ltd. | PB | Alteration of AOA | For | For |
| 20-Mar-2014 | Jubilant Life Sciences Ltd. | PB | To approve Contribution to charitable funds for an amount upto ₹ 10 crores | For | For |
| 20-Mar-2014 | GMR Infrastructure Ltd. | EGM | To approve Increase in Authorized Share Capital from ₹ 750 crore to ₹ 1,950 crore and consequential alteration of MOA | For | For |
| 20-Mar-2014 | GMR Infrastructure Ltd. | EGM | To create, offer, issue and allot (a) 56,83,351 Compulsory Convertible Preference Shares of ₹ 1,000 each carrying a coupon of 0.001% per annum and having a term of 17 months from the date of allotment (Series A CCPS) and (b) 56,83,353 Compulsory Convertible Preference Shares of ₹ 1,000 each carrying a coupon of 0.001% per annum and having a term of 18 months from the date of allotment (Series B CCPS) by way of Preferential allotment | For | For |
| 20-Mar-2014 | GMR Infrastructure Ltd. | EGM | To approve Issue of securities for an amount aggregating upto ₹ 2,500 crore | For | For |
| | Eicher Motors Ltd. | AGM | Adoption of Accounts | For | For |
| | Eicher Motors Ltd. Eicher Motors Ltd. | AGM AGM | Declaration of Dividend on equity shares Re-appointment of Mr. S. Sandilya as a Director | For For | For For |
| | Eicher Motors Ltd. | AGM | Re-appointment of M/s Deloitte Haskins & Sells, Chartered | | For |
| | Eicher Motors Ltd. | AGM | Accountants as Auditors Revise terms and conditions of appointment of Mr. Siddhartha Lal, M. with offset from 1.4.2014 as a Director. | For | For |
| | EID Parry India Ltd. | PB | MD with effect from 1.4.2014 as a Director. Appointment of Mr. V. Ramesh as MD for 3 years effective 30.01.2014 | | For |
| 22-Mar-2014 | EID Parry India Ltd. | PB | Appointment of Mr. V. Suri as the Manager for 2 years effective 19.10.2013 | For | For |



| Meeting Date | Company Name | Type of Meeting [AGM/EGM/ Court Convened (CRT)/Postal Ballot (PB)] | Resolution/Proposal | Management recommen- dation | Vote (For / Against / Abstain) |
|-----------------|----------------------------|--------------------------------------------------------------------------------|------------------------------------------------------------------------------------------------------------------------------------------------------------------------------------------------------------------------------------------------------------------------------------------------------------------------------------------------------------------------------------------------------------------------------------------------------------------------------------------------------------------------------------------------------------------------------------------------------------------------------------------------------------------------------------------------------------------------------|-----------------------------------|--------------------------------------|
| 22-Mar-2014 | EID Parry India Ltd. | PB | Remuneration to Mr. Ravindra S. Singhvi as MD for the period from 01.04.2013 to 10.04.2013 | For | For |
| 22-Mar-2014 | EID Parry India Ltd. | PB | Remuneration to Mr. P. Gopalakrishnan, Manager for the period from 11.04.2013 to 18.10.2013 | For | For |
| 24-Mar-2014 | Jaiprakash Associates Ltd. | РВ | To create security by way of Guarantee and extension of exclusive charge over Company's specific property mortgaged and extension of Non-Disposal Agreement over 12 crore equity shares of Jaypee Infratech Limited in favour of IndusInd Bank Limited, a lender of Jaypee Sports International Limited (JPSI), a subsidiary of the Company notwithstanding the fact that the aggregate of the investments so far made, securities so far provided, loans/guarantees so far given by the Company along with the proposed creation of security may exceed 60% of the Paid-up Capital and free reserves of the Company or 100% of its free reserves, whichever is more. | For | For |
| 24-Mar-2014 | Jaiprakash Associates Ltd. | PB | Raising of funds upto an aggregate of USD 250 million | For | For |
| 31-Mar-2014 | CRISIL Ltd. | РВ | To Create, issue, offer or allot, to present and future employees, as may be decided by the Board, who are in the permanent employment of the Company and the Whole-time Directors of the Company, at any time, equity shares of the Company (including the equity shares issued pursuant to the Resolution at item no 2 of the Notice), at such price, in such manner, during such period, in one or more tranches and on such terms and conditions, as Company equivalent to 5.09 percent of the issued and paid-up equity share capital of the Company as on the date of this notice. | For | For |
| 31-Mar-2014 | CRISIL Ltd. | РВ | To Create, issue, offer or allot, to present and future employees, as may be decided by the Board, who are in the permanent employment of the subsidiary companies in India and outside India (both present and future) and the Whole-time Directors of the subsidiary companies in India and outside India (both present and future), at any time, equity shares of the Company (including the equity shares issued pursuant to the Resolution at item no 1 of the Notice), at such price, in such manner, during such period, in one or more tranches and on such terms and shares of the Company equivalent to 5.09 per cent of the issued and paid-up equity share capital of the Company as on the date of this notice. | For | For |

| Shareholder I | Proposals | | | | |
|-----------------|--------------|--------------------------------------------------------------------------------|-----|---------------------------|--------------------------------------|
| Meeting Date | Company Name | Type of Meeting [AGM/EGM/ Court Convened (CRT)/Postal Ballot (PB)] | | Management recommendation | Vote (For / Against / Abstain) |
| | | | NIL | | |



INDEPENDENT AUDITOR'S REPORT

To the Trustees of DSP BlackRock Mutual Fund

Report on the Financial Statements

We have audited the accompanying financial statements of the Schemes of DSP BlackRock Mutual Fund mentioned below (collectively 'the Schemes'), which comprise the Balance Sheet as at maturity date, and the Revenue Account and Cash Flow Statement (where applicable) for the period 01 April 2013 or date of launch of the respective Schemes to maturity date ('the period'), and a summary of significant accounting policies and other explanatory information. Presentation of these separate Balance Sheets, Revenue Accounts and Cash Flow Statements in a columnar form is not intended to indicate that they bear any relation to each other, or are interdependent or comparable in any way:

- DSP BlackRock FTP Series 1- 24M
- DSP BlackRock FTP Series 2 24M
- DSP BlackRock FTP Series 3 24M
- DSP BlackRock FTP Series 5 18M
- DSP BlackRock FTP Series 6 24M
- DSP BlackRock FMP Series 37 13M
- DSP BlackRock FTP Series 7- 24M
- DSP BlackRock FMP Series 38 12.5M
- DSP BlackRock FMP Series 41 12.5M
- DSP BlackRock FMP Series 43 12M
- DSP BlackRock FMP Series 44 12M
- DSP BlackRock FMP Series 47 12M
- DSP BlackRock FMP Series 48 12M
- DSP BlackRock FMP Series 51 12M
- DSP BlackRock FMP Series 54 12M
- DSP BlackRock FMP Series 55 12M
- DSP BlackRock FMP Series 57 12M
- DSP BlackRock FMP Series 59 12M
- DSP BlackRock FMP Series 61 12M
- DSP BlackRock FMP Series 62 12M
- DSP BlackRock FMP Series 63 12M
- DSP BlackRock FMP Series 64 12M
- DSP BlackRock FMP Series 66 12M
- DSP BlackRock FMP Series 68 12M
- DSP BlackRock FMP Series 81 12M DSP BlackRock FMP - Series 82 - 12M
- DSP BlackRock FMP Series 84 12M
- DSP BlackRock FMP Series 85 3M
- DSP BlackRock FMP Series 86 12M
- DSP BlackRock FMP Series 87 12M
- DSP BlackRock FMP Series 90 12M DSP BlackRock FMP - Series 94 - 12M
- DSP BlackRock FMP Series 106 3M
- DSP BlackRock FMP Series 112 3M
- DSP BlackRock FMP Series 114 3M
- DSP BlackRock FMP Series 116 3M

Management's Responsibility for the Financial Statements

Management of DSP BlackRock Investment Managers Private Limited ('the Company'), the scheme's asset manager, is responsible for the preparation of these financial statements that give a true and fair view of the financial position, financial performance and cash flows of the Scheme in accordance with accounting principles generally accepted in India, including the accounting policies and standards specified in the Ninth Schedule to the Securities and Exchange Board of India (Mutual Funds) Regulations, 1996 ('the SEBI Regulations'). This responsibility includes the design, implementation and maintenance of internal control relevant to the preparation and presentation of the financial statements that give a true and fair view and are free from material misstatement, whether due to fraud or error.

Auditor's Responsibility

Our responsibility is to express an opinion on these financial statements based on our audit. We conducted our audit in accordance with the Standards on Auditing issued by the Institute of Chartered Accountants of India. Those Standards require that we comply with ethical requirements and plan and perform the audit to obtain reasonable assurance about whether the financial statements are free from material misstatement.

An audit involves performing procedures to obtain audit evidence about the amounts and disclosures in the financial statements. The procedures selected depend on the auditor's judgment, including the assessment of the risks of material misstatement of the financial statements, whether due to fraud or error. In making those risk assessments, the auditor considers internal control relevant to the Scheme's preparation and fair presentation of the financial statements in order to design audit procedures that are appropriate in the circumstances but not for the purpose of expressing an opinion on the effectiveness of the entity's internal control.. An audit also includes evaluating the appropriateness of accounting policies used and the reasonableness of the accounting estimates made by management, as well as evaluating the overall presentation of the financial statements. We believe that the audit evidence we have obtained is sufficient and appropriate to provide a basis for our audit opinion.

Opinion

In our opinion and to the best of our information and according to the explanations given to us, the financial statements give the information required by the SEBI Regulations in the manner so required and give a true and fair view in conformity with the accounting principles generally accepted in India:

- (a) in the case of the Balance Sheet, of the state of affairs of the Schemes as at the maturity date;
- in the case of the Revenue Account, of the surplus/deficit (as applicable) for the period 01 April 2013/date of launch till maturity date; and
- in the case of the Cash Flow Statement, of the cash flows (as applicable) for the period 01 April 2013/date of launch till maturity date.

Report on Other Legal and Regulatory Requirements

- 1. We have obtained all the information and explanations, which to the best of our knowledge and belief were necessary for the purposes of our audit.
- 2. The balance sheet, revenue account and cash flow statement dealt with by this report are in agreement with the books of account.
- 3. In our opinion, the balance sheet and revenue account dealt with by this report have been prepared in conformity with the accounting policies and standards specified in the Ninth Schedule to the SEBI Regulations.
- 4. In our opinion, and on the basis of information and explanations given to us, the methods used to value non traded securities as at maturity date of the respective schemes are in accordance with the SEBI Regulations and other guidelines issued by the Securities and Exchange Board of India, as applicable, and approved by the Board of Trustees, and are fair and reasonable.

For S.R. BATLIBOI & CO. LLP

Chartered Accountants

ICAI Firm Registration Number: 301003E

Sd/-

per Shrawan Jalan

Membership Number: 102102

Mumbai

Dated: 19 June 2014



DSP BLACKROCK MUTUAL FUND BALANCE SHEET AS AT DATE OF MATURITY OF THE SCHEMES

| | dule | 1- 2 | DSP BlackRock FTP - Series 1- 24M (DSPBRFTP - S1 - 24M) | | k FTP - Series 4M | DSP BlackRoc | 4M | DSP BlackRock FTP - Series 5 - 18M (DSPBRFTP - S5 - 18M) | | |
|----------------------------------|------|----------------|---------------------------------------------------------------|--------------------------------|----------------------|--------------------------------|-------------------|----------------------------------------------------------------|-------------------|--|
| | Sche | As at 25.11.13 | - S1 - 24M) As at 31.03.13 | (DSPBRFTP As at 04.12.13 | As at 31.03.13 | (DSPBRFTP As at 17.12.13 | As at 31.03.13 | As at 17.07.13 | As at 31.03.13 | |
| | | ₹ | ₹ | ₹ | ₹ | ₹ | ₹ | ₹ | ₹ | |
| LIABILITIES | | | | | | | | | | |
| Unit Capital | 1 | 1,748,263,285 | 1,748,263,285 | 826,540,296 | 826,540,296 | 486,330,971 | 486,330,971 | 302,377,945 | 302,377,945 | |
| Reserves & Surplus | 2 | 315,779,497 | 238,551,160 | 152,218,054 | 108,511,776 | 89,117,346 | 61,139,409 | 42,593,664 | 34,808,840 | |
| Current Liabilities & Provisions | 3 | 37,016,047 | 1,565,149 | 12,188,569 | 802,266 | 6,451,346 | 468,950 | 1,162,358 | 203,237 | |
| | | 2,101,058,829 | 1,988,379,594 | 990,946,919 | 935,854,338 | 581,899,663 | 547,939,330 | 346,133,967 | 337,390,022 | |
| ASSETS | | | | | | | | | | |
| Investments | 4 | - | 1,956,893,341 | - | 929,942,030 | - | 539,004,366 | - | 307,800,196 | |
| Other Current Assets | 5 | 2,101,058,829 | 31,486,253 | 990,946,919 | 5,912,308 | 581,899,663 | 8,934,964 | 346,133,967 | 29,589,826 | |
| | | 2,101,058,829 | 1,988,379,594 | 990,946,919 | 935,854,338 | 581,899,663 | 547,939,330 | 346,133,967 | 337,390,022 | |
| Notes to Accounts | 7 | | | | | | | | | |

| | Schedule | DSP BlackRock FTP - Series 6 - 24M (DSPBRFTP - S6 - 24M) | | | k FMP - Series 13M eries 37 - 13M) | DSP BlackRock 7- 2- (DSPBRFTP | 4M | DSP BlackRock FMP - Series 38 - 12.5M (DSPBRFMP - Series 38 - 12.5M) | | |
|----------------------------------|----------|----------------------------------------------------------|-------------------|----------------|------------------------------------------|-------------------------------------|-------------------|-------------------------------------------------------------------------------|-------------------|--|
| | S | As at 03.02.14 | As at 31.03.13 | As at 08.04.13 | As at 31.03.13 | As at 18.03.14 | As at 31.03.13 | As at 08.04.13 | As at 31.03.13 | |
| | | ₹ | ₹ | ₹ | ₹ | ₹ | ₹ | ₹ | ₹ | |
| LIABILITIES | | | | | | | | | | |
| Unit Capital | 1 | 740,290,647 | 740,290,647 | 7,380,883,348 | 7,380,883,348 | 267,462,645 | 267,462,645 | 7,396,216,439 | 7,396,216,439 | |
| Reserves & Surplus | 2 | 127,900,019 | 86,253,351 | 818,098,602 | 801,563,389 | 52,168,903 | 27,674,969 | 825,312,367 | 805,442,631 | |
| Current Liabilities & Provisions | 3 | 17,485,258 | 296,626 | 5,435,255 | 9,727,593 | 1,534,818 | 216,989 | 3,605,470 | 1,068,876 | |
| | 1 1 | 885,675,924 | 826,840,624 | 8,204,417,205 | 8,192,174,330 | 321,166,366 | 295,354,603 | 8,225,134,276 | 8,202,727,946 | |
| ASSETS | 1 1 | | | | | | | | | |
| Investments | 4 | - | 814,431,169 | - | 8,182,791,634 | - | 294,602,120 | - | 8,194,882,792 | |
| Other Current Assets | 5 | 885,675,924 | 12,409,455 | 8,204,417,205 | 9,382,696 | 321,166,366 | 752,483 | 8,225,134,276 | 7,845,154 | |
| | | 885,675,924 | 826,840,624 | 8,204,417,205 | 8,192,174,330 | 321,166,366 | 295,354,603 | 8,225,134,276 | 8,202,727,946 | |
| Notes to Accounts | 7 | | - | | | | | | | |

| | Schedule | DSP BlackRock 41 - 1 (DSPBRFMP 12.! | 2.5M - Series 41 - | DSP BlackRock FMP - Series L 43 - 12M (DSPBRFMP - Series 43 - 12M) (D | | | k FMP - Series 12M eries 44 - 12M) | DSP BlackRock FMP - Series 47 - 12M (DSPBRFMP - Series 47 - 12M) | | |
|----------------------------------|----------|----------------------------------------------|-----------------------|-----------------------------------------------------------------------------|-------------------|-------------------|------------------------------------------|------------------------------------------------------------------------|-------------------|--|
| | Š | As at 08.04.13 | | | As at 31.03.13 | As at 11.04.13 | As at 31.03.13 | As at 29.04.13 | As at 31.03.13 | |
| | | ₹ | ₹ | ₹ | ₹ | ₹ | ₹ | ₹ | ₹ | |
| LIABILITIES | | | | | | | | | | |
| Unit Capital | 1 | 2,220,916,895 | 2,220,916,895 | 4,183,615,785 | 4,183,615,785 | 1,640,637,903 | 1,640,637,903 | 1,273,464,616 | 1,273,464,616 | |
| Reserves & Surplus | 2 | 235,835,007 | 229,964,347 | 440,634,155 | 431,040,166 | 163,426,259 | 159,696,019 | 123,997,356 | 115,210,031 | |
| Current Liabilities & Provisions | 3 | 770,746 | 528,348 | 2,787,090 | 619,300 | 1,540,790 | 561,882 | 1,816,864 | 220,332 | |
| | | 2,457,522,648 | 2,451,409,590 | 4,627,037,030 | 4,615,275,251 | 1,805,604,952 | 1,800,895,804 | 1,399,278,836 | 1,388,894,979 | |
| ASSETS | | | | | | | | | | |
| Investments | 4 | - | 2,450,359,287 | - | 4,608,067,434 | - | 1,800,439,898 | - | 1,386,926,133 | |
| Other Current Assets | 5 | 2,457,522,648 | 1,050,303 | 4,627,037,030 | 7,207,817 | 1,805,604,952 | 455,906 | 1,399,278,836 | 1,968,846 | |
| | | 2,457,522,648 | 2,451,409,590 | 4,627,037,030 | 4,615,275,251 | 1,805,604,952 | 1,800,895,804 | 1,399,278,836 | 1,388,894,979 | |
| Notes to Accounts | 7 | | | | | | | | | |

The schedules referred to the above and the notes to accounts form an integral part of the accounts. As per our attached report of even date.

For S. R. BATLIBOI & CO. LLP

ICAI Firm Registration No: 301003E

For and on behalf of Board of **DSP BlackRock Trustee Company Private Limited**

Sd/-

For and on behalf of **Board of DSP BlackRock Investment Managers Private Limited**

Chartered Accountants

Sd/-

Sd/-

Sd/per Shrawan Jalan Partner

Shitin D. Desai Chairman

Hemendra Kothari Chairman

K.R.V. Subrahmanian

Membership No.: 102102

S. S. Thakur Director

Director

Naganath Sundaresan* President & Chief Investment Officer Dhawal Dalal** Fund Manager


Mumbai, 19 June 2014

Mumbai, 19 June 2014

Mumbai, 13 June 2014

* Signed on June 11, 2014

** Signed on June 05, 2014



DSP BLACKROCK MUTUAL FUND BALANCE SHEET AS AT DATE OF MATURITY OF THE SCHEMES

| | a | DSP BlackRoc | k FMP - Series | DSP BlackRock | k FMP - Series | DSP BlackRock | c FMP - Series | DSP BlackRock FMP - Series | | |
|----------------------------------|----------|---------------|-----------------|---------------------------------|----------------|----------------|-----------------|------------------------------|-------------|--|
| | 兽 | 48 - | 12M | 51 - | 51 - 12M | | 12M | 55 - 12M | | |
| | <u>P</u> | (DSPBRFMP - S | eries 48 - 12M) | (DSPBRFMP - Series 51 - 12M) (I | | (DSPBRFMP - Se | eries 54 - 12M) | (DSPBRFMP - Series 55 - 12M) | | |
| | Sched | As at | As at | As at | As at | As at | As at | As at | As at | |
| | 0, | 20.05.13 | 31.03.13 | 06.06.13 | 31.03.13 | 20.06.13 | 31.03.13 | 24.06.13 | 31.03.13 | |
| | | ₹ | ₹ | ₹ | ₹ | ₹ | ₹ | ₹ | ₹ | |
| LIABILITIES | | | | | | | | | | |
| Unit Capital | 1 | 1,284,695,477 | 1,284,695,477 | 643,651,240 | 643,651,240 | 323,127,462 | 323,127,462 | 342,099,535 | 342,099,535 | |
| Reserves & Surplus | 2 | 125,274,790 | 110,542,105 | 63,086,584 | 52,336,681 | 30,277,921 | 24,137,195 | 32,087,490 | 25,022,593 | |
| Current Liabilities & Provisions | 3 | 2,490,735 | 433,059 | 775,017 | 129,853 | 615,668 | 121,991 | 479,290 | 139,796 | |
| | | 1,412,461,002 | 1,395,670,641 | 707,512,841 | 696,117,774 | 354,021,051 | 347,386,648 | 374,666,315 | 367,261,924 | |
| ASSETS | | | | | | | | | | |
| Investments | 4 | - | 1,393,370,806 | - | 694,877,465 | - | 346,829,782 | - | 366,643,505 | |
| Other Current Assets | 5 | 1,412,461,002 | 2,299,835 | 707,512,841 | 1,240,309 | 354,021,051 | 556,866 | 374,666,315 | 618,419 | |
| | | 1,412,461,002 | 1,395,670,641 | 707,512,841 | 696,117,774 | 354,021,051 | 347,386,648 | 374,666,315 | 367,261,924 | |
| Notes to Accounts | 7 | | | | • | | | | | |

| | ale | DSP BlackRock | | DSP BlackRock | | DSP BlackRock | | DSP BlackRock | | |
|----------------------------------|------|-------------------|----------------|-------------------|-------------------|----------------|-------------------|------------------------------|-------------------|--|
| | 귤 | 57 - 1 | | | 59 - 12M | | I2M | 62 - 12M | | |
| | ĕ | (DSPBRFMP - Se | ries 57 - 12M) | (DSPBRFMP - Se | eries 59 - 12M) | (DSPBRFMP - Se | eries 61 - 12M) | (DSPBRFMP - Series 62 - 12M) | | |
| | Sche | As at 01.07.13 | As at 31.03.13 | As at 08.07.13 | As at 31.03.13 | As at 25.07.13 | As at 31.03.13 | As at 08.08.13 | As at 31.03.13 | |
| | | ₹ | ₹ | ₹ | ₹ | ₹ | ₹ | ₹ | ₹ | |
| LIABILITIES | | | | | | | | | | |
| Unit Capital | 1 | 486,165,996 | 486,165,996 | 494,743,892 | 494,743,892 | 694,054,246 | 694,054,246 | 336,083,641 | 336,083,641 | |
| Reserves & Surplus | 2 | 46,332,925 | 34,919,213 | 46,155,531 | 33,746,152 | 63,325,963 | 42,951,206 | 30,618,101 | 19,809,760 | |
| Current Liabilities & Provisions | 3 | 367,693 | 157,607 | 373,491 | 105,697 | 461,494 | 222,007 | 764,946 | 85,243 | |
| | | 532,866,614 | 521,242,816 | 541,272,914 | 528,595,741 | 757,841,703 | 737,227,459 | 367,466,688 | 355,978,644 | |
| ASSETS | | | | | | | | | | |
| Investments | 4 | - | 518,753,940 | - | 527,403,982 | - | 734,203,535 | - | 353,888,695 | |
| Other Current Assets | 5 | 532,866,614 | 2,488,876 | 541,272,914 | 1,191,759 | 757,841,703 | 3,023,924 | 367,466,688 | 2,089,949 | |
| | | 532,866,614 | 521,242,816 | 541,272,914 | 528,595,741 | 757,841,703 | 737,227,459 | 367,466,688 | 355,978,644 | |
| Notes to Accounts | 7 | | | | | | | | | |

| | edule | DSP BlackRock 63 - 1 (DSPBRFMP - Se | | | | DSP BlackRock 66 - 1 (DSPBRFMP - Se | 2M | DSP BlackRock FMP - Series 68 - 12M (DSPBRFMP - Series 68 - 12M) | | |
|----------------------------------|-------|-------------------------------------------|---------------|---------------|---------------|-------------------------------------------|---------------|------------------------------------------------------------------------|---------------|--|
| | Sched | As at | As at | As at | As at | As at | As at | As at | As at | |
| | | 19.08.13 | 31.03.13 ₹ | 27.08.13 ₹ | 31.03.13 ₹ | 10.09.13 ₹ | 31.03.13 ₹ | 03.10.13 ₹ | 31.03.13 ₹ | |
| LIABILITIES | | | | | | | | | | |
| Unit Capital | 1 | 378,080,618 | 378,080,618 | 297,727,312 | 297,727,312 | 900,607,119 | 900,607,119 | 453,025,527 | 453,025,527 | |
| Reserves & Surplus | 2 | 33,299,664 | 20,714,887 | 26,812,826 | 15,678,486 | 82,405,937 | 45,479,756 | 40,064,476 | 19,258,294 | |
| Current Liabilities & Provisions | 3 | 1,306,351 | 127,346 | 447,127 | 116,412 | 970,763 | 147,968 | 502,500 | 132,565 | |
| | | 412,686,633 | 398,922,851 | 324,987,265 | 313,522,210 | 983,983,819 | 946,234,843 | 493,592,503 | 472,416,386 | |
| ASSETS | | | | | | | | | | |
| Investments | 4 | - | 397,218,850 | - | 312,895,237 | - | 943,004,989 | - | 469,772,590 | |
| Other Current Assets | 5 | 412,686,633 | 1,704,001 | 324,987,265 | 626,973 | 983,983,819 | 3,229,854 | 493,592,503 | 2,643,796 | |
| | | 412,686,633 | 398,922,851 | 324,987,265 | 313,522,210 | 983,983,819 | 946,234,843 | 493,592,503 | 472,416,386 | |
| Notes to Accounts | 7 | | | | | | | | | |

The schedules referred to the above and the notes to accounts form an integral part of the accounts. As per our attached report of even date.

For S. R. BATLIBOI & CO. LLP

Chartered Accountants

ICAI Firm Registration No: 301003E

For and on behalf of Board of

DSP BlackRock Trustee Company Private Limited

Sd/-Shitin D. Desai S. S. Thakur Director Chairman

Sd/-

Sd/-

Hemendra Kothari

For and on behalf of

Chairman

K.R.V. Subrahmanian

Director

Board of DSP BlackRock Investment Managers Private Limited

Sd/-

Naganath Sundaresan* Dhawal Dalal** President & Chief Investment Officer Fund Manager

Mumbai, 13 June 2014 * Signed on June 11, 2014 ** Signed on June 05, 2014

Mumbai, 19 June 2014

Membership No.: 102102

per Shrawan Jalan

Mumbai, 19 June 2014

Sd/-

Partner



DSP BLACKROCK MUTUAL FUND BALANCE SHEET AS AT DATE OF MATURITY OF THE SCHEMES

| | dule | DSP BlackRock FMP (DSPBRFMP - Se | | DSP BlackRock FM (DSPBRFMP - S | | DSP BlackRock FMP - Series 84 - 12M (DSPBRFMP - Series 84 - 12M) | | |
|----------------------------------|------|-------------------------------------|----------------|-----------------------------------|-------------------|---------------------------------------------------------------------|-------------------|--|
| | Sche | As at 12.12.13 | As at 31.03.13 | As at 19.12.13 | As at 31.03.13 | As at 20.02.14 | As at 31.03.13 | |
| | | ₹ | ₹ | ₹ | ₹ | ₹ | ₹ | |
| LIABILITIES | | | | | | | | |
| Unit Capital | 1 | 1,644,670,330 | 1,644,670,330 | 1,715,314,208 | 1,715,314,208 | 6,103,838,095 | 6,103,838,095 | |
| Reserves & Surplus | 2 | 142,122,576 | 40,409,514 | 148,269,149 | 41,038,700 | 571,177,748 | 87,954,082 | |
| Current Liabilities & Provisions | 3 | 2,052,089 | 279,702 | 2,703,839 | 154,493 | 657,433 | 1,577,384 | |
| | | 1,788,844,995 | 1,685,359,546 | 1,866,287,196 | 1,756,507,401 | 6,675,673,276 | 6,193,369,561 | |
| ASSETS | | | | | | | | |
| Investments | 4 | - | 1,684,721,679 | - | 1,754,308,273 | - | 6,192,989,182 | |
| Other Current Assets | 5 | 1,788,844,995 | 637,867 | 1,866,287,196 | 2,199,128 | 6,675,673,276 | 380,379 | |
| | | 1,788,844,995 | 1,685,359,546 | 1,866,287,196 | 1,756,507,401 | 6,675,673,276 | 6,193,369,561 | |
| Notes to Accounts | 7 | | | | | | | |

| | 41 | DSP BlackRock | FMP - Series | DSP BlackRoc | k FMP - Series | DSP BlackRoc | k FMP - Series | DSP BlackRoc | k FMP - Series |
|----------------------------------|----------|---------------|----------------|-------------------|-----------------|---------------|-----------------|------------------------------|----------------|
| | a H | 85 - | 3M | 86 - | 86 - 12M | | 12M | 90 - 12M | |
| | <u>e</u> | (DSPBRFMP - S | eries 85 - 3M) | (DSPBRFMP - S | eries 86 - 12M) | (DSPBRFMP - S | eries 87 - 12M) | (DSPBRFMP - Series 90 - 12M) | |
| | Sche | As at | As at | As at As at | | As at As at | | As at | As at |
| | ۱ ۵, | 15.05.13 | 31.03.13 | 03.03.14 31.03.13 | | 10.03.14 | 31.03.13 | 24.03.14 | 31.03.13 |
| | | ₹ | ₹ ₹ | | ₹ | ₹ | ₹ | ₹ | ₹ |
| LIABILITIES | | | | | | | | | |
| Unit Capital | 1 | 228,458,771 | 228,458,771 | 4,622,369,985 | 4,622,369,985 | 5,490,915,686 | 5,490,915,686 | 3,117,497,154 | 3,117,497,154 |
| Reserves & Surplus | 2 | 280,246 | 2,643,815 | 436,167,903 | 52,607,734 | 516,248,393 | 53,268,310 | 256,738,242 | 7,877,632 |
| Current Liabilities & Provisions | 3 | 4,890,981 | 31,250 | 1,353,847 | 683,168 | 2,345,289 | 640,880 | 23,300,961 | 411,149 |
| | | 233,629,998 | 231,133,836 | 5,059,891,735 | 4,675,660,887 | 6,009,509,368 | 5,544,824,876 | 3,397,536,357 | 3,125,785,935 |
| ASSETS | | | | | | | | | |
| Investments | 4 | - | 230,544,352 | - | 4,673,256,940 | - | 5,541,944,743 | - | 3,125,108,991 |
| Other Current Assets | 5 | 233,629,998 | 589,484 | 5,059,891,735 | 2,403,947 | 6,009,509,368 | 2,880,133 | 3,397,536,357 | 676,944 |
| | | 233,629,998 | 231,133,836 | 5,059,891,735 | 4,675,660,887 | 6,009,509,368 | 5,544,824,876 | 3,397,536,357 | 3,125,785,935 |
| Notes to Accounts | 7 | | · | | | | | | |

| | Schedule | DSP BlackRock FMP - Series 94 - 12M (DSPBRFMP - Series 94 - 12M) | | DSP BlackRock FMP - Series 106 - 3M (DSPBRFMP - Series 106 - 3M) | DSP BlackRock FMP - Series 112 - 3M (DSPBRFMP - Series 112 - 3M) | DSP BlackRock FMP - Series 114 - 3M (DSPBRFMP - Series 114 - 3M) | DSP BlackRock FMP - Series 116 - 3M (DSPBRFMP - Series 116 - 3M) |
|----------------------------------|----------|---------------------------------------------------------------------|---------------|------------------------------------------------------------------------------|------------------------------------------------------------------------------|------------------------------------------------------------------------------|------------------------------------------------------------------------------|
| | " | As at | As at | As at | As at | As at | As at |
| | | 27.03.14 | 31.03.13 | 05.11.13 | 28.11.13 | 03.12.13 | 11.12.13 |
| | | ₹ | ₹ | ₹ | ₹ | ₹ | ₹ |
| LIABILITIES | | | | | | | |
| Unit Capital | 1 | 1,693,116,827 | 1,693,116,827 | 3,398,309,231 | 2,998,500,793 | 2,079,073,548 | 437,195,607 |
| Reserves & Surplus | 2 | 123,971,154 | 2,012,795 | 27,757,491 | 38,139,583 | 33,767,105 | 4,470,434 |
| Current Liabilities & Provisions | 3 | 25,166,362 | 13,905 | 60,842,603 | 48,683,925 | 23,455,882 | 6,847,694 |
| | | 1,842,254,343 | 1,695,143,527 | 3,486,909,325 | 3,085,324,301 | 2,136,296,535 | 448,513,735 |
| ASSETS | | | | | | | |
| Investments | 4 | - | 1,674,293,470 | - | - | - | - |
| Other Current Assets | 5 | 1,842,254,343 | 20,850,057 | 3,486,909,325 | 3,085,324,301 | 2,136,296,535 | 448,513,735 |
| | | 1,842,254,343 | 1,695,143,527 | 3,486,909,325 | 3,085,324,301 | 2,136,296,535 | 448,513,735 |
| Notes to Accounts | 7 | | | | | | |

The schedules referred to the above and the notes to accounts form an integral part of the accounts. As per our attached report of even date.

For S. R. BATLIBOI & CO. LLP **Chartered Accountants**

For and on behalf of Board of

DSP BlackRock Trustee Company Private Limited

For and on behalf of Board of DSP BlackRock Investment Managers Private Limited

ICAI Firm Registration No: 301003E

Sd/-Shitin D. Desai Sd/-S. S. Thakur Sd/-

Hemendra Kothari Chairman

Sd/-

K.R.V. Subrahmanian Director

Chairman Director

Naganath Sundaresan* President & Chief Investment Officer

Mumbai, 13 June 2014

Dhawal Dalal** Fund Manager

Mumbai, 19 June 2014

Membership No.: 102102

per Shrawan Jalan

Sd/-

Partner

Mumbai, 19 June 2014

* Signed on June 11, 2014 ** Signed on June 05, 2014

Sd/-



| | lule | Series | Rock FTP - 1- 24M - S1 - 24M) | Series 2 | Rock FTP - 2 - 24M - S2 - 24M) | | Rock FTP - 3 - 24M - S3 - 24M) | Series ! | Rock FTP - 5 - 18M - S5 - 18M) |
|----------------------------------------------------------------------------------------------------------------------------------------------------------------------------------------------------------------------------------------------------------------------------------|----------|-------------------------------------------------------|------------------------------------------------------|----------------------------------------------------|-----------------------------------------------------|---------------------------------------------------|----------------------------------------------------|--------------------------------------------------|--------------------------------------|
| | Schedule | Period ended 25.11.13 | Year ended 31.03.13 | Period ended 04.12.13 | Year ended 31.03.13 | Period ended 17.12.13 | Year ended 31.03.13 | Period ended 17.07.13 | Year ended 31.03.13 |
| | | ₹ | ₹ | ₹ | ₹ | ₹ | ₹ | ₹ | ₹ |
| INCOME & GAINS Interest Profit on sale/redemption of investments (net) Profit on inter-scheme sale of Investments (net) Miscellaneous Income | 6 | 122,957,366 206,599 - - | 187,537,444 - - - | 59,828,568 - - - | 88,793,893 - - - | 36,364,269 277,925 - - | 51,652,135 - - - | 8,970,712 - - - | 30,685,688 - - - |
| Write back of provision for unrealised loss in the value of investments Change in net unrealised gain in the value of | | 193,615 | - | 555,576 | - | 682,530 | 83,348 | 686,621 | 24,296 |
| investments | | - | (1,347,130) | - | - | - | - | - | - |
| | | 123,357,580 | 186,190,314 | 60,384,144 | 88,793,893 | 37,324,724 | 51,735,483 | 9,657,333 | 30,709,984 |
| EXPENSES & LOSSES Management fees Service tax on management fees Transfer agents fees and expenses Custodian fees and Transaction charges Trusteeship fees Marketing expenses | | 9,805,455 1,211,954 149,996 75,685 33,000 | 1,577,679 | 3,947,574 487,920 73,318 38,090 16,000 | 6,369,084 787,219 100,659 53,080 24,000 | 2,446,025 302,329 45,270 22,902 9,000 | 3,494,602 431,933 58,912 30,623 12,000 | 1,198,708 148,160 11,365 5,169 4,000 | 131,927 36,318 17,845 |
| Payment to Auditor's Audit fees (including Service Tax) Other operating expenses Investor Education and Awareness expenses Loss on sale/redemption of investments (net) Loss on inter-scheme sale of Investments (net) Change in net unrealised loss in the value of investments | | 40,450 8,211 266,992 - - - | 60,674 7,524 194,145 - 40,057 193,615 | 40,450 2,894 130,506 - - | 60,674 2,798 91,359 - 5,063 332,727 | 40,450 2,174 80,580 - - | 60,674 2,580 53,476 - - | 20,225 2,444 20,229 402,440 - | 1,614 |
| | | 11,591,743 | 15,212,420 | 4,736,752 | 7,826,663 | 2,948,730 | 4,144,800 | 1,812,740 | |
| Net income as per Revenue Account Retained surplus brought forward Transfer to unrealised appreciation reserve - Balance unrealised appreciation reserve, end of year/period - Balance unrealised appreciation reserve, | | 111,765,837 238,551,160 | 66,226,136 | | 80,967,230 27,544,546 | 34,375,994 61,139,409 | 47,590,683 13,548,726 | 7,844,593 34,808,840 | 29,345,515 5,463,325 |
| beginning of year/period | | - | 1,347,130 | - | - | - | - | - | - |
| Net change in unrealised appreciation in value of investments transferred (to)/from unrealised appreciation reserve | | - | 1,347,130 | - | - | - | - | - | - |
| Income available for appropriation | | 350,316,997 | 238,551,160 | 164,159,168 | 108,511,776 | 95,515,403 | 61,139,409 | 42,653,433 | 34,808,840 |
| Appropriation Income Distributed during the period (refer note 7 of schedule 7) | | 26,772,509 | - | 9,293,590 | - | 4,960,263 | - | 46,280 | - |
| Tax on income distributed during the period | | 7,764,991 | - | 2,647,524 | - | 1,437,794 | - | 13,489 | - |
| Retained Surplus / (Deficit) carried forward to Balance sheet | | 315,779,497 | 238,551,160 | 152,218,054 | 108,511,776 | 89,117,346 | 61,139,409 | 42,593,664 | 34,808,840 |
| Notes to Accounts | 7 | | | | | | | | |

The schedules referred to the above and the notes to accounts form an integral part of the accounts. As per our attached report of even date.

For S. R. BATLIBOI & CO. LLP Chartered Accountants

ICAI Firm Registration No: 301003E

For and on behalf of Board of DSP BlackRock Trustee Company Private Limited

For and on behalf of Board of DSP BlackRock Investment Managers Private Limited

Sd/-

per Shrawan Jalan

Partner

Membership No.: 102102

Sd/-

Shitin D. Desai Chairman Sd/-**S. S. T**

S. S. Thakur Director Sd/-

Hemendra Kothari Chairman **K.R.V. Subrahmanian** *Director*

. . .

Naganath Sundaresan*
President & Chief Investment Officer

Sd/-**Dhawal Dalal****Fund Manager

Mumbai, 13 June 2014

Mumbai, 19 June 2014 Mumbai, 19 June 2014

^{*} Signed on June 11, 2014

^{**} Signed on June 05, 2014



| | Schedule | Series ((DSPBRFTP | Rock FTP - 5 - 24M - S6 - 24M) | Series 3 (DSPBRFMF - 13 | Rock FMP - 37 - 13M P - Series 37 3M) | Series (DSPBRFTP | Rock FTP - 7- 24M - S7 - 24M) | DSP BlackRock FMP - Series 38 - 12.5M (DSPBRFMP - Series 38 - 12.5M) | |
|-------------------------------------------------------------------------------------------------------------------------------------------------------------------------------------------------------------------------------------------------------------------------------------|----------|-----------------------------|--------------------------------------|--------------------------------------------|------------------------------------------------|----------------------------------|-------------------------------------|-------------------------------------------------------------------------------|--------------------------|
| | Sche | Period ended 03.02.14 | Year ended 31.03.13 | Period ended 08.04.13 | Year ended 31.03.13 | Period ended 18.03.14 ₹ | Year ended 31.03.13 | Period ended 08.04.13 | Year ended 31.03.13 |
| INCOME & GAINS | | | | | | | | | |
| Interest | 6 | 64,149,526 | 75,669,035 | 6,591,593 | 764,559,791 | 26,453,412 | 27,822,811 | 8,330,940 | 783,973,887 |
| Profit on sale/redemption of investments (net) | | 336,547 | - | 15,481,731 | - | 361,579 | - | 12,731,442 | - |
| Profit on inter-scheme sale of Investments (net) | | - | 10,731 | - | 22,277,307 | - | - | - | 17,917,952 |
| Miscellaneous Income | | - | - | - | - | 10,959 | - | - | - |
| Write back of provision for unrealised loss in | | 842,327 | 1,932,227 | 179,456 | - | 240,635 | - | 2,361,855 | - |
| the value of investments Change in net unrealised gain in the value of | | | | | | | | | |
| investments | | - | - | (1,277,684) | (9,888,935) | - | - | (1,049,992) | (1,295,334) |
| livestillerits | | 65,328,400 | 77,611,993 | 20,975,096 | 776,948,163 | 27,066,585 | 27,822,811 | 22 374 245 | 800,596,505 |
| EXPENSES & LOSSES | | 03,320,400 | 77,011,555 | 20,373,030 | 770,540,105 | 27,000,505 | 27,022,011 | 22,374,243 | 000,550,505 |
| Management fees | | 8,637,072 | 1,402,691 | 1,835,974 | 23,589,067 | 845,643 | 1,252,254 | 2,058,059 | 23,783,931 |
| Service tax on management fees | | 1,067,542 | 173,373 | 226,926 | 2,915,609 | 104,522 | 154,779 | 254,376 | 2,939,694 |
| Transfer agents fees and expenses | | 81,340 | 88,674 | 20,182 | 882,477 | 33,247 | 31,648 | 20,232 | 883,005 |
| Custodian fees and Transaction charges | | 41,840 | 46,222 | 2,300 | 459,307 | 17,075 | 16,585 | 3,921 | 459,906 |
| Trusteeship fees | | 20,000 | 24,000 | - | 205,000 | 12,248 | 11,000 | - | 201,000 |
| Marketing expenses | | - | - | - | - | - | - | - | - |
| Payment to Auditor's | | | | | 50.574 | == 640 | 60.674 | | |
| Audit fees (including Service Tax) Other operating expenses | | 50,562 | 60,674 | - 24.005 | 60,674 | 55,618 | 60,674 840 | 26 521 | 60,674 |
| Investor Education and Awareness expenses | | 2,443 144,784 | 2,563 80,564 | 31,995 35,924 | 21,474 801,264 | 1,083 59,179 | 28,753 | 26,521 36,013 | 22,233 802,257 |
| Loss on sale/redemption of investments (net) | | 144,704 | 60,304 | 33,924 | 7,264,562 | 59,179 | 20,733 | 30,013 | 3,321,857 |
| Loss on inter-scheme sale of Investments (net) | | | | | 7,204,302 | 10,751 | 4,239 | | 3,321,037 |
| Change in net unrealised loss in the value of | | | | | | 10,751 | · | | |
| investments | | - | - | - | 179,456 | - | 30,583 | - | 2,361,855 |
| | | 10,045,583 | 1,878,761 | 2,153,301 | 36,378,890 | 1,139,366 | 1,591,355 | 2,399,122 | 34,836,412 |
| Net income as per Revenue Account | | 55,282,817 | 75,733,232 | 18,821,795 | 740,569,273 | 25,927,219 | 26,231,456 | 19,975,123 | 765,760,093 |
| Retained surplus brought forward | | 86,253,351 | 10,520,119 | 800,285,705 | 49,827,497 | 27,674,969 | 1,443,513 | 804,392,639 | 37,337,212 |
| Transfer to unrealised appreciation reserve | | | | | | | | | |
| - Balance unrealised appreciation reserve, end | | _ | _ | _ | 1,277,684 | _ | _ | _ | 1,049,992 |
| of year/period | | | | | .,, | | | | .,, |
| Balance unrealised appreciation reserve, beginning of year/period | | - | - | 1,277,684 | 11,166,619 | - | - | 1,049,992 | 2,345,326 |
| beginning or year/period | | | | · · | - | | | | - |
| | | | | | | | | | |
| Net change in unrealised appreciation in value of investments transferred (to)/from | | - | - | 1,277,684 | 9,888,935 | - | - | 1,049,992 | 1,295,334 |
| Net change in unrealised appreciation in | | 141,536,168 | 86,253,351 | 1,277,684 820,385,184 | 9,888,935 800,285,705 | 53,602,188 | 27,674,969 | 1,049,992 825,417,754 | 1,295,334 804,392,639 |
| Net change in unrealised appreciation in value of investments transferred (to)/from unrealised appreciation reserve | | 141,536,168 | 86,253,351 | | | 53,602,188 | 27,674,969 | | |
| Net change in unrealised appreciation in value of investments transferred (to)/from unrealised appreciation reserve Income available for appropriation | | | 86,253,351 | 820,385,184 | | | 27,674,969 | 825,417,754 | |
| Net change in unrealised appreciation in value of investments transferred (to)/from unrealised appreciation reserve Income available for appropriation Appropriation Income Distributed during the period (refer note 7 of schedule 7) | | 10,613,663 | 86,253,351 - | 820,385,184 1,730,059 | | 1,116,918 | 27,674,969 - | 825,417,754 92,313 | |
| Net change in unrealised appreciation in value of investments transferred (to)/from unrealised appreciation reserve Income available for appropriation Appropriation Income Distributed during the period (refer note 7 of schedule 7) Tax on income distributed during the period | | | - 86,253,351 - - | 820,385,184 | | | - 27,674,969 - - | 825,417,754 | |
| Net change in unrealised appreciation in value of investments transferred (to)/from unrealised appreciation reserve Income available for appropriation Appropriation Income Distributed during the period (refer note 7 of schedule 7) | | 10,613,663 | 86,253,351 - - 86,253,351 | 820,385,184 1,730,059 556,523 | 800,285,705 | 1,116,918 | 27,674,969 - - 27,674,969 | 92,313 13,074 | 804,392,639 |

The schedules referred to the above and the notes to accounts form an integral part of the accounts. As per our attached report of even date.

For S. R. BATLIBOI & CO. LLP

For and on behalf of Board of **DSP BlackRock Trustee Company Private Limited** For and on behalf of **Board of DSP BlackRock Investment Managers Private Limited**

Chartered Accountants ICAI Firm Registration No: 301003E

> Sd/-Shitin D. Desai

Chairman

Sd/-S. S. Thakur Director

Sd/-Hemendra Kothari

K.R.V. Subrahmanian Chairman Director

Sd/-

Mumbai, 13 June 2014

Naganath Sundaresan* President & Chief Investment Officer

Dhawal Dalal** Fund Manager

Sd/-

Mumbai, 19 June 2014

per Shrawan Jalan

Membership No.: 102102


Sd/-

Partner

Mumbai, 19 June 2014

^{*} Signed on June 11, 2014

^{**} Signed on June 05, 2014



| | Schedule | Series 41 (DSPBRFMP 12. | Rock FMP - I - 12.5M - Series 41 - 5M) | Series 4 (DSPBRFMF - 12 | Rock FMP - 13 - 12M P - Series 43 2M) | Series 4 (DSPBRFMF - 12 | | DSP BlackRock FMP - Series 47 - 12M (DSPBRFMP - Series 47 - 12M) | |
|------------------------------------------------------------------------------------------------------------------------------------------------------------------------------------------------------------------------|----------|-------------------------------|-------------------------------------------------|----------------------------------|------------------------------------------------|-------------------------------|---------------------------------|---------------------------------------------------------------------------|-------------------------------|
| | Sche | Period ended 08.04.13 | Year ended 31.03.13 | Period ended 08.04.13 | Year ended 31.03.13 | Period ended 11.04.13 | Period ended 31.03.13 | Period ended 29.04.13 | Period ended 31.03.13 |
| | | ₹ | ₹ | ₹ | ₹ | ₹ | ₹ | ₹ | ₹ |
| INCOME & GAINS Interest Profit on sale/redemption of investments (net) Profit on inter-scheme sale of Investments (net) Miscellaneous Income | 6 | 2,376,400 3,667,706 - | 231,587,734 - 2,321,989 | 5,244,331 5,247,309 - - | 425,654,478 633,907 4,190,726 | 4,552,998 597,493 - | 162,264,118 1,060,087 - | 7,762,672 2,357,275 - - | 115,825,192 1,010,783 - |
| Write back of provision for unrealised loss in the value of investments | | 443,139 | - | 1,000,208 | 1,160,563 | - | - | 347,928 | - |
| Change in net unrealised gain in the value of investments | | (177,662) | 177,662 | (304,809) | , | (83,402) | 83,402 | (23,183) | 23,183 |
| EVERNOES O LOSSES | | 6,309,583 | 234,087,385 | 11,187,039 | 431,944,483 | 5,067,089 | 163,407,607 | 10,444,692 | 116,859,158 |
| EXPENSES & LOSSES Management fees Service tax on management fees Transfer agents fees and expenses | | 286,589 35,422 6,045 | 5,860,219 724,323 263,754 | 1,279,181 158,107 11,380 | 1,502,814 185,748 493,180 | 1,082,954 133,853 6,105 | 2,795,900 345,573 188,537 | 919,953 113,706 12,447 | 773,367 95,588 137,923 |
| Custodian fees and Transaction charges Trusteeship fees Marketing expenses | | 1,304 - - | 137,184 56,000 - | 3,415 - - | 258,799 111,000 - | 2,183 - - | 98,415 43,000 - | 4,771 3,000 - | 72,299 30,000 - |
| Payment to Auditor's Audit fees (including Service Tax) Other operating expenses Investor Education and Awareness expenses Loss on sale/redemption of investments (net) Loss on inter-scheme sale of Investments (net) | | 5,808 10,760 - | 60,674 7,618 239,670 1,410,083 | - 10,941 20,257 - | 60,674 12,432 450,518 - | - 4,767 10,867 - | 60,674 3,582 175,907 - | 5,056 3,327 22,155 - | 55,618 819 135,585 - |
| Change in net unrealised loss in the value of investments | | - | 340,141 | - | - | - | - | - | 347,928 |
| litvestifierits | | 345,928 | 9,099,666 | 1,483,281 | 3,075,165 | 1,240,729 | 3,711,588 | 1,084,415 | 1,649,127 |
| Net income as per Revenue Account | | | 224,987,719 | | 428,869,318 | | 159,696,019 | | 115,210,031 |
| Retained surplus brought forward Transfer to unrealised appreciation reserve | | 229,786,685 | 4,976,628 | 430,735,357 | 2,170,848 | 159,612,617 | - | 115,186,848 | - |
| - Balance unrealised appreciation reserve, end of year/period | | - | 177,662 | - | 304,809 | - | 83,402 | - | 23,183 |
| - Balance unrealised appreciation reserve, beginning of year/period | | 177,662 | - | 304,809 | - | 83,402 | - | 23,183 | 1 |
| Net change in unrealised appreciation in value of investments transferred (to)/from unrealised appreciation reserve | | 177,662 | (177,662) | 304,809 | (304,809) | 83,402 | (83,402) | 23,183 | (23,183) |
| Income available for appropriation | | 235,928,002 | 229,786,685 | 440,743,924 | 430,735,357 | 163,522,379 | 159,612,617 | 124,570,308 | 115,186,848 |
| Appropriation Income Distributed during the period (refer note 7 of schedule 7) | | 81,458 | - | 96,151 | - | 82,899 | - | 500,705 | - |
| Tax on income distributed during the period | | 11,537 | - | 13,618 | - | 13,221 | - | 72,247 | - |
| Retained Surplus / (Deficit) carried forward to Balance sheet | | 235,835,007 | 229,786,685 | | 430,735,357 | | 159,612,617 | | 115,186,848 |
| Notes to Accounts | 7 | ļ | | | | | | | |

The schedules referred to the above and the notes to accounts form an integral part of the accounts. As per our attached report of even date.

For S. R. BATLIBOI & CO. LLP

Chartered Accountants ICAI Firm Registration No: 301003E For and on behalf of Board of

For and on behalf of **Board of DSP BlackRock Investment Managers Private Limited**

Sd/-

per Shrawan Jalan Partner

Membership No.: 102102

DSP BlackRock Trustee Company Private Limited

Shitin D. Desai S. S. Thakur Chairman Director

Hemendra Kothari

Chairman

Mumbai, 13 June 2014

K.R.V. Subrahmanian Director

Sd/-

Naganath Sundaresan* President & Chief Investment Officer Dhawal Dalal** Fund Manager

Mumbai, 19 June 2014 Mumbai, 19 June 2014

^{*} Signed on June 11, 2014 ** Signed on June 05, 2014



| | Schedule | Series 4 (DSPBRFMP - 12 | - Series 48 2M) | DSP BlackF Series 5 (DSPBRFMF - 12 | 1 - 12M ? - Series 51 !M) | DSP Black Series 5 (DSPBRFMF - 12 | 4 - 12M ? - Series 54 !M) | DSP BlackF Series 5 (DSPBRFMP - 12 | 5 - 12M - Series 55 M) |
|-------------------------------------------------------------------------------------------------------------------------------|----------|-------------------------------|-------------------------------|---------------------------------------------|---------------------------------|--------------------------------------------|---------------------------------|---------------------------------------------|------------------------------|
| | Sche | Period ended 20.05.13 | Period ended 31.03.13 | Period ended 06.06.13 | Period ended 31.03.13 | Period ended 20.06.13 | Period ended 31.03.13 | Period ended 24.06.13 | Period ended 31.03.13 |
| INCOME & GAINS | | ₹ | ₹ | ₹ | Χ | ₹ | ₹ | Υ | ₹ |
| Interest Profit on sale/redemption of investments (net) Profit on inter-scheme sale of Investments (net) Miscellaneous Income | 6 | 16,656,683 1,019,978 - | 111,344,908 1,431,609 - | 11,123,441 476,498 - | 51,963,758 691,657 - | 6,224,100 607,762 - | 24,335,996 254,104 - | 7,416,980 212,526 - | 25,212,348 419,381 - |
| Write back of provision for unrealised loss in the value of investments | | - | - | - 85,054 | - | - | - | 9,037 | - |
| Change in net unrealised gain in the value of investments | | (331,235) | 331,235 | (1,465) | 1,465 | (12,820) | 12,820 | (975) | 975 |
| | | 17,345,426 | 113,107,752 | 11,683,528 | 52,656,880 | 6,819,042 | 24,602,920 | 7,637,568 | 25,632,704 |
| EXPENSES & LOSSES | | | | | | | | | |
| Management fees | | 1,265,476 | 1,905,812 | 445,289 | 9,421 | 470,157 | 296,095 | 319,879 | 413,388 |
| Service tax on management fees | | 156,413 | 235,558 | 55,038 | 1,164 | 58,111 | 36,597 | 39,537 | 51,095 |
| Transfer agents fees and expenses Custodian fees and Transaction charges | | 21,613 | 131,986 | 14,479 | 61,800 | 8,747 | 29,487 | 9,708 | 30,646 |
| Trusteeship fees | | 10,603 6,000 | 68,146 29,000 | 7,056 3,000 | 32,136 11,000 | 4,103 3,000 | 15,387 8,000 | 4,807 3,000 | 15,920 8,000 |
| Marketing expenses | | 6,000 | 29,000 | 3,000 | 11,000 | 3,000 | 8,000 | 3,000 | 8,000 |
| Payment to Auditor's | | _ | _ | - | _ | - | _ | _ | - |
| Audit fees (including Service Tax) | | 10.112 | 50,562 | 10.112 | 50,562 | 15.169 | 45,506 | 15,169 | 45,506 |
| Other operating expenses | | 3,349 | 8,227 | 1,886 | 1,122 | 937 | 711 | 1,057 | 642 |
| Investor Education and Awareness expenses | | 38,471 | 136,356 | 25,772 | 67,940 | 15,569 | 33,942 | 17,280 | 35,877 |
| Loss on sale/redemption of investments (net) | | - | - | - | | - | - | , | - |
| Loss on inter-scheme sale of Investments (net) | | - | - | - | - | - | - | - | - |
| Change in net unrealised loss in the value of | | | | | 85,054 | | | | 9,037 |
| investments | | - | _ | - | , i | - | - | _ | <u> </u> |
| | | 1,512,037 | 2,565,647 | 562,632 | 320,199 | 575,793 | 465,725 | 410,437 | 610,111 |
| Net income as per Revenue Account | | | 110,542,105 | 11,120,896 | 52,336,681 | 6,243,249 | 24,137,195 | 7,227,131 | 25,022,593 |
| Retained surplus brought forward | | 110,210,870 | - | 52,335,216 | - | 24,124,375 | - | 25,021,618 | - |
| Transfer to unrealised appreciation reserve - Balance unrealised appreciation reserve, end | | | | | | | | | |
| of year/period | | - | 331,235 | - | 1,465 | - | 12,820 | - | 975 |
| - Balance unrealised appreciation reserve, beginning of year/period | | 331,235 | - | 1,465 | - | 12,820 | - | 975 | - |
| Net change in unrealised appreciation in value of investments transferred (to)/from unrealised appreciation reserve | | 331,235 | (331,235) | 1,465 | (1,465) | 12,820 | (12,820) | 975 | (975) |
| Income available for appropriation | | 126,375,494 | 110,210,870 | 63,457,577 | 52,335,216 | 30,380,444 | 24,124,375 | 32,249,724 | 25,021,618 |
| Appropriation | | | | | | | | | |
| Income Distributed during the period (refer note 7 of schedule 7) | | 962,854 | - | 289,104 | - | 79,893 | - | 126,424 | - |
| Tax on income distributed during the period | | 137,850 | _ | 81,889 | _ | 22,630 | _ | 35,810 | - |
| Retained Surplus / (Deficit) carried forward | | | 110,210,870 | | E2 22E 246 | 30,277,921 | 24 124 275 | · · | 2E 024 640 |
| to Balance sheet | | 125,274,790 | 110,210,870 | 63,086,584 | 52,335,216 | 30,277,921 | 24,124,375 | 32,087,490 | 25,021,618 |
| Notes to Accounts | 7 | | | | | | | | |

The schedules referred to the above and the notes to accounts form an integral part of the accounts. As per our attached report of even date.

For S. R. BATLIBOI & CO. LLP Chartered Accountants

ICAI Firm Registration No: 301003E

Sd/-S. S. Thakur

DSP BlackRock Trustee Company Private Limited

For and on behalf of

Board of DSP BlackRock Investment Managers Private Limited

Sd/per Shrawan Jalan

Partner

Membership No.: 102102

Sd/-Shitin D. Desai Chairman

For and on behalf of Board of

Director

Hemendra Kothari

Chairman

Sd/-

K.R.V. Subrahmanian Director

Mumbai, 13 June 2014

Sd/-

Sd/-

Naganath Sundaresan* President & Chief Investment Officer

* Signed on June 11, 2014

Dhawal Dalal**

Fund Manager

^{**} Signed on June 05, 2014

Mumbai, 19 June 2014 Mumbai, 19 June 2014



| | Schedule | DSP BlackF Series 5 (DSPBRFMP - 12 | 7 - 12M - Series 57 | DSP BlackF Series 5 (DSPBRFMF - 12 | - Series 59 | DSP Black Series 6 (DSPBRFMF - 12 | 1 - 12M - Series 61 | DSP BlackF Series 6 (DSPBRFMP - 12 | 2 - 12M - Series 62 |
|---------------------------------------------------------------------------------------------------------------------------------------|----------|---------------------------------------------|---------------------------------|---------------------------------------------|---------------------------------|--------------------------------------------|---------------------------------|---------------------------------------------|---------------------------------|
| | Sche | Period ended 01.07.13 | Period ended 31.03.13 | Period ended 08.07.13 | Period ended 31.03.13 | Period ended 25.07.13 | Period ended 31.03.13 | Period ended 08.08.13 | Period ended 31.03.13 |
| INCOME & GAINS | | ₹ | ₹ | ₹ | ₹ | ₹ | ₹ | ₹ | ₹ |
| Interest Profit on sale/redemption of investments (net) Profit on inter-scheme sale of Investments (net) Miscellaneous Income | 6 | 11,139,862 585,036 - - | 35,405,244 281,988 - - | 10,854,059 2,066,837 - - | 32,959,623 976,890 - - | 20,332,372 - - - | 43,858,160 810,630 - - | 11,116,655 163,198 - - | 20,059,836 327,801 - - |
| Write back of provision for unrealised loss in the value of investments Change in net unrealised gain in the value of | | 143,113 | - | 379,598 (363,664) | - 363,664 | 770,174 | - | 452,469 | - |
| investments | | | | . , , | , | | | | |
| EXPENSES & LOSSES | | 11,868,011 | 35,687,232 | 12,936,830 | 34,300,177 | 21,102,546 | 44,668,790 | 11,732,322 | 20,387,637 |
| EXPENSES & LOSSES Management fees Service tax on management fees | | 236,501 29,231 | 404,413 49,985 | 194,683 24,063 | 5,073 627 | 394,413 48,749 | 655,312 80,997 | 321,113 39,690 | 3,793 469 |
| Transfer agents fees and expenses Custodian fees and Transaction charges Trusteeship fees Marketing expenses | | 14,928 7,326 3,000 | 42,905 22,500 8,000 | 16,309 7,301 3,000 | 41,960 21,421 8,000 | 26,699 13,739 8,000 | 55,154 28,879 14,000 - | 14,473 7,338 4,000 | 25,272 13,184 7,000 |
| Payment to Auditor's Audit fees (including Service Tax) Other operating expenses | | 15,169 1,337 | 45,506 654 | 15,169 1,292 | 45,506 216 | 20,225 2,322 | 40,450 565 | 20,225 1,579 | 40,450 468 |
| Investor Education and Awareness expenses Loss on sale/redemption of investments (net) Loss on inter-scheme sale of Investments (net) | | 26,572 - - | 50,943 - - | 29,030 - - | 51,624 - - | 47,524 - | 72,053 - - | 25,761 - - | 34,772 - - |
| Change in net unrealised loss in the value of investments | | - | 143,113 | - | 379,598 | - | 770,174 | - | 452,469 |
| | | 334,064 | 768,019 | 290,847 | 554,025 | 561,671 | 1,717,584 | 434,179 | 577,877 |
| Net income as per Revenue Account | | 11,533,947 | 34,919,213 | 12,645,983 | 33,746,152 | 20,540,875 | 42,951,206 | 11,298,143 | 19,809,760 |
| Retained surplus brought forward Transfer to unrealised appreciation reserve - Balance unrealised appreciation reserve, end | | 34,919,213 | - | 33,382,488 | | 42,951,206 | - | 19,809,760 | |
| of year/period - Balance unrealised appreciation reserve, | | - | - | - | 363,664 | - | - | - | - |
| beginning of year/period Net change in unrealised appreciation in | | - | - | 363,664 | - | - | - | - | - |
| value of investments transferred (to)/from unrealised appreciation reserve | | - | - | 363,664 | (363,664) | - | - | - | - |
| Income available for appropriation | | 46,453,160 | 34,919,213 | 46,392,135 | 33,382,488 | 63,492,081 | 42,951,206 | 31,107,903 | 19,809,760 |
| Appropriation | | | | | | | | | |
| Income Distributed during the period (refer note 7 of schedule 7) | | 93,597 | - | 184,214 | - | 129,451 | - | 381,688 | - |
| Tax on income distributed during the period | | 26,638 | - | 52,390 | - | 36,667 | - | 108,114 | - |
| Retained Surplus / (Deficit) carried forward to Balance sheet | | 46,332,925 | 34,919,213 | 46,155,531 | 33,382,488 | 63,325,963 | 42,951,206 | 30,618,101 | 19,809,760 |
| Notes to Accounts | 7 | | | | | | | | |

The schedules referred to the above and the notes to accounts form an integral part of the accounts. As per our attached report of even date.

For S. R. BATLIBOI & CO. LLP

Sd/-

Partner

Chartered Accountants

ICAI Firm Registration No: 301003E

For and on behalf of Board of

Shitin D. Desai Chairman

S. S. Thakur Director

For and on behalf of

Board of DSP BlackRock Investment Managers Private Limited

per Shrawan Jalan

DSP BlackRock Trustee Company Private Limited

Hemendra Kothari

Chairman

K.R.V. Subrahmanian Director

Sd/-

Naganath Sundaresan*

President & Chief Investment Officer

Dhawal Dalal** Fund Manager

Mumbai, 19 June 2014

Membership No.: 102102

Mumbai, 19 June 2014

^{*} Signed on June 11, 2014 Mumbai, 13 June 2014

^{**} Signed on June 05, 2014



| | Schedule | DSP BlackF Series 6 (DSPBRFMP - 12 | 3 - 12M - Series 63 | DSP Black Series 6 (DSPBRFMP - 12 | 4 - 12M 9 - Series 64 | DSP Black Series 6 (DSPBRFMF - 12 | 6 - 12M - Series 66 | DSP BlackRock FMP - Series 68 - 12M (DSPBRFMP - Series 68 - 12M) | |
|-------------------------------------------------------------------------------------------------------------------------------------------------|----------|---------------------------------------------|-----------------------------|--------------------------------------------|-----------------------------|--------------------------------------------|-----------------------------|---------------------------------------------------------------------------|----------------------------------|
| | Sche | Period ended 19.08.13 | Period ended 31.03.13 | Period ended 27.08.13 | Period ended 31.03.13 | Period ended 10.09.13 | Period ended 31.03.13 | Period ended 03.10.13 ₹ | Period ended 31.03.13 ₹ |
| INCOME & GAINS Interest Profit on sale/redemption of investments (net) Profit on inter-scheme sale of Investments (net) Miscellaneous Income | 6 | 12,878,668 671,319 - | 20,884,515 776,451 - | 10,888,128 440,187 - | 16,290,878 174,435 - | 36,562,652 402,256 - - | 46,182,271 856,907 - | 20,653,569 | 20,532,885 130,525 9,910 |
| Write back of provision for unrealised loss in the value of investments Change in net unrealised gain in the value of | | 515,773 | - | 411,371 | - | 1,477,048 | - | 1,018,955 | - |
| investments | | - | - | (732) | 732 | (154,720) | 154,720 | - | - |
| EVERNESS & LOSSES | | 14,065,760 | 21,660,966 | 11,738,954 | 16,466,045 | 38,287,236 | 47,193,898 | 21,672,524 | 20,673,320 |
| EXPENSES & LOSSES Management fees Service tax on management fees Transfer agents fees and expenses | | 436,157 53,909 17,612 | 275,458 34,047 26,715 | 360,856 44,602 14,639 | 242,756 30,005 20,447 | 834,998 103,206 48,417 | 6,692 827 59,194 | 368,778 45,581 27,641 | 243,750 30,127 26,369 |
| Custodian fees and Transaction charges Trusteeship fees Marketing expenses Payment to Auditor's | | 8,416 5,000 - | 13,411 6,000 - | 6,659 5,000 - | 10,420 6,000 - | 23,273 10,000 - | 30,040 12,000 - | 13,567 6,000 - | 13,896 5,000 - |
| Audit fees (including Service Tax) Other operating expenses Investor Education and Awareness expenses | | 25,281 1,751 31,349 | 35,393 286 38,996 | 25,281 1,932 26,058 | 35,393 518 30,649 | 25,281 4,931 86,181 | 35,393 480 92,468 | 30,337 2,488 49,201 | 30,337 403 46,189 |
| Loss on sale/redemption of investments (net) Loss on inter-scheme sale of Investments (net) Change in net unrealised loss in the value of | | - | - - 515,773 | - | - - 411,371 | - | - - 1,477,048 | - - - | - - 1,018,955 |
| investments | | 579,475 | 946,079 | 485,027 | 787,559 | 1,136,287 | 1,714,142 | 543,593 | 1,415,026 |
| Net income as per Revenue Account | | 13,486,285 | 20,714,887 | 11,253,927 | 15,678,486 | 37,150,949 | 45,479,756 | 21,128,931 | 19,258,294 |
| Retained surplus brought forward | | 20,714,887 | - | 15,677,754 | - | 45,325,036 | - | 19,258,294 | - |
| Transfer to unrealised appreciation reserve - Balance unrealised appreciation reserve, end of year/period | | - | - | - | 732 | - | 154,720 | - | - |
| - Balance unrealised appreciation reserve, beginning of year/period | | - | - | 732 | - | 154,720 | - | - | - |
| Net change in unrealised appreciation in value of investments transferred (to)/from unrealised appreciation reserve | | - | - | 732 | (732) | 154,720 | (154,720) | - | - |
| Income available for appropriation | | 34,201,172 | 20,714,887 | 26,932,413 | 15,677,754 | 82,630,705 | 45,325,036 | 40,387,225 | 19,258,294 |
| Appropriation Income Distributed during the period (refer note 7 of schedule 7) | | 679,453 | - | 93,092 | - | 173,705 | - | 251,151 | - |
| Tax on income distributed during the period | | 222,055 | _ | 26,495 | _ | 51,063 | _ | 71,598 | - |
| Retained Surplus / (Deficit) carried forward to Balance sheet | | 33,299,664 | 20,714,887 | 26,812,826 | 15,677,754 | 82,405,937 | 45,325,036 | 40,064,476 | 19,258,294 |
| Notes to Accounts | 7 | | | | | | | | |

The schedules referred to the above and the notes to accounts form an integral part of the accounts. As per our attached report of even date.

For S. R. BATLIBOI & CO. LLP Chartered Accountants

ICAI Firm Registration No: 301003E

Sd/per Shrawan Jalan

Membership No.: 102102

For and on behalf of Board of

DSP BlackRock Trustee Company Private Limited

Sd/-

Shitin D. Desai S. S. Thakur

Partner Chairman Director

Sd/-

For and on behalf of

Board of DSP BlackRock Investment Managers Private Limited

Sd/-

Hemendra Kothari K.R.V. Subrahmanian Chairman

Director

Sd/-Naganath Sundaresan*

Dhawal Dalal** President & Chief Investment Officer Fund Manager

Mumbai, 13 June 2014

* Signed on June 11, 2014

Sd/-

Mumbai, 19 June 2014 Mumbai, 19 June 2014



| | Schedule | DSP BlackF Series 8 (DSPBRFMP - 12 | 1 - 12M - Series 81 M) | DSP BlackF Series 8 (DSPBRFMP - 12 | 2 - 12M P - Series 82 2M) | (DSPBRFMF - 12 | 4 - 12M P - Series 84 2M) | DSP BlackRock FMP - Series 85 - 3M (DSPBRFMP - Series 85 - 3M) | |
|----------------------------------------------------------------------------------------------------------------------------------------------------------------------------------------------------------------------------------------------------------------------|----------|---------------------------------------------------|---------------------------------------------------|-----------------------------------------------------|--------------------------------------------------|----------------------------------------------|--------------------------------------------------------------|-------------------------------------------------------------------------|-----------------------------------------------|
| | Sche | Period ended 12.12.13 ₹ | Period ended 31.03.13 ₹ | Period ended 19.12.13 | Period ended 31.03.13 | Period ended 20.02.14 | Period ended 31.03.13 | Period ended 15.05.13 ₹ | Period ended 31.03.13 ₹ |
| INCOME & GAINS Interest Profit on sale/redemption of investments (net) Profit on inter-scheme sale of Investments (net) Miscellaneous Income | 6 | 100,030,208 1,120,117 | 44,423,422 486,905 - | 108,060,048 837,752 - | 42,650,144 1,489,186 4,160 | | 62,379,197 6,753,986 - | 2,592,228 61,015 - | 2,316,892 270,030 - |
| Write back of provision for unrealised loss in the value of investments Change in net unrealised gain in the value of | | 3,848,108 | _ | 2,976,124 | - | - | - | - | _ |
| investments | | (854) 104,997,579 | 854 | (100,023) 111,773,901 | | (20,749,035) 497,326,742 | 20,749,035 89,882,218 | (96,311) 2,556,932 | 96,311 2,683,233 |
| EXPENSES & LOSSES Management fees Service tax on management fees Transfer agents fees and expenses Custodian fees and Transaction charges Trusteeship fees Marketing expenses | | 989,865 122,347 136,623 70,802 34,000 | 391,342 48,370 56,360 29,783 9,000 | 1,275,513 157,653 146,313 76,226 36,000 | 17,855 2,207 55,023 28,586 10,000 | 8,422,372 1,041,005 643,840 335,867 | 1,225,486 151,470 77,641 38,989 4,000 285,529 | 104,838 12,958 3,219 1,648 1,000 1,670 | 2,689 332 2,761 1,461 - 17,620 |
| Payment to Auditor's Audit fees (including Service Tax) Other operating expenses Investor Education and Awareness expenses Loss on sale/redemption of investments (net) Loss on inter-scheme sale of Investments (net) Change in net unrealised loss in the value of | | 45,506 4,129 243,188 - - | 15,169 3,215 100,320 - - 3,848,108 | 45,506 4,527 260,437 - | 15,169 1,909 97,940 - - 2,976,124 | 55,618 19,730 1,146,030 - 50,252 | 5,056 1,765 138,200 - - | 19,101 740 5,731 - | 9,551 90 4,914 - - |
| investments | | 1,646,460 | 4,501,667 | 2,002,175 | 3,204,813 | 14,031,700 | 1,928,136 | 150,905 | 39,418 |
| Net income as per Revenue Account | | 103,351,119 | 40,409,514 | 109,771,726 | | 483,295,042 | 87,954,082 | 2,406,027 | 2,643,815 |
| Retained surplus brought forward Transfer to unrealised appreciation reserve - Balance unrealised appreciation reserve, end of year/period | | 40,408,660 | 854 | 40,938,677 | 100,023 | 67,205,047 | 20,749,035 | 2,547,504 | 96,311 |
| - Balance unrealised appreciation reserve, beginning of year/period | | 854 | - | 100,023 | - | 20,749,035 | - | 96,311 | 1 |
| Net change in unrealised appreciation in value of investments transferred (to)/from unrealised appreciation reserve | | 854 | (854) | 100,023 | (100,023) | 20,749,035 | (20,749,035) | 96,311 | (96,311) |
| Income available for appropriation Appropriation Income Distributed during the period (refer | | 143,760,633 | 40,408,660 | | 40,938,677 | | 67,205,047 | 5,049,842 | 2,547,504 |
| note 7 of schedule 7) Tax on income distributed during the period | | 1,227,064 410,993 | - | 1,897,966 643,311 | - | 55,456 15,920 | - | 3,842,323 927,273 | - |
| Retained Surplus / (Deficit) carried forward to Balance sheet | | 142,122,576 | 40,408,660 | , | 40,938,677 | 571,177,748 | 67,205,047 | 280,246 | 2,547,504 |
| Notes to Accounts | 7 | | | | | | | | |

The schedules referred to the above and the notes to accounts form an integral part of the accounts. As per our attached report of even date.

Mumbai, 19 June 2014

For S. R. BATLIBOI & CO. LLP

Chartered Accountants ICAI Firm Registration No: 301003E For and on behalf of Board of

For and on behalf of **Board of DSP BlackRock Investment Managers Private Limited**

Sd/-

per Shrawan Jalan Partner

Membership No.: 102102

Mumbai, 19 June 2014

DSP BlackRock Trustee Company Private Limited

Shitin D. Desai S. S. Thakur Chairman Director

Hemendra Kothari

Chairman

Naganath Sundaresan* President & Chief Investment Officer K.R.V. Subrahmanian Director

Sd/-Dhawal Dalal**

Fund Manager

^{*} Signed on June 11, 2014 ** Signed on June 05, 2014

Mumbai, 13 June 2014

| | a | DSP BlackRock F | | DSP BlackRock F | | DSP BlackRock F 12 | |
|-------------------------------------------------------------------------------------------|----------|--------------------------|--------------------------|--------------------------|--------------------------|--------------------------|--------------------------|
| | 풀 | (DSPBRFMP - Se | | (DSPBRFMP - Se | | (DSPBRFMP - Se | |
| | Schedule | Period ended 03.03.14 | Period ended 31.03.13 | Period ended 10.03.14 | Period ended 31.03.13 | Period ended 24.03.14 | Period ended 31.03.13 |
| | | ₹ | ₹ | ₹ | ₹ | ₹ | ₹ |
| INCOME & GAINS | 6 | 404 276 707 | 25 572 567 | 402 225 424 | 20.067.004 | 260 474 647 | 7 766 006 |
| Interest | 6 | 401,276,787 | 35,572,567 | 482,325,134 | 30,867,881 | 269,471,617 | 7,766,086 |
| Profit on sale/redemption of investments (net) | | 407,287 | 4,133,587 | 2,993,007 | 6,048,712 | 3,202,376 | 929,919 |
| Profit on inter-scheme sale of Investments (net) | | - | - | - | - | - | - |
| Miscellaneous Income | | - | - | - | - | - | - |
| Write back of provision for unrealised loss in | | - | - | - | - | 741,637 | - |
| the value of investments | | | | | | , | |
| Change in net unrealised gain in the value of investments | | (13,618,794) | 13,618,794 | (16,785,796) | 16,785,796 | (1,221) | 1,221 |
| lilvestillerits | | 388,065,280 | 53,324,948 | 468,532,345 | 53,702,389 | 273,414,409 | 8,697,226 |
| EXPENSES & LOSSES | | 500,005,200 | 33,324,340 | 400,332,343 | 33,702,303 | 273,414,403 | 0,037,220 |
| Management fees | | 1,735,173 | 344,060 | 808,157 | 153,577 | 288,256 | 33,469 |
| Service tax on management fees | | 214,467 | 42,526 | 99,888 | 18,982 | 35,628 | 4,137 |
| Transfer agents fees and expenses | | 503.484 | 44.414 | 609.841 | 40,826 | 358.375 | 8.654 |
| Custodian fees and Transaction charges | | 261,968 | 22,502 | 316,594 | 20,047 | 186,001 | 5,125 |
| , | | | 22,502 | ' ' | 20,047 | | 5,125 |
| Trusteeship fees | | 113,112 | | 129,360 | - | 77,607 | - |
| Marketing expenses | | 647,697 | 62,515 | 1,698,926 | 122,711 | 402,890 | 10,617 |
| Payment to Auditor's | | | | | | | |
| Audit fees (including Service Tax) | | 55,618 | 5,056 | 55,618 | 5,056 | 60,674 | - |
| Other operating expenses | | 16,559 | 1,022 | 13,457 | 211 | 8,076 | 551 |
| Investor Education and Awareness expenses | | 896,198 | 79,056 | 1,085,513 | 72,669 | 637,905 | 15,404 |
| Loss on sale/redemption of investments (net) | | - | - | - | - | - | - |
| Loss on inter-scheme sale of Investments (net) | | 21,778 | 116,063 | 7,048 | - | - | - |
| Change in net unrealised loss in the value of investments | | - | - | - | - | - | 741,637 |
| | | 4,466,054 | 717,214 | 4,824,402 | 434,079 | 2,055,412 | 819,594 |
| Net income as per Revenue Account | | 383,599,226 | 52,607,734 | 463,707,943 | 53,268,310 | 271,358,997 | 7,877,632 |
| Retained surplus brought forward | | 38,988,940 | - | 36,482,514 | - | 7,876,411 | - |
| Transfer to unrealised appreciation reserve | | | | | | | |
| - Balance unrealised appreciation reserve, end of year/period | | - | 13,618,794 | - | 16,785,796 | - | 1,221 |
| Balance unrealised appreciation reserve, beginning of year/period | | 13,618,794 | - | 16,785,796 | - | 1,221 | - |
| Net change in unrealised appreciation in | | | | | | | |
| value of investments transferred (to)/from | | 13,618,794 | (13,618,794) | 16,785,796 | (16,785,796) | 1,221 | (1,221) |
| unrealised appreciation reserve | | | | | | | |
| Income available for appropriation | | 436,206,960 | 38,988,940 | 516,976,253 | 36,482,514 | 279,236,629 | 7,876,411 |
| Appropriation | | | | | | | |
| Income Distributed during the period (refer note 7 of schedule 7) | | 30,271 | - | 544,101 | - | 16,793,440 | - |
| Tax on income distributed during the period | | 8,786 | - | 183,759 | - | 5,704,947 | - |
| Retained Surplus / (Deficit) carried forward to Balance sheet | | 436,167,903 | 38,988,940 | 516,248,393 | 36,482,514 | 256,738,242 | 7,876,411 |
| Notes to Accounts | 7 | | | | | | |

The schedules referred to the above and the notes to accounts form an integral part of the accounts. As per our attached report of even date.

For S. R. BATLIBOI & CO. LLP

Chartered Accountants ICAI Firm Registration No: 301003E For and on behalf of Board of **DSP BlackRock Trustee Company Private Limited** For and on behalf of **Board of DSP BlackRock Investment Managers Private Limited**

Sd/per Shrawan Jalan

Partner

Membership No.: 102102

Mumbai, 19 June 2014

Sd/-Sd/-Shitin D. Desai S. S. Thakur Chairman Director

Sd/-

Hemendra Kothari K.R.V. Subrahmanian Chairman Director

Sd/-Naganath Sundaresan*

Dhawal Dalal** President & Chief Investment Officer Fund Manager

Mumbai, 19 June 2014

* Signed on June 11, 2014 Mumbai, 13 June 2014

Sd/-

^{**} Signed on June 05, 2014



| | | DSP BlackRock F | MP - Series 94 - | DSP BlackRock FMP - Series 106 | DSP BlackRock FMP - Series 112 | DSP BlackRock FMP - Series 114 | DSP BlackRock FMP - Series 116 |
|-------------------------------------------------------------------------------------------|----------|--------------------------|--------------------------|-----------------------------------------|-----------------------------------------|-----------------------------------------|-----------------------------------------|
| | Schedule | 12 (DSPBRFMP - S | | - 3M (DSPBRFMP - Series 106 - 3M) | - 3M (DSPBRFMP - Series 112 - 3M) | - 3M (DSPBRFMP - Series 114 - 3M) | - 3M (DSPBRFMP - Series 116 - 3M) |
| | Sch | Period ended 27.03.14 | Period ended 31.03.13 | Period ended 05.11.13 | Period ended 28.11.13 | Period ended 03.12.13 | Period ended 11.12.13 |
| | | ₹ | ₹ | ₹ | ₹ | ₹ | ₹ |
| NCOME & GAINS | | | | | | | |
| nterest | 6 | 147,057,591 | 1,897,102 | 89,292,151 | . , . , | 54,632,710 | |
| Profit on sale/redemption of investments (net) | | 1,130,628 | 451,478 | 895,698 | 740,055 | 2,740,529 | 103,467 |
| Profit on inter-scheme sale of Investments (net) | | - | - | - | - | - | - |
| Miscellaneous Income | | - | - | - | - | - | - |
| Write back of provision for unrealised loss in | | 322,281 | - | - | - | - | - |
| the value of investments Change in net unrealised gain in the value of | | · | | | | | |
| investments | | - | - | - | - | - | - |
| livestillerits | | 148,510,500 | 2,348,580 | 90,187,849 | 88,711,938 | 57,373,239 | 11,563,696 |
| EXPENSES & LOSSES | | 140,510,500 | 2,540,500 | 50,107,045 | 00,711,550 | 37,373,233 | 11,505,050 |
| Management fees | | 738,397 | _ | 1,802,086 | 1,877,361 | 5,019 | 140,251 |
| Service tax on management fees | | 91,266 | - | 222,738 | | 620 | 17,335 |
| Transfer agents fees and expenses | | 195,928 | 2,608 | 94,315 | 84,507 | 57,236 | |
| Custodian fees and Transaction charges | | 102,426 | 1,288 | 47,004 | | | 6,248 |
| Trusteeship fees | | 41,865 | - | 13,000 | | ., | , |
| Marketing expenses | | 322,303 | 4,656 | 322,832 | 180,100 | 121,469 | 38,770 |
| Payment to Auditor's | | | | | | | |
| Audit fees (including Service Tax) | | 60,674 | - | 28,652 | | | 28,652 |
| Other operating expenses nvestor Education and Awareness expenses | | 4,265 | 309 4,643 | 3,787 167,880 | | | 487 20,911 |
| Loss on sale/redemption of investments (net) | | 348,750 | 4,043 | 107,000 | 140,700 | 101,079 | 20,911 |
| Loss on inter-scheme sale of Investments (net) | | | | | _ | _ | |
| Change in net unrealised loss in the value of | | | | _ | _ | _ | _ |
| investments | | - | 322,281 | - | - | - | - |
| | | 1,905,874 | 335,785 | 2,702,294 | 2,584,420 | 342,299 | 266,402 |
| Net income as per Revenue Account | | 146,604,626 | 2,012,795 | 87,485,555 | 86,127,518 | 57,030,940 | 11,297,294 |
| Retained surplus brought forward | | 2,012,795 | - | - | - | - | - |
| Transfer to unrealised appreciation reserve | | | | | | | |
| - Balance unrealised appreciation reserve, end | | - | - | - | _ | _ | - |
| of year/period | | | | | | | |
| Balance unrealised appreciation reserve, beginning of year/period | | - | - | - | - | - | - |
| Net change in unrealised appreciation in | | | | | | | |
| value of investments transferred (to)/from | | _ | _ | _ | _ | _ | _ |
| unrealised appreciation reserve | | | _ | _ | _ | _ | _ |
| ncome available for appropriation | | 148,617,421 | 2,012,795 | 87,485,555 | 86,127,518 | 57,030,940 | 11,297,294 |
| Appropriation | | | _,, | ,, | | | , , |
| ncome Distributed during the period (refer note 7 of schedule 7) | | 18,394,496 | - | 44,995,842 | 36,314,595 | 17,873,600 | 5,200,725 |
| Tax on income distributed during the period | | 6,251,771 | - | 14,732,222 | 11,673,340 | 5,390,235 | 1,626,135 |
| | | -, | | , | , , 5 . 0 | -,,200 | :,===,:00 |
| Retained Surplus / (Deficit) carried forward to Balance sheet | ı | 123,971,154 | 2,012,795 | 27,757,491 | 38,139,583 | 33,767,105 | 4,470,434 |

The schedules referred to the above and the notes to accounts form an integral part of the accounts. As per our attached report of even date.

For S. R. BATLIBOI & CO. LLP

Chartered Accountants ICAI Firm Registration No: 301003E For and on behalf of Board of

DSP BlackRock Trustee Company Private Limited

Sd/- S Sper Shrawan Jalan S

Shitin D. Desai Chairman S. S. Thakur Director For and on behalf of

Board of DSP BlackRock Investment Managers Private Limited

Sd/- Sd/- Sd/- Sd/-

Hemendra Kothari K.R.V. Subrahmanian
Chairman Director

Sd/-Naganath Sundaresan*

Mumbai, 13 June 2014

President & Chief Investment Officer

* Signed on June 11, 2014

Dhawal Dalal**

Fund Manager

Sd/-

Mumbai, 19 June 2014

Membership No.: 102102

Mumbai, 19 June 2014

Partner

^{**} Signed on June 05, 2014



| Schedules | | | DSP BlackRock FTP (DSPBRFTP - | | |
|-----------|--------------------------------------------------------------------------------------------------------------------------------------------------------------------------------------------------------------------------|------------------------------------------------------------|------------------------------------------------------------|-------------------------------------------------------|----------------------------------------------------------|
| ed | | As | | As | |
| Sch | | 25.11 Units | I.13 ₹ | Units 31.03 | ₹.13 |
| 1 | UNIT CAPITAL Initial Capital Issued and subscribed: Units of ₹ 10 each fully paid up Outstanding: | 174,826,328.522 | 1,748,263,285 | 174,826,328.522 | 1,748,263,285 |
| | Opening Balance New Fund / Plan Offer | 174,826,328.522 | 1,748,263,285 | 174,826,328.522 | 1,748,263,285 |
| | Unit Capital at the end of the period Regular: Growth Plan | 174,826,328.522 157,590,326.696 | 1,748,263,285 1,575,903,267 | 174,826,328.522 157,590,326.696 | 1,748,263,285 1,575,903,267 |
| | Regular: Dividend Plan Regular: Quarterly Dividend Plan Direct: Growth Plan Direct: Dividend Plan Direct: Quarterly Dividend Plan Unit Capital at the end of the period | 17,236,001.826 - - - - - 174,826,328.522 | 172,360,018 - - - - 1,748,263,285 | 17,236,001.826 - - - - 174,826,328.522 | 172,360,018 - - - - 1,748,263,285 |
| | onit Capital at the end of the period | 174,828,328.322 As 25.1 | at | As a 31.03 | at |
| 2 | RESERVES & SURPLUS Unit Premium Reserve Opening balance Net premium on issue /redemption of units during the period Closing balance Retained Surplus | ₹ | | 51.05 | - |
| | Opening balance Less: Surplus transferred to Revenue Account Add: Surplus transferred from Revenue Account Closing balance | | 238,551,160 (238,551,160) 315,779,497 315,779,497 | | 66,226,136 (66,226,136) 238,551,160 238,551,160 |
| | Unrealised Appreciation on Investments Opening balance Net change in unrealised appreciation in value of | | - | | 1,347,130 |
| | investments transferred (to)/from revenue account Closing balance | | | | (1,347,130) |
| | | As . 25.11 | | As a | |
| | | 25.1 | | ₹ | .13 |
| 3 | CURRENT LIABILITIES & PROVISIONS Sundry creditors Payable for units repurchased / switch out | | 2,273,057 | | 1,435,729 |
| | Distributed income payable Other liabilities | | 26,772,509 7,970,481 | | - 129,420 |
| | | As | 37,016,047 | As | 1,565,149 |
| | | 25.1 ¹ | 1.13 | 31.03 ₹ | |
| 4 | INVESTMENTS | Cost | Market/Fair value | Cost | Market/Fair value |
| | (Refer Note 12 to Schedule 7) Bonds & Debentures Listed or awaiting listing Private placement / unlisted Certificate of Deposits (CD) Units of Mutual Fund | - | - | 1,957,086,956 - - - | 1,956,893,341 - - - |
| | omes or margar rand | - As | at - | 1,957,086,956 As a | 1,956,893,341 |
| | | 25.1 [*] | 1.13 | 31.03 ₹ | .13 |
| 5 | OTHER CURRENT ASSETS Balances with banks in current account Contracts for sale of investments Collateralised lending (reverse repurchase transactions) (Reverse Repo) / Collateralised Borrowing and Lending Obligations | · · | 758,829 | · · | 364,155 - |
| | (CBLO) Outstanding and accrued income Other receivable | | 2,099,799,500 500,500 - | | 20,958,370 10,163,728 - |
| | | | 2,101,058,829 | | 31,486,253 |



| 8 | | DSP BlackRock FTI | | |
|----------------------------------------------------------------------------------------------------------------------------------------------------------------------------|-------------------------------------------|-------------------------------------|-------------------------------------------|-------------------------------------|
| Schedules | As | at (DSPBRFTP | - 52 - 24M) As | at |
| S C P | 04.1 | | | 3.13 |
| 1 UNIT CAPITAL | Units | ₹ | Units | ₹ |
| Initial Capital Issued and subscribed: Units of ₹ 10 each fully paid up Outstanding: | 82,654,029.610 | 826,540,296 | 82,654,029.610 | 826,540,296 |
| Opening Balance New Fund / Plan Offer | 82,654,029.610 | 826,540,296 | 82,654,029.610 - | 826,540,296 |
| Unit Capital at the end of the period | 82,654,029.610 | 826,540,296 | 82,654,029.610 | 826,540,296 |
| Regular: Growth Plan Regular: Dividend Plan Regular: Quarterly Dividend Plan Direct: Growth Plan | 76,641,687.366 6,012,342.244 - - | 766,416,874 60,123,422 - - | 76,641,687.366 6,012,342.244 - - | 766,416,874 60,123,422 - - |
| Direct: Dividend Plan Direct: Quarterly Dividend Plan | - | - | - | - |
| Unit Capital at the end of the period | 82,654,029.610 | | 82,654,029.610 | |
| | | at 2.13 | | at 3.13 |
| 2 RESERVES & SURPLUS Unit Premium Reserve Opening balance Net require the president of units during the period. | ₹ | - | ₹ | - |
| Net premium on issue /redemption of units during the period Closing balance Retained Surplus Opening balance | | 108,511,776 | | 27,544,546 |
| Less: Surplus transferred to Revenue Account | | (108,511,776) | | (27,544,546) |
| Add: Surplus transferred from Revenue Account | | 152,218,054 | | 108,511,776 |
| Closing balance Unrealised Appreciation on Investments Opening balance Net change in unrealised appreciation in value of investments transferred (to)/from revenue account | | 152,218,054 | | 108,511,776 |
| Closing balance | | - | | - |
| | | 152,218,054 | | 108,511,776 |
| | | at 2.13 | As 31.0 | at 3.13 |
| 3 CURRENT LIABILITIES & PROVISIONS | ₹ | F | ₹ | F . |
| Sundry creditors Payable for units repurchased / switch out | | 195,983 | | 737,526 |
| Distributed income payable | | 9,293,590 | | |
| Other liabilities | | 2,698,996 12,188,569 | | 64,740 802,266 |
| | | at | As | at |
| | 04.1 | F | 31.0 | 3.13 |
| 4 INVESTMENTS | Cost | Market/Fair value | Cost | Market/Fair value |
| (Refer Note 12 to Schedule 7) Bonds & Debentures Listed or awaiting listing Private placement / unlisted Certificate of Deposits (CD) Units of Mutual Fund | | - | 930,497,606 - - | 929,942,030 - - |
| ornes of matauri and | - | | 930,497,606 | 929,942,030 |
| | | at 2 12 | | at 2 12 |
| | 04.1 | 2.13 F | 31.0 | 3.13 |
| 5 OTHER CURRENT ASSETS Balances with banks in current account Contracts for sale of investments Collateralised lending (reverse repurchase transactions) (Reverse | | 505,657 - | | 314,528 |
| Repo) / Collateralised Borrowing and Lending Obligations (CBLO) Outstanding and accrued income Other receivable | | 989,715,615 184,385 | | 5,588,899 8,881 |
| Other receivable | | 541,262 990,946,919 | | 5,912,308 |



| Schedules | | | DSP BlackRock FTP (DSPBRFTP - S | S3 - 24M) | |
|-----------|------------------------------------------------------------------------------------------------------------------------------------------------------------------------------------|--------------------------------------------------------|--------------------------------------------------------|---------------------------------------------------|--------------------------------------------------------|
| hed | | As 17.1 | | As at 31.03.1 | 2 |
| Sc | | Units | ₹.13 | Units | ₹ |
| 1 | UNIT CAPITAL Initial Capital Issued and subscribed: Units of ₹ 10 each fully paid up Outstanding: | 48,633,097.102 | 486,330,971 | 48,633,097.102 | 486,330,971 |
| | Opening Balance New Fund / Plan Offer | 48,633,097.102 - | 486,330,971 | 48,633,097.102 | 486,330,971 |
| | Unit Capital at the end of the period Regular: Growth Plan Regular: Dividend Plan Regular: Quarterly Dividend Plan Direct: Growth Plan Direct: Dividend Plan | 48,633,097.102 45,375,430.491 3,257,666.611 - | 486,330,971 453,754,305 32,576,666 | 48,633,097.102 45,375,430.491 3,257,666.611 | 486,330,971 453,754,305 32,576,666 - |
| | Direct: Quarterly Dividend Plan Unit Capital at the end of the period | - 48,633,097.102 | 486,330,971 | 48,633,097.102 | 486,330,971 |
| | | As 17.1 | at 2.13 | As at 31.03.1 | |
| 2 | RESERVES & SURPLUS Unit Premium Reserve Opening balance Net premium on issue /redemption of units during the period Closing balance | 3 | - | ₹ | - |
| | Retained Surplus Opening balance Less: Surplus transferred to Revenue Account Add: Surplus transferred from Revenue Account Closing balance Unrealised Appreciation on Investments | | 61,139,409 (61,139,409) 89,117,346 89,117,346 | | 13,548,726 (13,548,726) 61,139,409 61,139,409 |
| | Opening balance Net change in unrealised appreciation in value of investments transferred (to)/from revenue account Closing balance | | - | | - |
| | | As 17.1 | 2.13 | As at 31.03.1 | 61,139,409 |
| 3 | CURRENT LIABILITIES & PROVISIONS Sundry creditors Payable for units repurchased / switch out | . | 52,537 - | ₹ | 433,210 - |
| | Distributed income payable Other liabilities | | 4,960,263 1,438,546 6,451,346 | | - 35,740 468,950 |
| | | As 17.1 | | As at 31.03.1 | , |
| | | Cost | Market/Fair value | ₹ Cost | Market/Fair value |
| 4 | INVESTMENTS (Refer Note 12 to Schedule 7) Bonds & Debentures Listed or awaiting listing Private placement / unlisted Certificate of Deposits (CD) Units of Mutual Fund | - - - - | | 539,686,896 - - | 539,004,366 - - |
| | S. Matauri and | - | - | 539,686,896 | 539,004,366 |
| | | As 17.1 | 2.13 | As at 31.03.1 ₹ | 3 |
| 5 | OTHER CURRENT ASSETS Balances with banks in current account Contracts for sale of investments Collateralised lending (reverse repurchase transactions) (Reverse | | 266,838 581,532,825 | ₹ | 268,521 - |
| | Repo) / Collateralised Borrowing and Lending Obligations (CBLO) Outstanding and accrued income Other receivable | | 99,976 24 | | 6,886,322 1,780,121 |
| | S.I.S. ISSENDANC | | 581,899,663 | | 8,934,964 |



| Schedules | | | DSP BlackRock FTP (DSPBRFTP - | S5 - 18M) | |
|-----------|------------------------------------------------------------------------------------------------------------------------------------------------------------------------------------|-----------------------------------------------------------|--------------------------------------------------------|-------------------------------------------------|------------------------------------------------------|
| hed | | As 17.0 | | As at 31.03. | |
| Sc | | Units | ₹ | Units | ₹ |
| 1 | UNIT CAPITAL Initial Capital Issued and subscribed: Units of ₹ 10 each fully paid up Outstanding: | 30,237,794.460 | 302,377,945 | 30,237,794.460 | 302,377,945 |
| | Opening Balance New Fund / Plan Offer | 30,237,794.460 - | 302,377,945 - | 30,237,794.460 | 302,377,945 |
| | Unit Capital at the end of the period Regular: Growth Plan Regular: Dividend Plan Regular: Quarterly Dividend Plan Direct: Growth Plan Direct: Dividend Plan | 30,237,794.460 29,640,097.460 597,697.000 - - | 302,377,945 296,400,975 5,976,970 | 30,237,794.460 29,640,097.460 597,697.000 | 302,377,945 296,400,975 5,976,970 - - |
| | Direct: Quarterly Dividend Plan Unit Capital at the end of the period | - 30,237,794.460 As | 302,377,945 | 30,237,794.460 As a | 302,377,945 |
| | | AS 17.0 ₹ | 7.13 | AS a 31.03. ₹ | |
| 2 | RESERVES & SURPLUS Unit Premium Reserve Opening balance Net premium on issue /redemption of units during the period Closing balance | · · | - | <u> </u> | - |
| | Retained Surplus Opening balance Less: Surplus transferred to Revenue Account Add: Surplus transferred from Revenue Account Closing balance Unrealised Appreciation on Investments | | 34,808,840 (34,808,840) 42,593,664 42,593,664 | | 5,463,325 (5,463,325) 34,808,840 34,808,840 |
| | Opening balance Net change in unrealised appreciation in value of investments transferred (to)/from revenue account Closing balance | | - | | - - |
| | | As 17.0 | 7.13 | As at 31.03. | |
| 3 | CURRENT LIABILITIES & PROVISIONS Sundry creditors Payable for units repurchased / switch out | ₹ | 998,719 | ₹ | 191,817 - |
| | Distributed income payable Other liabilities | | 46,280 117,359 1,162,358 | | - 11,420 203,237 |
| | | As 17.0 | 7.13 | As at 31.03. | |
| 4 | INVESTMENTS | Cost | Market/Fair value | € | Market/Fair value |
| | (Refer Note 12 to Schedule 7) Bonds & Debentures Listed or awaiting listing Private placement / unlisted Certificate of Deposits (CD) Units of Mutual Fund | - - - | - | 308,486,817 - - | 307,800,196 - - |
| | Onics of Mutual Fullu | | - | 308,486,817 | 307,800,196 |
| | | As 17.0 | 7.13 | As at 31.03. | |
| 5 | OTHER CURRENT ASSETS Balances with banks in current account Contracts for sale of investments Collateralised lending (reverse repurchase transactions) (Reverse | ₹ | 333,967 | ₹ | 369,020 |
| | Repo) / Collateralised Borrowing and Lending Obligations (CBLO) Outstanding and accrued income Other receivable | | 345,733,695 66,305 | | 16,866,498 12,354,308 |
| | Sale receivable | | 346,133,967 | | 29,589,826 |



| Schedules | | DSP BlackRock FTP - S | 66 - 24M) | |
|----------------------------------------------------------------------------------------------------------------------------------------------------------------------------------------------------------------------------|-------------------------------------------|-------------------------------------|-------------------------------------------|-------------------------------------|
| ا عوا | As | | As at | , |
| 8 | Units 03.0 | 2.14 ₹ | 31.03.1 Units | ₹ |
| 1 UNIT CAPITAL Initial Capital Issued and subscribed: Units of ₹ 10 each fully paid up Outstanding: | 74,029,064.709 | 740,290,647 | 74,029,064.709 | 740,290,647 |
| Outstanding: Opening Balance New Fund / Plan Offer | 74,029,064.709 | 740,290,647 | 74,029,064.709 | 740,290,647 |
| Unit Capital at the end of the period | 74,029,064.709 | 740,290,647 | 74,029,064.709 | 740,290,647 |
| Regular: Growth Plan Regular: Dividend Plan Regular: Quarterly Dividend Plan Direct: Growth Plan | 66,896,814.709 7,132,250.000 - - | 668,968,147 71,322,500 - - | 66,896,814.709 7,132,250.000 - - | 668,968,147 71,322,500 - - |
| Direct: Dividend Plan Direct: Quarterly Dividend Plan | 74.000.074.700 | 740,000,447 | 74,000,074,700 | - |
| Unit Capital at the end of the period | 74,029,064.709 As | | 74,029,064.709 As at | 740,290,647 |
| | 03.0 | | 31.03.1; ₹ | 3 |
| 2 RESERVES & SURPLUS Unit Premium Reserve Opening balance Net premium on issue /redemption of units during the period Closing balance Retained Surplus | | | · · · · · · · · · · · · · · · · · · · | |
| Opening balance Less: Surplus transferred to Revenue Account | | 86,253,351 (86,253,351) | | 10,520,119 (10,520,119) |
| Add: Surplus transferred from Revenue Account | | 127,900,019 | | 86,253,351 |
| Closing balance Unrealised Appreciation on Investments Opening balance Net change in unrealised appreciation in value of investments transferred (to)/from revenue account | | 127,900,019 | | 86,253,351 - - |
| Closing balance | | 127,900,019 | | - 86,253,351 |
| | As | | As at | 00,233,331 |
| | 03.0 | | 31.03.1 | 3 |
| 3 CURRENT LIABILITIES & PROVISIONS Sundry creditors Payable for units repurchased / switch out | | 3,342,523 | ₹ | 281,276 |
| Distributed income payable | | 10,613,663 | | - |
| Other liabilities | | 3,529,072 | | 15,350 |
| | As | 17,485,258 | As at | 296,626 |
| | 03.0 | | 31.03.1 | 3 |
| | Cost | Market/Fair value | ₹ Cost ! | Market/Fair value |
| 4 INVESTMENTS (Refer Note 12 to Schedule 7) Bonds & Debentures Listed or awaiting listing Private placement / unlisted | | | 815,273,496 | 814,431,169 - |
| Certificate of Deposits (CD) | - | - | - | - |
| Units of Mutual Fund | - | - | 815,273,496 | - 814,431,169 |
| | As | | As at | |
| | 03.0 | | 31.03.1: ₹ | 3 |
| 5 OTHER CURRENT ASSETS Balances with banks in current account Contracts for sale of investments Collateralised lending (reverse repurchase transactions) (Reverse Repo) / Collateralised Borrowing and Lending Obligations | | 343,839 884,332,085 | · · | 362,644 - |
| (CBLO) Outstanding and accrued income Other receivable | | 999,782 218 - | | 10,578,987 1,467,824 - |
| | | 885,675,924 | | 12,409,455 |



| Schedules | | DSP BlackRock FMP - Series 37 - 13M (DSPBRFMP - Series 37 - 13M) | | | |
|-----------|--------------------------------------------------------------------------------------------------------------------------------------------------------------------------------------------------------------------------------------------------------------------------------------------------------------------------------------------------------------------------------------------------------------------------------------------------------------------------------------------------------------------------------------------------------------------------------------------------------------------------------------------------------------------------------------------------------------------------------------------------------------------------------------------------------------------------------------------------------------------------------------------------------------------------------------------------------------------------------------------------------------------------------------------------------------------------------------------------------------------------------------------------------------------------------------------------------------------------------------------------------------------------------------------------------------------------------------------------------------------------------------------------------------------------------------------------------------------------------------------------------------------------------------------------------------------------------------------------------------------------------------------------------------------------------------------------------------------------------------------------------------------------------------------------------------------------------------------------------------------------------------------------------------------------------------------------------------------------------------------------------------------------------------------------------------------------------------------------------------------------------|---------------------------------------------------------------------|------------------------------------------------------------|------------------------------------------------------|----------------------------------------------------------|
| led | | As at 08.04.13 | | As at 31.03.13 | |
| Scl | | Units | 4.13 | Units | ₹ |
| 1 | UNIT CAPITAL Initial Capital Issued and subscribed: Units of ₹ 10 each fully paid up Outstanding: | 738,088,334.850 | 7,380,883,348 | 738,088,334.850 | 7,380,883,348 |
| | Opening Balance New Fund / Plan Offer | 738,088,334.850 - | 7,380,883,348 | 738,088,334.850 | 7,380,883,348 |
| | Unit Capital at the end of the period Regular: Growth Plan Regular: Dividend Plan Regular: Quarterly Dividend Plan | 738,088,334.850 715,222,510.031 22,865,824.819 | 7,380,883,348 7,152,225,100 228,658,248 | 738,088,334.850 715,222,510.031 22,865,824.819 | 7,380,883,348 7,152,225,100 228,658,248 |
| | Direct: Growth Plan Direct: Dividend Plan Direct: Quarterly Dividend Plan | - - - | - - - | - - - | - - - |
| | Unit Capital at the end of the period | 738,088,334.850 As 08.0 | | 738,088,334.850 As at 31.03.1 | |
| 2 | RESERVES & SURPLUS Unit Premium Reserve Opening balance Net premium on issue /redemption of units during the period Closing balance | ₹ | - | ₹ | - |
| | Retained Surplus Opening balance Less: Surplus transferred to Revenue Account Add: Surplus transferred from Revenue Account Closing balance | | 800,285,705 (800,285,705) 818,098,602 818,098,602 | | 49,827,497 (49,827,497) 800,285,705 800,285,705 |
| | Unrealised Appreciation on Investments Opening balance Net change in unrealised appreciation in value of | 1,277,684 | | 11,166,619 | |
| | investments transferred (to)/from revenue account Closing balance | (1,277,684) | | | (9,888,935) 1,277,684 |
| | | As at 08.04.13 | | As at 31.03.1 | |
| 3 | CURRENT LIABILITIES & PROVISIONS | ₹ | | ₹ | |
| | Sundry creditors Payable for units repurchased / switch out | | 2,940,363 | | 8,854,323 - |
| | Distributed income payable Other liabilities | | 1,730,059 764,833 5,435,255 | | 873,270 9,727,593 |
| | | As 08.0 | 4.13 | As at 31.03.13 ₹ | |
| ١. | INDUSCIALE NEW YORK OF THE PROPERTY OF THE PRO | Cost | Market/Fair value | Cost | Market/Fair value |
| 4 | INVESTMENTS (Refer Note 12 to Schedule 7) Bonds & Debentures Listed or awaiting listing | - | - | - | - |
| | Private placement / unlisted Certificate of Deposits (CD) Units of Mutual Fund | - - - | - | 2,946,193,406 5,235,500,000 | 2,946,013,950 5,236,777,684 |
| | | - As 08.0 | 4.13 | 8,181,693,406 As at 31.03.1 | |
| 5 | OTHER CURRENT ASSETS Balances with banks in current account Contracts for sale of investments Collateralised lending (reverse repurchase transactions) (Reverse Repo) / Collateralised Borrowing and Lending Obligations | ₹ | 1,665,416 | ₹ | 486,225 - |
| | (CBLO) Outstanding and accrued income Other receivable | | 8,201,064,603 1,687,186 | | 8,882,357 14,114 - |
| | | | 8,204,417,205 | | 9,382,696 |



| Schedules | | DSP BlackRock FTP - Series 7- 24M (DSPBRFTP - S7 - 24M) | | | | |
|-----------|--------------------------------------------------------------------------------------------------------------------------------------------------------------------------------------------------------------------------|------------------------------------------------------------------|---------------------------------------------------------------|-----------------------------------------------------------|-------------------------------------------------------------|--|
| hed | | As at 18.03.14 | | | As at 31.03.13 | |
| | | Units | ₹ | Units | ₹ | |
| 1 | UNIT CAPITAL Initial Capital Issued and subscribed: Units of ₹ 10 each fully paid up Outstanding: | 26,746,264.459 | 267,462,645 | 26,746,264.459 | 267,462,645 | |
| | Opening Balance New Fund / Plan Offer | 26,746,264.459 - | 267,462,645 | 26,746,264.459 | 267,462,645 - | |
| | Unit Capital at the end of the period Regular: Growth Plan Regular: Dividend Plan Regular: Quarterly Dividend Plan Direct: Growth Plan Direct: Dividend Plan | 26,746,264.459 26,031,088.003 715,176.456 - - | 267,462,645 260,310,880 7,151,765 - - | 26,746,264.459 26,031,088.003 715,176.456 - - | 267,462,645 260,310,880 7,151,765 - - | |
| | Direct: Quarterly Dividend Plan Unit Capital at the end of the period | <u>-</u> 26,746,264.459 | - 267,462,645 | 26,746,264.459 | - 267,462,645 | |
| | Similar and the similar and posses | As 18.0 | at 3.14 | As 31.03 | at 3.13 | |
| 2 | RESERVES & SURPLUS Unit Premium Reserve Opening balance Net premium on issue /redemption of units during the period Closing balance | * | - - | ₹ | - | |
| | Retained Surplus Opening balance Less: Surplus transferred to Revenue Account Add: Surplus transferred from Revenue Account Closing balance | | 27,674,969 (27,674,969) 52,168,903 52,168,903 | | 1,443,513 (1,443,513) 27,674,969 27,674,969 | |
| | Unrealised Appreciation on Investments Opening balance Net change in unrealised appreciation in value of investments transferred (to)/from revenue account Closing balance | | - | | - - | |
| | | As 18.0 | 3.14 | As 31.03 ₹ | 3.13 | |
| 3 | CURRENT LIABILITIES & PROVISIONS Sundry creditors Payable for units repurchased / switch out | | 101,273 | (| 203,739 | |
| | Distributed income payable Other liabilities | | 1,116,918 316,627 1,534,818 | | - 13,250 216,989 | |
| | | As at 18.03.14 | | As at 31.03.13 | | |
| | | Cost | | € | | |
| 4 | INVESTMENTS (Refer Note 12 to Schedule 7) Bonds & Debentures Listed or awaiting listing | cost | Market/Fall Value | 294,842,755 | 294,602,120 | |
| | Private placement / unlisted Certificate of Deposits (CD) Units of Mutual Fund | - - - | - - - | - - - | - - - | |
| | | - As | at - | 294,842,755 As | 294,602,120 at | |
| | | 18.03.14 ₹ | | 31.03.13 ₹ | | |
| 5 | OTHER CURRENT ASSETS Balances with banks in current account Contracts for sale of investments Collateralised lending (reverse repurchase transactions) (Reverse Repo) / Collateralised Borrowing and Lending Obligations | , | 243,244 320,078,538 | · · | 252,681 - | |
| | (CBLO) Outstanding and accrued income Other receivable | | 399,902 98 444,584 | | 499,009 793 - | |
| | | | 321,166,366 | | 752,483 | |



| səlr | | DSP BlackRock FMP - Series 38 - 12.5M (DSPBRFMP - Series 38 - 12.5M) | | | |
|-----------|-----------------------------------------------------------------------------------------------------------------------------------------------------------------|-------------------------------------------------------------------------|-----------------------------------------------------|-----------------------------------------------------|-----------------------------------------------------|
| Schedules | | As at 08.04.13 | | As at 31.03.13 | |
| Scl | | Units | 4.13 ₹ | Units | ₹ |
| | UNIT CAPITAL Initial Capital Issued and subscribed: Units of ₹ 10 each fully paid up Outstanding: | 739,621,643.868 | 7,396,216,439 | 739,621,643.868 | 7,396,216,439 |
| | Outstanding. Opening Balance New Fund / Plan Offer | 739,621,643.868 | 7,396,216,439 | 739,621,643.868 | 7,396,216,439 |
| | Unit Capital at the end of the period Regular: Growth Plan Regular: Dividend Plan | 739,621,643.868 738,567,773.868 1,053,870.000 | 7,396,216,439 7,385,677,739 10,538,700 | 739,621,643.868 738,567,773.868 1,053,870.000 | 7,396,216,439 7,385,677,739 10,538,700 |
| | Regular: Quarterly Dividend Plan Direct: Growth Plan Direct: Dividend Plan Direct: Quarterly Dividend Plan | - - - - | | | |
| | Unit Capital at the end of the period | 739,621,643.868 | 7,396,216,439 | 739,621,643.868 | 7,396,216,439 |
| | | As 08.00 ₹ | 4.13 | As : 31.03 ₹ | |
| | RESERVES & SURPLUS Unit Premium Reserve Opening balance Net premium on issue /redemption of units during the period Closing balance | | - | | - |
| | Retained Surplus Opening balance Less: Surplus transferred to Revenue Account | | 804,392,639 (804,392,639) | | 37,337,212 (37,337,212) |
| | Add: Surplus transferred from Revenue Account Closing balance | | 825,312,367 825,312,367 | | 804,392,639 804,392,639 |
| | Unrealised Appreciation on Investments Opening balance | 1,049,992 | | 2,345,326 | |
| | Net change in unrealised appreciation in value of investments transferred (to)/from revenue account Closing balance | (1,049,992) | | (1,295,334) 1,049,992 | |
| | orosing balance | 825,312,367 | | | 805,442,631 |
| | | As at 08.04.13 ₹ | | As at 31.03.13 ₹ | |
| | CURRENT LIABILITIES & PROVISIONS Sundry creditors Payable for units repurchased / switch out | | 3,266,823 | | 1,058,866 |
| | Distributed income payable Other liabilities | | 92,313 246,334 | | 10,010 |
| | | As | 3,605,470 | As | 1,068,876 |
| | | | 4.13 | 31.03 ₹ | |
| ا . ا | | Cost | Market/Fair value | Cost | Market/Fair value |
| | INVESTMENTS (Refer Note 12 to Schedule 7) Bonds & Debentures Listed or awaiting listing | - | - | - | - |
| | Private placement / unlisted Certificate of Deposits (CD) Units of Mutual Fund | - - - | - - - | 3,893,694,656 4,302,500,000 | 3,891,332,800 4,303,549,992 |
| | | | - | 8,196,194,656 | 8,194,882,792 |
| | | As at 08.04.13 ₹ | | As at 31.03.13 ₹ | |
| | OTHER CURRENT ASSETS Balances with banks in current account Contracts for sale of investments Collateralised lending (reverse repurchase transactions) (Reverse | ₹ | 2,034,276 | ₹ | 429,881 - |
| | Repo) / Collateralised Borrowing and Lending Obligations (CBLO) Outstanding and accrued income Other receivable | | 8,221,424,425 1,675,575 - | | 6,087,908 9,674 1,317,691 |
| | | | 8,225,134,276 | | 7,845,154 |



| Schedules | | DSP BlackRock FMP - Series 41 - 12.5M (DSPBRFMP - Series 41 - 12.5M) | | | |
|-----------|----------------------------------------------------------------------------------------------------------------------------------------------------------------------------|-------------------------------------------------------------------------|--------------------------------------------------------------------|--------------------------------------------------------|----------------------------------------------------------------|
|)ed | | As at 08.04.13 | | As at 31.03.13 | |
| Sch | | Units | 4.13 ₹ | Units | ₹ |
| 1 | UNIT CAPITAL Initial Capital Issued and subscribed: Units of ₹ 10 each fully paid up Outstanding: | 222,111,189.500 | 2,221,111,895 | 222,111,189.500 | 2,221,111,895 |
| | Opening Balance New Fund / Plan Offer | 222,091,689.500 - | 2,220,916,895 | 222,111,189.500 (19,500.000) | 2,221,111,895 (195,000) |
| | Unit Capital at the end of the period Regular: Growth Plan Regular: Dividend Plan Regular: Quarterly Dividend Plan Direct: Growth Plan | 222,091,689.500 221,161,743.369 929,946.131 | 2,220,916,895 2,211,617,434 9,299,461 - | 222,091,689.500 221,161,743.369 929,946.131 - | 2,220,916,895 2,211,617,434 9,299,461 - |
| | Direct: Dividend Plan Direct: Quarterly Dividend Plan Unit Capital at the end of the period | - - 222,091,689.500 | - - 2,220,916,895 | 222,091,689.500 | - - 2,220,916,895 |
| | Sim suprair at the site of the period | As 08.0 | at 4.13 | As a 31.03 | at 3.13 |
| 2 | RESERVES & SURPLUS Unit Premium Reserve Opening balance Net premium on issue /redemption of units during the period Closing balance | * | - | ₹ | - - - |
| | Retained Surplus Opening balance Less: Surplus transferred to Revenue Account Add: Surplus transferred from Revenue Account Closing balance | | 229,786,685 (229,786,685) 235,835,007 235 ,835,007 | | 4,976,628 (4,976,628) 229,786,685 229,786,68 5 |
| | Unrealised Appreciation on Investments Opening balance Net change in unrealised appreciation in value of investments transferred (to)/from revenue account Closing balance | | 177,662 (177,662) | | 177,662 177,662 |
| | Closing balance | | 235,835,007 | | 229,964,347 |
| | | | As at 08.04.13 ₹ | | As at 31.03.13 ₹ |
| 3 | CURRENT LIABILITIES & PROVISIONS Sundry creditors Payable for units repurchased / switch out | | 644,951 | | 508,468 |
| | Distributed income payable Other liabilities | | 81,458 44,337 | | 19,880 |
| | | As | 770,746 at | As a | 528,348 at |
| | | 0.80 | = | 31.03 | |
| 4 | INVESTMENTS (Refer Note 12 to Schedule 7) Bonds & Debentures Listed or awaiting listing | Cost | Market/Fair value | Cost | Market/Fair value |
| | Private placement / unlisted Certificate of Deposits (CD) Units of Mutual Fund | - - - | - | 1,722,624,764 728,000,000 2,450,624,764 | - 1,722,181,625 728,177,662 2,450,359,287 |
| | | - As 08.0 | 4.13 | 2,430,624,764 As a 31.03 | at 3.13 |
| 5 | OTHER CURRENT ASSETS Balances with banks in current account Contracts for sale of investments Collateralised lending (reverse repurchase transactions) (Reverse | | 268,663 2,455,653,985 | | 250,620 - |
| | Repo) / Collateralised Borrowing and Lending Obligations (CBLO) Outstanding and accrued income Other receivable | | 1,599,676 324 - | | 798,414 1,269 |
| | | | 2,457,522,648 | | 1,050,303 |



| Schedules | | DSP BlackRock FMP - Series 43 - 12M (DSPBRFMP - Series 43 - 12M) | | | |
|-----------|--------------------------------------------------------------------------------------------------------------------------------------------------------------------------------------------------------------------------|---------------------------------------------------------------------|------------------------------------------------------------|-----------------------------------------------------|--------------------------------------------------------|
| hed | | As at 08.04.13 | | As at 31.03.13 | |
| Sc | | Units | ₹.13 | Units | ₹ |
| 1 | UNIT CAPITAL Initial Capital Issued and subscribed: Units of ₹ 10 each fully paid up Outstanding: | 418,361,578.579 | 4,183,615,785 | 418,361,578.579 | 4,183,615,785 |
| | Opening Balance New Fund / Plan Offer | 418,361,578.579 - | 4,183,615,785 | 418,361,578.579 | 4,183,615,785 - |
| | Unit Capital at the end of the period Regular: Growth Plan Regular: Dividend Plan Regular: Quarterly Dividend Plan Direct: Growth Plan Direct: Dividend Plan | 418,361,578.579 417,263,888.549 1,097,690.030 | 4,183,615,785 4,172,638,885 10,976,900 | 418,361,578.579 417,263,888.549 1,097,690.030 | 4,183,615,785 4,172,638,885 10,976,900 |
| | Direct: Quarterly Dividend Plan Unit Capital at the end of the period | - 418,361,578.579 | 4,183,615,785 | 418,361,578.579 | 4,183,615,785 |
| | out the end of the period | As 08.0 | at | As 31.03 | at |
| 2 | RESERVES & SURPLUS Unit Premium Reserve Opening balance Net premium on issue /redemption of units during the period Closing balance | ₹ | - | ₹ | - - - |
| | Retained Surplus Opening balance Less: Surplus transferred to Revenue Account Add: Surplus transferred from Revenue Account Closing balance Unrealised Appreciation on Investments | | 430,735,357 (430,735,357) 440,634,155 440,634,155 | | 2,170,848 (2,170,848) 430,735,357 430,735,357 |
| | Opening balance Net change in unrealised appreciation in value of investments transferred (to)/from revenue account Closing balance | 304,809 | | - 304,809 304,809 | |
| | closing balance | 440,634,155 As at | | As | 431,040,166 |
| | | 08.04.13 ₹ | | 31.03 ₹ | 3.13 |
| 3 | CURRENT LIABILITIES & PROVISIONS Sundry creditors Payable for units repurchased / switch out | | 2,532,451 | <u> </u> | 613,510 - |
| | Distributed income payable Other liabilities | | 96,151 158,488 | | - 5,790 |
| | | 2,787,090 | | 619,300 | |
| | | As at 08.04.13 | | As at 31.03.13 | |
| | | ₹ | Market/Fair value | ₹ | Market/Fair value |
| 4 | INVESTMENTS (Refer Note 12 to Schedule 7) Bonds & Debentures Listed or awaiting listing Private placement / unlisted Certificate of Deposits (CD) | - | - | 3,359,762,833 | 3,358,762,625 |
| | Units of Mutual Fund | - | - | 1,249,000,000 | 1,249,304,809 |
| | | - - As at | | 4,608,762,833 4,608,067,434 As at | |
| | | 08.04.13 ₹ | | 31.03 ₹ | |
| 5 | OTHER CURRENT ASSETS Balances with banks in current account Contracts for sale of investments Collateralised lending (reverse repurchase transactions) (Reverse Repo) / Collateralised Borrowing and Lending Obligations | | 304,981 4,626,232,049 | | 398,668 - |
| | (CBLO) Outstanding and accrued income Other receivable | | 499,899 101 - | | 499,009 793 6,309,347 |
| | | | 4,627,037,030 | | 7,207,817 |



| Schedules | | DSP BlackRock FMP - Series 44 - 12M (DSPBRFMP - Series 44 - 12M) | | | |
|-----------|---------------------------------------------------------------------------------------------------------------------------------------------------------------------------------------------------------------------------|---------------------------------------------------------------------|------------------------------------------------------------|-------------------------------------------------------|--------------------------------------------------|
| Jed | | As at 11.04.13 | | As at 31.03.13 | |
| Scl | | Units | 4.13 | Units | ₹ |
| 1 | UNIT CAPITAL Initial Capital Issued and subscribed: Units of ₹ 10 each fully paid up Outstanding: | 164,063,790.288 | 1,640,637,903 | 164,063,790.288 | 1,640,637,903 |
| | Opening Balance New Fund / Plan Offer | 164,063,790.288 - | 1,640,637,903 - | - 164,063,790.288 | 1,640,637,903 |
| | Unit Capital at the end of the period Regular: Growth Plan Regular: Dividend Plan Regular: Quarterly Dividend Plan | 164,063,790.288 163,102,593.506 961,196.782 | | 164,063,790.288 163,102,593.506 961,196.782 | 1,640,637,903 1,631,025,935 9,611,968 |
| | Direct: Growth Plan Direct: Dividend Plan Direct: Quarterly Dividend Plan Unit Capital at the end of the period | - - - 164,063,790.288 | - - - 1,640,637,903 | - - - 164,063,790.288 | - - - 1,640,637,903 |
| | | As 11.0 | at 4.13 | As 31.0 | at 3.13 |
| 2 | RESERVES & SURPLUS Unit Premium Reserve Opening balance Net premium on issue /redemption of units during the period Closing balance | • | - | ₹ | - |
| | Retained Surplus Opening balance Less: Surplus transferred to Revenue Account Add: Surplus transferred from Revenue Account Closing balance Unrealised Appreciation on Investments | | 159,612,617 (159,612,617) 163,426,259 163,426,259 | | 159,612,617 159,612,617 |
| | Opening balance Net change in unrealised appreciation in value of investments transferred (to)/from revenue account Closing balance | | 83,402 (83,402) | | 83,402 83,402 |
| | olosing balance | 163,426,259 | | | 159,696,019 |
| | | As at 11.04.13 ₹ | | As 31.0: ₹ | 3.13 |
| 3 | CURRENT LIABILITIES & PROVISIONS Sundry creditors Payable for units repurchased / switch out | | 1,322,380 | · · | 530,792 |
| | Distributed income payable Other liabilities | | 82,899 135,511 1,540,790 | | - 31,090 561,882 |
| | | 11.0 | at 4.13 ₹ | As at 31.03.13 ₹ | |
| 4 | INVESTMENTS (Refer Note 12 to Schedule 7) | Cost | Market/Fair value | Cost | Market/Fair value |
| | Bonds & Debentures Listed or awaiting listing Private placement / unlisted Certificate of Deposits (CD) Units of Mutual Fund | - - - - - | - | - - 1,795,856,496 4,500,000 1,800,356,496 | - 1,795,938,800 4,501,098 1,800,439,898 |
| | | 11.0 | at 4.13 | As 31.0: ₹ | 3.13 |
| 5 | OTHER CURRENT ASSETS Balances with banks in current account Contracts for sale of investments Collateralised lending (reverse repurchase transactions) (Reverse Repo) / Collateralised Borrowing and Lending Obligations | • | 1,004,952 | | 255,985 - |
| | Repol / Collateralised Borrowing and Lending Obligations (CBLO) Outstanding and accrued income Other receivable | | 1,803,866,592 733,408 - | | 199,604 317 - |
| | | | 1,805,604,952 | | 455,906 |



| nles | | DSP BlackRock FMP - Series 47 - 12M (DSPBRFMP - Series 47 - 12M) | | | |
|-----------|--------------------------------------------------------------------------------------------------------------------------------------------------------------|---------------------------------------------------------------------|--------------------------------------------------------|----------------------------------------------------------|---------------------------------------------------|
| Schedules | | As 29.0 | | As 31.0 | |
| | | Units | ₹.13 | Units | ₹ |
| 1 | UNIT CAPITAL Initial Capital Issued and subscribed: Units of ₹ 10 each fully paid up Outstanding: | 127,346,461.573 | 1,273,464,616 | 127,346,461.573 | 1,273,464,616 |
| | Opening Balance New Fund / Plan Offer | 127,346,461.573 - | 1,273,464,616 | - 127,346,461.573 | - 1,273,464,616 |
| | Unit Capital at the end of the period Regular: Growth Plan Regular: Dividend Plan Regular: Quarterly Dividend Plan Direct: Growth Plan | 127,346,461.573 121,616,942.064 5,729,519.509 - | 1,273,464,616 1,216,169,421 57,295,195 - - | 127,346,461.573 121,616,942.064 5,729,519.509 - | 1,273,464,616 1,216,169,421 57,295,195 - |
| | Direct: Dividend Plan Direct: Quarterly Dividend Plan Unit Capital at the end of the period | - - 127,346,461.573 | 1,273,464,616 | - - 127,346,461.573 | - - 1,273,464,616 |
| | offit capital at the end of the period | As 29.0 | at 4.13 | As 31.0 | at 3.13 |
| 2 | RESERVES & SURPLUS Unit Premium Reserve Opening balance | ₹ | - | ₹ | - |
| | Net premium on issue /redemption of units during the period Closing balance Retained Surplus Opening balance | | 115,186,848 | | - - |
| | Less: Surplus transferred to Revenue Account Add: Surplus transferred from Revenue Account Closing balance | | (115,186,848) 123,997,356 123,997,356 | | - 115,186,848 115,186,848 |
| | Unrealised Appreciation on Investments Opening balance Net change in unrealised appreciation in value of investments transferred (to)/from revenue account | | 23,183 | 23.1 | |
| | Closing balance | | - | | 23,183 23,183 |
| | | As 29.0 | | As 31.0 | |
| 3 | CURRENT LIABILITIES & PROVISIONS | ₹ | | ₹ | |
| | Sundry creditors Payable for units repurchased / switch out | | 1,138,492 | | 218,312 - |
| | Distributed income payable Other liabilities | | 500,705 177,667 1,816,864 | | 2,020 220,332 |
| | | As 29.0 | at | As 31.0 | at |
| | | ₹ | : | ₹ | : |
| 4 | INVESTMENTS (Refer Note 12 to Schedule 7) Bonds & Debentures | Cost | Market/Fair value | Cost | Market/Fair value |
| | Listed or awaiting listing Private placement / unlisted Certificate of Deposits (CD) Units of Mutual Fund | - - - | - | 1,292,250,878 95,000,000 | 1,291,902,950 95,023,183 |
| | | - As 29.0 | | 1,387,250,878 As 31.0 | |
| 5 | OTHER CURRENT ASSETS Balances with banks in current account | ₹ | | ₹ | |
| | Contracts for sale of investments Collateralised lending (reverse repurchase transactions) (Reverse Repo) / Collateralised Borrowing and Lending Obligations | | 1,395,363,482 | | - |
| | (CBLO) Outstanding and accrued income Other receivable | | 3,599,264 736 - | | 399,207 634 1,269,349 |
| | | | 1,399,278,836 | | 1,968,846 |



| Schedules | | DSP BlackRock FMP - Series 48 - 12M (DSPBRFMP - Series 48 - 12M) | | | |
|-----------|--------------------------------------------------------------------------------------------------------------------------------------------------------------------------------------------------------------------------|---------------------------------------------------------------------|------------------------------------------------------------|-----------------------------------------------------------|---------------------------------------------------------|
| hed | | As 20.0 | | As 31.03 | |
| Sc | | Units | ₹ | Units | ₹ |
| 1 | UNIT CAPITAL Initial Capital Issued and subscribed: Units of ₹ 10 each fully paid up Outstanding: | 128,469,547.634 | 1,284,695,477 | 128,469,547.634 | 1,284,695,477 |
| | Opening Balance New Fund / Plan Offer | 128,469,547.634 - | 1,284,695,477 | - 128,469,547.634 | - 1,284,695,477 |
| | Unit Capital at the end of the period Regular: Growth Plan Regular: Dividend Plan Regular: Quarterly Dividend Plan Direct: Growth Plan | 128,469,547.634 117,462,516.884 11,007,030.750 - - | 1,284,695,477 1,174,625,169 110,070,308 - - | 128,469,547.634 117,462,516.884 11,007,030.750 - | 1,284,695,477 1,174,625,169 110,070,308 - - |
| | Direct: Dividend Plan Direct: Quarterly Dividend Plan Unit Capital at the end of the period | 128,469,547.634 As | 1,284,695,477 | 128,469,547.634 As | 1,284,695,477 |
| | | 20.0 | 5.13 | 31.03 | 3.13 |
| 2 | RESERVES & SURPLUS Unit Premium Reserve Opening balance Net premium on issue /redemption of units during the period Closing balance | 3 | - | ₹ | - - - |
| | Retained Surplus Opening balance Less: Surplus transferred to Revenue Account Add: Surplus transferred from Revenue Account Closing balance | | 110,210,870 (110,210,870) 125,274,790 125,274,790 | | - 110,210,870 110,210,870 |
| | Unrealised Appreciation on Investments Opening balance Net change in unrealised appreciation in value of investments transferred (to)/from revenue account | | 331,235 (331,235) | 331,23 | |
| | Closing balance | | - | | 331,235 |
| | | As 20.0 | 5.13 | As 31.03 | 3.13 |
| 3 | CURRENT LIABILITIES & PROVISIONS Sundry creditors Payable for units repurchased / switch out | ₹ | 1,267,231 | ₹ | 409,419 |
| | Distributed income payable Other liabilities | | 962,854 260,650 2,490,735 | | 23,640 433,059 |
| | | As | at | As 21.0 | at |
| | | 20.0 | : | 31.03 | |
| 4 | INVESTMENTS (Refer Note 12 to Schedule 7) Bonds & Debentures Listed or awaiting listing | Cost | Market/Fair value | Cost | Market/Fair value |
| | Private placement / unlisted Certificate of Deposits (CD) Units of Mutual Fund | - - - | - | - 1,383,359,758 9,679,812 | - 1,383,498,200 9,872,606 |
| | | - As 20.0 | 5.13 | 1,393,039,570 As 31.0: ₹ | 3.13 |
| 5 | OTHER CURRENT ASSETS Balances with banks in current account Contracts for sale of investments Collateralised lending (reverse repurchase transactions) (Reverse Repo) / Collateralised Borrowing and Lending Obligations | | 261,212 1,410,699,790 | (| 300,628 - |
| | (CBLO) Outstanding and accrued income Other receivable | | 1,499,706 294 - | | 1,996,035 3,172 - |
| | | | 1,412,461,002 | | 2,299,835 |



| les | | | DSP BlackRock FMP (DSPBRFMP - Se | | |
|-----------|---------------------------------------------------------------------------------------------------------------------------------------------------------------------------------------------------------------------------|--------------------------------------------------------|--------------------------------------------------------|---------------------------------------------------|------------------------------------------------|
| Schedules | | As a | at | As | |
| S | | 06.06 Units | 0.13 | 31.03 Units | ₹ |
| 1 | UNIT CAPITAL Initial Capital Issued and subscribed: Units of ₹ 10 each fully paid up Outstanding: | 64,365,124.032 | 643,651,240 | 64,365,124.032 | 643,651,240 |
| | Opening Balance New Fund / Plan Offer | 64,365,124.032 | 643,651,240 | 64,365,124.032 | 643,651,240 |
| | Unit Capital at the end of the period Regular: Growth Plan Regular: Dividend Plan Regular: Quarterly Dividend Plan Direct: Growth Plan Direct: Dividend Plan | 64,365,124.032 60,655,192.488 3,709,931.544 - | 643,651,240 606,551,925 37,099,315 - | 64,365,124.032 60,655,192.488 3,709,931.544 | 643,651,240 606,551,925 37,099,315 |
| | Direct: Divident Plan Unit Capital at the end of the period | 64,365,124.032 | 643,651,240 | 64,365,124.032 | 643,651,240 |
| | on the period | As a 06.06 | at | As 31.03 ₹ | at 3.13 |
| 2 | RESERVES & SURPLUS Unit Premium Reserve Opening balance Net premium on issue /redemption of units during the period Closing balance | | - | | - |
| | Retained Surplus Opening balance Less: Surplus transferred to Revenue Account Add: Surplus transferred from Revenue Account Closing balance | | 52,335,216 (52,335,216) 63,086,584 63,086,584 | | 52,335,216 52,335,216 |
| | Unrealised Appreciation on Investments Opening balance Net change in unrealised appreciation in value of investments transferred (to)/from revenue account | | 1,465 | | 1,465 |
| | Closing balance | | 63,086,584 | | 1,465 52,336,681 |
| | | As a 06.06 ₹ | at 0.13 | As 31.03 ₹ | at 3.13 |
| 3 | CURRENT LIABILITIES & PROVISIONS Sundry creditors Payable for units repurchased / switch out | ` | 362,675 - | ` | 128,693 |
| | Distributed income payable Other liabilities | | 289,104 123,238 | | 1,160 |
| | | As a | | As 31.03 | |
| | | ₹ | Market/Fair value | ₹ | |
| 4 | INVESTMENTS (Refer Note 12 to Schedule 7) Bonds & Debentures Listed or awaiting listing | - | - | - | - |
| | Private placement / unlisted Certificate of Deposits (CD) Units of Mutual Fund | - - - | - - - | 688,961,054 6,000,000 694,961,054 | 688,876,000 6,001,465 694,877,465 |
| | | As a 06.06 | | 694,961,054] As 31.03 | at |
| 5 | OTHER CURRENT ASSETS Balances with banks in current account Contracts for sale of investments Collateralised lending (reverse repurchase transactions) (Reverse Repo) / Collateralised Borrowing and Lending Obligations | (| 353,974 705,158,867 | · · | 276,701 |
| | (CBLO) Outstanding and accrued income Other receivable | | 1,999,603 397 - | | 99,802 159 863,647 |
| | | | 707,512,841 | | 1,240,309 |



| səlr | | DSP BlackRock FMP - Series 54 - 12M (DSPBRFMP - Series 54 - 12M) | | | |
|-----------|---------------------------------------------------------------------------------------------------------------------------------------------------------------------------------------------------------------------------|---------------------------------------------------------------------|------------------------------------------|------------------------------------------------|------------------------------------------|
| Schedules | | As a 20.06 | t | As 31.0 | |
| S | | Units | .13 | Units | ₹ |
| 1 | UNIT CAPITAL Initial Capital Issued and subscribed: Units of ₹ 10 each fully paid up Outstanding: | 32,312,746.171 | 323,127,462 | 32,312,746.171 | 323,127,462 |
| | Opening Balance New Fund / Plan Offer | 32,312,746.171 | 323,127,462 | - 32,312,746.171 | - 323,127,462 |
| | Unit Capital at the end of the period | 32,312,746.171 | 323,127,462 | 32,312,746.171 | 323,127,462 |
| | Regular: Growth Plan Regular: Dividend Plan Regular: Quarterly Dividend Plan Direct: Growth Plan Direct: Dividend Plan Direct: Quarterly Dividend Plan | 31,287,519.510 1,025,226.661 - - - | 312,875,195 10,252,267 - - - | 31,287,519.510 1,025,226.661 - - - | 312,875,195 10,252,267 - - - |
| | Unit Capital at the end of the period | 32,312,746.171 | 323,127,462 | 32,312,746.171 | 323,127,462 |
| | | As a 20.06 ₹ | | As 31.0: ₹ | 3.13 |
| 2 | RESERVES & SURPLUS Unit Premium Reserve Opening balance Net premium on issue /redemption of units during the period Closing balance | | - | | - - - |
| | Retained Surplus Opening balance Less: Surplus transferred to Revenue Account Add: Surplus transferred from Revenue Account | | 24,124,375 (24,124,375) 30,277,921 | | - - 24,124,375 |
| | Closing balance Unrealised Appreciation on Investments | | 30,277,921 | | 24,124,375 |
| | Opening balance Net change in unrealised appreciation in value of | | 12,820 | | - |
| | investments transferred (to)/from revenue account Closing balance | | (12,820) | | 12,820 12,820 |
| | | As a | 30,277,921 | As | 24,137,195 at |
| | | 20.06 ₹ | | 31.0: ₹ | 3.13 |
| 3 | CURRENT LIABILITIES & PROVISIONS Sundry creditors Payable for units repurchased / switch out | | 466,830 | | 117,431 |
| | Distributed income payable Other liabilities | | 79,893 68,945 | | - 4,560 |
| | | As a | 615,668 | As | 121,991 |
| | | 20.06 | | 31.0 | |
| | | ₹ | Market/Fair value | Cost | Market/Fair value |
| 4 | INVESTMENTS (Refer Note 12 to Schedule 7) Bonds & Debentures Listed or awaiting listing | - | | _ | _ |
| | Private placement / unlisted Certificate of Deposits (CD) Units of Mutual Fund | - | - | 343,816,962 3,000,000 | 343,829,050 3,000,732 |
| | | - | - | 346,816,962 | 346,829,782 |
| | | As a 20.06 ₹ | | As 31.0: ₹ | 3.13 |
| 5 | OTHER CURRENT ASSETS Balances with banks in current account Contracts for sale of investments Collateralised lending (reverse repurchase transactions) (Reverse Repo) / Collateralised Borrowing and Lending Obligations | | 311,003 353,010,048 | · | 256,985 - |
| | (CBLO) Outstanding and accrued income Other receivable | | 699,862 138 - | | 299,405 476 - |
| | | | 354,021,051 | | 556,866 |



| Schedules | | DSP BlackRock FMP - Series 55 - 12M (DSPBRFMP - Series 55 - 12M) | | | |
|-----------|-----------------------------------------------------------------------------------------------------------------------------------------------------------------|---------------------------------------------------------------------|--------------------------------------------------------|---------------------------------------------------|------------------------------------------|
| hed | | As 24.00 | | As 31.0 | |
| လ | | Units | ₹ | Units | ₹ |
| 1 | UNIT CAPITAL Initial Capital Issued and subscribed: Units of ₹ 10 each fully paid up Outstanding: | 34,209,953.491 | 342,099,535 | 34,209,953.491 | 342,099,535 |
| | Opening Balance New Fund / Plan Offer | 34,209,953.491 | 342,099,535 | - 34,209,953.491 | - 342,099,535 |
| | Unit Capital at the end of the period Regular: Growth Plan Regular: Dividend Plan Regular: Quarterly Dividend Plan | 34,209,953.491 32,587,619.191 1,622,334.300 | 342,099,535 325,876,192 16,223,343 | 34,209,953.491 32,587,619.191 1,622,334.300 | 342,099,535 325,876,192 16,223,343 |
| | Direct: Growth Plan Direct: Dividend Plan Direct: Quarterly Dividend Plan Unit Capital at the end of the period | 34,209,953.491 As | 342,099,535 | 34,209,953.491 As | 342,099,535 |
| | | 24.00 | 5.13 | 31.0 | 3.13 |
| 2 | RESERVES & SURPLUS Unit Premium Reserve Opening balance Net premium on issue /redemption of units during the period Closing balance Retained Surplus | ₹ | - | *************************************** | - - - |
| | Opening balance Less: Surplus transferred to Revenue Account Add: Surplus transferred from Revenue Account Closing balance | | 25,021,618 (25,021,618) 32,087,490 32,087,490 | | 25,021,618 25,021,618 |
| | Unrealised Appreciation on Investments Opening balance Net change in unrealised appreciation in value of | 975 | | | |
| | investments transferred (to)/from revenue account Closing balance | | (975) | | 975 975 |
| | | As | 32,087,490 at | As | 25,022,593 at |
| | | 24.00 | 5.13 | 31.0 | 3.13 |
| 3 | CURRENT LIABILITIES & PROVISIONS Sundry creditors Payable for units repurchased / switch out | | 290,707 | | 133,676 - |
| | Distributed income payable Other liabilities | | 126,424 62,159 479,290 | | - 6,120 139,796 |
| | | As at 24.06.13 | | As at 31.03.13 | |
| ١. | INIVECTMENTS | Cost | Market/Fair value | Cost | Market/Fair value |
| 4 | INVESTMENTS (Refer Note 12 to Schedule 7) Bonds & Debentures Listed or awaiting listing | - | - | - | - |
| | Private placement / unlisted Certificate of Deposits (CD) Units of Mutual Fund | - - - | - | 362,651,567 4,000,000 | 362,642,530 4,000,975 |
| | | - As 24.00 | 5.13 | 366,651,567 As 31.0 | 3.13 |
| 5 | OTHER CURRENT ASSETS Balances with banks in current account Contracts for sale of investments Collateralised lending (reverse repurchase transactions) (Reverse | ₹ | 258,895 374,207,420 | ₹ | 318,538 |
| | Repo) / Collateralised Borrowing and Lending Obligations (CBLO) Outstanding and accrued income Other receivable | | 199,963 37 | | 299,405 476 - |
| | | | 374,666,315 | | 618,419 |



| Schedules | | DSP BlackRock FMP - Series 57 - 12M (DSPBRFMP - Series 57 - 12M) | | | |
|-----------|----------------------------------------------------------------------------------------------------------------------------------------------------------------------------|---------------------------------------------------------------------|------------------------------------------|------------------------------------------------|------------------------------------------|
| Jed I | | As at 01.07.1 | 2 | As at 31.03.13 | , |
| Scl | | Units | ₹ | Units | ₹ |
| 1 | UNIT CAPITAL Initial Capital Issued and subscribed: Units of ₹ 10 each fully paid up Outstanding: | 48,616,599.556 | 486,165,996 | 48,616,599.556 | 486,165,996 |
| | Opening Balance New Fund / Plan Offer | 48,616,599.556 - | 486,165,996 | - 48,616,599.556 | - 486,165,996 |
| | Unit Capital at the end of the period | 48,616,599.556 | 486,165,996 | 48,616,599.556 | 486,165,996 |
| | Regular: Growth Plan Regular: Dividend Plan Regular: Quarterly Dividend Plan Direct: Growth Plan Direct: Dividend Plan Direct: Quarterly Dividend Plan | 47,414,250.556 1,202,349.000 - - - | 474,142,506 12,023,490 - - - | 47,414,250.556 1,202,349.000 - - - | 474,142,506 12,023,490 - - - |
| | Unit Capital at the end of the period | 48,616,599.556 | 486,165,996 | 48,616,599.556 | 486,165,996 |
| | | As at 01.07.1 ₹ | | As at 31.03.13 ₹ | 3 |
| 2 | RESERVES & SURPLUS Unit Premium Reserve Opening balance Net premium on issue /redemption of units during the period Closing balance | X . | - | \ \ | - - - |
| | Retained Surplus Opening balance Less: Surplus transferred to Revenue Account Add: Surplus transferred from Revenue Account | | 34,919,213 (34,919,213) 46,332,925 | | - - 34,919,213 |
| | Closing balance Unrealised Appreciation on Investments Opening balance Net change in unrealised appreciation in value of investments transferred (to)/from revenue account | | 46,332,925 | | 34,919,213 |
| | Closing balance | | - 4/ 222 025 | | - |
| | | As at 01.07.1 | | As at 31.03.13 | 34,919,213 3 |
| 3 | CURRENT LIABILITIES & PROVISIONS | ₹ | | ₹ | |
| 3 | CURRENT LIABILITIES & PROVISIONS Sundry creditors Payable for units repurchased / switch out | | 230,116 | | 151,357 - |
| | Distributed income payable | | 93,597 | | - 250 |
| | Other liabilities | | 43,980 367,693 | | 6,250 157,607 |
| | | As at | | As at | |
| | | 01.07.1 ₹ | 3 | 31.03.13 ₹ | 3 |
| , | INVESTMENTS | Cost | Market/Fair value | Cost N | //arket/Fair value |
| 4 | (Refer Note 12 to Schedule 7) Bonds & Debentures Listed or awaiting listing | - | - | - | - |
| | Private placement / unlisted Certificate of Deposits (CD) Units of Mutual Fund | - | - | 518,897,053 | - 518,753,940 - |
| | | - | - | 518,897,053 | 518,753,940 |
| | | As at 01.07.1 ₹ | 3 | As at 31.03.1; ₹ | 3 |
| 5 | OTHER CURRENT ASSETS Balances with banks in current account Contracts for sale of investments Collateralised lending (reverse repurchase transactions) (Reverse | · · | 313,710 530,585,036 | · | 289,748 |
| | Repo) / Collateralised Borrowing and Lending Obligations (CBLO) Outstanding and accrued income Other receivable | | 1,966,360 1,508 | | 2,195,639 3,489 |
| | | | 532,866,614 | | 2,488,876 |



| Schedules | | DSP BlackRock FMP - Series 59 - 12M (DSPBRFMP - Series 59 - 12M) | | | |
|-----------|--------------------------------------------------------------------------------------------------------------------------------------------------------------------|---------------------------------------------------------------------|------------------------------------------|------------------------------------------------|-------------------------------------|
| ped | | As a 08.07 | | As at | |
| Sct | | Units | .13 ₹ | 31.03. Units | ₹ |
| | UNIT CAPITAL Initial Capital Issued and subscribed: Units of ₹ 10 each fully paid up Outstanding: | 49,474,389.221 | 494,743,892 | 49,474,389.221 | 494,743,892 |
| | Opening Balance New Fund / Plan Offer | 49,474,389.221 | 494,743,892 | - 49,474,389.221 | - 494,743,892 |
| | Unit Capital at the end of the period | 49,474,389.221 | 494,743,892 | 49,474,389.221 | 494,743,892 |
| | Regular: Growth Plan Regular: Dividend Plan Regular: Quarterly Dividend Plan Direct: Growth Plan Direct: Dividend Plan | 47,108,344.221 2,366,045.000 - - | 471,083,442 23,660,450 - - - | 47,108,344.221 2,366,045.000 - - - | 471,083,442 23,660,450 - - |
| | Direct: Quarterly Dividend Plan | - | - | - | - |
| | Unit Capital at the end of the period | 49,474,389.221 | 494,743,892 | 49,474,389.221 | 494,743,892 |
| | - | As a 08.07 ₹ | | As at 31.03. ₹ | |
| | RESERVES & SURPLUS Unit Premium Reserve Opening balance Net premium on issue /redemption of units during the period Closing balance | , | - | | - |
| | Retained Surplus Opening balance Less: Surplus transferred to Revenue Account Add: Surplus transferred from Revenue Account | | 33,382,488 (33,382,488) 46,155,531 | | - - 33,382,488 |
| | Closing balance | | 46,155,531 | | 33,382,488 |
| | Unrealised Appreciation on Investments Opening balance | | 363,664 | | - |
| i | Net change in unrealised appreciation in value of investments transferred (to)/from revenue account Closing balance | (363,664) | | 363,66 363,66 | |
| | Closing balance | | 46,155,531 | | 33,746,152 |
| | | As a 08.07 | - | As at 31.03. | |
| 3 | CLIDDENT LIADILITIES & DDOVISIONS | ₹ | | ₹ | |
| | CURRENT LIABILITIES & PROVISIONS Sundry creditors Payable for units repurchased / switch out | | 131,547 | | 104,697 |
| | Distributed income payable | | 184,214 | | - |
| | Other liabilities | | 57,730 373,491 | | 1,000 105,697 |
| | | As a | nt | As at | t , |
| | - | 08.07 ₹ | .13 | 31.03. ₹ | 13 |
| 4 | INVESTMENTS | Cost | Market/Fair value | Cost | Market/Fair value |
| | (Refer Note 12 to Schedule 7) Bonds & Debentures Listed or awaiting listing Private placement / unlisted | - | - | - | - |
| | Certificate of Deposits (CD) Units of Mutual Fund | - | - | 509,160,908 18,259,008 | 508,781,310 18,622,672 |
| | Onits of mutual Fullu | - | - | 527,419,916 | 527,403,982 |
| | | As a | | As at | t |
| | - | 08.07 ₹ | .13 | <u>31.03.</u> ₹ | 13 |
| | OTHER CURRENT ASSETS Balances with banks in current account Contracts for sale of investments Collateralised lending (reverse repurchase transactions) (Reverse | · | 347,069 540,325,845 | | 271,835 - |
| | Repo) / Collateralised Borrowing and Lending Obligations (CBLO) Outstanding and accrued income Other receivable | | 599,894 106 | | 499,009 793 420,122 |
| | Other receivable | | 541,272,914 | | 1,191,759 |

| Schedules | | DSP BlackRock FMP - Series 61 - 12M (DSPBRFMP - Series 61 - 12M) | | | |
|-----------|----------------------------------------------------------------------------------------------------------------------------------------------------------------------------|---------------------------------------------------------------------|------------------------------------------|----------------------------------|-----------------------------------|
| Jed | | As | | As 31.0 | |
| Sc | | Units 25.07 | ₹ | Units | ₹ |
| 1 | UNIT CAPITAL Initial Capital Issued and subscribed: Units of ₹ 10 each fully paid up Outstanding: | 69,405,424.563 | 694,054,246 | 69,405,424.563 | 694,054,246 |
| | Opening Balance | 69,405,424.563 | 694,054,246 | - | - |
| | New Fund / Plan Offer Unit Capital at the end of the period | 69,405,424.563 | 694,054,246 | 69,405,424.563 69,405,424.563 | 694,054,246 694,054,246 |
| | Regular: Growth Plan Regular: Dividend Plan Regular: Quarterly Dividend Plan Direct: Growth Plan | 67,744,237.363 1,661,187.200 | 677,442,374 16,611,872 | 67,744,237.363 1,661,187.200 | 677,442,374 16,611,872 - |
| | Direct: Dividend Plan Direct: Quarterly Dividend Plan | - | _ | - | - |
| | Unit Capital at the end of the period | 69,405,424.563 | 694,054,246 | 69,405,424.563 | 694,054,246 |
| | | As 25.07 ₹ | 7.13 | As 31.0: ₹ | 3.13 |
| 2 | RESERVES & SURPLUS Unit Premium Reserve Opening balance Net premium on issue /redemption of units during the period Closing balance | | - | | - |
| | Retained Surplus Opening balance Less: Surplus transferred to Revenue Account Add: Surplus transferred from Revenue Account | | 42,951,206 (42,951,206) 63,325,963 | | - - 42,951,206 |
| | Closing balance Unrealised Appreciation on Investments Opening balance Net change in unrealised appreciation in value of investments transferred (to)/from revenue account | | 63,325,963 | | 42,951,206 - - |
| | Closing balance | | 63,325,963 | | - 42,951,206 |
| | | As 25.0 | at 7.13 | As 31.0 | at 3.13 |
| 3 | CURRENT LIABILITIES & PROVISIONS Sundry creditors | ₹ | 277,646 | ₹ | 211,357 |
| | Payable for units repurchased / switch out Distributed income payable Other liabilities | | - 129,451 54,397 | | - - 10,650 |
| | | | 461,494 | | 222,007 |
| | | As 25.0 | | As 31.0 | |
| | | ₹ | | ₹ | |
| 4 | INVESTMENTS (Refer Note 12 to Schedule 7) Bonds & Debentures Listed or awaiting listing | Cost | Market/Fair value | Cost | Market/Fair value |
| | Private placement / unlisted Certificate of Deposits (CD) Units of Mutual Fund | - | - | 734,973,709 | 734,203,535 |
| | Sinto Si matadi Fama | - | - | 734,973,709 | 734,203,535 |
| | | As 25.07 ₹ | 7.13 | As 31.0: ₹ | 3.13 |
| 5 | OTHER CURRENT ASSETS Balances with banks in current account Contracts for sale of investments Collateralised lending (reverse repurchase transactions) (Reverse | , | 441,703 | | 324,994 - |
| | Repo) / Collateralised Borrowing and Lending Obligations (CBLO) Outstanding and accrued income Other receivable | | 757,249,587 150,413 - | | 2,694,648 4,282 - |
| | | | 757,841,703 | | 3,023,924 |



| rles | | | DSP BlackRock FMP (DSPBRFMP - Ser | | |
|-----------------------------------------|--------------------------------------------------------------------------------------------------------------------------------------------------------------------------------------------------------------------------------------------------------------------------------------------------------------------------------------------------------------------------------------------------------------------------------------------------------------------------------------------------------------------------------------------------------------------------------------------------------------------------------------------------------------------------------------------------------------------------------------------------------------------------------------------------------------------------------------------------------------------------------------------------------------------------------------------------------------------------------------------------------------------------------------------------------------------------------------------------------------------------------------------------------------------------------------------------------------------------------------------------------------------------------------------------------------------------------------------------------------------------------------------------------------------------------------------------------------------------------------------------------------------------------------------------------------------------------------------------------------------------------------------------------------------------------------------------------------------------------------------------------------------------------------------------------------------------------------------------------------------------------------------------------------------------------------------------------------------------------------------------------------------------------------------------------------------------------------------------------------------------------|--------------------------------------------------------|--------------------------------------------------------|---------------------------------------------------|------------------------------------------|
| Schedules | | As 08.0 | at | As 31.0 | |
| Scl | | Units | 5.13 | Units | 3.13 |
| Init Uni | IT CAPITAL ial Capital Issued and subscribed: ts of ₹ 10 each fully paid up tstanding: | 33,608,364.166 | 336,083,641 | 33,608,364.166 | 336,083,641 |
| Оре | orining Balance w Fund / Plan Offer | 33,608,364.166 - | 336,083,641 | - 33,608,364.166 | 336,083,641 |
| Uni Reg Reg Reg Dire | it Capital at the end of the period gular: Growth Plan gular: Dividend Plan gular: Quarterly Dividend Plan guct: Growth Plan get: Growth Plan get: Dividend Plan | 33,608,364.166 28,710,340.720 4,898,023.446 - | 336,083,641 287,103,407 48,980,234 | 33,608,364.166 28,710,340.720 4,898,023.446 | 336,083,641 287,103,407 48,980,234 |
| Dire | ect: Quarterly Dividend Plan it Capital at the end of the period | 33,608,364.166 | 336,083,641 | 33,608,364.166 | 336,083,641 |
| | · | As 08.00 ₹ | 3.13 | As | at 3.13 |
| Uni Ope Net Clo | SERVES & SURPLUS it Premium Reserve ening balance premium on issue /redemption of units during the period sing balance lained Surplus | | - | | - |
| Ope Less Add Clo Unr Ope | ening balance s: Surplus transferred to Revenue Account d: Surplus transferred from Revenue Account ssing balance realised Appreciation on Investments ening balance | | 19,809,760 (19,809,760) 30,618,101 30,618,101 | | 19,809,760 19,809,760 |
| inve | change in unrealised appreciation in value of estments transferred (to)/from revenue account sing balance | | - | | |
| | | As 08.08 | 3.13 | 31.0 | 19,809,760 at 3.13 |
| Sun Pay | RRENT LIABILITIES & PROVISIONS Idry creditors able for units repurchased / switch out tributed income payable | | 251,204 - 381,688 | · | 80,403 |
| | liabilities | | 132,054 764,946 | | 4,840 85,243 |
| | | As 08.08 ₹ | 3.13 | As 31.0 | |
| 4 INV | 'ESTMENTS | Cost | Market/Fair value | Cost | Market/Fair value |
| Bor L P | fer Note 12 to Schedule 7) nds & Debentures isted or awaiting listing Private placement / unlisted tificate of Deposits (CD) | - | - | - - 354,341,164 | - - 353,888,695 |
| | its of Mutual Fund | - | - | 354,341,164 | 353,888,695 |
| | | As 08.00 | 3.13 | As 31.0 | at 3.13 |
| Bala Cor Col | HER CURRENT ASSETS ances with banks in current account ntracts for sale of investments lateralised lending (reverse repurchase transactions) (Reverse pools) / Collateralised Borrowing and Lending Obligations | ₹ | 666,688 | * | 332,967 |
| (CB Out | (b) / Collateralised Borrowing and Lending Obligations (LO) (Standing and accrued income (Sterover) (Standing and accrued income (St | | 366,426,546 373,454 | | 1,497,026 2,379 257,577 |
| | | | 367,466,688 | | 2,089,949 |



| Schedules | | DSP BlackRock FMP - Series 63 - 12M (DSPBRFMP - Series 63 - 12M) | | | |
|-----------|----------------------------------------------------------------------------------------------------------------------------------------------------------------------------------------------------|---------------------------------------------------------------------|--------------------------------------------------------|---------------------------------------------------|------------------------------------------|
| Jed | | As | | As 31.0 | |
| Scl | | Units | ₹ | Units | ₹ |
| 1 | UNIT CAPITAL Initial Capital Issued and subscribed: Units of ₹ 10 each fully paid up Outstanding: | 37,808,061.788 | 378,080,618 | 37,808,061.788 | 378,080,618 |
| | Opening Balance New Fund / Plan Offer | 37,808,061.788 - | 378,080,618 - | - 37,808,061.788 | - 378,080,618 |
| | Unit Capital at the end of the period Regular: Growth Plan Regular: Dividend Plan Regular: Quarterly Dividend Plan Direct: Growth Plan | 37,808,061.788 28,792,984.055 9,015,077.733 | 378,080,618 287,929,841 90,150,777 | 37,808,061.788 28,792,984.055 9,015,077.733 | 378,080,618 287,929,841 90,150,777 |
| | Direct: Glowth Han Direct: Dividend Plan Direct: Quarterly Dividend Plan Unit Capital at the end of the period | 37,808,061.788 | 378,080,618 | 37,808,061.788 | 378,080,618 |
| | | As 19.0 | 8.13 | | 3.13 |
| 2 | RESERVES & SURPLUS Unit Premium Reserve Opening balance Net premium on issue /redemption of units during the period Closing balance | 3 | - | 3 | - |
| | Retained Surplus Opening balance Less: Surplus transferred to Revenue Account Add: Surplus transferred from Revenue Account Closing balance Unrealised Appreciation on Investments Opening balance | | 20,714,887 (20,714,887) 33,299,664 33,299,664 | | 20,714,887 20,714,887 |
| | Net change in unrealised appreciation in value of investments transferred (to)/from revenue account Closing balance | | - | | _ |
| | | As 19.0 | 8.13 | As 31.0. | 3.13 |
| 3 | CURRENT LIABILITIES & PROVISIONS Sundry creditors Payable for units repurchased / switch out | | 370,802 | | 120,276 |
| | Distributed income payable Other liabilities | | 679,453 256,096 1,306,351 | | 7,070 127,346 |
| | | As 19.0 | 8.13 | As 31.0 ₹ | 3.13 |
| 4 | INVESTMENTS | Cost | Market/Fair value | Cost | Market/Fair value |
| | (Refer Note 12 to Schedule 7) Bonds & Debentures Listed or awaiting listing Private placement / unlisted Certificate of Deposits (CD) | - - - | - | - - 397,734,623 | - - 397,218,850 |
| | Units of Mutual Fund | <u>-</u> | - | 397,734,623 | 397,218,850 |
| | | As 19.0 | 8.13 | As 31.0 | at 3.13 |
| 5 | OTHER CURRENT ASSETS Balances with banks in current account Contracts for sale of investments Collateralised lending (reverse repurchase transactions) (Reverse | *************************************** | 386,633 | ₹ | 304,556 |
| | Repo) / Collateralised Borrowing and Lending Obligations (CBLO) Outstanding and accrued income Other receivable | | 412,184,588 115,412 | | 1,397,225 2,220 |
| | | | 412,686,633 | | 1,704,001 |



| s e e | DSP BlackRock FMP - Series 64 - 12M (DSPBRFMP - Series 64 - 12M) | | | |
|-------------------------------------------------------------------------------------------------------------------------------------------------------------------|---------------------------------------------------------------------|---------------------------------------------------------------|-----------------------------------------|-------------------------------------------|
| Schedules | As at As a 27.08.13 31.03. | | | |
| S | Units | ₹ | Units | ₹ |
| 1 UNIT CAPITAL Initial Capital Issued and subscribed: Units of ₹ 10 each fully paid up Outstanding: | 29,772,731.197 | 297,727,312 | 29,772,731.197 | 297,727,312 |
| Opening Balance New Fund / Plan Offer Unit Capital at the end of the period | 29,772,731.197 - 29,772,731.197 | 297,727,312 - 297,727,312 | 29,772,731.197 29,772,731.197 | 297,727,312 297,727,312 |
| Regular: Growth Plan Regular: Dividend Plan Regular: Quarterly Dividend Plan Direct: Growth Plan | 28,576,856.097 1,195,875.100 | 285,768,561 11,958,751 - | 28,576,856.097 1,195,875.100 | 285,768,561 11,958,751 - |
| Direct: Dividend Plan Direct: Quarterly Dividend Plan Unit Capital at the end of the period | 29,772,731.197 | 297,727,312 | 29,772,731.197 | 297,727,312 |
| | As a 27.08 ₹ | 3.13 | As a 31.03 ₹ | · |
| 2 RESERVES & SURPLUS Unit Premium Reserve Opening balance Net premium on issue /redemption of units during the period Closing balance | (| - | 、 | - - - |
| Retained Surplus Opening balance Less: Surplus transferred to Revenue Account Add: Surplus transferred from Revenue Account Closing balance | | 15,677,754 (15,677,754) 26,812,826 26,812,826 | | - - 15,677,754 15,677,754 |
| Unrealised Appreciation on Investments Opening balance Net change in unrealised appreciation in value of | | 732 | | |
| invest drainge in differentiated application in value of investments transferred (to)/from revenue account Closing balance | (732) | | | 732 732 |
| | Λο. | 26,812,826 | Λο. ο | 15,678,486 |
| | As a 27.08 ₹ | | As a 31.03 ₹ | |
| 3 CURRENT LIABILITIES & PROVISIONS Sundry creditors Payable for units repurchased / switch out | | 297,070 | | 106,632 |
| Distributed income payable Other liabilities | | 93,092 56,965 | | 9,780 |
| | As at 27.08.13 | | | |
| | ₹ | Market/Fair value | Cost | Market/Fair value |
| 4 INVESTMENTS (Refer Note 12 to Schedule 7) Bonds & Debentures Listed or awaiting listing Private placement / unlisted | | - | | |
| Certificate of Deposits (CD) Units of Mutual Fund | - | - | 310,305,876 3,000,000 | 309,894,505 3,000,732 |
| | As a 27.08 | | 313,305,876 As a 31.03 ₹ | |
| 5 OTHER CURRENT ASSETS Balances with banks in current account Contracts for sale of investments Collateralised lending (reverse repurchase transactions) (Reverse | ₹ | 387,265 | ₹ | 327,092 |
| Repo) / Collateralised Borrowing and Lending Obligations (CBLO) Outstanding and accrued income Other receivable | | 324,509,315 90,685 | | 299,405 476 |
| | | 324,987,265 | - | 626,973 |



| Schedules | | DSP BlackRock FMP - Series 66 - 12M (DSPBRFMP - Series 66 - 12M) | | | |
|----------------------------------|-------------------------------------------------------------------------------------------------------------------------------------------------------------|---------------------------------------------------------------------|------------------------------------------|-----------------------------------------|------------------------------------|
| Jed | | As at | | As at | |
| Sch | | 10.09. Units | ₹ | 31.03. Units | ₹ |
| In Ur | NIT CAPITAL itial Capital Issued and subscribed: inits of ₹ 10 each fully paid up jutstanding: | 90,060,711.983 | 900,607,119 | 90,060,711.983 | 900,607,119 |
| | pening Balance | 90,060,711.983 | 900,607,119 | - | - |
| | ew Fund / Plan Offer | - | - | 90,060,711.983 | 900,607,119 |
| | Init Capital at the end of the period equiar: Growth Plan | 90,060,711.983 87,813,034.941 | 900,607,119 878,130,349 | 90,060,711.983 87,813,034.941 | 900,607,119 878,130,349 |
| Re Re Di Di | egular: Dividend Plan egular: Quarterly Dividend Plan irect: Growth Plan irect: Dividend Plan | 2,247,677.042 | 22,476,770 | 2,247,677.042 | 22,476,770 - - - |
| | irect: Quarterly Dividend Plan Init Capital at the end of the period | 90,060,711.983 | 900,607,119 | 90,060,711.983 | 900,607,119 |
| | sapital at the one of the period | As at 10.09. | | As at 31.03. | |
| Ur Or Ne | ESERVES & SURPLUS Init Premium Reserve Ipening balance et premium on issue /redemption of units during the period losing balance | ₹ | - | ₹ | - |
| Re O _l Le Ac | etained Surplus pening balance ess: Surplus transferred to Revenue Account dd: Surplus transferred from Revenue Account | | 45,325,036 (45,325,036) 82,405,937 | | - - 45,325,036 |
| U | losing balance Inrealised Appreciation on Investments Opening balance | | 82,405,937 154,720 | | 45,325,036 |
| Ne in | et change in unrealised appreciation in value of exestments transferred (to)/from revenue account | | (154,720) | | 154,720 |
| CI | losing balance | | 82,405,937 | | 154,720 45,479,756 |
| | | As at | | As at | |
| | | 10.09. | 13 | 31.03. | 13 |
| Su | URRENT LIABILITIES & PROVISIONS undry creditors | ₹ | 689,735 | ₹ | 146,468 |
| Di | ayable for units repurchased / switch out istributed income payable other liabilities | | - 173,705 107,323 | | - - 1,500 |
| | dier liabilities | | 970,763 | | 147,968 |
| | | As at | | As at | |
| | | 10.09. ⁻ | 13 | 31.03. [·] | 13 |
| (R | NVESTMENTS Refer Note 12 to Schedule 7) onds & Debentures | Cost | Market/Fair value | Cost | Market/Fair value |
| Ce | Listed or awaiting listing Private placement / unlisted ertificate of Deposits (CD) nits of Mutual Fund | - | - | 936,559,008 7,768,309 | - - 935,081,960 7,923,029 |
| | 5 | - | - | 944,327,317 | 943,004,989 |
| | | As at 10.09. | | As at 31.03. | |
| Ba Co Co | THER CURRENT ASSETS alances with banks in current account ontracts for sale of investments ollateralised lending (reverse repurchase transactions) (Reverse | ₹ | 783,819 | ₹ | 320,719 - |
| (C Oi | epo) / Collateralised Borrowing and Lending Obligations BLO) juststanding and accrued income ither receivable | | 982,924,243 275,757 | | 2,495,044 3,965 410,126 |
| | | | 983,983,819 | | 3,229,854 |



| Schedules | | | DSP BlackRock FMP (DSPBRFMP - Se | | |
|-----------|----------------------------------------------------------------------------------------------------------------------------------------------------------------------------|------------------------------------------------|------------------------------------------|------------------------------------------------|------------------------------------------|
|)ed | | | at | As | |
| Sch | | 03.1 Units | 0.13 | 31.0 Units | 3.13 ₹ |
| 1 | UNIT CAPITAL Initial Capital Issued and subscribed: Units of ₹ 10 each fully paid up Outstanding: | 45,302,552.618 | 453,025,527 | 45,302,552.618 | 453,025,527 |
| | Opening Balance New Fund / Plan Offer | 45,302,552.618 - | 453,025,527 | - 45,302,552.618 | - 453,025,527 |
| | Unit Capital at the end of the period | 45,302,552.618 | 453,025,527 | 45,302,552.618 | 453,025,527 |
| | Regular: Growth Plan Regular: Dividend Plan Regular: Quarterly Dividend Plan Direct: Growth Plan Direct: Dividend Plan | 42,075,066.868 3,227,485.750 - - - | 420,750,669 32,274,858 - - - | 42,075,066.868 3,227,485.750 - - - | 420,750,669 32,274,858 - - - |
| | Direct: Quarterly Dividend Plan | - | - | - | - |
| | Unit Capital at the end of the period | 45,302,552.618 | 453,025,527 at | 45,302,552.618 As | 453,025,527 |
| | | 03.1 | 0.13 | | 3.13 |
| 2 | RESERVES & SURPLUS Unit Premium Reserve Opening balance Net premium on issue /redemption of units during the period Closing balance | • | - | | - - |
| | Retained Surplus Opening balance Less: Surplus transferred to Revenue Account Add: Surplus transferred from Revenue Account | | 19,258,294 (19,258,294) 40,064,476 | | - - 19,258,294 |
| | Closing balance Unrealised Appreciation on Investments Opening balance Net change in unrealised appreciation in value of investments transferred (to)/from revenue account | | 40,064,476 | | 19,258,294 - - |
| | Closing balance | | 40,064,476 | | - 19,258,294 |
| | | | at 0.13 | As 31.0 | at |
| | | | 5.13 F | ₹ | |
| 3 | CURRENT LIABILITIES & PROVISIONS Sundry creditors | | 160,671 | | 126,845 |
| | Payable for units repurchased / switch out Distributed income payable Other liabilities | | 251,151 90,678 | | - - 5,720 |
| | o their had mitted | | 502,500 | | 132,565 |
| | | As 03.1 | 0.13 | As 31.0 | |
| | | Cost | Market/Fair value | Cost | Market/Fair value |
| 4 | INVESTMENTS (Refer Note 12 to Schedule 7) Bonds & Debentures Listed or awaiting listing | - | - | - | - |
| | Private placement / unlisted Certificate of Deposits (CD) Units of Mutual Fund | - | - | - 470,791,545 - | - 469,772,590 - |
| | S. Matauri and | - | - | 470,791,545 | 469,772,590 |
| | | As 03.1 | 0.13 | 31.0 | |
| 5 | OTHER CURRENT ASSETS Balances with banks in current account Contracts for sale of investments Collateralised lending (reverse repurchase transactions) (Reverse | • | 392,503 | Ę | 344,707 |
| | Repo) / Collateralised Borrowing and Lending Obligations (CBLO) Outstanding and accrued income Other receivable | | 493,072,342 127,658 - | | 2,295,441 3,648 - |
| | | | 493,592,503 | | 2,643,796 |



| rles | | | DSP BlackRock FMP (DSPBRFMP - Se | | |
|-----------|------------------------------------------------------------------------------------------------------------------------------------------------------------------|----------------------------------------------------|--------------------------------------------|----------------------------------------------------|-------------------------------------------------|
| Schedules | | | at | | at 3.13 |
| Scl | | Units | 2.13 ₹ | Units | 3.13 ₹ |
| 1 | UNIT CAPITAL Initial Capital Issued and subscribed: Units of ₹ 10 each fully paid up Outstanding: | 164,467,032.986 | 1,644,670,330 | 164,467,032.986 | 1,644,670,330 |
| | Opening Balance New Fund / Plan Offer | 164,467,032.986 | 1,644,670,330 | - 164,467,032.986 | - 1,644,670,330 |
| | Unit Capital at the end of the period | 164,467,032.986 | 1,644,670,330 | 164,467,032.986 | 1,644,670,330 |
| | Regular: Growth Plan Regular: Dividend Plan Regular: Quarterly Dividend Plan Direct: Growth Plan Direct: Dividend Plan | 148,086,459.986 1,235,583.000 15,144,990.000 | 1,480,864,600 12,355,830 151,449,900 | 148,086,459.986 1,235,583.000 15,144,990.000 | 1,480,864,600 12,355,830 151,449,900 - |
| | Direct: Quarterly Dividend Plan | - | - | - - | |
| | Unit Capital at the end of the period | | 1,644,670,330 at 2.13 | | 1,644,670,330 at 3.13 |
| | | | 2.13 | | 3.13 { |
| 2 | RESERVES & SURPLUS Unit Premium Reserve Opening balance Net premium on issue /redemption of units during the period | | - | | - |
| | Closing balance Retained Surplus Opening balance Less: Surplus transferred to Revenue Account | | 40,408,660 (40,408,660) | | |
| | Add: Surplus transferred from Revenue Account Closing balance | | 142,122,576 142,122,576 | | 40,408,660 40,408,660 |
| | Unrealised Appreciation on Investments Opening balance Net change in unrealised appreciation in value of | | 854 | | - |
| | investments transferred (to)/from revenue account Closing balance | | (854) | | 854 854 |
| | orosing balance | | 142,122,576 | | 40,409,514 |
| | | | at 2.13 | | at 3.13 |
| | CURRENT LIABILITIES & PROVISIONS | | F | | * |
| 3 | CURRENT LIABILITIES & PROVISIONS Sundry creditors Payable for units repurchased / switch out | | 401,847 | | 264,802 |
| | Distributed income payable Other liabilities | | 1,227,064 | | 14.000 |
| | Other liabilities | | 423,178 2,052,089 | | 14,900 279,702 |
| | | | at 2.13 | | at 3.13 |
| | | | Market/Fair value | Cost | |
| 4 | INVESTMENTS (Refer Note 12 to Schedule 7) Bonds & Debentures Listed or awaiting listing | - | warket/Tail Value | - | Warket/Tull Value |
| | Private placement / unlisted Certificate of Deposits (CD) | - | - | 1,685,068,933 | 1,681,220,825 |
| | Units of Mutual Fund | <u>-</u> | | 3,500,000 1,688,568,933 | 3,500,854 1,684,721,679 |
| | | | 2.13 | As 31.0 | at 3.13 |
| 5 | OTHER CURRENT ASSETS Balances with banks in current account Contracts for sale of investments Collatoralized leading (reverse repurchase transactions) (Reverse | • | 367,777 1,787,977,218 | ţ | ₹ 337,986 - |
| | Collateralised lending (reverse repurchase transactions) (Reverse Repo) / Collateralised Borrowing and Lending Obligations (CBLO) Outstanding and accrued income | | 499,895 105 | | 299,405 476 |
| | Other receivable | | 1,788,844,995 | | 637,867 |



| Schedules | | | DSP BlackRock FMP - (DSPBRFMP - Ser | ies 82 - 12M) | |
|-----------|-----------------------------------------------------------------------------------------------------------------------------------------------------------------------------------------------------|--------------------------------------------|----------------------------------------|--------------------------------------------|--------------------------------------|
| Je l | | As | | As a | |
| Sc | | Units 19.1 | 2.13 ₹ | Units 31.03 | ₹ |
| 1 | UNIT CAPITAL Initial Capital Issued and subscribed: Units of ₹ 10 each fully paid up Outstanding: | 171,531,420.846 | 1,715,314,208 | 171,531,420.846 | 1,715,314,208 |
| | Opening Balance New Fund / Plan Offer | 171,531,420.846 - | 1,715,314,208 | - 171,531,420.846 | - 1,715,314,208 |
| İ | Unit Capital at the end of the period | 171,531,420.846 | 1,715,314,208 | 171,531,420.846 | 1,715,314,208 |
| | Regular: Growth Plan | 146,118,650.246 | 1,461,186,502 | 146,118,650.246 | 1,461,186,502 |
| | Regular: Dividend Plan Regular: Quarterly Dividend Plan Direct: Growth Plan Direct: Dividend Plan | 10,313,280.600 15,099,490.000 - - | 103,132,806 150,994,900 - - | 10,313,280.600 15,099,490.000 - - | 103,132,806 150,994,900 - - |
| | Direct: Quarterly Dividend Plan | - | - 4 745 044 000 | - 474 504 400 044 | - |
| | Unit Capital at the end of the period | 171,531,420.846 As | 1,715,314,208 at | 171,531,420.846 As a | 1,715,314,208 at |
| | | 19.1: | 2.13 | 31.03 | .13 |
| 2 | RESERVES & SURPLUS Unit Premium Reserve Opening balance Net premium on issue /redemption of units during the period Closing balance Retained Surplus | ₹ | - | ₹ | - - - |
| | Opening balance | | 40,938,677 | | - |
| | Less: Surplus transferred to Revenue Account Add: Surplus transferred from Revenue Account | | (40,938,677) 148,269,149 | | - 40,938,677 |
| | Closing balance | | 148,269,149 | 40,938,67 | |
| | Unrealised Appreciation on Investments Opening balance | | 100,023 | - | |
| | Net change in unrealised appreciation in value of investments transferred (to)/from revenue account | | (100,023) | | 100,023 |
| | Closing balance | | - | | 100,023 |
| | | As | 148,269,149 | As a | 41,038,700 at |
| | | 19.1 | | 31.03 | |
| 3 | CURRENT LIABILITIES & PROVISIONS | ₹ | | ₹ | |
| 3 | Sundry creditors Payable for units repurchased / switch out | | 159,603 | | 152,023 - |
| | Distributed income payable | | 1,897,966 | | - |
| | Other liabilities | | 646,270 2,703,839 | | 2,470 154,493 |
| | | As | | As a | |
| | | 19.1 | | 31.03 | .13 |
| | | Cost | Market/Fair value | ₹ | Market/Fair value |
| 4 | INVESTMENTS (Refer Note 12 to Schedule 7) Bonds & Debentures Listed or awaiting listing Private placement / unlisted | - | - | - | - |
| | Certificate of Deposits (CD) | - | - | 1,752,162,364 | 1,749,186,240 |
| | Units of Mutual Fund | - | - | 5,022,011 | 5,122,033 |
| | | As | at - | 1,757,184,375 As a | 1,754,308,273 at |
| | | 19.1 | 2.13 | 31.03 | |
| 5 | OTHER CURRENT ASSETS | ₹ | | ₹ | |
| | Balances with banks in current account Contracts for sale of investments Collateralised lending (reverse repurchase transactions) (Reverse Repo) / Collateralised Borrowing and Lending Obligations | | 334,410 1,865,452,786 | | 364,696 - |
| | (CBLO) Outstanding and accrued income Other receivable | | 499,880 120 - | | 1,397,225 2,220 434,987 |
| | | | 1,866,287,196 | | 2,199,128 |

| tules | | DSP BlackRock FMP - (DSPBRFMP - Ser | | | |
|-------------------------------------------------------------------------------------------------------------------------------------------------------------------|--------------------------------|----------------------------------------|------------------------------------|---------------------------------|--|
| Schedules | As 20.0 | | As 31.03 | | |
| | Units | ₹ | Units | ₹ | |
| 1 UNIT CAPITAL Initial Capital Issued and subscribed: Units of ₹ 10 each fully paid up Outstanding: | 610,383,809.425 | 6,103,838,095 | 610,383,809.425 | 6,103,838,095 | |
| Opening Balance | 610,383,809.425 | 6,103,838,095 | - | - | |
| New Fund / Plan Offer Unit Capital at the end of the period | 610,383,809.425 | 6,103,838,095 | 610,383,809.425 610,383,809.425 | 6,103,838,095 6,103,838,095 | |
| Regular: Growth Plan | 251,781,377.003 | 2,517,813,770 | 251,781,377.003 | 2,517,813,770 | |
| Regular: Dividend Plan Regular: Quarterly Dividend Plan | 363,509.725 79,990.000 | 3,635,097 799,900 | 363,509.725 79.990.000 | 3,635,097 799,900 | |
| Direct: Growth Plan | 357,888,678.759 | 3,578,886,788 | 357,888,678.759 | 3,578,886,788 | |
| Direct: Dividend Plan | 127,472.678 | 1,274,727 | 127,472.678 | 1,274,727 | |
| Direct: Quarterly Dividend Plan Unit Capital at the end of the period | 142,781.260 610,383,809.425 | 1,427,813 6,103,838,095 | 142,781.260 610,383,809.425 | 1,427,813 6,103,838,095 | |
| | As | at | As | at | |
| | 20.0 | | 31.03 ₹ | | |
| 2 RESERVES & SURPLUS Unit Premium Reserve Opening balance Net premium on issue/redemption of units during the period Closing balance | | - | | - - - | |
| Retained Surplus | | | | | |
| Opening balance Less: Surplus transferred to Revenue Account | | 67,205,047 (67,205,047) | | - | |
| Add: Surplus transferred from Revenue Account | | 571,177,748 | | 67,205,047 | |
| Closing balance | | 571,177,748 | | 67,205,047 | |
| Unrealised Appreciation on Investments Opening balance Net change in unrealised appreciation in value of | | 20,749,035 | | - | |
| investments transferred (to)/from revenue account Closing balance | | (20,749,035) | | 20,749,035 20,749,035 | |
| orosing balance | | 571,177,748 | | 87,954,082 | |
| | As 20.0 | | As 31.0 | | |
| | ₹ | | ₹ | | |
| 3 CURRENT LIABILITIES & PROVISIONS Sundry creditors Payable for units repurchased / switch out | | 580,757 | | 1,466,034 | |
| Distributed income payable | 55,456 | | 444.25 | | |
| Other liabilities | | 21,220 657,433 | 111,350 1.577.384 | | |
| | As | at | As at | | |
| | 20.0 | | 31.03 ₹ | | |
| A INVESTMENTS | Cost | Market/Fair value | Cost | Market/Fair value | |
| 4 INVESTMENTS (Refer Note 12 to Schedule 7) Bonds & Debentures Listed or awaiting listing Private placement / unlisted | _ | - | - | - | |
| Certificate of Deposits (CD) | - | - | 6,168,740,147 | 6,189,488,328 | |
| Units of Mutual Fund | - | - | 3,500,000 | 3,500,854 | |
| | As | at - | 6,172,240,147 As | 6,192,989,182 at | |
| | 20.0 | 2.14 | 31.03 | 3.13 | |
| 5 OTHER CURRENT ASSETS Balances with banks in current account Contracts for sale of investments Collateralised lending (reverse repurchase transactions) (Reverse | ₹ | 836,025 4,000,937,251 | ₹ | 280,418 | |
| Repo) / Collateralised Borrowing and Lending Obligations (CBLO) Outstanding and accrued income Other receivable | | 2,673,311,568 588,432 | | 99,802 159 | |
| Other receivable | | 6,675,673,276 | | 380,379 | |



| Schedules | | | DSP BlackRock FMP (DSPBRFMP - Se | ries 85 - 3M) | |
|-----------|------------------------------------------------------------------------------------------------------------------------------------------------------------------|-------------------------------------------------------|-----------------------------------------------|-------------------------------------------------------|-----------------------------------------------|
| hed | | As 15.0 | | As : 31.03 | |
| Sc | | Units | ₹ | Units | ₹ |
| 1 | UNIT CAPITAL Initial Capital Issued and subscribed: Units of ₹ 10 each fully paid up Outstanding: | 22,845,877.070 | 228,458,771 | 22,845,877.070 | 228,458,771 |
| | Opening Balance New Fund / Plan Offer | 22,845,877.070 | 228,458,771 | 22,845,877.070 | 228,458,771 |
| | Unit Capital at the end of the period Regular: Growth Plan | 22,845,877.070 732,481.344 | 228,458,771 7,324,813 | 22,845,877.070 732,481.344 | 228,458,771 7,324,813 |
| | Regular: Dividend Plan Regular: Quarterly Dividend Plan Direct: Growth Plan | 15,499,843.970 150,000.000 534,413.861 | 154,998,440 1,500,000 5,344,139 | 15,499,843.970 150,000.000 534,413.861 | 154,998,440 1,500,000 5,344,139 |
| | Direct: Dividend Plan Direct: Quarterly Dividend Plan Unit Capital at the end of the period | 889,137.895 5,040,000.000 22,845,877.070 | 8,891,379 50,400,000 228,458,771 | 889,137.895 5,040,000.000 22,845,877.070 | 8,891,379 50,400,000 228,458,771 |
| | onit capital at the end of the period | As 15.0 | at 5.13 | As 31.03 | at 3.13 |
| 2 | RESERVES & SURPLUS Unit Premium Reserve Opening balance | ₹ | | ₹ | |
| | Net premium on issue/redemption of units during the period Closing balance Retained Surplus | | - | | - |
| | Opening balance Less: Surplus transferred to Revenue Account Add: Surplus transferred from Revenue Account | | 2,547,504 (2,547,504) 280,246 | | - - 2,547,504 |
| | Closing balance Unrealised Appreciation on Investments Opening balance | | 280,246 96,311 | | 2,547,504 |
| | Net change in unrealised appreciation in value of investments transferred (to)/from revenue account Closing balance | | (96,311) | | 96,311 96,311 |
| | Closing balance | As | 280,246 at | As | 2,643,815 |
| | | 15.0! ₹ | | 31.03 ₹ | |
| 3 | CURRENT LIABILITIES & PROVISIONS Sundry creditors Payable for units repurchased / switch out | , | 111,515 | ` | 30,270 |
| | Distributed income payable Other liabilities | | 3,842,323 937,143 | | 980 31 350 |
| | | As | 4,890,981 at | As | 31,250 at |
| | | 15.0! ₹ | : | 31.03 ₹ | |
| 4 | INVESTMENTS (Refer Note 12 to Schedule 7) Bonds & Debentures | Cost | Market/Fair value | Cost | Market/Fair value |
| | Listed or awaiting listing Private placement / unlisted Certificate of Deposits (CD) Units of Mutual Fund | - - - | - | - 227,448,040 3,000,000 | - - 227,543,620 3,000,732 |
| | onito or indical Falla | - - As | | 230,448,040 As | 230,544,352 at |
| | | 15.0! ₹ | | 31.03 ₹ | |
| 5 | OTHER CURRENT ASSETS Balances with banks in current account Contracts for sale of investments Collateralised lending (reverse repurchase transactions) (Reverse | | 272,812 230,057,186 | | 289,603 |
| | Repo) / Collateralised Borrowing and Lending Obligations (CBLO) Outstanding and accrued income Other receivable | | 3,299,355 645 | | 299,405 476 |
| | Other receivable | | 233,629,998 | | - 589,484 |



| Schedules | | | DSP BlackRock FMP (DSPBRFMP - Sei | ries 86 - 12M) | | |
|-----------|--------------------------------------------------------------------------------------------------------------------------------------------------------------------------------------------------------------------------|------------------------------------------------------------------------------------|-------------------------------------------------------------------------|------------------------------------------------------------------------------------|-------------------------------------------------------------------------|--|
| hed | | As 03.0 | | As 31.0 | | |
| Sc | | Units | ₹ | Units | ₹ | |
| 1 | UNIT CAPITAL Initial Capital Issued and subscribed: Units of ₹ 10 each fully paid up Outstanding: | 462,236,998.474 | 4,622,369,985 | 462,236,998.474 | 4,622,369,985 | |
| | Opening Balance New Fund / Plan Offer | 462,236,998.474 | 4,622,369,985 | 462,236,998.474 | 4,622,369,985 | |
| | Unit Capital at the end of the period Regular: Growth Plan Regular: Dividend Plan Regular: Quarterly Dividend Plan Direct: Growth Plan | 462,236,998.474 145,832,109.566 328,074.000 50,500.000 316,014,314.908 | 4,622,369,985 1,458,321,096 3,280,740 505,000 3,160,143,149 | 462,236,998.474 145,832,109.566 328,074.000 50,500.000 316,014,314.908 | 4,622,369,985 1,458,321,096 3,280,740 505,000 3,160,143,149 | |
| | Direct: Dividend Plan Direct: Quarterly Dividend Plan Unit Capital at the end of the period | 10,000.000 2,000.000 | 100,000 20,000 4,622,369,985 | 10,000.000 2,000.000 | 100,000 20,000 4,622,369,985 | |
| | onit Capital at the end of the period | | at 3.14 | 462,236,998.474 As 31.0: | at 3.13 | |
| 2 | RESERVES & SURPLUS Unit Premium Reserve Opening balance Net premium on issue/redemption of units during the period Closing balance | | - - | | - - - | |
| | Retained Surplus Opening balance Less: Surplus transferred to Revenue Account Add: Surplus transferred from Revenue Account Closing balance | | 38,988,940 (38,988,940) 436,167,903 436,167,903 | | - - 38,988,940 38,988,940 | |
| | Unrealised Appreciation on Investments Opening balance Net change in unrealised appreciation in value of | | 13,618,794 | - | | |
| | investments transferred (to)/from revenue account Closing balance | | (13,618,794) | 13,618,794 13,618,794 | | |
| | | As | 436,167,903 at | As | 52,607,734 at | |
| | | 03.0 | | 31.0: ₹ | | |
| 3 | CURRENT LIABILITIES & PROVISIONS Sundry creditors Payable for units repurchased / switch out | | 1,275,000 | | 639,668 - | |
| | Distributed income payable Other liabilities | | 30,271 48,576 | | - 43,500 | |
| | | As 03.0 | | As at 31.03.13 | | |
| | | ₹ | F | ₹ | : | |
| 4 | INVESTMENTS (Refer Note 12 to Schedule 7) Bonds & Debentures Listed or awaiting listing | Cost | Market/Fair value | Cost | Market/Fair value | |
| | Private placement / unlisted Certificate of Deposits (CD) Units of Mutual Fund | - | - | - 4,659,638,146 | - 4,673,256,940 | |
| | onits of mutual Fund | - | - | 4,659,638,146 | 4,673,256,940 | |
| | | As 03.0 | | As 31.03 ₹ | 3.13 | |
| 5 | OTHER CURRENT ASSETS Balances with banks in current account Contracts for sale of investments Collateralised lending (reverse repurchase transactions) (Reverse Repo) / Collateralised Borrowing and Lending Obligations | | 1,297,335 244,907,287 | | 304,780 - | |
| | (CBLO) Outstanding and accrued income Other receivable | | 4,810,202,075 997,925 2,487,113 | | 2,095,837 3,330 - | |
| | | <u> </u> | 5,059,891,735 | | 2,403,947 | |



| Schedules | | | DSP BlackRock FMP (DSPBRFMP - Ser | ies 87 - 12M) | |
|-----------|-----------------------------------------------------------------------------------------------------------------------------------------------------------------|-----------------------------------------|--------------------------------------|-----------------------------------------|------------------------------------|
| hed | | As 10.03 | | As at 31.03. | |
| S | | Units | ₹ | Units | ₹ |
| 1 | UNIT CAPITAL Initial Capital Issued and subscribed: Units of ₹ 10 each fully paid up Outstanding: | 549,091,568.616 | 5,490,915,686 | 549,091,568.616 | 5,490,915,686 |
| | Opening Balance New Fund / Plan Offer | 549,091,568.616 | 5,490,915,686 | 549,091,568.616 | 5,490,915,686 |
| | Unit Capital at the end of the period | 549,091,568.616 | 5,490,915,686 | 549,091,568.616 | 5,490,915,686 |
| | Regular: Growth Plan | 193,273,043.163 | 1,932,730,432 | 193,273,043.163 | 1,932,730,432 |
| | Regular: Dividend Plan Regular: Quarterly Dividend Plan | 145,481.344 44,000.000 | 1,454,813 440,000 | 145,481.344 44,000.000 | 1,454,813 440,000 |
| | Direct: Growth Plan | 348,539,926.889 | 3,485,399,269 | 348,539,926.889 | 3,485,399,269 |
| | Direct: Dividend Plan | 55,000.000 | 550,000 | 55,000.000 | 550,000 |
| | Direct: Quarterly Dividend Plan Unit Capital at the end of the period | 7,034,117.220 549,091,568.616 | 70,341,172 5,490,915,686 | 7,034,117.220 549,091,568.616 | 70,341,172 5,490,915,686 |
| | ornit Capital at the end of the period | As | at | As at | |
| | | 10.03 | | 31.03. ⁻ | 13 |
| 2 | RESERVES & SURPLUS Unit Premium Reserve Opening balance Net premium on issue/redemption of units during the period | | - | | - |
| | Closing balance Retained Surplus | | 25 402 544 | | - |
| | Opening balance Less: Surplus transferred to Revenue Account | | 36,482,514 (36,482,514) | | - |
| | Add: Surplus transferred from Revenue Account | | 516,248,393 | | 36,482,514 |
| | Closing balance | 516,248,393 | | 36,482,514 | |
| | Unrealised Appreciation on Investments Opening balance | 16,785,796 | | | - |
| | Net change in unrealised appreciation in value of investments transferred (to)/from revenue account | | (16,785,796) | | 16,785,796 |
| | Closing balance | | 516,248,393 | | 16,785,796 53,268,310 |
| | | As | at | As at | |
| | | 10.03 | | 31.03. ⁻ | 13 |
| 3 | CURRENT LIABILITIES & PROVISIONS Sundry creditors | ` | 1,615,789 | ` | 618,340 |
| | Payable for units repurchased / switch out Distributed income payable | | 544,101 | | - |
| | Other liabilities | | 185,399 | | 22,540 |
| | | Λ- | 2,345,289 | ۸۱ | 640,880 |
| | | As 10.03 | | As at 31.03. | |
| | | ₹ | Market/Fair value | ₹ | Market/Fair value |
| 4 | INVESTMENTS (Refer Note 12 to Schedule 7) Bonds & Debentures Listed or awaiting listing | - | war keer all value | - | - |
| | Private placement / unlisted Certificate of Deposits (CD) | - - | - | 5,525,158,946 | - 5,541,944,743 |
| | Units of Mutual Fund | - | - | 5,525,158,946 | 5,541,944,743 |
| | | As | | As at | |
| | | 10.03 | | 31.03. ⁻ | 13 |
| 5 | OTHER CURRENT ASSETS Balances with banks in current account Contracts for sale of investments Collateralised lending (reverse repurchase transactions) (Reverse | , | 316,778 5,997,993,007 | | 381,124 - |
| | Repo) / Collateralised Borrowing and Lending Obligations (CBLO) Outstanding and accrued income | | 9,497,879 2,121 | | 2,495,044 3,965 |
| | Other receivable | | 1,699,583 6,009,509,368 | | 2,880,133 |
| | 1 | | 0,007,507,508 | | 2,000,133 |



| Schedules | | | DSP BlackRock FMP (DSPBRFMP - Ser | ries 90 - 12M) | |
|-----------|---------------------------------------------------------------------------------------------------------------------------------------------------------------------------------------------------------------------------|---------------------------------------------------------------------------------------------------|-----------------------------------------------------------------------------------|---------------------------------------------------------------------------------------------------|-----------------------------------------------------------------------------------|
| Jed | | As at 24.03.14 | | As | |
| S | | Units 24.0 | 3.14 ₹ | Units 31.0 | 3.13 |
| 1 | UNIT CAPITAL Initial Capital Issued and subscribed: Units of ₹ 10 each fully paid up Outstanding: | 311,749,715.376 | 3,117,497,154 | 311,749,715.376 | 3,117,497,154 |
| | Opening Balance New Fund / Plan Offer | 311,749,715.376 | 3,117,497,154 | - 311,749,715.376 | - 3,117,497,154 |
| | Unit Capital at the end of the period Regular: Growth Plan Regular: Dividend Plan Regular: Quarterly Dividend Plan Direct: Growth Plan Direct: Dividend Plan Direct: Quarterly Dividend Plan | 311,749,715.376 42,932,321.592 39,000.000 2,990.000 243,737,903.784 25,037,500.000 | 3,117,497,154 429,323,216 390,000 29,900 2,437,379,038 250,375,000 | 311,749,715.376 42,932,321.592 39,000.000 2,990.000 243,737,903.784 25,037,500.000 | 3,117,497,154 429,323,216 390,000 29,900 2,437,379,038 250,375,000 |
| | Unit Capital at the end of the period | 311,749,715.376 | 3,117,497,154 | 311,749,715.376 | 3,117,497,154 |
| | | As 24.0 | 3.14 | As 31.0 ₹ | 3.13 |
| 2 | RESERVES & SURPLUS Unit Premium Reserve Opening balance Net premium on issue/redemption of units during the period Closing balance Retained Surplus | * | - | * | - - - |
| | Opening balance Less: Surplus transferred to Revenue Account Add: Surplus transferred from Revenue Account Closing balance | | 7,876,411 (7,876,411) 256,738,242 256,738,242 | | - - 7,876,411 7,876,411 |
| | Unrealised Appreciation on Investments Opening balance Net change in unrealised appreciation in value of investments transferred (to)/from revenue account | | 1,221 | | - 1,221 |
| | Closing balance | | 256,738,242 | | 1,221 7,877,632 |
| | | As 24.0 | at 3.14 | As 31.0 | at 3.13 |
| 3 | CURRENT LIABILITIES & PROVISIONS Sundry creditors Payable for units repurchased / switch out Distributed income payable | ₹ | 799,194 - 16,793,440 | ₹ | 198,328 |
| | Other liabilities | | 5,708,327 23,300,961 | | 212,821 411,149 |
| | | As at 24.03.14 | | As at 31.03.13 | |
| | | Cost | Market/Fair value | Cost | Market/Fair value |
| 4 | INVESTMENTS (Refer Note 12 to Schedule 7) Bonds & Debentures Listed or awaiting listing Private placement / unlisted | - - | - | - | - |
| | Certificate of Deposits (CD) Units of Mutual Fund | - | - | 3,120,849,407 5,000,000 | 3,120,107,770 5,001,221 |
| | | - As | | 3,125,849,407 As | |
| | | 24.0 | | 31.0 ₹ | |
| 5 | OTHER CURRENT ASSETS Balances with banks in current account Contracts for sale of investments Collateralised lending (reverse repurchase transactions) (Reverse Repo) / Collateralised Borrowing and Lending Obligations | | 314,126 3,393,195,991 | | 477,023 - |
| | (CBLO) Outstanding and accrued income Other receivable | | 2,899,293 707 1,126,240 | | 199,604 317 - |
| | | | 3,397,536,357 | | 676,944 |



| Schedules | | | DSP BlackRock FMP (DSPBRFMP - Ser | | |
|-------------------------------------------------------------------------------|----------------------------------------------------------------------------------------------|-----------------------------------|-----------------------------------------|-----------------------------------|------------------------------|
| hed | | As a 27.03 | | As at | 2 |
| SC | - | Units | ₹ | 31.03.1 Units | ₹ |
| 1 UNIT CAPITAL Initial Capital Is Units of ₹ 10 eac Outstanding: | sued and subscribed: h fully paid up | 169,311,682.685 | 1,693,116,827 | 169,311,682.685 | 1,693,116,827 |
| Opening Balance New Fund / Plan | | 169,311,682.685 | 1,693,116,827 | - 169,311,682.685 | 1,693,116,827 |
| Unit Capital at 1 | the end of the period | 169,311,682.685 | 1,693,116,827 | 169,311,682.685 | 1,693,116,827 |
| Regular: Growth Regular: Dividence Regular: Quarter | d Plan y Dividend Plan | 33,959,145.594 1,000.000 | 339,591,456 10,000 - | 33,959,145.594 1,000.000 | 339,591,456 10,000 - |
| Direct: Growth Pl Direct: Dividend F | | 107,339,037.091 25,012,500.000 | 1,073,390,371 250,125,000 | 107,339,037.091 25,012,500.000 | 1,073,390,371 250,125,000 |
| Direct: Quarterly | · · | 3,000,000.000 | 30,000,000 | 3,000,000.000 | 30,000,000 |
| | the end of the period | 169,311,682.685 | 1,693,116,827 | 169,311,682.685 | 1,693,116,827 |
| | | As a 27.03 ₹ | 3.14 | As at 31.03.1 ₹ | 3 |
| Closing balance | eserve issue/redemption of units during the period | ` | - | | - |
| | sferred to Revenue Account | | 2,012,795 (2,012,795) 123,971,154 | | 2,012,795 |
| Unrealised Appr Opening balance Net change in un investments trans | reciation on Investments realised appreciation in value of sferred (to)/from revenue account | | 123,971,154 | | 2,012,795 |
| Closing balance | <u> </u> | | 123,971,154 | | 2,012,795 |
| | | As a 27.03 | at | As at 31.03.1 | |
| Sundry creditors | LITIES & PROVISIONS | ₹ 515,495 | | ₹ | 13,245 |
| Distributed incom | repurchased / switch out ne payable | | 18,394,496 6,256,371 | | - - 660 |
| | | | 25,166,362 | | 13,905 |
| | | As a 27.03 ₹ | 3.14 | As at 31.03.13 ₹ | |
| 4 | | Cost | Market/Fair value | Cost | Market/Fair value |
| 4 INVESTMENTS (Refer Note 12 to Bonds & Debent Listed or await Private placem | tures ing listing ent / unlisted | - | - | | - |
| Certificate of Do Units of Mutual | | - | - | 1,674,615,751 | 1,674,293,470 - |
| | _ | As a | - at | 1,674,615,751 As at | 1,674,293,470 |
| | | 27.03 ₹ | 3.14 | 31.03.1 ₹ | 3 |
| Contracts for sale Collateralised len | nks in current account | | 323,715 1,841,130,628 | | 1,357,628 |
| (CBLO) Outstanding and Other receivable | | | 799,817 183 - | | 19,462,537 29,892 - |
| | | | 1,842,254,343 | | 20,850,057 |



| Schedules | | DSP BlackRock FMF (DSPBRFMP - Se | eries 106 - 3M) | DSP BlackRock FMP (DSPBRFMP - Sei | ies 112 - 3M) |
|-----------|---------------------------------------------------------------------------------------------------------------------------------------------------------------------------------------------------------------------------------------------------------------------------------------|----------------------------------------------------------------------------------------------------------|--------------------------------------------------------------------------------------------|---------------------------------------------------------------------------------------------------------|------------------------------------------------------------------------------------------|
| hed | | As 05.1 | | As a 28.11 | |
| Sc | | Units | ₹ | Units | ₹ |
| 1 | UNIT CAPITAL Initial Capital Issued and subscribed: Units of ₹ 10 each fully paid up Outstanding: | 339,830,923.116 | 3,398,309,231 | 299,850,079.317 | 2,998,500,793 |
| | Opening Balance New Fund / Plan Offer Unit Capital at the end of the period Regular: Growth Plan Regular: Dividend Plan Regular: Quarterly Dividend Plan Direct: Growth Plan | 339,830,923.116 339,830,923.116 89,336,440.844 161,165,880.803 848,490.000 18,533,639.511 | 3,398,309,231 3,398,309,231 893,364,408 1,611,658,808 8,484,900 185,336,395 | 299,850,079.317 299,850,079.317 74,615,263.999 78,049,666.354 669,960.000 58,196,705.622 | 2,998,500,793 2,998,500,793 746,152,640 780,496,664 6,699,600 581,967,056 |
| | Direct: Dividend Plan | 29,950,471.958 | 299,504,720 | 63,166,287.637 | 631,662,876 |
| | Direct: Quarterly Dividend Plan Unit Capital at the end of the period | 39,996,000.000 339,830,923.116 | 399,960,000 3,398,309,231 | 25,152,195.705 299,850,079.317 | 251,521,957 2,998,500,793 |
| | onit capital at the end of the period | 337,030,723.110 As 05.1 | at 1.13 | As a 28.11 | t |
| 2 | RESERVES & SURPLUS Unit Premium Reserve Opening balance Net premium on issue/redemption of units during the period Closing balance Retained Surplus | | - | | - |
| | Opening balance Less: Surplus transferred to Revenue Account Add: Surplus transferred from Revenue Account Closing balance Unrealised Appreciation on Investments Opening balance Net change in unrealised appreciation in value of investments transferred (to)/from revenue account | | 27,757,491 27,757,491 - - | | 38,139,583 38,139,583 - |
| | Closing balance | | - 27.757.401 | | - 20 120 502 |
| | | As | 27,757,491 at | As a | 38,139,583 t |
| | | 05.1 | | 28.11 | |
| 3 | CURRENT LIABILITIES & PROVISIONS Sundry creditors Payable for units repurchased / switch out | ₹ | 1,019,329 | ₹ | 648,170 |
| | Distributed income payable | | 44,995,842 | | 36,314,595 |
| | Other liabilities | | 14,827,432 | | 11,721,160 |
| | | As | 60,842,603 at | As a | 48,683,925 t |
| | | 05.1 | | 28.11 | |
| | | 7 | | ₹ | Mankat/Fairmake |
| 4 | INVESTMENTS (Refer Note 12 to Schedule 7) Bonds & Debentures Listed or awaiting listing | Cost | Market/Fair value | Cost | Market/Fair value |
| | Private placement / unlisted Certificate of Deposits (CD) Units of Mutual Fund | - - - | - | - | - |
| | | | 1.13 | As a 28.11 ₹ | |
| 5 | OTHER CURRENT ASSETS Balances with banks in current account Contracts for sale of investments Collateralised lending (reverse repurchase transactions) (Reverse Repo) / Collateralised Borrowing and Lending Obligations | | 313,627 3,485,895,698 | | 284,246 3,080,740,055 |
| | (CBLO) Outstanding and accrued income Other receivable | | 699,866 134 - | | 4,299,087 913 - |
| | | | 3,486,909,325 | | 3,085,324,301 |



| Schedules | | DSP BlackRock FMI (DSPBRFMP - Se | eries 114 - 3M) | DSP BlackRock FMI (DSPBRFMP - Se | eries 116 - 3M) |
|-----------|-----------------------------------------------------------------------------------------------------------------------------------------------------------------------------------------------------------------------------------------------------------------------|---------------------------------------------------------------------------------------------------------|------------------------------------------------------------------------------------------|-----------------------------------------------------------------------------------------------------|-----------------------------------------------------------------------------------|
| hed | | As at 03.12.13 | | As 11.1 | at |
| Sc | | Units | 2.13 | Units | 2.13 |
| 1 | UNIT CAPITAL Initial Capital Issued and subscribed: Units of ₹ 10 each fully paid up Outstanding: Opening Balance | 207,907,354.733 | 2,079,073,548 | 43,719,560.730 | 437,195,607 |
| | New Fund / Plan Offer Unit Capital at the end of the period Regular: Growth Plan Regular: Dividend Plan Regular: Quarterly Dividend Plan Direct: Growth Plan | 207,907,354.733 207,907,354.733 55,105,276.819 46,822,742.452 397,980.000 67,969,405.257 | 2,079,073,548 2,079,073,548 551,052,768 468,227,425 3,979,800 679,694,053 | 43,719,560.730 43,719,560.730 11,997,307.721 20,564,273.030 95,970.000 5,298,600.299 | 437,195,607 437,195,607 119,973,077 205,642,730 959,700 52,986,003 |
| | Direct: Dividend Plan Direct: Quarterly Dividend Plan Unit Capital at the end of the period | 37,582,050.205 29,900.000 207,907,354.733 | 375,820,502 299,000 2,079,073,548 at | 5,757,750.000 5,659.680 43,719,560.730 | 57,577,500 56,597 437,195,607 at |
| | | 03.1 | 2.13 | | 2.13 |
| 2 | RESERVES & SURPLUS Unit Premium Reserve Opening balance Net premium on issue/redemption of units during the period Closing balance Retained Surplus Opening balance | | - | | - - - |
| | Less: Surplus transferred to Revenue Account Add: Surplus transferred from Revenue Account Closing balance Unrealised Appreciation on Investments Opening balance Net change in unrealised appreciation in value of investments transferred (to)/from revenue account | | 33,767,105 33,767,105 | | - 4,470,434 4,470,434 |
| | Closing balance | | 33,767,105 | | 4,470,434 |
| | | As 03.1 | at 2.13 | As 11.1 | at 2.13 |
| 3 | CURRENT LIABILITIES & PROVISIONS Sundry creditors Payable for units repurchased / switch out Distributed income payable Other liabilities | | 187,744 - 17,873,600 5,394,538 23,455,882 | | 19,586 - 5,200,725 1,627,383 6,847,694 |
| | | As | | As | |
| | | 03.1 | F | 11.1 | F |
| 4 | INVESTMENTS (Refer Note 12 to Schedule 7) Bonds & Debentures Listed or awaiting listing Private placement / unlisted Certificate of Deposits (CD) Units of Mutual Fund | | Market/Fair value | Cost - | Market/Fair value - - - |
| | Sints of watura Fund | - - As | at | - - As | at |
| | | 03.1 | 2.13 | 11.1 ₹ | 2.13 |
| 5 | OTHER CURRENT ASSETS Balances with banks in current account Contracts for sale of investments Collateralised lending (reverse repurchase transactions) (Reverse Repo) / Collateralised Borrowing and Lending Obligations | | 351,606 2,135,544,929 | | 410,268 445,103,467 |
| | (CBLO) Outstanding and accrued income Other receivable | | 399,923 77 - | | 2,999,400 600 - |
| | | | 2,136,296,535 | | 448,513,735 |



DSP BLACKROCK MUTUAL FUND SCHEDULES FORMING PART OF THE ACCOUNTS FOR THE PERIOD FROM APRIL 01, 2013 / LAUNCH DATE OF THE SCHEME TO DATE OF MATURITY


| | | DSP BlackRock FTP - DSP BlackRock FTP - DSP Black | | DSP Black | DSP Blacki | Rock FTP - | DSP BlackRock FTP - | | |
|---|-------------------------------|---------------------------------------------------|-------------|-----------------------|------------|-----------------------|---------------------|-----------------------|------------|
| | | Series 1 | 1- 24M | Series 2 - 24M | | Series 3 - 24M | | Series 5 - 18M | |
| | | (DSPBRFTP | - S1 - 24M) | (DSPBRFTP - S2 - 24M) | | (DSPBRFTP - S3 - 24M) | | (DSPBRFTP - S5 - 18M) | |
| | | Period ended | Year ended | Period ended | Year ended | Period ended | Year ended | Period ended | Year ended |
| | | 25.11.13 | 31.03.13 | 04.12.13 | 31.03.13 | 17.12.13 | 31.03.13 | 17.07.13 | 31.03.13 |
| | | ₹ | ₹ | ₹ | ₹ | ₹ | ₹ | ₹ | ₹ |
| 6 | INTEREST | | | | | | | | |
| | Reverse Repo / CBLO | 2,287,761 | 824,984 | 326,174 | 141,974 | 454,484 | 414,669 | 667,764 | 1,021,525 |
| | Securities and fixed deposits | 120,669,605 | 186,712,460 | 59,502,394 | 88,651,919 | 35,909,785 | 51,237,466 | 8,302,948 | 29,664,163 |
| | | | | | | | | | 1 |
| | | 122,957,366 | 187,537,444 | 59,828,568 | 88,793,893 | 36,364,269 | 51,652,135 | 8,970,712 | 30,685,688 |

| | | DSP BlackRock FTP - Series 6 - 24M (DSPBRFTP - S6 - 24M) | | DSP BlackRock FMP - Series 37 - 13M (DSPBRFMP - Series 37 - 13M) | | DSP BlackRock FTP - Series 7- 24M (DSPBRFTP - S7 - 24M) | | DSP BlackRock FMP - Series 38 - 12.5M (DSPBRFMP - Series 38 - 12.5M) | |
|---|-------------------------------|----------------------------------------------------------------|----------------------------|------------------------------------------------------------------------|-------------|---------------------------------------------------------------|------------|-------------------------------------------------------------------------------|-------------|
| | | Period ended | Period ended Year ended Pe | | Year ended | Period ended | Year ended | Period ended | Year ended |
| | | 03.02.14 | 31.03.13 | 08.04.13 | 31.03.13 | 18.03.14 | 31.03.13 | 08.04.13 | 31.03.13 |
| | | ₹ | ₹ | ₹ | ₹ | ₹ | ₹ | ₹ | ₹ |
| 6 | INTEREST | | | | | | | | |
| | Reverse Repo / CBLO | 188,634 | 165,885 | 2,784,999 | 357,618 | 151,038 | 34,678 | 2,025,595 | 589,408 |
| | Securities and fixed deposits | 63,960,892 | 75,503,150 | 3,806,594 | 764,202,173 | 26,302,374 | 27,788,133 | 6,305,345 | 783,384,479 |
| | | | | | | | | | |
| | | 64,149,526 | 75,669,035 | 6,591,593 | 764,559,791 | 26,453,412 | 27,822,811 | 8,330,940 | 783,973,887 |

| | | DSP BlackR | lock FMP - | DSP Black | Rock FMP - | DSP Black | Rock FMP - | DSP Blacki | Rock FMP - |
|---|-------------------------------|--------------|----------------------------|-----------|-----------------------------------------|--------------|-----------------|------------------------------|--------------|
| | | Series 41 | Series 41 - 12.5M | | Series 43 - 12M | | Series 44 - 12M | | 7 - 12M |
| | | (DSPBRFMP-Se | (DSPBRFMP-Series 41-12.5M) | | (DSPBRFMP - Series 43 - 12M) | | eries 44 - 12M) | (DSPBRFMP - Series 47 - 12M) | |
| | | Period ended | Period ended Year ended Pe | | Year ended | Period ended | Period ended | Period ended | Period ended |
| | | 08.04.13 | 31.03.13 | 08.04.13 | 31.03.13 | 11.04.13 | 31.03.13 | 29.04.13 | 31.03.13 |
| | | ₹ | ₹ ₹ | | ₹ | ₹ | ₹ | ₹ | ₹ |
| 6 | INTEREST | | | | | | | | |
| | Reverse Repo / CBLO | 1,163 | 477,794 | 7,164 | 347,671 | 735,479 | 2,082,422 | 13,550 | 296,897 |
| | Securities and fixed deposits | 2,375,237 | 231,109,940 | 5,237,167 | 425,306,807 | 3,817,519 | 160,181,696 | 7,749,122 | 115,528,295 |
| | | | | | | | | | |
| | | 2,376,400 | 231,587,734 | 5,244,331 | 425,654,478 | 4,552,998 | 162,264,118 | 7,762,672 | 115,825,192 |
| | | ,, | - ,,,, | .,, | -,,,,,,,,,,,,,,,,,,,,,,,,,,,,,,,,,,,,,, | , | . , | | .,,, |

| | | DSP BlackF | Rock FMP - | DSP BlackI | DSP BlackRock FMP - | | Rock FMP - | DSP Black | Rock FMP - |
|---|-------------------------------|---------------|-----------------|------------------------------|---------------------|------------------------------|-----------------|------------------------------|--------------|
| | | Series 4 | Series 48 - 12M | | Series 51 - 12M | | Series 54 - 12M | | 5 - 12M |
| | | (DSPBRFMP - S | eries 48 - 12M) | (DSPBRFMP - Series 51 - 12M) | | (DSPBRFMP - Series 54 - 12M) | | (DSPBRFMP - Series 55 - 12M) | |
| | | Period ended | Period ended | Period ended | Period ended | Period ended | Period ended | Period ended | Period ended |
| | | 20.05.13 | 31.03.13 | 06.06.13 | 31.03.13 | 20.06.13 | 31.03.13 | 24.06.13 | 31.03.13 |
| | | ₹ | ₹ | | ₹ | ₹ | ₹ | ₹ | ₹ |
| 6 | INTEREST | | | | | | | | |
| | Reverse Repo / CBLO | 16,441 | 1,413,950 | 84,494 | 381,604 | 41,062 | 227,684 | 68,547 | 223,201 |
| | Securities and fixed deposits | 16,640,242 | 109,930,958 | 11,038,947 | 51,582,154 | 6,183,038 | 24,108,312 | 7,348,433 | 24,989,147 |
| | | | | | | | | | |
| | | 16 656 603 | 111 244 000 | 11 122 441 | E4 062 7E9 | 6 224 400 | 24 225 006 | 7 446 000 | 25 242 240 |
| | | 16,656,683 | 111,344,908 | 11,123,441 | 51,963,758 | 6,224,100 | 24,335,996 | 7,416,980 | 25,212,348 |

| | | DSP BlackF | Rock FMP - | DSP BlackI | DSP BlackRock FMP - | | Rock FMP - | DSP Black | Rock FMP - |
|---|-------------------------------|---------------|-----------------|---------------|---------------------|------------------------------|-----------------|------------------------------|--------------|
| | | Series 5 | Series 57 - 12M | | Series 59 - 12M | | Series 61 - 12M | | 2 - 12M |
| | | (DSPBRFMP - S | eries 57 - 12M) | (DSPBRFMP - S | eries 59 - 12M) | (DSPBRFMP - Series 61 - 12M) | | (DSPBRFMP - Series 62 - 12M) | |
| | | Period ended | Period ended | Period ended | Period ended | Period ended | Period ended | Period ended | Period ended |
| | | 01.07.13 | 31.03.13 | 08.07.13 | 31.03.13 | 25.07.13 | 31.03.13 | 08.08.13 | 31.03.13 |
| | | ₹ | ₹ | | ₹ | ₹ | ₹ | ₹ | ₹ |
| 6 | INTEREST | | | | | | | | |
| | Reverse Repo / CBLO | 36,915 | 145,561 | 14,967 | 48,025 | 306,081 | 191,036 | 457,819 | 106,722 |
| | Securities and fixed deposits | 11,102,947 | 35,259,683 | 10,839,092 | 32,911,598 | 20,026,291 | 43,667,124 | 10,658,836 | 19,953,114 |
| | | | | | | | | | |
| | | 11 120 962 | 35,405,244 | 10.854.059 | 22 050 622 | 20.332.372 | 43.858.160 | 11 116 655 | 20.050.926 |
| | | 11,139,862 | 35,405,244 | 10,854,059 | 32,959,623 | 20,332,372 | 43,838,100 | 11,116,655 | 20,059,836 |



DSP BLACKROCK MUTUAL FUND SCHEDULES FORMING PART OF THE ACCOUNTS FOR THE PERIOD FROM APRIL 01, 2013 / LAUNCH DATE OF THE SCHEME TO DATE OF MATURITY

| | | DSP BlackRock FMP - Series 63 - 12M (DSPBRFMP - Series 63 - 12M) | | DSP BlackRock FMP - Series 64 - 12M (DSPBRFMP - Series 64 - 12M) | | DSP BlackRock FMP - Series 66 - 12M (DSPBRFMP - Series 66 - 12M) | | DSP BlackRock FMP - Series 68 - 12M (DSPBRFMP - Series 68 - 12M) | |
|---|-------------------------------|------------------------------------------------------------------------|------------|------------------------------------------------------------------------|------------|------------------------------------------------------------------------|--------------------------|------------------------------------------------------------------------|--------------------------|
| | | Period ended 19.08.13 Period ended 31.03.13 | | Period ended 27.08.13 | | | Period ended 31.03.13 | Period ended 03.10.13 | Period ended 31.03.13 |
| | | ₹ | ₹ | ₹ | ₹ | ₹ | ₹ | ₹ | ₹ |
| 6 | INTEREST | | | | | | | | |
| | Reverse Repo / CBLO | 613,291 | 127,232 | 1,194,003 | 177,422 | 3,121,660 | 308,093 | 1,445,114 | 123,890 |
| | Securities and fixed deposits | 12,265,377 | 20,757,283 | 9,694,125 | 16,113,456 | 33,440,992 | 45,874,178 | 19,208,455 | 20,408,995 |
| | | | | | | | | | |
| | | 12,878,668 | 20,884,515 | 10,888,128 | 16,290,878 | 36,562,652 | 46,182,271 | 20,653,569 | 20,532,885 |

| | | DSP BlackRock FMP - Series 81 - 12M (DSPBRFMP - Series 81 - 12M) | | DSP BlackRock FMP - Series 82 - 12M (DSPBRFMP - Series 82 - 12M) | | DSP BlackRock FMP - Series 84 - 12M (DSPBRFMP - Series 84 - 12M) | | DSP BlackRock FMP - Series 85 - 3M (DSPBRFMP - Series 85 - 3M) | |
|---|--------------------------------------------------|------------------------------------------------------------------------|------------|------------------------------------------------------------------------|------------|------------------------------------------------------------------------|--------------------------|----------------------------------------------------------------------|--------------------------|
| | Period ended Period ende 12.12.13 31.03.13 | | | Period ended 19.12.13 | | | Period ended 31.03.13 | Period ended 15.05.13 | Period ended 31.03.13 |
| | | ₹ | ₹ | ₹ | ₹ | ₹ | ₹ | ₹ | ₹ |
| 6 | INTEREST | | | | | | | | |
| | Reverse Repo / CBLO | 99,141 | 923,214 | 222,412 | 515,440 | 728,925 | 1,200,318 | 40,268 | 32,912 |
| | Securities and fixed deposits | 99,931,067 | 43,500,208 | 107,837,636 | 42,134,704 | 511,961,275 | 61,178,879 | 2,551,960 | 2,283,980 |
| | | | | | | | | | |
| | | 100,030,208 | 44,423,422 | 108,060,048 | 42,650,144 | 512,690,200 | 62,379,197 | 2,592,228 | 2,316,892 |

| | | DSP BlackRock FMP - Series 86 - 12M (DSPBRFMP - Series 86 - 12M) | | DSP BlackRock FMP - Series 87 - 12M (DSPBRFMP - Series 87 - 12M) | | DSP BlackRock FMP - Series 90 - 12M (DSPBRFMP - Series 90 - 12M) | | DSP BlackRock FMP - Series 94 - 12M (DSPBRFMP - Series 94 - 12M) | |
|---|-------------------------------|------------------------------------------------------------------------|------------|------------------------------------------------------------------------|--------------------------|------------------------------------------------------------------------|--------------------------|------------------------------------------------------------------------|--------------------------|
| | | Period ended 03.03.14 | | | Period ended 31.03.13 | Period ended 24.03.14 | Period ended 31.03.13 | Period ended 27.03.14 | Period ended 31.03.13 |
| | | ₹ | ₹ | ₹ | ₹ | ₹ | ₹ | ₹ | ₹ |
| 6 | INTEREST | | | | | | | | |
| | Reverse Repo / CBLO | 1,118,873 | 476,008 | 134,858 | 58,217 | 321,024 | 174,289 | 126,812 | 276,051 |
| | Securities and fixed deposits | 400,157,914 | 35,096,559 | 482,190,276 | 30,809,664 | 269,150,593 | 7,591,797 | 146,930,779 | 1,621,051 |
| | | | | | | | | | |
| | | 401,276,787 | 35,572,567 | 482,325,134 | 30,867,881 | 269,471,617 | 7,766,086 | 147,057,591 | 1,897,102 |

| | | DSP BlackRock FMP - Series 106 - 3M (DSPBRFMP - Series 106 - 3M) | DSP BlackRock FMP - Series 112 - 3M (DSPBRFMP - Series 112 - 3M) | DSP BlackRock FMP - Series 114 - 3M (DSPBRFMP - Series 114 - 3M) | DSP BlackRock FMP - Series 116 - 3M (DSPBRFMP - Series 116 - 3M) | |
|---|-------------------------------|------------------------------------------------------------------------|------------------------------------------------------------------------|------------------------------------------------------------------------|------------------------------------------------------------------------|--|
| | | Period ended 05.11.13 | Period ended 28.11.13 | Period ended 03.12.13 | Period ended 11.12.13 | |
| | | ₹ | ₹ | ₹ | ₹ | |
| 6 | INTEREST | | | | | |
| | Reverse Repo / CBLO | 2,657,846 | 1,116,593 | 943,770 | 529,714 | |
| | Securities and fixed deposits | 86,634,305 | 86,855,290 | 53,688,940 | 10,930,515 | |
| | | | | | | |
| | | 89,292,151 | 87,971,883 | 54,632,710 | 11,460,229 | |



SCHEDULE 7: NOTES TO ACCOUNTS

1. Organisation:

DSP BlackRock Mutual Fund ('Fund') has been constituted as a trust on December 16, 1996 in accordance with the provisions of the Indian Trusts Act, 1882. DSP ADIKO Holdings Private Limited & DSP HMK Holdings Private Limited (collectively) and BlackRock Inc. (BlackRock) are the Sponsors, and DSP BlackRock Trustee Company Private Limited ('Trustee') is the Trustee to the Fund. The Trust Deed has been registered under the Indian Registration Act, 1908. The Fund was registered with SEBI on January 30, 1997 under the Registration Code MF/036/97/7.

DSP BlackRock Investment Managers Private Limited ('AMC') has been appointed as the asset management company to the Fund by the Trustee, vide Investment Management Agreement (IMA) dated December 16, 1996, as amended from time to time executed between the Trustee and the AMC.

List of schemes of DSP BlackRock Mutual Fund:


| Scheme Name | Date of Launch | Date of Allotment | Maturity date | Investment objective |
|------------------------------|-------------------|-------------------|-------------------|--------------------------------------------------------------------------------------------------------------------------------------------------------------------------------------------------------------------------------------------------------------------------------------------------------------------------------------------------------------------------|
| DSPBRFTP - S1 - 24M | November 01, 2011 | November 17, 2011 | November 25, 2013 | The primary investment objective of the scheme is to seek to generate returns and capital appreciation by investing in a portfolio of debt and money market securities. The scheme will invest only in such securities which mature on or before the date |
| | | | | of maturity of the scheme. |
| DSPBRFTP - S2 - 24M | November 24, 2011 | December 02, 2011 | December 04, 2013 | The primary investment objective of the scheme is to seek to generate returns and capital appreciation by investing in a |
| | | | | portfolio of debt and money market securities. The scheme will invest only in such securities which mature on or before the date of maturity of the scheme. |
| DSPBRFTP – S3 - 24M | December 01, 2011 | December 15, 2011 | December 17, 2013 | The primary investment objective of the scheme is to seek to |
| | · | · | , | generate returns and capital appreciation by investing in a portfolio of debt and money market securities. The scheme will invest only in such securities which mature on or before the date of maturity of the scheme. |
| DSPBRFTP - S5 - 18M | January 09, 2012 | January 16, 2012 | July 17, 2013 | The primary investment objective of the scheme is to seek to |
| DSI DIN TI SS TOWN | January 63, 2012 | January 10, 2012 | July 17, 2013 | generate returns and capital appreciation by investing in a portfolio of debt and money market securities. The scheme will invest only in such securities which mature on or before the date |
| DSPBRFTP - S6 - 24M | January 17, 2012 | January 30, 2012 | February 03, 2014 | of maturity of the scheme. The primary investment objective of the scheme is to seek to |
| D3FBNF1F - 30 - 24WI | January 17, 2012 | January 30, 2012 | rebluary 03, 2014 | generate returns and capital appreciation by investing in a portfolio of debt and money market securities. The scheme will invest only in such securities which mature on or before the date of maturity of the scheme. |
| DSPBRFMP – Series 37 - 13M | March 02, 2012 | March 09, 2012 | April 08, 2013 | The primary investment objective of the scheme is to seek to |
| DSI BILLION SCHOOL STATES | Warett 62, 2012 | Water 63, 2012 | Артіі 00, 2013 | generate returns and capital appreciation by investing in a portfolio of debt and money market securities. The scheme will invest only in such securities which mature on or before the date of maturity of the scheme. |
| DSPBRFTP - S7 - 24M | March 02, 2012 | March 12, 2012 | March 18, 2014 | The primary investment objective of the scheme is to seek to |
| D3FBN 1F - 37 - 24W | Watch 02, 2012 | IMAICH 12, 2012 | Watch 16, 2014 | generate returns and capital appreciation by investing in a portfolio of debt and money market securities. The scheme will invest only in such securities which mature on or before the date of maturity of the scheme. |
| DSPBRFMP – Series 38 - 12.5M | March 09, 2012 | March 15, 2012 | April 08, 2013 | The primary investment objective of the scheme is to seek to |
| | | | | generate returns and capital appreciation by investing in a portfolio of debt and money market securities. The scheme will invest only in such securities which mature on or before the date |
| | | | | of maturity of the scheme. |
| DSPBRFMP - Series 41 - 12.5M | March 16, 2012 | March 27, 2012 | April 08, 2013 | The primary investment objective of the scheme is to seek to generate returns and capital appreciation by investing in a portfolio of debt and money market securities. The scheme will invest only |
| | | | | in such securities which mature on or before the date of maturity of the scheme. There is no assurance that the investment objective of the scheme will be realised. |
| DSPBRFMP - Series 43 - 12M | March 23, 2012 | March 30, 2012 | April 08, 2013 | The primary investment objective of the scheme is to seek to generate returns and capital appreciation by investing in a portfolio of debt and money market securities. The scheme will invest only in such securities which mature on or before the date of maturity |
| DCDDDDDD C 1 44 421 | 1 22 2042 | 1 140 2042 | 144 2042 | of the scheme. There is no assurance that the investment objective of the scheme will be realised. |
| DSPBRFMP - Series 44 - 12M | April 22,2012 | April 10, 2012 | April 11, 2013 | The primary investment objective of the scheme is to seek to generate returns and capital appreciation by investing in a portfolio of debt and money market securities. The scheme will invest only in such securities which mature on or before the date of maturity of the scheme. There is no assurance that the investment objective of the scheme will be realised. |



| Scheme Name | Date of Launch | Date of Allotment | Maturity date | Investment objective |
|--------------------------------|-------------------|-------------------|-------------------|----------------------------------------------------------------------------------------------------------------------------------------|
| DSPBRFMP - Series 47 - 12M | April 23, 2012 | April 27, 2012 | April 29, 2013 | The primary investment objective of the scheme is to seek to |
| | | | | generate returns and capital appreciation by investing in a portfolio |
| | | | | of debt and money market securities. The scheme will invest only |
| | | | | in such securities which mature on or before the date of maturity |
| | | | | of the scheme. There is no assurance that the investment objective |
| DCDDDELAD C : 40 4314 | 10 2042 | 14 46 2042 | 14 20 2042 | of the scheme will be realised. |
| DSPBRFMP - Series 48 - 12M | May 10, 2012 | May 16, 2012 | May 20, 2013 | The primary investment objective of the scheme is to seek to generate returns and capital appreciation by investing in a portfolio |
| | | | | of debt and money market securities. The scheme will invest only |
| | | | | in such securities which mature on or before the date of maturity |
| | | | | of the scheme. There is no assurance that the investment objective |
| | | | | of the scheme will be realised. |
| DSPBRFMP - Series 51 - 12M | May 25, 2012 | June 05, 2012 | June 06, 2013 | The primary investment objective of the scheme is to seek to |
| | | | | generate returns and capital appreciation by investing in a portfolio |
| | | | | of debt and money market securities. The scheme will invest only |
| | | | | in such securities which mature on or before the date of maturity |
| | | | | of the scheme. There is no assurance that the investment objective |
| | | | | of the scheme will be realised. |
| DSPBRFMP - Series 54 - 12M | June 11, 2012 | June 19, 2012 | June 20, 2013 | The primary investment objective of the scheme is to seek to |
| | | | | generate returns and capital appreciation by investing in a portfolio of debt and money market securities. The scheme will invest only |
| | | | | in such securities which mature on or before the date of maturity |
| | | | | of the scheme. There is no assurance that the investment objective |
| | | | | of the scheme will be realised. |
| DSPBRFMP - Series 55 - 12M | June 15, 2012 | June 22, 2012 | June 24, 2013 | The primary investment objective of the scheme is to seek to |
| | , | , , | , | generate returns and capital appreciation by investing in a portfolio |
| | | | | of debt and money market securities. The scheme will invest only |
| | | | | in such securities which mature on or before the date of maturity |
| | | | | of the scheme. There is no assurance that the investment objective |
| | | | | of the scheme will be realised. |
| DSPBRFMP - Series 57 - 12M | June 22, 2012 | June 28, 2012 | July 01, 2013 | The primary investment objective of the scheme is to seek to |
| | | | | generate returns and capital appreciation by investing in a portfolio |
| | | | | of debt and money market securities. The scheme will invest only in such securities which mature on or before the date of maturity |
| | | | | of the scheme. There is no assurance that the investment objective |
| | | | | of the scheme will be realised. |
| DSPBRFMP - Series 59 - 12M | June 28, 2012 | July 06, 2012 | July 08, 2013 | The primary investment objective of the scheme is to seek to |
| | | | ,, | generate returns and capital appreciation by investing in a portfolio |
| | | | | of debt and money market securities. The scheme will invest only |
| | | | | in such securities which mature on or before the date of maturity |
| | | | | of the scheme. There is no assurance that the investment objective |
| | | | | of the scheme will be realised. |
| DSPBRFMP - Series 61 - 12M | July 16, 2012 | July 25, 2012 | July 25, 2013 | The primary investment objective of the scheme is to seek to |
| | | | | generate returns and capital appreciation by investing in a portfolio |
| | | | | of debt and money market securities. The scheme will invest only in such securities which mature on or before the date of maturity |
| | | | | of the scheme. There is no assurance that the investment objective |
| | | | | of the scheme will be realised. |
| DSPBRFMP - Series 62 - 12M | July 30, 2012 | August 06, 2012 | August 08, 2013 | The primary investment objective of the scheme is to seek to |
| | | 3,221,227,207,2 | 23222 20, 20.0 | generate returns and capital appreciation by investing in a portfolio |
| | | | | of debt and money market securities. The scheme will invest only |
| | | | | in such securities which mature on or before the date of maturity |
| | | | | of the scheme. There is no assurance that the investment objective |
| | | | | of the scheme will be realised. |
| DSPBRFMP - Series 63 - 12M | August 11, 2012 | August 17, 2012 | August 19, 2013 | The primary investment objective of the scheme is to seek to |
| | | | | generate returns and capital appreciation by investing in a portfolio |
| | | | | of debt and money market securities. The scheme will invest only |
| | | | | in such securities which mature on or before the date of maturity |
| | | | | of the scheme. There is no assurance that the investment objective of the scheme will be realised. |
| DSPBRFMP - Series 64 - 12M | August 17, 2012 | August 24, 2012 | August 27, 2013 | The primary investment objective of the scheme is to seek to |
| 25. DIVI WII 301163 04 - 121VI | , lagast 17, 2012 | , lagast 27, 2012 | , lagust 27, 2013 | generate returns and capital appreciation by investing in a portfolio |
| | | | | of debt and money market securities. The scheme will invest only |
| | | | | in such securities which mature on or before the date of maturity |
| | | | | of the scheme. There is no assurance that the investment objective |
| 1 | 1 | I | | of the scheme will be realised. |



| Scheme Name | Date of Launch | Date of Allotment | Maturity date | Investment objective |
|----------------------------|--------------------|--------------------|-------------------|--------------------------------------------------------------------------------------------------------------------------------------------------------------------------------------------------------------------------------------------------------------------------------------------------------------------------------------------------------------------------|
| DSPBRFMP - Series 66 - 12M | August 28, 2012 | September 04, 2012 | September 10,2013 | The primary investment objective of the scheme is to seek to |
| | | | | generate returns and capital appreciation by investing in a portfolio of debt and money market securities. The scheme will invest only in such securities which mature on or before the date of maturity of the scheme. There is no assurance that the investment objective of the scheme will be realised. |
| DSPBRFMP - Series 68 - 12M | September 21, 2012 | September 27, 2012 | October 03, 2013 | The primary investment objective of the scheme is to seek to generate returns and capital appreciation by investing in a portfolio of debt and money market securities. The scheme will invest only in such securities which mature on or before the date of maturity of the scheme. There is no assurance that the investment objective of the scheme will be realised. |
| DSPBRFMP - Series 81 - 12M | December 06, 2012 | December 11, 2012 | December 12, 2013 | The primary investment objective of the scheme is to seek to generate returns and capital appreciation by investing in a portfolio of debt and money market securities. The scheme will invest only in such securities which mature on or before the date of maturity of the scheme. There is no assurance that the investment objective of the scheme will be realised. |
| DSPBRFMP - Series 82 - 12M | December 07, 2012 | December 18, 2012 | December 19, 2013 | The primary investment objective of the scheme is to seek to generate returns and capital appreciation by investing in a portfolio of debt and money market securities. The scheme will invest only in such securities which mature on or before the date of maturity of the scheme. There is no assurance that the investment objective of the scheme will be realised. |
| DSPBRFMP - Series 84 - 12M | February 11, 2013 | February 18, 2013 | February 20, 2014 | The primary investment objective of the scheme is to seek to generate returns and capital appreciation by investing in a portfolio of debt and money market securities. The scheme will invest only in such securities which mature on or before the date of maturity of the scheme. There is no assurance that the investment objective of the scheme will be realised. |
| DSPBRFMP - Series 85 - 3M | February 14, 2013 | February 20, 2013 | May 15, 2013 | The primary investment objective of the scheme is to seek to generate returns and capital appreciation by investing in a portfolio of debt and money market securities. The scheme will invest only in such securities which mature on or before the date of maturity of the scheme. There is no assurance that the investment objective of the scheme will be realised. |
| DSPBRFMP - Series 86 - 12M | February 20, 2013 | February 28, 2013 | March 03, 2014 | The primary investment objective of the scheme is to seek to generate returns and capital appreciation by investing in a portfolio of debt and money market securities. The scheme will invest only in such securities which mature on or before the date of maturity of the scheme. There is no assurance that the investment objective of the scheme will be realised. |
| DSPBRFMP - Series 87 - 12M | February 27, 2013 | March 07, 2013 | March 10, 2014 | The primary investment objective of the scheme is to seek to generate returns and capital appreciation by investing in a portfolio of debt and money market securities. The scheme will invest only in such securities which mature on or before the date of maturity of the scheme. There is no assurance that the investment objective of the scheme will be realised. |
| DSPBRFMP - Series 90 - 12M | March 14, 2013 | March 22, 2013 | March 24, 2014 | The primary investment objective of the scheme is to seek to generate returns and capital appreciation by investing in a portfolio of debt and money market securities. The scheme will invest only in such securities which mature on or before the date of maturity of the scheme. There is no assurance that the investment objective of the scheme will be realised. |
| DSPBRFMP - Series 94 - 12M | March 25, 2013 | March 26, 2013 | March 27, 2014 | The primary investment objective of the scheme is to seek to generate returns and capital appreciation by investing in a portfolio of debt and money market securities. The scheme will invest only in such securities which mature on or before the date of maturity of the scheme. There is no assurance that the investment objective of the scheme will be realised. |
| DSPBRFMP - Series 106 - 3M | July 29, 2013 | August 08, 2013 | November 05, 2013 | The primary investment objective of the scheme is to seek to generate returns and capital appreciation by investing in a portfolio of debt and money market securities. The scheme will invest only in such securities which mature on or before the date of maturity of the scheme. There is no assurance that the investment objective of the scheme will be realised. |
| DSPBRFMP - Series 112 - 3M | August 26, 2013 | August 30, 2013 | November 28, 2013 | The primary investment objective of the scheme is to seek to generate returns and capital appreciation by investing in a portfolio of debt and money market securities. The scheme will invest only in such securities which mature on or before the date of maturity of the scheme. There is no assurance that the investment objective of the scheme will be realised. |



| Scheme Name | Date of Launch | Date of Allotment | Maturity date | Investment objective |
|----------------------------|--------------------|--------------------|-------------------|-----------------------------------------------------------------------|
| DSPBRFMP - Series 114 - 3M | August 29, 2013 | September 06, 2013 | December 03, 2013 | The primary investment objective of the scheme is to seek to |
| | | | | generate returns and capital appreciation by investing in a portfolio |
| | | | | of debt and money market securities. The scheme will invest only |
| | | | | in such securities which mature on or before the date of maturity |
| | | | | of the scheme. There is no assurance that the investment objective |
| | | | | of the scheme will be realised. |
| DSPBRFMP - Series 116 - 3M | September 06, 2013 | September 16, 2013 | December 11, 2013 | The primary investment objective of the scheme is to seek to |
| | | | | generate returns and capital appreciation by investing in a portfolio |
| | | | | of debt and money market securities. The scheme will invest only |
| | | | | in such securities which mature on or before the date of maturity |
| | | | | of the scheme. There is no assurance that the investment objective |
| | | | | of the scheme will be realised. |

For list of Schemes of DSP BlackRock Mutual Fund and short names:

| DSPBREF DSP BlackRock Equity Fund DSPBRIF DSP BlackRock Liquidity Fund DSPBRBAIF DSP BlackRock Balanced Fund DSPBRGF DSP BlackRock Government Securities Fund DSPBRTBF DSP BlackRock Government Securities Fund DSPBRTBF DSP BlackRock Treasury Bill Fund DSPBRTF DSP BlackRock Technology.com Fund DSPBRTF DSP BlackRock Opportunities Fund DSPBRSTF DSP BlackRock Top 100 Equity Fund DSPBRTEF DSP BlackRock Top 100 Equity Fund DSPBRIOF DSP BlackRock MIP Fund (Monthly income is not assured and is subject to availability of distributable surplus) DSPBRITF (The Infrastructure Growth and Economic Reforms Fund) DSPBRMMF DSPBRMMF DSP BlackRock Money Manager Fund DSPBRSMF DSP BlackRock Small and Mid Cap Fund DSPBRSBF DSP BlackRock Strategic Bond Fund DSPBRSBF DSP BlackRock World Gold Fund DSPBRMGF DSP BlackRock Micro Cap Fund DSPBRMGF DSP BlackRock Micro Cap Fund DSPBRMGF DSP BlackRock Micro Cap Fund | Short Name | Full Name |
|--------------------------------------------------------------------------------------------------------------------------------------------------------------------------------------------------------------------------------------------------------------------------------------------------------------------------------------------------------------------------------------------------------------------------------------------------------------------------------------------------------------------------------------------------------------------------------------------------------------------------------------------------------------------------------------------------------------------------------------------------------------------------------------------------------------------------------------------------------------------------------------------------------------------------------------------------------------------------------------------------------------------------------------------------------------------------------------------------------------------------------------------------------------------------------------------------------------------------------------------------------------------------------------------------------------------------------------------------------------------------------------------------------------------------------------------------------------------------------------------------------------------------------------------------------------------------------------------------------------------------------------------------------------------------------------------------------------------------------------------------------------------------------------------------------------------------------------------------------------------------------------------------------------------------------------------------------------------------------------------------------------------------------------------------------------------------------------------------------------------------------|----------------------------|-----------------------------------------|
| DSPBRIF DSP BlackRock Liquidity Fund DSPBRABIF DSP BlackRock Government Securities Fund DSPBRTBF DSP BlackRock Government Securities Fund DSPBRTBF DSP BlackRock Treasury Bill Fund DSPBRTF DSP BlackRock Treasury Bill Fund DSPBRTF DSP BlackRock Sport Trem Fund DSPBRSTF DSP BlackRock Short Term Fund DSPBRSTF DSP BlackRock Short Term Fund DSPBRTEF DSP BlackRock Short Term Fund DSPBRNIF DSP BlackRock Short Term Fund DSPBRNIF DSP BlackRock MiP Fund (Monthly income is not assured and is subject to availability of distributable surplus) DSPBRIFF DSP BlackRock India T.I.G.E.R Fund (The Infrastructure Growth and Economic Reforms Fund) DSPBRMMF DSP BlackRock Money Manager Fund DSPBRSMF DSP BlackRock Small and Mid Cap Fund DSPBRSMF DSP BlackRock Small and Mid Cap Fund DSPBRSBF DSP BlackRock World Gold Fund DSPBRNGF DSP BlackRock World Gold Fund DSPBRNGF DSP BlackRock World Gold Fund DSPBRNMF DSP BlackRock World Gold Fund DSPBRNMF DSP BlackRock World Gold Fund DSPBRNMF DSP BlackRock World Gold Fund DSPBRWF DSP BlackRock World Hold Fund DSPBRWMF DSP BlackRock World Mining Fund DSPBRWF DSP BlackRock World Mining Fund DSPBRWMF DSP BlackRock World Mining Fund DSPBRFMP 12M Series 19 DSPBRWMF DSP BlackRock Foreus 25 Fund DSPBRFMP - 12M Series 20 DSPBRRMP - 12M Series 21 DSPBRRMP - 12M Series 21 DSPBRRMP - 12M Series 22 DSPBRRMP - 12M Series 21 DSPBRRMP - 12M Series 21 DSPBRRMP - 12M Series 22 DSPBRFMP - 12M Series 24 DSPBRFMP - 12M Series 24 DSPBRFMP - 12M Series 24 DSPBRFMP - 12M Series 24 DSPBRFMP - 12M Series 24 DSPBRFMP - Series 16 - 12M DSPBRFMP - Series 17 - 12M DSPBRFMP Series 17 - 12M DSPBRFMP Series 18 - 12M DSPBRFMP S | DSPBRBF | DSP BlackRock Bond Fund |
| DSPBRLF DSP BlackRock Liquidity Fund DSPBRBalF DSP BlackRock Government Securities Fund DSPBRTBF DSP BlackRock Treasury Bill Fund DSPBRTBF DSP BlackRock Treasury Bill Fund DSPBRTF DSPBRTF DSP BlackRock Treasury Bill Fund DSPBRTF DSPBRTF DSP BlackRock Sport Term Fund DSPBRTF DSP BlackRock Short Term Fund DSPBRTF DSP BlackRock Income Opportunities Fund DSPBRMIPF DSP BlackRock Mir Fund (Monthly income is not assured and is subject to availability of distributable surplus) DSP BlackRock India T.I.G.E.R Fund (The Infrastructure Growth and Economic Reforms Fund) DSPBRMMF DSP BlackRock Money Manager Fund DSPBRSMF DSP BlackRock Small and Mid Cap Fund DSPBRSMF DSP BlackRock Small and Mid Cap Fund DSPBRSBF DSP BlackRock World Gold Fund DSPBRNGF DSPBRNGF DSP BlackRock World Gold Fund DSPBRNMF DSPBRWGF DSP BlackRock World Gold Fund DSPBRWGF DSPBRWGF DSP BlackRock World Gold Fund DSPBRWMF DSPBRWMF DSP BlackRock World Hard DSPBRWMF DSPBRWMF DSP BlackRock World Hard DSPBRWMF DSP BlackRock World Hard DSPBRWMF DSP BlackRock World Hard DSPBRWMF DSP BlackRock World Hard DSPBRWMF DSP BlackRock World Hard DSPBRWMF DSP BlackRock World Hard DSPBRWMF DSP BlackRock World Mining Fund DSPBRWMF DSP BlackRock World Hard DSP BlackRock World Hard DSPBRWMF DSPBRWMF DSP BlackRock World Hard DSP BlackRock World Hard DSPBRWMF DSPBRWMF DSPBRMMF DSPBRMMF DSP BlackRock World Hard DSPBRMMF DSPBRRMP DSP BlackRock World Hard DSPBRFMP DSPBRMMF DSPBRRMP DSPBRMMF DSPBRRMP DSPBRMMF DSPBRMMF DSPBRMMF DSPBRMMF DSPBRMMF DSPBRMMF DSPBRMMF DSPBRMMF DSPBRMMF DSPBRMMF DSPBRMMF DSPBRMMF DSPBRMMF DSPBRMMF DSPBRMMF DSPBRMMF DSPBRMMF DSPBRMMF DSPBRMMF DSPBRMMF DSPBRMMF DSPBRMMF DSPBRMMF DSPBRMMF DSPBRMMF DSPBRMMF DSPBRMMF DSPBRMMF DSPBRMMF DSPBRMMF DSPBRMMF DSPBRMMF DSPBRMMF DSPBRMMF DSPBRMMF DSPBRMMF DSPBRMMF DSPBRMMF DSPBRMMF DSPRMMF DSPBRMMF DSPBRMMF | DSPBREF | DSP BlackRock Equity Fund |
| DSPBRBalF DSP BlackRock Balanced Fund DSPBRGF DSP BlackRock Government Securities Fund DSPBRTB DSP BlackRock Treasury Bill Fund DSPBRTF DSP BlackRock Technology.com Fund DSPBRTF DSP BlackRock Technology.com Fund DSPBRTF DSP BlackRock Sport Tierm Fund DSPBRTF DSP BlackRock Short Term Fund DSPBRTF DSP BlackRock Top 100 Equity Fund DSPBRTF DSP BlackRock Mill Fund (Monthly income is not assured and is subject to availability of distributable surplus) DSP BlackRock India T.I.G.E.R Fund (The Infrastructure Growth and Economic Reforms Fund) DSPBRMMF DSP BlackRock Money Manager Fund DSPBRSMF DSP BlackRock Small and Mid Cap Fund DSPBRSMF DSP BlackRock Small and Mid Cap Fund DSPBRNGF DSP BlackRock World Gold Fund DSPBRNGF DSP BlackRock World Gold Fund DSPBRNREF DSP BlackRock World Energy Fund DSPBRNREF DSP BlackRock World Agriculture Fund DSPBRWF DSP BlackRock World Agriculture Fund DSPBRWF DSP BlackRock World Agriculture Fund DSPBRWF DSP BlackRock World Agriculture Fund DSPBRWAF DSP BlackRock World Agriculture Fund DSPBRFWP 12M Series 19 DSPBRRMP 12M Series 20 DSPBRFWP 12M Series 21 DSPBRFWP 12M Series 21 DSPBRFWP 12M Series 21 DSPBRFWP 12M Series 21 DSPBRFWP 12M Series 21 DSPBRFWP 12M Series 21 DSPBRFWP 12M Series 21 DSPBRFWP 12M Series 21 DSPBRFWP 12M Series 21 DSPBRFWP 12M Series 22 DSPBRFWP 12M Series 21 DSPBRFWP 12M Series 21 DSPBRFWP 12M Series 21 DSPBRFWP Series 12 12M DSPBRFWP Ser | DSPBRLF | |
| DSPBROF DSPBRTBF DSP BlackRock Treasury Bill Fund DSPBRTF DSP BlackRock Treasury Bill Fund DSPBRTF DSP BlackRock Treasury Bill Fund DSPBROF DSPBRTF DSP BlackRock Short Term Fund DSPBRSTF DSP BlackRock Short Term Fund DSPBRTF DSP BlackRock Short Term Fund DSPBRTF DSP BlackRock Nor 10 D6 Equity Fund DSPBRIOF DSPBRIOF DSP BlackRock MiP Fund (Monthly income is not assured and is subject to availability of distributable surplus) DSPBRTF DSP BlackRock Income Opportunities Fund DSPBRITF DSPBRITF DSP BlackRock Income Opportunities Fund DSPBRMMF DSP BlackRock Money Manager Fund DSPBRSBF DSP BlackRock Small and Mid Cap Fund DSPBRSBF DSP BlackRock Small and Mid Cap Fund DSPBRNGF DSP BlackRock World Gold Fund DSPBRNGF DSPBRNGF DSP BlackRock World Gold Fund DSPBRNGF DSPBRNNEF DSP BlackRock World Energy Fund DSPBRNWF DSP BlackRock World Lerery Fund DSPBRWF DSP BlackRock World Mining Fund DSPBRWF DSP BlackRock World Mining Fund DSPBRWAF DSP BlackRock World Mining Fund DSPBRNAF DSP BlackRock World Mining Fund DSPBRNAF DSP BlackRock World Agriculture Fund DSPBRDF DSP BlackRock World Agriculture Fund DSPBRDFF DSPBRMPP - 12M - Series 18 DSPBRFMP - 12M - Series 4 DSPBRFMP - 13M - Series 4 DSPBRFMP - 12M - Series 18 DSPBRFMP - 12M - Series 20 DSPBRFMP - 12M - Series 21 DSPBRFMP - 12M - Series 21 DSPBRFMP - 12M - Series 22 DSPBRFMP - 12M - Series 23 DSPBRFMP - 12M - Series 24 DSPBRFMP - 12M - Series 25 DSPBRFMP - 12M - Series 26 DSPBRFMP - 12M - Series 26 DSPBRFMP - 12M - Series 26 DSPBRFMP - 12M - Series 26 DSPBRFMP - 12M - Series 27 DSPBRFMP - 12M - Series 29 DSPBRFMP - 12M - Series 20 DSPBRFMP - 12M - Series 21 DSPBRFMP - 12M - Series 24 DSPBRFMP - Series 10 - 12M DSPBRFMP - Series 10 - 12M DS | | |
| DSPBRTBF DSPBRTF DSPBRAFF DSPBBLackRock Opportunities Fund DSPBRTF DSPBRAFF DSPBBLACKROCK Income Opportunities Fund DSPBRAFF DSPBRAFF DSPBBLACKROCK India T.I.G.E.R Fund (The Infrastructure Growth and Economic Reforms Fund) DSPBRAMF DSPBRAMF DSPBRAMF DSPBRAMF DSPBBLACKROCK Money Manager Fund DSPBRAFF DSPBBLACKROCK Small and Mid Cap Fund DSPBRAFF DSPBBLACKROCK Small and Mid Cap Fund DSPBRAFF DSPBBLACKROCK World Gold Fund DSPBRAFF DSPBBLACKROCK World Gold Fund DSPBRAFF DSPBRAFF DSPBBLACKROCK World Gold Fund DSPBRAFF DSPBRAFF DSPBBLACKROCK World Mining Fund DSPBRAFF DSPBRAFF DSPBBLACKROCK World Mining Fund DSPBRAFF DSPBRAFF DSPBBLACKROCK World Mining Fund DSPBRAFF DSPBBLACKROCK World Mining Fund DSPBRAFF DSPBBLACKROCK World Mining Fund DSPBRAFF DSPBBLACKROCK World Mining Fund DSPBRAFF DSPBBLACKROCK World Mining Fund DSPBRAFF DSPBBLACKROCK World Mining Fund DSPBRAFF DSPBBLACKROCK World Mining Fund DSPBRAFF DSPBBLACKROCK World Mining Fund DSPBRAFF DSPBBLACKROCK World Mining Fund DSPBRAFF DSPBBLACKROCK World Mining Fund DSPBRAFF DSPBBLACKROCK World Mining Fund DSPBRAFF DSPBBLACKROCK World Mining Fund DSPBRAFF DSPBBLACKROCK World Mining Fund DSPBRAFF DSPBBLACKROCK WORLD DSPBRAFF DSPBBLACKROCK WORLD DSPBRAFF DSPBRAFF DSPBLACKROCK WORLD DSPBRAFF DSPBLACKROCK WORLD DSPBRAFF DSPBLACKROCK WORLD DSPBRAFF DSPBLACKROCK WORLD DSPBRAFF DSPBLACKROCK WORLD DSPBRAFF DSPBLACKROCK WORLD DSPBLACKROCK WORLD DSPBLACKROCK WORLD DSPBLACKROCK WORLD DSPBLACKROCK WORLD DSPBLACKROCK WORLD DSPBLACKROCK WORLD DSPBLACKROCK WORLD DSPBLACKROCK WORLD DSPBLACKROCK WORLD DSPBLACKROCK WORLD DSPBLACKROCK WORLD DSPBLACKROCK WORLD DSPBLACKROCK WORLD DSPBLACKROCK WORLD DSPBLACKROCK WORLD DSPBLACKROCK WORLD DSPBLACKROCK WORLD DSPBLACKR | | |
| DSPBRTF DSP BlackRock Technology.com Fund DSPBROF DSP BlackRock Sportunities Fund DSPBRSTF DSP BlackRock Short Term Fund DSPBRTEF DSP BlackRock Short Term Fund DSPBRTEF DSP BlackRock Income Opportunities Fund DSPBRIOF DSPBRIOF DSP BlackRock Income Opportunities Fund DSPBRIOF DSP BlackRock Informe Opportunities Fund DSP BlackRock Mile Fund (Monthly income is not assured and is subject to availability of distributable surplus) DSP BlackRock Mile Tund (Monthly income is not assured and is subject to availability of distributable surplus) DSPBRITF (The Infrastructure Growth and Economic Reforms Fund) DSPBRSMF DSP BlackRock Money Manager Fund DSPBRSMF DSP BlackRock Money Manager Fund DSPBRSMF DSP BlackRock Small and Mid Cap Fund DSPBRSF DSP BlackRock Strategic Bond Fund DSPBRNGF DSP BlackRock Micro Cap Fund DSPBRNGF DSP BlackRock Wicro Cap Fund DSPBRNGF DSPBRWEF DSP BlackRock World Gold Fund DSPBRNGF DSPBRWEF DSP BlackRock World Moning Fund DSPBRWMF DSPBRWMF DSP BlackRock World Mining Fund DSPBRWMF DSP BlackRock World Agriculture Fund DSPBRWAF DSP BlackRock World Agriculture Fund DSPBRNAF DSPBRADAF DSP BlackRock Banking & PSU Debt Fund DSPBRRMP - 12M - Series 18 DSPBRRMP - 12M - Series 19 DSPBRRMP - 12M - Series 20 DSPBRRMP - 12M - Series 21 DSPBRRMP - 12M - Series 21 DSPBRRMP - 12M - Series 22 DSPBRFMP - 12M - Series 21 DSPBRFMP - 12M - Series 22 DSPBRFMP - 12M - Series 23 DSPBRFMP - 12M - Series 24 DSPBRFMP - 12M - Series 25 DSPBRFMP - 12M - Series 26 DSPBRFMP - 12M - Series 26 DSPBRFMP - 12M - Series 26 DSPBRFMP - Series 10 - 12M DSPBRFMP - Series 11 - 12M DSPBRFMP - Series 12 - 12M DSPBRFMP - Series 12 - 12M DSPBRFMP - Series 13 - 12M DSPBRFMP - Series 14 - 12M DSPBRFMP - Series 16 - 12M DSPBRFMP - Series 16 - 12M DSPBRFMP - Series 16 - 12M DSPBRFMP - Series 16 - 12M DSPBRFMP - Series 18 - 12M | | |
| DSPBROF DSPBRSTF DSP BlackRock Sportunities Fund DSPBRSTF DSP BlackRock Top 100 Equity Fund DSPBRTEF DSP BlackRock Top 100 Equity Fund DSPBRIOF DSPBRIOF DSPBRIOF DSP BlackRock Norme Opportunities Fund DSP BlackRock MIP Fund (Monthly income is not assured and is subject to availability of distributable surplus) DSPBRIF DSPBRIF (The Infrastructure Growth and Economic Reforms Fund) DSPBRSMF DSPBRSMF DSP BlackRock Money Manager Fund DSPBRSMF DSP BlackRock Tax Saver Fund DSPBRSBF DSP BlackRock Tax Saver Fund DSPBRSBF DSP BlackRock Strategic Bond Fund DSPBRNGF DSPBRNGF DSP BlackRock World Gold Fund DSPBRNGF DSPBRNGF DSP BlackRock Micro Cap Fund DSPBRNGF DSPBRNGF DSP BlackRock World Energy Fund DSPBRWGF DSPBRWGF DSP BlackRock World Mining Fund DSPBRWGF DSP BlackRock World Agriculture Fund DSPBRWAF DSP BlackRock World Agriculture Fund DSPBRWAF DSPBRWAF DSP BlackRock World Agriculture Fund DSPBRNAF DSPBRWAF DSP BlackRock World Agriculture Fund DSPBRSBF DSPBRWAF DSP BlackRock World Agriculture Fund DSPBROSPBRWAF DSP BlackRock World Agriculture Fund DSPBRWAF DSPBRADAF DSP BlackRock World Agriculture Fund DSPBRBDAF DSPBRBPDF DSPBRMP - 12M - Series 18 DSPBRFMP - 12M - Series 18 DSPBRFMP - 12M - Series 19 DSPBRFMP - 12M - Series 19 DSPBRFMP - 12M - Series 19 DSPBRFMP - 12M - Series 19 DSPBRFMP - 12M - Series 20 DSPBRFMP - 12M - Series 21 DSPBRFMP - 12M - Series 23 DSPBRFMP - 12M - Series 24 DSPBRFMP - 12M - Series 25 DSPBRFMP - 12M - Series 26 DSPBRFMP - 12M - Series 26 DSPBRFMP - Series 6 - 12M DSPBRFMP - Series 16 - 12M DSPBRFMP - Series 18 - 12M DSPBRFMP - Series 18 - 12M DSPBRFMP - Series 18 - 12M DSPBRFMP - Series 18 - 12M DSPBRFMP - Series 18 - 12M DSPBRFMP - Series 18 - 12M DSPBRFMP - Series 18 - 12M | | |
| DSPBRTEF DSP BlackRock Short Term Fund DSPBRTEF DSP BlackRock Income Opportunities Fund DSPBRIOF DSP BlackRock Income Opportunities Fund DSPBRIOF DSP BlackRock Income Opportunities Fund DSPBRIOF Is a surplus DSPBRIIF Is not assured and is subject to availability of distributable surplus) DSP BlackRock India T.I.G.E.R Fund (The Infrastructure Growth and Economic Reforms Fund) DSPBRSMF DSP BlackRock Money Manager Fund DSPBRSMF DSP BlackRock Small and Mid Cap Fund DSPBRSMF DSP BlackRock Strategie Bond Fund DSPBRSBF DSP BlackRock Strategie Bond Fund DSPBRWGF DSP BlackRock Morid Gold Fund DSPBRNMF DSP BlackRock Morid Gold Fund DSPBRNMF DSP BlackRock Nover James DSPBRNRF DSP BlackRock World Gold Fund DSPBRWGF DSP BlackRock World Gold Fund DSPBRWGF DSP BlackRock World Energy Fund DSPBRWGF DSP BlackRock World Energy Fund DSPBRWGF DSP BlackRock World Mining Fund DSPBRWGF DSP BlackRock World Agriculture Fund DSPBRWGF DSP BlackRock US Flexible* Equity Fund (*The term "Flexible" in the name of the Scheme signifies that the Investment Manager of the Underlying Fund can invest either in growth or value investment characteristic securities placing an emphasis as the market outlook warrants). DSPBRRMP 13M - Series 18 DSP BlackRock Dynamic Asset Allocation Fund DSPBRRMP - 12M - Series 18 DSP BlackRock FMP - 13M - Series 18 DSPBRFMP - 12M - Series 20 DSP BlackRock FMP - 12M - Series 21 DSPBRFMP - 12M - Series 21 DSP BlackRock FMP - 12M - Series 22 DSPBRFMP - 12M - Series 23 DSP BlackRock FMP - 12M - Series 24 DSPBRFMP - 12M - Series 24 DSP BlackRock FMP - 12M - Series 25 DSPBRFMP - 12M - Series 25 DSP BlackRock FMP - 12M - Series 26 DSPBRFMP - 12M - Series 25 DSP BlackRock FMP - 12M - Series 26 DSPBRFMP - Series 16 - 12M DSP BlackRock FMP - Series 10 - 12M DSPBRFMP - Series 16 - 12M DSP BlackRock FMP - Series 11 - 12M DSPBRFMP - Series 16 - 12M DSP BlackRock FMP - Series 11 - 12M DSPBRFMP - Series 16 - 12M DSP BlackRock FMP - Series 11 - 12M DSPBRFMP - Series 18 - 12M DSP BlackRock FMP - Series 11 - 12M DSPBRFMP - Series 16 - 12 | | |
| DSPBRTEF DSPBRIOF DSP BlackRock Income Opportunities Fund DSP BlackRock MIP Fund (Monthly income is not assured and is subject to availability of distributable surplus) DSP BlackRock India T.I.G.E.R Fund (Monthly income is not assured and is subject to availability of distributable surplus) DSPBRITF (The Infrastructure Growth and Economic Reforms Fund) DSPBRITF (The Infrastructure Growth and Economic Reforms Fund) DSPBRSMF DSP BlackRock Money Manager Fund DSPBRSMF DSP BlackRock Small and Mid Cap Fund DSPBRSBF DSP BlackRock Small and Mid Cap Fund DSPBRSBF DSP BlackRock Strategic Bond Fund DSPBRSWGF DSP BlackRock World Gold Fund DSPBRWGF DSP BlackRock World Gold Fund DSPBRNRNEF DSP BlackRock Micro Cap Fund DSPBRWGF DSP BlackRock Norld Energy Fund DSPBRWGF DSP BlackRock World Mining Fund DSPBRWGF DSP BlackRock World Mining Fund DSPBRWGF DSP BlackRock World Mining Fund DSPBRWGF DSP BlackRock World Mining Fund DSPBRWAF DSP BlackRock World Mining Fund DSPBRIDS BlackRock World Mining Fund DSPBRIDS BlackRock World Mining Fund DSPBRIDS BlackRock World Mining Fund DSPBRWAF DSP BlackRock World Mining Fund DSPBRBAF DSP BlackRock World Mining Fund DSPBRBAF DSP BlackRock World Mining Fund DSPBRBAF DSP BlackRock World Mining Fund DSPBRFWAF DSPBRFWAF DSP BlackRock World Mining Fund DSPBRFWAF DSPBRFWAF DSP BlackRock World Mining Fund DSPBRFWAF DSPBRFWAF DSP BlackRock FMP - 12M - Series 10 DSPBRFWAF DSPBRFWAF DSP BlackRock FMP - 12M - Series 10 DSPBRFWAF - 12M - Series 20 DSPBRFWAF - 12M - Series 21 DSPBRFWAF - 12M - Series 22 DSPBRFWAF - 12M - Series 23 DSPBRFWAF - 12M - Series 24 DSPBRFWAF - 12M - Series 24 DSPBRFWAF - 12M - Series 25 DSPBRFWAF - 12M - Series 2 | | |
| DSPBRIOF DSP BlackRock Income Opportunities Fund DSP BlackRock MIP Fund (Monthly income is not assured and is subject to availability of distributable surplus) DSP BlackRock India T.I.G.E.R Fund (The Infrastructure Growth and Economic Reforms Fund) DSPBRMMF DSPBRSMF DSP BlackRock Money Manager Fund DSPBRSMF DSP BlackRock Money Manager Fund DSPBRSBF DSP BlackRock Tax Saver Fund DSPBRSBF DSP BlackRock Strategic Bond Fund DSPBRWGF DSP BlackRock World Gold Fund DSPBRNKF DSP BlackRock World Gold Fund DSPBRNRNEF DSP BlackRock World Energy Fund DSPBRWGF DSP BlackRock World Energy Fund DSPBRWGF DSP BlackRock World Mining Fund DSPBRWGF DSP BlackRock World Agriculture Fund DSPBRWAF DSP BlackRock World Agriculture Fund DSP BlackRock World Agriculture Fund DSPBRUSFEF DSP BlackRock World Agriculture Fund DSP BlackRock World Agriculture Fund DSP BlackRock World Spexible* Equity Fund (*The term "Flexible" in the name of the Scheme signifies that the Investment Manager of the Underlying Fund can invest either in growth or value investment characteristic securities placing an emphasis as the market outlook warrants). DSPBRBDAAF DSP BlackRock Dynamic Asset Allocation Fund DSPBRFMP - 12M - Series 19 DSPBRFMP - 12M - Series 19 DSPBRFMP - 12M - Series 19 DSPBRFMP - 12M - Series 20 DSPBRFMP - 12M - Series 21 DSP BlackRock FMP - 12M - Series 20 DSPBRFMP - 12M - Series 20 DSPBRFMP - 12M - Series 21 DSPBRFMP - 12M - Series 23 DSPBRFMP - 12M - Series 24 DSPBRFMP - 12M - Series 25 DSPBRFMP - 12M - Series 26 DSPBRFMP - 12M - Series 27 DSPBRFMP - 12M - Series 28 DSPBRFMP - 12M - Series 29 DSPBRFMP - 12M - Series 20 DSPBRFMP - 12M - Series 20 DSPBRFMP - 12M - Series 21 DSPBRFMP - 12M - Series 23 DSPBRFMP - 12M - Series 24 DSPBRFMP - 12M - Series 25 DSPBRFMP - 12M - Series 26 DSPBRFMP - 12M - Series 27 DSPBRFMP - 12M - Series 28 DSPBRFMP - 12M - Series 29 DSPBRFMP - Series 16 - 12M DSPBRFMP - Series 17 - 12M DSPBRFMP - Series 18 - 12M DSPBRFMP - Series 18 - 12M DSPBRFMP - Series | | |
| DSPBRMIPF DSPBRMIPF DSPBRITF DSP BlackRock India T.I.G.E.R Fund (The Infrastructure Growth and Economic Reforms Fund) DSP BlackRock Money Manager Fund DSPBRSMF DSP BlackRock Money Manager Fund DSPBRSMF DSP BlackRock Tax Saver Fund DSPBRSBF DSP BlackRock Tax Saver Fund DSPBRSBF DSP BlackRock World Gold Fund DSPBRNGF DSP BlackRock World Gold Fund DSPBRNRNEF DSP BlackRock World Gold Fund DSPBRNRNEF DSP BlackRock World Gold Fund DSPBRWEF DSP BlackRock World Mining Fund DSPBRWEF DSP BlackRock World Mining Fund DSPBRWAF DSP BlackRock World Mining Fund DSPBRWAF DSP BlackRock World Mining Fund DSPBRRVAF DSP BlackRock USF lexible* Equity Fund (*The term "Flexible" in the name of the Scheme signifies that the Investment Manager of the Underlying Fund can invest either in growth or value investment characteristic securities placing an emphasis as the market outlook warrants). DSPBRBADAAF DSPBRBADAAF DSP BlackRock Dynamic Asset Allocation Fund DSPBRRMP - 12M - Series 4 DSP BlackRock FMP - 13M - Series 4 DSPBRFMP - 12M - Series 21 DSPBRFMP - 12M - Series 20 DSPBRFMP - 12M - Series 21 DSPBRFMP - 12M - Series 20 DSPBRFMP - 12M - Series 21 DSPBRFMP - 12M - Series 20 DSPBRFMP - 12M - Series 24 DSPBRFMP - 12M - Series 20 DSPBRFMP - 12M - Series 20 DSPBRFMP - 12M - Series 21 DSPBRFMP - 12M - Series 22 DSPBRFMP - 12M - Series 23 DSPBRFMP - 12M - Series 24 DSPBRFMP - 12M - Series 25 DSPBRFMP - 12M - Series 25 DSPBRFMP - 12M - Series 25 DSPBRFMP - 12M - Series 26 DSPBRFMP - 12M - Series 27 DSPBRFMP - 12M - Series 29 DSPBRFMP - 12M - Series 20 DSPBRFMP - 12M - Series 25 DSPBRFMP - 12M - Series 26 DSPBRFMP - 12M - Series 27 DSPBRFMP - 12M - Series 27 DSPBRFMP - 12M - Series 29 DSPBRFMP - 12M - Series 20 DSPBRFMP - 12M - Series 21 DSPBRFMP - 12M - Series 24 DSPBRFMP - 12M - Series 25 DSPBRFMP - 12M - Series 26 DSPBRFMP - Series 16 - 12M DSPBRFMP - Series 17 - 12M DSPBRFMP - Series 18 - 12M DSPBRFMP - Series 18 - 12M DSPBRFMP - Series 19 - 12M DSPBRFMP - Series 10 - 12M DSPBRFMP - Series 10 - 12M DSPBRFMP - Series 11 | | DSP BlackRock Income Opportunities Fund |
| DSPBRMIPF is not assured and is subject to availability of distributable surplus) DSP BlackRock India T.I.G.E.R Fund (The Infrastructure Growth and Economic Reforms Fund) DSPBRMMF DSP BlackRock Money Manager Fund DSPBRSMF DSP BlackRock Small and Mid Cap Fund DSPBRSBF DSP BlackRock Small and Mid Cap Fund DSPBRSBF DSP BlackRock Strategic Bond Fund DSPBRSBF DSP BlackRock World Gold Fund DSPBRNRNEF DSP BlackRock Micro Cap Fund DSPBRNRNEF DSP BlackRock World Energy Fund DSPBRWWF DSP BlackRock World Energy Fund DSPBRWMF DSP BlackRock World Agriculture Fund DSPBRWAF DSP BlackRock US Flexible* Equity Fund (*The term "Flexible" in the name of the Scheme signifies that the Investment Manager of the Underlying Fund can invest either in growth or value investment characteristic securities placing an emphasis as the market outlook warrants). DSPBRBDAAF DSPBRBADAAF DSP BlackRock Banking & PSU Debt Fund DSPBRBADAAF DSP BlackRock Dynamic Asset Allocation Fund DSPBRFMP - 12M - Series 19 DSPBRFMP - 12M - Series 19 DSPBRFMP - 12M - Series 19 DSPBRFMP - 12M - Series 20 DSPBRFMP - 12M - Series 21 DSP BlackRock FMP - 12M - Series 22 DSPBRFMP - 12M - Series 21 DSP BlackRock FMP - 12M - Series 22 DSPBRFMP - 12M - Series 23 DSPBRFMP - 12M - Series 24 DSP BlackRock FMP - 12M - Series 25 DSPBRFMP - 12M - Series 25 DSP BlackRock FMP - 12M - Series 26 DSPBRFMP - 12M - Series 27 DSPBRFMP - 12M - Series 29 DSPBRFMP - 12M - Series 20 DSPBRFMP - 12M - Series 21 DSPBRFMP - 12M - Series 25 DSPBRFMP - 12M - Series 26 DSPBRFMP - 12M - Series 27 DSPBRFMP - 12M - Series 28 DSPBRFMP - 12M - Series 29 DSPBRFMP - 12M - Series 20 DSPBRFMP - 12M - Series 21 DSPBRFMP - 12M - Series 21 DSPBRFMP - 12M - Series 23 DSPBRFMP - 12M - Series 24 DSPBRFMP - 12M - Series 25 DSPBRFMP - 12M - Series 26 DSPBRFMP - Series 6 - 12M DSPBRFMP - Series 16 - 12M DSPBRFMP - Series 16 - 12M DSPBRFMP - Series 16 - 12M DSPBRFMP - Series 18 - 12M DSPBRFMP - Series 18 - 12M DSPBRFMP - Series 18 - 12M DSPBRFMP - Series | 23.2 | |
| distributable surplus) DSP BlackRock India T.I.G.E.R Fund (The Infrastructure Growth and Economic Reforms Fund) DSPBRMMF DSP BlackRock Money Manager Fund DSPBRSMF DSP BlackRock Small and Mid Cap Fund DSPBRSBF DSP BlackRock Tax Saver Fund DSPBRSBF DSP BlackRock World Gold Fund DSPBRWGF DSP BlackRock Micro Cap Fund DSPBRNRNEF DSP BlackRock World Gold Fund DSPBRWGF DSP BlackRock World Energy Fund DSPBRWGF DSP BlackRock World Energy Fund DSPBRWMF DSP BlackRock World Mining Fund DSPBRWMF DSP BlackRock World Mining Fund DSPBRWAF DSP BlackRock World Agriculture Fund DSPBRWAF DSP BlackRock Us Flexible* Equity Fund (*The term "Flexible" in the name of the Scheme signifies that the Investment Manager of the Underlying Fund can invest either in growth or value investment characteristic securities placing an emphasis as the market outlook warrants). DSPBRBDAAF DSP BlackRock Banking & PSU Debt Fund DSPBRFMP - 13M - Series 4 DSP BlackRock FMP - 13M - Series 4 DSPBRFMP - 12M - Series 19 DSP BlackRock FMP - 12M - Series 18 DSPBRFMP - 12M - Series 20 DSP BlackRock FMP - 12M - Series 20 DSPBRFMP - 12M - Series 21 DSPBRFMP - 12M - Series 22 DSPBRFMP - 12M - Series 23 DSPBRFMP - 12M - Series 24 DSPBRFMP - 12M - Series 25 DSPBRFMP - 12M - Series 26 DSPBRFMP - 12M - Series 27 DSPBRFMP - 12M - Series 29 DSPBRFMP - 12M - Series 21 DSPBRFMP - 12M - Series 25 DSPBRFMP - 12M - Series 26 DSPBRFMP - 12M - Series 27 DSPBRFMP - 12M - Series 28 DSPBRFMP - 12M - Series 29 DSPBRFMP - 12M - Series 20 DSPBRFMP - 12M - Series 21 DSPBRFMP - 12M - Series 25 DSPBRFMP - 12M - Series 26 DSPBRFMP - 12M - Series 27 DSPBRFMP - 12M - Series 29 DSPBRFMP - 12M - Series 20 DSPBRFMP - 12M - Series 21 DSPBRFMP - 12M - Series 21 DSPBRFMP - 12M - Series 25 DSPBRFMP - 12M - Series 26 DSPBRFMP - 12M - Series 27 DSPBRFMP - 12M - Series 29 DSPBRFMP - 12M - Series 29 DSPBRFMP - 12M - Series 29 DSPBRFMP - 12M - Series 30 DSPBRFMP - 12M - Series 31 DSPBRFMP - Series 6 - 12M DSPBRFMP - Series 10 - 12M DSP | DSPRRMIPE | |
| DSP BlackRock India T.I.G.E.R Fund (The Infrastructure Growth and Economic Reforms Fund) DSPBRMMF DSPBRSMF DSP BlackRock Money Manager Fund DSPBRSMF DSP BlackRock Small and Mid Cap Fund DSPBRSBF DSP BlackRock Small and Mid Cap Fund DSPBRSBF DSP BlackRock Strategic Bond Fund DSPBRSBF DSP BlackRock World Gold Fund DSPBRMCF DSPBRNRNEF DSP BlackRock Micro Cap Fund DSPBRWEF DSP BlackRock Morld Energy Fund DSPBRWEF DSP BlackRock World Energy Fund DSPBRWMF DSPBRWMF DSP BlackRock World Mining Fund DSPBRWAF DSP BlackRock World Agriculture Fund DSPBRWAF DSP BlackRock US Flexible* Equity Fund (*The term "Flexible" in the name of the Scheme signifies that the Investment Manager of the Underlying Fund can invest either in growth or value investment characteristic securities placing an emphasis as the market outlook warrants). DSPBRBADAAF DSPBRBADAAF DSPBRBADAAF DSP BlackRock Dynamic Asset Allocation Fund DSPBRRMP - 13M - Series 19 DSP BlackRock FMP - 12M - Series 18 DSPBRFMP - 12M - Series 19 DSP BlackRock FMP - 12M - Series 19 DSPBRFMP - 12M - Series 20 DSPBRFMP - 12M - Series 21 DSPBBRFMP - 12M - Series 21 DSPBBRFMP - 12M - Series 22 DSPBRFMP - 12M - Series 23 DSPBRFMP - 12M - Series 24 DSPBRFMP - 12M - Series 25 DSPBRFMP - 12M - Series 26 DSPBRFMP - 12M - Series 27 DSPBRFMP - 12M - Series 29 DSPBRFMP - 12M - Series 20 DSPBRFMP - 12M - Series 21 DSPBRFMP - 12M - Series 22 DSPBRFMP - 12M - Series 24 DSPBRFMP - 12M - Series 25 DSPBRFMP - 12M - Series 26 DSPBRFMP - 12M - Series 27 DSPBRFMP - 12M - Series 26 DSPBRFMP - 12M - Series 27 DSPBRFMP - 12M - Series 27 DSPBRFMP - 12M - Series 29 DSPBRFMP - 12M - Series 20 DSPBRFMP - 12M - Series 20 DSPBRFMP - 12M - Series 21 DSPBRFMP - 12M - Series 21 DSPBRFMP - 12M - Series 25 DSPBRFMP - 12M - Series 26 DSPBRFMP - 12M - Series 27 DSPBRFMP - 12M - Series 28 DSPBRFMP - 12M - Series 29 DSPBRFMP - 12M - Series 20 DSPBRFMP - 12M - Series 21 DSPBRFMP - 12M - Series 24 DSPBRFMP - Series 16 - 12M DSPBRFMP - Series 16 - 12M DSPBRFMP - Series 16 - 12M DSPBRFMP - Series 16 - 12M DSPBRFMP - Ser | DSI BIWWIII I | distributable surplus) |
| DSPBRITF (The Infrastructure Growth and Economic Reforms Fund) DSPBRMMF DSP BlackRock Money Manager Fund DSPBRSMF DSP BlackRock Small and Mid Cap Fund DSPBRSBF DSP BlackRock Strategic Bond Fund DSPBRSWGF DSP BlackRock World Gold Fund DSPBRNRNEF DSP BlackRock Micro Cap Fund DSPBRNRNEF DSP BlackRock Morld Energy Fund DSPBRWGF DSP BlackRock World Energy Fund DSPBRWGF DSP BlackRock World Mining Fund DSPBRWGF DSP BlackRock World Mining Fund DSPBRWAF DSP BlackRock World Mining Fund DSPBRWAF DSP BlackRock World Agriculture Fund DSP BlackRock World Agriculture Fund DSPBRWAF DSP BlackRock World Agriculture Fund DSPBRBACK ST Fund Can invest either in growth or value investment Manager of the Underlying Fund can invest either in growth or value investment characteristic securities placing an emphasis as the market outlook warrants). DSPBRBADAAF DSPBRBADAAF DSP BlackRock Banking & PSU Debt Fund DSPBRFMP - 13M - Series 4 DSP BlackRock FMP - 13M - Series 4 DSPBRFMP - 12M - Series 18 DSPBRFMP - 12M - Series 19 DSPBRFMP - 12M - Series 19 DSPBRFMP - 12M - Series 20 DSPBRFMP - 12M - Series 21 DSPBRFMP - 12M - Series 21 DSPBRFMP - 12M - Series 22 DSPBRFMP - 12M - Series 23 DSPBRFMP - 12M - Series 24 DSPBRFMP - 12M - Series 25 DSPBRFMP - 12M - Series 26 DSPBRFMP - 12M - Series 27 DSPBRFMP - 12M - Series 28 DSPBRFMP - 12M - Series 29 DSPBRFMP - 12M - Series 29 DSPBRFMP - 12M - Series 20 DSPBRFMP - 12M - Series 21 DSPBRFMP - 12M - Series 25 DSPBRFMP - 12M - Series 26 DSPBRFMP - 12M - Series 27 DSPBRFMP - 12M - Series 28 DSPBRFMP - 12M - Series 29 DSPBRFMP - 12M - Series 29 DSPBRFMP - 12M - Series 20 DSPBRFMP - 12M - Series 21 DSPBRFMP - 12M - Series 26 DSPBRFMP - 12M - Series 27 DSPBRFMP - 12M - Series 28 DSPBRFMP - 12M - Series 29 DSPBRFMP - Series 6 | | |
| DSPBRMMF DSP BlackRock Money Manager Fund DSPBRSMF DSP BlackRock Small and Mid Cap Fund DSPBRSBF DSP BlackRock Small and Mid Cap Fund DSPBRSBF DSP BlackRock Strategic Bond Fund DSPBRSBF DSP BlackRock World Gold Fund DSPBRWGF DSP BlackRock Micro Cap Fund DSPBRNRNEF DSP BlackRock Micro Cap Fund DSPBRNRNEF DSP BlackRock Natural Resources and New Energy Fund DSPBRWMF DSPBRWMF DSP BlackRock World Energy Fund DSPBRWMF DSP BlackRock World Mining Fund DSPBRF25F DSP BlackRock World Mining Fund DSPBRF25F DSP BlackRock World Agriculture Fund DSPBRSPBRWAF DSP BlackRock US Flexible* Equity Fund (*The term "Flexible" in the name of the Scheme signifies that the Investment Manager of the Underlying Fund can invest either in growth or value investment characteristic securities placing an emphasis as the market outlook warrants). DSPBRBDAAF DSPBRBDAAF DSP BlackRock Dynamic Asset Allocation Fund DSPBRFMP - 12M - Series 19 DSP BlackRock FMP - 12M - Series 18 DSPBRFMP - 12M - Series 19 DSPBRFMP - 12M - Series 20 DSPBRFMP - 12M - Series 21 DSPBRFMP - 12M - Series 22 DSPBRFMP - 12M - Series 22 DSPBRFMP - 12M - Series 22 DSPBRFMP - 12M - Series 23 DSP BlackRock FMP - 12M - Series 24 DSPBRFMP - 12M - Series 25 DSPBRFMP - 12M - Series 26 DSPBRFMP - 12M - Series 25 DSPBRFMP - 12M - Series 26 DSPBRFMP - 12M - Series 26 DSPBRFMP - 12M - Series 26 DSPBRFMP - Series 10 - 12M DSPBRFMP - Series 11 - 12M DSPBRFMP - Series 12 - 12M DSPBRFMP - Series 14 - 12M DSPBRFMP - Series 15 - 12M DSPBRFMP - Series 16 - 12M DSPBRFMP - Series 18 - 12M DSPBRFMP - Series 18 - 12M DSPBRFMP - Series 18 - 12M DSPBRFMP - Series 18 - 12M DSPBRFMP - Series 18 - 12M DSPBRFMP - Series 18 - 12M DSPBRFMP - Series 18 - 12M DSPBRFMP - Series 19 - 12M - Series 19 - 12M DSPBRFMP - Series 10 - 12M DSPBRFMP - Series 10 - 12M DSPBRFMP - Series 10 - 12M DSPBRFMP - Series 10 - 12M DSPBRFMP - Series 10 - 12M DSPBRFMP - Series 10 - 12M DSPBRFMP - Series 10 - 12M DSPBRFMP - Series 18 - 12M DSPBRFMP - Series 18 - 12M | DSPBRITE | |
| DSPBRMMF DSPBRSMF DSP BlackRock Small and Mid Cap Fund DSPBRTSF DSP BlackRock Tax Saver Fund DSPBRSBF DSP BlackRock Tax Saver Fund DSPBRSBF DSP BlackRock World Gold Fund DSPBRWGF DSPBRNRNEF DSP BlackRock Micro Cap Fund DSPBRNRNEF DSP BlackRock Micro Cap Fund DSPBRWGF DSPBRWGF DSP BlackRock Micro Cap Fund DSPBRWGF DSPBRWGF DSP BlackRock World Energy Fund DSP BlackRock World Mining Fund DSPBRWGF DSPBRWMF DSP BlackRock World Mining Fund DSP BlackRock World Mining Fund DSPBRWAF DSP BlackRock World Agriculture Fund DSP BlackRock Us Flexible* Equity Fund (*The term "Flexible" in the name of the Scheme signifies that the Investment Manager of the Underlying Fund can invest either in growth or value investment characteristic securities placing an emphasis as the market outlook warrants). DSPBRDAAF DSPBRDAAF DSP BlackRock Banking & PSU Debt Fund DSPBRFMP - 13M - Series 4 DSPBRFMP - 12M - Series 18 DSPBRFMP - 12M - Series 19 DSP BlackRock FMP - 12M - Series 19 DSPBRFMP - 12M - Series 20 DSPBRFMP - 12M - Series 21 DSPBRFMP - 12M - Series 22 DSPBRFMP - 12M - Series 21 DSPBRFMP - 12M - Series 22 DSPBRFMP - 12M - Series 22 DSPBRFMP - 12M - Series 23 DSP BlackRock FMP - 12M - Series 24 DSPBRFMP - 12M - Series 25 DSPBRFMP - 12M - Series 26 DSPBRFMP - 12M - Series 26 DSPBRFMP - 12M - Series 26 DSPBRFMP - 12M - Series 26 DSPBRFMP - Series 6 - 12M DSPBRFMP - Series 10 - 12M DSPBRFMP - Series 11 - 12M DSPBRFMP - Series 12 - 12M DSPBRFMP - Series 12 - 12M DSPBRFMP - Series 12 - 12M DSPBRFMP - Series 14 - 12M DSPBRFMP - Series 16 - 12M DSPBRFMP - Series 18 - 12M DSPBRFMP - Series 18 - 12M DSPBRFMP - Series 18 - 12M DSPBRFMP - Series 18 - 12M DSPBRFMP - Series 18 - 12M DSPBRFMP - Series 18 - 12M DSPBRFMP - Series 18 - 12M DSPBRFMP - Series 18 - 12M DSPBRFMP - Series 18 - 12M DSPBRFMP - Series 18 - 12M DSPBRFMP - Series 18 - 12M DSPBRFMP - Series 18 - 12M DSPBRFMP - Series 18 - 12M DSPBRFMP - Series 18 - 12M DSPBRFMP - Series 18 - 12M DSPBRFMP - Series 18 - 12M DSPBRFMP - Series 18 - 12M | 33.31111 | |
| DSPBRSMF DSP BlackRock Small and Mid Cap Fund DSPBRTSF DSP BlackRock Tax Saver Fund DSPBRSBF DSP BlackRock Strategic Bond Fund DSPBRSBF DSP BlackRock World Gold Fund DSPBRWGF DSPBRNRNEF DSP BlackRock Micro Cap Fund DSPBRNRNEF DSP BlackRock Micro Cap Fund DSP BlackRock Natural Resources and New Energy Fund DSP BlackRock World Energy Fund DSPBRWMF DSP BlackRock World Mining Fund DSPBRWAF DSP BlackRock World Mining Fund DSP BlackRock World Agriculture Fund DSP BlackRock Us Flexible* Equity Fund (*The term "Flexible" in the name of the Scheme signifies that the Investment Manager of the Underlying Fund can invest either in growth or value investment characteristic securities placing an emphasis as the market outlook warrants). DSP BlackRock Banking & PSU Debt Fund DSPBRPDAAF DSPBREMP - 13M - Series 4 DSPBRFMP - 12M - Series 18 DSPBRFMP - 12M - Series 19 DSP BlackRock FMP - 13M - Series 19 DSPBRFMP - 12M - Series 20 DSPBRFMP - 12M - Series 20 DSPBRFMP - 12M - Series 21 DSPBRFMP - 12M - Series 22 DSPBRFMP - 12M - Series 23 DSP BlackRock FMP - 12M - Series 24 DSPBRFMP - 12M - Series 24 DSPBRFMP - 12M - Series 25 DSPBRFMP - 12M - Series 26 DSPBRFMP - 12M - Series 26 DSPBRFMP - 12M - Series 26 DSPBRFMP - 12M - Series 26 DSPBRFMP - 12M - Series 26 DSPBRFMP - 12M - Series 26 DSPBRFMP - 12M - Series 26 DSPBRFMP - Series 6 - 12M DSPBRFMP - Series 10 - 12M DSPBRFMP - Series 11 - 12M DSPBRFMP - Series 12 - 12M DSPBRFMP - Series 12 - 12M DSPBRFMP - Series 14 - 12M DSPBRFMP - Series 16 - 12M DSPBRFMP - Series 16 - 12M DSPBRFMP - Series 18 - 12M DSPBRFMP - Series 18 - 12M DSPBRFMP - Series 18 - 12M DSPBRFMP - Series 18 - 12M DSPBRFMP - Series 18 - 12M DSPBRFMP - Series 18 - 12M DSPBRFMP - Series 18 - 12M DSPBRFMP - Series 18 - 12M DSPBRFMP - Series 18 - 12M DSPBRFMP - Series 18 - 12M DSPBRFMP - Series 18 - 12M DSPBRFMP - Series 18 - 12M DSPBRFMP - Series 18 - 12M DSPBRFMP - Series 18 - 12M DSPBRFMP - Series 18 - 12M DSPBRFMP - Series 18 - 12M DSPBRFMP - Series 18 - 12M | DSPRRMME | |
| DSPBRTSF DSPBRSBF DSP BlackRock Strategic Bond Fund DSPBRWGF DSP BlackRock World Gold Fund DSPBRMCF DSPBRNRNEF DSP BlackRock Micro Cap Fund DSPBRNRNEF DSPBRWGF DSPBRWAF DSP BlackRock World Mining Fund DSPBRRUGF DSP BlackRock World Agriculture Fund DSP BlackRock US Flexible* Equity Fund (*The term "Flexible" in the name of the Scheme signifies that the Investment Manager of the Underlying Fund can invest either in growth or value investment characteristic securities placing an emphasis as the market outlook warrants). DSPBRBDAAF DSPBRBDAAF DSPBRFMP - 13M - Series 14 DSP BlackRock Banking & PSU Debt Fund DSPBRFMP - 12M - Series 18 DSP BlackRock FMP - 13M - Series 4 DSPBRFMP - 12M - Series 19 DSP BlackRock FMP - 12M - Series 18 DSPBRFMP - 12M - Series 20 DSPBRFMP - 12M - Series 21 DSPBRFMP - 12M - Series 21 DSPBRFMP - 12M - Series 22 DSPBRFMP - 12M - Series 21 DSPBRFMP - 12M - Series 22 DSPBRFMP - 12M - Series 23 DSPBRFMP - 12M - Series 24 DSPBRFMP - 12M - Series 25 DSPBRFMP - 12M - Series 25 DSPBRFMP - 12M - Series 25 DSPBRFMP - 12M - Series 26 DSPBRFMP - 12M - Series 25 DSPBRFMP - 12M - Series 26 DSPBRFMP - 12M - Series 25 DSPBRFMP - 12M - Series 26 DSPBRFMP - Series 10 - 12M DSPBRFMP - Series 10 - 12M DSPBRFMP - Series 10 - 12M DSPBRFMP - Series 11 - 12M DSPBRFMP - Series 12 - 12M DSPBRFMP - Series 10 - 12M DSPBRFMP - Series 11 - 12M DSPBRFMP - Series 12 - 12M DSPBRFMP - Series 13 - 12M DSPBRFMP - Series 14 - 12M DSPBRFMP - Series 18 - 12M DSPBRFMP - Series 18 - 12M DSPBRFMP - Series 18 - 12M DSPBRFMP - Series 18 - 12M DSPBRFMP - Series 18 - 12M DSPBRFMP - Series 18 - 12M DSPBRFMP - Series 18 - 12M DSPBRFMP - Series 18 - 12M DSPBRFMP - Series 18 - 12M DSPBRFMP - Series 18 - 12M DSPBRFMP - Series 18 - 12M DSPBRFMP - Series 18 - 12M DSPBRFMP - Series 18 - 12M DSPBRFMP - Series 18 - 12M DSPBRFMP - Seri | | |
| DSPBRSBF DSP BlackRock World Gold Fund DSPBRMGF DSP BlackRock Micro Cap Fund DSPBRNRNEF DSP BlackRock Micro Cap Fund DSPBRNRNEF DSP BlackRock Micro Cap Fund DSPBRWAF DSPBRWAF DSP BlackRock World Energy Fund DSPBRWAF DSP BlackRock World Mining Fund DSPBRWAF DSP BlackRock World Mining Fund DSPBRF25F DSP BlackRock World Agriculture Fund DSPBRWAF DSP BlackRock US Flexible* Equity Fund (*The term "Flexible" in the name of the Scheme signifies that the Investment Manager of the Underlying Fund can invest either in growth or value investment characteristic securities placing an emphasis as the market outlook warrants). DSPBRBDAAF DSPBRBDAF DSPBRBADAF DSPBREMP - 13M - Series 4 DSP BlackRock Dynamic Asset Allocation Fund DSPBRFMP - 12M - Series 18 DSP BlackRock FMP - 12M - Series 19 DSPBRFMP - 12M - Series 19 DSP BlackRock FMP - 12M - Series 19 DSPBRFMP - 12M - Series 20 DSPBRFMP - 12M - Series 21 DSPBRFMP - 12M - Series 21 DSPBRFMP - 12M - Series 22 DSPBRFMP - 12M - Series 23 DSP BlackRock FMP - 12M - Series 24 DSPBRFMP - 12M - Series 25 DSPBRFMP - 12M - Series 26 DSPBRFMP - 12M - Series 25 DSPBRFMP - 12M - Series 26 DSPBRFMP - 12M - Series 25 DSPBRFMP - 12M - Series 26 DSPBRFMP - 12M - Series 26 DSPBRFMP - 12M - Series 26 DSPBRFMP - 12M - Series 26 DSPBRFMP - 12M - Series 26 DSPBRFMP - Series 6 - 12M DSPBRFMP - Series 10 - 12M DSPBRFMP - Series 10 - 12M DSPBRFMP - Series 11 - 12M DSPBRFMP - Series 12 - 12M DSPBRFMP - Series 14 - 12M DSPBRFMP - Series 15 - 12M DSPBRFMP - Series 16 - 12M DSPBRFMP - Series 18 - 12M DSPBRFMP - Series 18 - 12M DSPBRFMP - Series 18 - 12M DSPBRFMP - Series 18 - 12M DSPBRFMP - Series 18 - 12M DSPBRFMP - Series 18 - 12M DSPBRFMP - Series 18 - 12M DSPBRFMP - Series 18 - 12M DSPBRFMP - Series 18 - 12M DSPBRFMP - Series 18 - 12M DSPBRFMP - Series 18 - 12M DSPBRFMP - Series 18 - 12M DSPBRFMP - Series 18 - 12M DSPBRFMP - Series 18 - 12M DSPBRFMP - Series 18 - 12M DSPBRFMP - Series 18 - 12M DSPBRFMP - Series 18 - 12M DSPBRFMP - Series 18 - 12M | | |
| DSPBRMGF DSPBRMCF DSPBRMCF DSP BlackRock Micro Cap Fund DSPBRNRNEF DSP BlackRock Natural Resources and New Energy Fund DSPBRWBF DSP BlackRock World Energy Fund DSPBRWMF DSP BlackRock World Mining Fund DSPBRWAF DSP BlackRock World Mining Fund DSPBRWAF DSP BlackRock World Agriculture Fund DSPBRWAF DSP BlackRock US Flexible* Equity Fund (*The term "Flexible" in the name of the Scheme signifies that the Investment Manager of the Underlying Fund can invest either in growth or value investment characteristic securities placing an emphasis as the market outlook warrants). DSPBRBPDF DSPBRDAAF DSP BlackRock Banking & PSU Debt Fund DSPBRDAAF DSP BlackRock Dynamic Asset Allocation Fund DSPBRFMP - 13M - Series 4 DSP BlackRock FMP - 13M - Series 19 DSP BlackRock FMP - 12M - Series 19 DSPBRFMP - 12M - Series 20 DSPBRFMP - 12M - Series 20 DSPBRFMP - 12M - Series 21 DSPBRFMP - 12M - Series 22 DSPBRFMP - 12M - Series 22 DSPBRFMP - 12M - Series 22 DSPBRFMP - 12M - Series 23 DSP BlackRock FMP - 12M - Series 21 DSPBRFMP - 12M - Series 22 DSPBRFMP - 12M - Series 23 DSP BlackRock FMP - 12M - Series 24 DSPBRFMP - 12M - Series 25 DSPBRFMP - 12M - Series 25 DSPBRFMP - 12M - Series 26 DSPBRFMP - 12M - Series 25 DSPBRFMP - 12M - Series 26 DSPBRFMP - 12M - Series 25 DSPBRFMP - 12M - Series 26 DSPBRFMP - Series 6 - 12M DSPBRFMP - Series 10 - 12M DSPBRFMP - Series 10 - 12M DSPBRFMP - Series 11 - 12M DSPBRFMP - Series 12 - 12M DSPBRFMP - Series 14 - 12M DSPBRFMP - Series 16 - 12M DSPBRFMP - Series 18 - 12M DSPBRFMP - Series 18 - 12M DSPBRFMP - Series 18 - 12M DSPBRFMP - Series 18 - 12M DSPBRFMP - Series 18 - 12M DSPBRFMP - Series 18 - 12M DSPBRFMP - Series 18 - 12M DSPBRFMP - Series 18 - 12M DSPBRFMP - Series 18 - 12M DSPBRFMP - Series 18 - 12M DSPBRFMP - Series 18 - 12M DSPBRFMP - Series 18 - 12M DSPBRFMP - Series 18 - 12M DSPBRFMP - Series 18 - 12M DSPBRFMP - Series 18 - 12M DSPBRFMP - Series 18 - 12M DSPBRFMP - Series 18 - 12M DSPBRFMP - Series 18 - 12M | | |
| DSPBRNRNEF DSPBRNRNEF DSPBRWEF DSPBRWEF DSPBRWF DSPBRWMF DSP BlackRock World Energy Fund DSP BlackRock World Energy Fund DSPBRWMF DSP BlackRock World Mining Fund DSPBRE75F DSP BlackRock World Mining Fund DSP BlackRock World Agriculture Fund DSP BlackRock World Agriculture Fund DSP BlackRock Uson Agriculture Fund DSP BlackRock Uson Agriculture Fund DSP BlackRock Uson Agriculture Fund DSP BlackRock Uson Agriculture Fund DSP BlackRock Uson Agriculture Fund DSP BlackRock Uson Agriculture Fund DSP BlackRock Uson Enwither in growth or value investment Manager of the Underlying Fund can invest either in growth or value investment characteristic securities placing an emphasis as the market outlook warrants). DSP BlackRock Banking & PSU Debt Fund DSPBREDAAF DSP BlackRock Banking & PSU Debt Fund DSPBRFMP - 13M - Series 4 DSP BlackRock FMP - 13M - Series 4 DSPBRFMP - 12M - Series 18 DSPBRFMP - 12M - Series 19 DSP BlackRock FMP - 12M - Series 19 DSPBRFMP - 12M - Series 20 DSP BlackRock FMP - 12M - Series 20 DSPBRFMP - 12M - Series 21 DSPBBRFMP - 12M - Series 22 DSP BlackRock FMP - 12M - Series 21 DSPBRFMP - 12M - Series 22 DSP BlackRock FMP - 12M - Series 22 DSPBRFMP - 12M - Series 23 DSP BlackRock FMP - 12M - Series 24 DSPBRFMP - 12M - Series 25 DSP BlackRock FMP - 12M - Series 25 DSPBRFMP - 12M - Series 26 DSPBRFMP - 12M - Series 26 DSPBRFMP - Series 6 - 12M DSPBRFMP - Series 7 - 12M DSPBRFMP - Series 10 - 12M DSPBRFMP - Series 10 - 12M DSPBRFMP - Series 11 - 12M DSPBRFMP - Series 12 - 12M DSPBRFMP - Series 14 - 12M DSPBRFMP - Series 16 - 12M DSPBRFMP - Series 18 - 12M DSPBRFMP - Series 18 - 12M DSPBRFMP - Series 18 - 12M DSPBRFMP - Series 18 - 12M DSPBRFMP - Series 18 - 12M DSPBRFMP - Series 18 - 12M DSPBRFMP - Series 18 - 12M DSPBRFMP - Series 18 - 12M DSPBRFMP - Series 18 - 12M DSPBRFMP - Series 18 - 12M DSPBRFMP - Series 18 - 12M DSPBRFMP - Series 18 - 12M DSPBRFMP - Series 18 - 12M DSPBRFMP - Series 18 - 12M DSPBRFMP - Series 18 - 12M | | DSP BlackRock World Gold Fund |
| DSPBRNRNEF DSP BlackRock Natural Resources and New Energy Fund DSP BlackRock World Energy Fund DSP BlackRock World Mining Fund DSP BlackRock World Mining Fund DSP BlackRock World Agriculture Fund DSP BlackRock US Flexible* Equity Fund (*The term "Flexible" in the name of the Scheme signifies that the Investment Manager of the Underlying Fund can invest either in growth or value investment characteristic securities placing an emphasis as the market outlook warrants). DSPBRBPDF DSPBRBPDF DSP BlackRock Banking & PSU Debt Fund DSPBRBPDAAF DSP BlackRock Banking & PSU Debt Fund DSPBRFMP - 13M - Series 14 DSP BlackRock FMP - 13M - Series 4 DSPBRFMP - 12M - Series 19 DSP BlackRock FMP - 12M - Series 19 DSPBRFMP - 12M - Series 19 DSP BlackRock FMP - 12M - Series 19 DSPBRFMP - 12M - Series 20 DSPBRFMP - 12M - Series 21 DSP BlackRock FMP - 12M - Series 21 DSPBRFMP - 12M - Series 22 DSPBRFMP - 12M - Series 23 DSPBRFMP - 12M - Series 24 DSPBRFMP - 12M - Series 25 DSP BlackRock FMP - 12M - Series 24 DSPBRFMP - 12M - Series 25 DSP BlackRock FMP - 12M - Series 24 DSPBRFMP - 12M - Series 25 DSP BlackRock FMP - 12M - Series 24 DSPBRFMP - 12M - Series 25 DSP BlackRock FMP - 12M - Series 24 DSPBRFMP - 12M - Series 25 DSP BlackRock FMP - 12M - Series 24 DSPBRFMP - 12M - Series 25 DSP BlackRock FMP - 12M - Series 25 DSPBRFMP - 12M - Series 26 DSP BlackRock FMP - 12M - Series 25 DSPBRFMP - Series 10 - 12M DSPBRFMP - Series 11 - 12M DSPBRFMP - Series 12 - 12M DSPBRFMP - Series 14 - 12M DSPBRFMP - Series 18 - 12M DSPBRFMP - Series 18 - 12M DSPBRFMP - Series 18 - 12M DSPBRFMP - Series 18 - 12M DSPBRFMP - Series 18 - 12M DSPBRFMP - Series 18 - 12M DSPBRFMP - Series 18 - 12M DSPBRFMP - Series 18 - 12M DSPBRFMP - Series 18 - 12M DSPBRFMP - Series 18 - 12M DSPBRFMP - Series 18 - 12M DSPBRFMP - Series 18 - 12M DSPBRFMP - Series 18 - 12M | | |
| DSPBRWAF DSP BlackRock World Energy Fund DSPBRWMF DSP BlackRock World Mining Fund DSPBRF25F DSP BlackRock World Agriculture Fund DSP BlackRock US Flexible* Equity Fund (*The term "Flexible" in the name of the Scheme signifies that the Investment Manager of the Underlying Fund can invest either in growth or value investment characteristic securities placing an emphasis as the market outlook warrants). DSP BlackRock Banking & PSU Debt Fund DSPBRBPDF DSP BlackRock Banking & PSU Debt Fund DSPBRFMP - 13M - Series 4 DSP BlackRock Dynamic Asset Allocation Fund DSPBRFMP - 12M - Series 18 DSP BlackRock FMP - 12M - Series 18 DSPBRFMP - 12M - Series 19 DSP BlackRock FMP - 12M - Series 19 DSPBRFMP - 12M - Series 20 DSPBRFMP - 12M - Series 21 DSP BlackRock FMP - 12M - Series 22 DSPBRFMP - 12M - Series 22 DSPBRFMP - 12M - Series 23 DSP BlackRock FMP - 12M - Series 24 DSPBRFMP - 12M - Series 25 DSP BlackRock FMP - 12M - Series 24 DSPBRFMP - 12M - Series 25 DSP BlackRock FMP - 12M - Series 24 DSPBRFMP - 12M - Series 25 DSP BlackRock FMP - 12M - Series 25 DSPBRFMP - 12M - Series 26 DSPBRFMP - 12M - Series 25 DSP BlackRock FMP - 12M - Series 25 DSPBRFMP - 12M - Series 26 DSPBRFMP - 12M - Series 26 DSPBRFMP - Series 6 - 12M DSPBRFMP - Series 10 - 12M DSPBRFMP - Series 10 - 12M DSPBRFMP - Series 11 - 12M DSPBRFMP - Series 12 - 12M DSPBRFMP - Series 12 - 12M DSPBRFMP - Series 14 - 12M DSPBRFMP - Series 16 - 12M DSPBRFMP - Series 18 - 12M DSPBRFMP - Series 18 - 12M DSPBRFMP - Series 18 - 12M DSPBRFMP - Series 18 - 12M DSPBRFMP - Series 18 - 12M DSPBRFMP - Series 18 - 12M DSPBRFMP - Series 18 - 12M DSPBRFMP - Series 18 - 12M DSPBRFMP - Series 18 - 12M DSPBRFMP - Series 18 - 12M DSPBRFMP - Series 18 - 12M DSPBRFMP - Series 18 - 12M DSPBRFMP - Series 18 - 12M DSPBRFMP - Series 18 - 12M DSPBRFMP - Series 18 - 12M DSPBRFMP - Series 18 - 12M DSPBRFMP - Series 18 - 12M DSPBRFMP - Series 18 - 12M | D3FBRIVICI | |
| DSPBRWAF DSP BlackRock World Energy Fund DSPBRWMF DSP BlackRock Focus 25 Fund DSPBRPSF DSP BlackRock World Agriculture Fund DSP BlackRock US Flexible* Equity Fund (*The term "Flexible" in the name of the Scheme signifies that the Investment Manager of the Underlying Fund can invest either in growth or value investment characteristic securities placing an emphasis as the market outlook warrants). DSPBRBPDF DSPBRBDAAF DSP BlackRock Banking & PSU Debt Fund DSPBREDAAF DSP BlackRock Dynamic Asset Allocation Fund DSPBRFMP - 13M - Series 4 DSP BlackRock FMP - 13M - Series 18 DSPBRFMP - 12M - Series 19 DSP BlackRock FMP - 12M - Series 19 DSPBRFMP - 12M - Series 20 DSPBRFMP - 12M - Series 21 DSPBRFMP - 12M - Series 22 DSPBRFMP - 12M - Series 22 DSPBRFMP - 12M - Series 23 DSP BlackRock FMP - 12M - Series 21 DSPBRFMP - 12M - Series 22 DSPBRFMP - 12M - Series 23 DSP BlackRock FMP - 12M - Series 24 DSPBRFMP - 12M - Series 25 DSPBRFMP - 12M - Series 25 DSPBRFMP - 12M - Series 26 DSPBRFMP - 12M - Series 25 DSPBRFMP - 12M - Series 26 DSPBRFMP - 12M - Series 25 DSPBRFMP - 12M - Series 26 DSPBRFMP - 12M - Series 25 DSPBRFMP - 12M - Series 26 DSPBRFMP - 12M - Series 26 DSPBRFMP - Series 6 - 12M DSPBRFMP - Series 10 - 12M DSPBRFMP - Series 10 - 12M DSPBRFMP - Series 11 - 12M DSPBRFMP - Series 12 - 12M DSPBRFMP - Series 14 - 12M DSPBRFMP - Series 16 - 12M DSPBRFMP - Series 16 - 12M DSPBRFMP - Series 18 - 12M DSPBRFMP - Series 18 - 12M DSPBRFMP - Series 18 - 12M DSPBRFMP - Series 18 - 12M DSPBRFMP - Series 18 - 12M DSPBRFMP - Series 18 - 12M DSPBRFMP - Series 18 - 12M DSPBRFMP - Series 18 - 12M DSPBRFMP - Series 18 - 12M DSPBRFMP - Series 18 - 12M DSPBRFMP - Series 18 - 12M DSPBRFMP - Series 18 - 12M DSPBRFMP - Series 18 - 12M DSPBRFMP - Series 18 - 12M DSPBRFMP - Series 18 - 12M DSPBRFMP - Series 18 - 12M DSPBRFMP - Series 18 - 12M DSPBRFMP - Series 18 - 12M DSPBRFMP - Series 18 - 12M | DSPBRNRNEF | |
| DSPBRWMF DSPBRVAF DSPBRVAF DSPBRWAF DSPBRWAF DSP BlackRock Focus 25 Fund DSP BlackRock World Agriculture Fund DSP BlackRock Us Flexible* Equity Fund (*The term "Flexible" in the name of the Scheme signifies that the Investment Manager of the Underlying Fund can invest either in growth or value investment characteristic securities placing an emphasis as the market outlook warrants). DSPBRBPDF DSPBRBAAF DSPBREMP - 13M - Series 4 DSP BlackRock Banking & PSU Debt Fund DSPBRFMP - 13M - Series 18 DSP BlackRock Dynamic Asset Allocation Fund DSPBRFMP - 12M - Series 19 DSP BlackRock FMP - 12M - Series 18 DSPBRFMP - 12M - Series 19 DSP BlackRock FMP - 12M - Series 19 DSPBRFMP - 12M - Series 20 DSPBRFMP - 12M - Series 21 DSPBRFMP - 12M - Series 22 DSPBRFMP - 12M - Series 22 DSPBRFMP - 12M - Series 23 DSP BlackRock FMP - 12M - Series 24 DSPBRFMP - 12M - Series 25 DSPBRFMP - 12M - Series 26 DSPBRFMP - 12M - Series 25 DSPBRFMP - 12M - Series 26 DSPBRFMP - 12M - Series 26 DSPBRFMP - 12M - Series 26 DSPBRFMP - 12M - Series 26 DSPBRFMP - 12M - Series 26 DSPBRFMP - Series 6 - 12M DSPBRFMP - Series 7 - 12M DSPBRFMP - Series 10 - 12M DSPBRFMP - Series 11 - 12M DSPBRFMP - Series 12 - 12M DSPBRFMP - Series 12 - 12M DSPBRFMP - Series 14 - 12M DSPBRFMP - Series 16 - 12M DSPBRFMP - Series 16 - 12M DSPBRFMP - Series 18 - 12M DSPBRFMP - Series 18 - 12M DSPBRFMP - Series 18 - 12M DSPBRFMP - Series 18 - 12M DSPBRFMP - Series 18 - 12M DSPBRFMP - Series 18 - 12M DSPBRFMP - Series 18 - 12M DSPBRFMP - Series 18 - 12M DSPBRFMP - Series 18 - 12M DSPBRFMP - Series 18 - 12M DSPBRFMP - Series 18 - 12M DSPBRFMP - Series 18 - 12M DSPBRFMP - Series 18 - 12M DSPBRFMP - Series 18 - 12M DSPBRFMP - Series 18 - 12M DSPBRFMP - Series 18 - 12M DSPBRFMP - Series 18 - 12M DSPBRFMP - Series 18 - 12M DSPBRFMP - Series 18 - 12M DSPBRFMP - Series 18 - 12M DSPBRFMP - Series 18 - 12M | DCDDD\A/EE | |
| DSPBRFATSF DSPBRWAF DSP BlackRock Focus 25 Fund DSP BlackRock World Agriculture Fund DSP BlackRock US Flexible* Equity Fund (*The term "Flexible" in the name of the Scheme signifies that the Investment Manager of the Underlying Fund can invest either in growth or value investment characteristic securities placing an emphasis as the market outlook warrants). DSPBRBPDF DSPBRBPDF DSPBRBPDF DSPBRFMP - 13M - Series 4 DSP BlackRock Banking & PSU Debt Fund DSPBRFMP - 13M - Series 19 DSP BlackRock Dynamic Asset Allocation Fund DSPBRFMP - 12M - Series 18 DSP BlackRock FMP - 12M - Series 18 DSPBRFMP - 12M - Series 19 DSP BlackRock FMP - 12M - Series 19 DSPBRFMP - 12M - Series 20 DSPBRFMP - 12M - Series 21 DSP BlackRock FMP - 12M - Series 20 DSPBRFMP - 12M - Series 21 DSPBRFMP - 12M - Series 22 DSPBRFMP - 12M - Series 23 DSPBRFMP - 12M - Series 24 DSPBRFMP - 12M - Series 25 DSPBRFMP - 12M - Series 24 DSPBRFMP - 12M - Series 25 DSPBRFMP - 12M - Series 24 DSPBRFMP - 12M - Series 25 DSPBRFMP - 12M - Series 26 DSPBRFMP - 12M - Series 26 DSPBRFMP - Series 6 - 12M DSPBRFMP - Series 10 - 12M DSPBRFMP - Series 10 - 12M DSPBRFMP - Series 10 - 12M DSPBRFMP - Series 11 - 12M DSPBRFMP - Series 12 - 12M DSPBRFMP - Series 14 - 12M DSPBRFMP - Series 16 - 12M DSPBRFMP - Series 16 - 12M DSPBRFMP - Series 18 - 12M DSPBRFMP - Series 18 - 12M DSPBRFMP - Series 18 - 12M DSPBRFMP - Series 18 - 12M DSPBRFMP - Series 18 - 12M DSPBRFMP - Series 18 - 12M DSPBRFMP - Series 18 - 12M DSPBRFMP - Series 18 - 12M DSPBRFMP - Series 18 - 12M DSPBRFMP - Series 18 - 12M DSPBRFMP - Series 18 - 12M DSPBRFMP - Series 18 - 12M DSPBRFMP - Series 18 - 12M DSPBRFMP - Series 18 - 12M DSPBRFMP - Series 18 - 12M DSPBRFMP - Series 18 - 12M DSPBRFMP - Series 18 - 12M DSPBRFMP - Series 18 - 12M | | |
| DSP BlackRock World Agriculture Fund DSP BlackRock US Flexible* Equity Fund (*The term "Flexible" in the name of the Scheme signifies that the Investment Manager of the Underlying Fund can invest either in growth or value investment characteristic securities placing an emphasis as the market outlook warrants). DSP BlackRock Banking & PSU Debt Fund DSPBRBPDF DSP BlackRock Banking & PSU Debt Fund DSPBRFMP - 13M - Series 4 DSP BlackRock Dynamic Asset Allocation Fund DSPBRFMP - 12M - Series 18 DSP BlackRock FMP - 13M - Series 4 DSPBRFMP - 12M - Series 19 DSP BlackRock FMP - 12M - Series 19 DSPBRFMP - 12M - Series 19 DSP BlackRock FMP - 12M - Series 19 DSPBRFMP - 12M - Series 21 DSP BlackRock FMP - 12M - Series 21 DSPBRFMP - 12M - Series 22 DSP BlackRock FMP - 12M - Series 21 DSPBRFMP - 12M - Series 22 DSP BlackRock FMP - 12M - Series 22 DSPBRFMP - 12M - Series 24 DSPBRFMP - 12M - Series 25 DSP BlackRock FMP - 12M - Series 26 DSPBRFMP - 12M - Series 26 DSPBRFMP - 12M - Series 26 DSPBRFMP - Series 6 - 12M DSPBRFMP - Series 10 - 12M DSPBRFMP - Series 10 - 12M DSPBRFMP - Series 10 - 12M DSPBRFMP - Series 11 - 12M DSPBRFMP - Series 12 - 12M DSPBRFMP - Series 14 - 12M DSPBRFMP - Series 15 - 12M DSPBRFMP - Series 16 - 12M DSPBRFMP - Series 16 - 12M DSPBRFMP - Series 18 - 12M DSPBRFMP - Series 18 - 12M DSPBRFMP - Series 18 - 12M DSPBRFMP - Series 18 - 12M DSPBRFMP - Series 18 - 12M DSPBRFMP - Series 18 - 12M DSPBRFMP - Series 18 - 12M DSPBRFMP - Series 18 - 12M DSPBRFMP - Series 18 - 12M DSPBRFMP - Series 18 - 12M DSPBRFMP - Series 18 - 12M DSPBRFMP - Series 18 - 12M DSPBRFMP - Series 18 - 12M DSPBRFMP - Series 18 - 12M DSPBRFMP - Series 18 - 12M DSPBRFMP - Series 18 - 12M | | |
| DSP BlackRock US Flexible* Equity Fund (*The term "Flexible" in the name of the Scheme signifies that the Investment Manager of the Underlying Fund can invest either in growth or value investment characteristic securities placing an emphasis as the market outlook warrants). DSPBRBPDF DSPBRDAAF DSPBREDAF DSP BlackRock Banking & PSU Debt Fund DSPBRFMP - 13M - Series 4 DSP BlackRock Dynamic Asset Allocation Fund DSPBRFMP - 12M - Series 18 DSP BlackRock FMP - 13M - Series 4 DSPBRFMP - 12M - Series 19 DSP BlackRock FMP - 12M - Series 18 DSPBRFMP - 12M - Series 19 DSP BlackRock FMP - 12M - Series 19 DSPBRFMP - 12M - Series 21 DSPBRFMP - 12M - Series 21 DSPBRFMP - 12M - Series 22 DSPBRFMP - 12M - Series 22 DSPBRFMP - 12M - Series 22 DSPBRFMP - 12M - Series 23 DSP BlackRock FMP - 12M - Series 24 DSPBRFMP - 12M - Series 25 DSP BlackRock FMP - 12M - Series 24 DSPBRFMP - 12M - Series 25 DSP BlackRock FMP - 12M - Series 24 DSPBRFMP - 12M - Series 25 DSP BlackRock FMP - 12M - Series 24 DSPBRFMP - 12M - Series 25 DSP BlackRock FMP - 12M - Series 25 DSPBRFMP - 12M - Series 26 DSPBRFMP - Series 6 - 12M DSPBRFMP - Series 7 - 12M DSPBRFMP - Series 10 - 12M DSPBRFMP - Series 10 - 12M DSPBRFMP - Series 11 - 12M DSPBRFMP - Series 12 - 12M DSPBRFMP - Series 14 - 12M DSPBRFMP - Series 15 - 12M DSPBRFMP - Series 16 - 12M DSPBRFMP - Series 16 - 12M DSPBRFMP - Series 18 - 12M DSPBRFMP - Series 18 - 12M DSPBRFMP - Series 18 - 12M DSPBRFMP - Series 18 - 12M DSPBRFMP - Series 18 - 12M DSPBRFMP - Series 18 - 12M DSPBRFMP - Series 18 - 12M DSPBRFMP - Series 18 - 12M | | |
| term "Flexible" in the name of the Scheme signifies that the Investment Manager of the Underlying Fund can invest either in growth or value investment characteristic securities placing an emphasis as the market outlook warrants). DSPBRBPDF DSPBRBAAF DSP BlackRock Banking & PSU Debt Fund DSPBRFMP - 13M - Series 4 DSPBRFMP - 13M - Series 4 DSPBRFMP - 12M - Series 18 DSP BlackRock FMP - 13M - Series 18 DSPBRFMP - 12M - Series 19 DSP BlackRock FMP - 12M - Series 19 DSPBRFMP - 12M - Series 20 DSPBRFMP - 12M - Series 20 DSPBRFMP - 12M - Series 21 DSPBRFMP - 12M - Series 22 DSPBRFMP - 12M - Series 22 DSPBRFMP - 12M - Series 23 DSP BlackRock FMP - 12M - Series 21 DSPBRFMP - 12M - Series 22 DSPBRFMP - 12M - Series 23 DSP BlackRock FMP - 12M - Series 24 DSPBRFMP - 12M - Series 24 DSPBRFMP - 12M - Series 25 DSP BlackRock FMP - 12M - Series 24 DSPBRFMP - 12M - Series 25 DSP BlackRock FMP - 12M - Series 26 DSPBRFMP - 12M - Series 26 DSP BlackRock FMP - 12M - Series 26 DSPBRFMP - Series 6 - 12M DSPBRFMP - Series 10 - 12M DSPBRFMP - Series 10 - 12M DSPBRFMP - Series 12 - 12M DSPBRFMP - Series 12 - 12M DSPBRFMP - Series 12 - 12M DSPBRFMP - Series 14 - 12M DSPBRFMP - Series 16 - 12M DSPBRFMP - Series 16 - 12M DSPBRFMP - Series 16 - 12M DSPBRFMP - Series 18 - 12M DSPBRFMP - Series 18 - 12M DSPBRFMP - Series 18 - 12M DSPBRFMP - Series 18 - 12M DSPBRFMP - Series 18 - 12M DSPBRFMP - Series 18 - 12M DSPBRFMP - Series 18 - 12M | DSPBRVVAF | |
| signifies that the Investment Manager of the Underlying Fund can invest either in growth or value investment characteristic securities placing an emphasis as the market outlook warrants). DSPBRBPDF DSPBRBDAAF DSP BlackRock Banking & PSU Debt Fund DSPBRFMP - 13M - Series 4 DSP BlackRock Dynamic. Asset Allocation Fund DSPBRFMP - 12M - Series 18 DSP BlackRock FMP - 12M - Series 18 DSPBRFMP - 12M - Series 19 DSP BlackRock FMP - 12M - Series 19 DSPBRFMP - 12M - Series 20 DSPBRFMP - 12M - Series 21 DSP BlackRock FMP - 12M - Series 20 DSPBRFMP - 12M - Series 21 DSPBRFMP - 12M - Series 22 DSP BlackRock FMP - 12M - Series 21 DSPBRFMP - 12M - Series 22 DSP BlackRock FMP - 12M - Series 23 DSPBRFMP - 12M - Series 24 DSPBRFMP - 12M - Series 25 DSP BlackRock FMP - 12M - Series 24 DSPBRFMP - 12M - Series 25 DSPBRFMP - 12M - Series 26 DSPBRFMP - 12M - Series 26 DSPBRFMP - Series 6 - 12M DSP BlackRock FMP - 5eries 6 - 12M DSPBRFMP - Series 10 - 12M DSP BlackRock FMP - Series 7 - 12M DSPBRFMP - Series 10 - 12M DSP BlackRock FMP - Series 10 - 12M DSPBRFMP - Series 12 - 12M DSPBRFMP - Series 14 - 12M DSPBRFMP - Series 15 - 12M DSPBRFMP - Series 16 - 12M DSPBRFMP - Series 16 - 12M DSPBRFMP - Series 16 - 12M DSPBRFMP - Series 18 - 12M DSPBRFMP - Series 18 - 12M DSPBRFMP - Series 18 - 12M DSPBRFMP - Series 18 - 12M DSPBRFMP - Series 18 - 12M DSPBRFMP - Series 18 - 12M DSPBRFMP - Series 18 - 12M DSPBRFMP - Series 18 - 12M DSPBRFMP - Series 18 - 12M DSPBRFMP - Series 18 - 12M DSPBRFMP - Series 18 - 12M DSPBRFMP - Series 18 - 12M DSPBRFMP - Series 18 - 12M DSPBRFMP - Series 18 - 12M DSPBRFMP - Series 18 - 12M DSPBRFMP - Series 18 - 12M | | |
| DSPBRBPDF DSPBRBPDF DSPBRBPDF DSPBRBPDF DSPBRFMP - 13M - Series 4 DSPBBACKROCK FMP - 12M - Series 19 DSPBRFMP - 12M - Series 20 DSPBRFMP - 12M - Series 21 DSPBBRFMP - 12M - Series 22 DSPBRFMP - 12M - Series 22 DSPBRFMP - 12M - Series 21 DSPBBRFMP - 12M - Series 22 DSPBRFMP - 12M - Series 25 DSPBRFMP - 12M - Series 26 DSPBRFMP - 12M - Series 27 DSPBRFMP - 12M - Series 28 DSPBRFMP - 12M - Series 29 DSPBRFMP - 12M - Series 20 DSPBRFMP - 12M - Series 21 DSPBRFMP - 12M - Series 21 DSPBRFMP - 12M - Series 22 DSPBRFMP - 12M - Series 22 DSPBRFMP - 12M - Series 23 DSPBRFMP - 12M - Series 24 DSPBRFMP - 12M - Series 25 DSPBRFMP - 12M - Series 26 DSPBRFMP - 12M - Series 26 DSPBRFMP - 12M - Series 26 DSPBRFMP - Series 26 DSPBRFMP - Series 30 DSPBRFMP - Series 30 DSPBRFMP - Series 30 DSPBRFMP - Series 30 DSPBRFMP - Series 30 DSPBRFMP - Series 30 DSPBRFMP - Series 30 DSPBRFMP - Series 30 DSPBRFMP - Series 30 DSPBRFMP - Series 30 DSPBRFMP - Series 30 DSPBRFMP - Series 30 DSPBRFMP - Series 30 DSPBRFMP - Series 30 DSPBRFMP - Series 30 DSPBRFMP - Series 30 DSPBRFMP - Series 30 DSPBRFMP - Series 30 DSPBRFMP - Series 30 DSPBRFMP - Series 30 DSPBRFMP - Series 30 DSPBRFMP - Series 30 DSPBRFMP - Series 30 DSPBRFMP - Series 30 DSPBRFMP - Series 30 DSPBRFMP - Series 30 DSPBRFMP - Series 30 DSPBRFMP - Series 30 DSPBRFMP - Series 30 DSPBRFMP - Series 30 DSPBRFMP - Series 30 DSPBRFMP - Series 30 DSPBRFMP - Series 30 DSPBRFMP - Series 30 DSPBRFMP - Series 30 DSPBRFMP - Series 30 DSPBRFMP - Series 30 DSPBRFMP - Series 30 DSPBRFMP - Series 30 DSPBRFMP - Series 30 DSPBRFMP - Series 30 DSPBRFMP - Series 30 DSPBRFMP - Series 30 DSPBRFMP - Series 30 DSPBRFMP - Series 30 DSPBRFMP - Series 30 DSPBRFMP - Series 30 DSPBRFMP - Series 30 DSPBRFMP - Series 30 DSPBRFMP - Series 30 DSPBRFMP - Series 30 DSPBRFMP - Series 30 DSPBRFMP - Series 30 DSPBRFMP - Series 30 DSPBRFMP - Series 30 DSPBRFMP - Series 30 DSPBRFMP - Series 30 DSPBRFMP - Series 30 DSPBRFMP - Series 30 DSPBRFMP - Series 30 DSPBRFMP - Series 30 DSPBRFMP - Series 30 DSPBRFMP - Series 30 DSPBR | | |
| or value investment characteristic securities placing an emphasis as the market outlook warrants). DSPBRBPDF DSP BlackRock Banking & PSU Debt Fund DSPBRDAAF DSP BlackRock Dynamic Asset Allocation Fund DSPBRFMP - 13M - Series 4 DSP BlackRock FMP - 13M - Series 4 DSP BlackRock FMP - 12M - Series 18 DSPBRFMP - 12M - Series 19 DSP BlackRock FMP - 12M - Series 19 DSPBRFMP - 12M - Series 20 DSP BlackRock FMP - 12M - Series 19 DSPBRFMP - 12M - Series 21 DSP BlackRock FMP - 12M - Series 20 DSPBRFMP - 12M - Series 21 DSP BlackRock FMP - 12M - Series 21 DSPBRFMP - 12M - Series 22 DSP BlackRock FMP - 12M - Series 22 DSPBRFMP - 12M - Series 23 DSP BlackRock FMP - 12M - Series 24 DSPBRFMP - 12M - Series 24 DSP BlackRock FMP - 12M - Series 25 DSP BlackRock FMP - 12M - Series 25 DSPBRFMP - 12M - Series 26 DSP BlackRock FMP - 12M - Series 26 DSPBRFMP - Series 6 - 12M DSP BlackRock FMP - Series 6 - 12M DSPBRFMP - Series 10 - 12M DSPBRFMP - Series 10 - 12M DSP BlackRock FMP - Series 10 - 12M DSPBRFMP - Series 11 - 12M DSP BlackRock FMP - Series 12 - 12M DSPBRFMP - Series 14 - 12M DSPBRFMP - Series 15 - 12M DSPBRFMP - Series 16 - 12M DSPBRFMP - Series 17 - 12M DSPBRFMP - Series 18 - 12M DSPBRFMP - Series 18 - 12M DSPBRFMP - Series 18 - 12M DSPBRFMP - Series 18 - 12M DSPBRFMP - Series 18 - 12M DSPBRFMP - Series 18 - 12M DSPBRFMP - Series 18 - 12M DSPBRFMP - Series 18 - 12M | DCDDDLICEE | |
| placing an emphasis as the market outlook warrants). DSPBRBPDF DSP BlackRock Banking & PSU Debt Fund DSPBRDAAF DSPBRFMP - 13M - Series 4 DSPBRFMP - 12M - Series 18 DSP BlackRock FMP - 12M - Series 18 DSPBRFMP - 12M - Series 19 DSPBRFMP - 12M - Series 19 DSPBRFMP - 12M - Series 20 DSPBRFMP - 12M - Series 21 DSPBRFMP - 12M - Series 21 DSPBRFMP - 12M - Series 22 DSPBRFMP - 12M - Series 22 DSPBRFMP - 12M - Series 22 DSPBRFMP - 12M - Series 22 DSPBRFMP - 12M - Series 23 DSP BlackRock FMP - 12M - Series 21 DSPBRFMP - 12M - Series 22 DSPBRFMP - 12M - Series 23 DSP BlackRock FMP - 12M - Series 24 DSPBRFMP - 12M - Series 24 DSPBRFMP - 12M - Series 25 DSP BlackRock FMP - 12M - Series 24 DSPBRFMP - 12M - Series 25 DSP BlackRock FMP - 12M - Series 25 DSPBRFMP - 12M - Series 26 DSPBRFMP - 12M - Series 26 DSPBRFMP - Series 6 - 12M DSP BlackRock FMP - Series 6 - 12M DSPBRFMP - Series 10 - 12M DSPBRFMP - Series 10 - 12M DSPBRFMP - Series 11 - 12M DSPBRFMP - Series 12 - 12M DSPBRFMP - Series 12 - 12M DSPBRFMP - Series 14 - 12M DSPBRFMP - Series 16 - 12M DSPBRFMP - Series 16 - 12M DSPBRFMP - Series 16 - 12M DSPBRFMP - Series 16 - 12M DSPBRFMP - Series 18 - 12M DSPBRFMP - Series 18 - 12M DSPBRFMP - Series 18 - 12M DSPBRFMP - Series 18 - 12M DSPBRFMP - Series 18 - 12M DSPBRFMP - Series 18 - 12M | DSPBRUSFEF | |
| warrants). DSPBRBPDF DSPBRBPDF DSP BlackRock Banking & PSU Debt Fund DSPBRDAAF DSP BlackRock Dynamic Asset Allocation Fund DSPBRFMP - 13M - Series 4 DSPBRFMP - 12M - Series 18 DSPBRFMP - 12M - Series 19 DSP BlackRock FMP - 12M - Series 19 DSPBRFMP - 12M - Series 20 DSPBRFMP - 12M - Series 20 DSPBRFMP - 12M - Series 21 DSP BlackRock FMP - 12M - Series 20 DSPBRFMP - 12M - Series 21 DSP BlackRock FMP - 12M - Series 21 DSPBRFMP - 12M - Series 22 DSP BlackRock FMP - 12M - Series 21 DSPBRFMP - 12M - Series 22 DSP BlackRock FMP - 12M - Series 22 DSPBRFMP - 12M - Series 23 DSP BlackRock FMP - 12M - Series 23 DSPBRFMP - 12M - Series 24 DSPBRFMP - 12M - Series 25 DSP BlackRock FMP - 12M - Series 25 DSPBRFMP - 12M - Series 26 DSP BlackRock FMP - 12M - Series 26 DSPBRFMP - Series 6 - 12M DSPBRFMP - Series 7 - 12M DSPBRFMP - Series 10 - 12M DSPBRFMP - Series 12 - 12M DSPBRFMP - Series 12 - 12M DSPBRFMP - Series 14 - 12M DSPBRFMP - Series 15 - 12M DSPBRFMP - Series 16 - 12M DSPBRFMP - Series 16 - 12M DSPBRFMP - Series 16 - 12M DSPBRFMP - Series 16 - 12M DSPBRFMP - Series 18 - 12M DSPBRFMP - Series 18 - 12M DSPBRFMP - Series 18 - 12M DSPBRFMP - Series 18 - 12M DSPBRFMP - Series 18 - 12M | | |
| DSPBRBPDF DSPBRDAAF DSP BlackRock Banking & PSU Debt Fund DSPBRDAAF DSP BlackRock Dynamic Asset Allocation Fund DSPBRFMP - 13M - Series 4 DSP BlackRock FMP - 13M - Series 4 DSPBRFMP - 12M - Series 18 DSPBRFMP - 12M - Series 19 DSP BlackRock FMP - 12M - Series 19 DSPBRFMP - 12M - Series 20 DSPBRFMP - 12M - Series 21 DSPBRFMP - 12M - Series 21 DSPBRFMP - 12M - Series 22 DSPBRFMP - 12M - Series 22 DSPBRFMP - 12M - Series 22 DSPBRFMP - 12M - Series 23 DSPBRFMP - 12M - Series 24 DSPBRFMP - 12M - Series 25 DSPBRFMP - 12M - Series 26 DSPBRFMP - 12M - Series 25 DSPBRFMP - 12M - Series 26 DSPBRFMP - 12M - Series 26 DSPBRFMP - Series 6 - 12M DSPBRFMP - Series 6 - 12M DSPBRFMP - Series 10 - 12M DSPBRFMP - Series 10 - 12M DSPBRFMP - Series 12 - 12M DSPBRFMP - Series 12 - 12M DSPBRFMP - Series 14 - 12M DSPBRFMP - Series 16 - 12M DSPBRFMP - Series 16 - 12M DSPBRFMP - Series 16 - 12M DSPBRFMP - Series 16 - 12M DSPBRFMP - Series 16 - 12M DSPBRFMP - Series 16 - 12M DSPBRFMP - Series 16 - 12M DSPBRFMP - Series 16 - 12M DSPBRFMP - Series 16 - 12M DSPBRFMP - Series 18 - 12M DSPBRFMP - Series 18 - 12M DSPBRFMP - Series 18 - 12M DSPBRFMP - Series 18 - 12M DSPBRFMP - Series 18 - 12M DSPBRFMP - Series 18 - 12M DSPBRFMP - Series 18 - 12M | | |
| DSPBREMP - 13M - Series 4 DSP BlackRock Dynamic Asset Allocation Fund DSPBREMP - 13M - Series 4 DSP BlackRock FMP - 13M - Series 4 DSP BlackRock FMP - 13M - Series 18 DSP BlackRock FMP - 12M - Series 18 DSP BlackRock FMP - 12M - Series 19 DSPBREMP - 12M - Series 20 DSP BlackRock FMP - 12M - Series 20 DSPBREMP - 12M - Series 21 DSP BlackRock FMP - 12M - Series 21 DSPBREMP - 12M - Series 22 DSPBREMP - 12M - Series 22 DSPBREMP - 12M - Series 23 DSP BlackRock FMP - 12M - Series 22 DSPBREMP - 12M - Series 23 DSP BlackRock FMP - 12M - Series 24 DSPBREMP - 12M - Series 25 DSPBREMP - 12M - Series 25 DSPBREMP - 12M - Series 26 DSP BlackRock FMP - 12M - Series 25 DSPBREMP - Series 6 - 12M DSPBREMP - Series 6 - 12M DSPBREMP - Series 10 - 12M DSPBREMP - Series 10 - 12M DSPBREMP - Series 10 - 12M DSPBREMP - Series 12 - 12M DSPBREMP - Series 14 - 12M DSPBREMP - Series 15 - 12M DSPBREMP - Series 16 - 12M DSPBREMP - Series 16 - 12M DSPBREMP - Series 16 - 12M DSPBREMP - Series 16 - 12M DSPBREMP - Series 16 - 12M DSPBREMP - Series 16 - 12M DSPBREMP - Series 16 - 12M DSPBREMP - Series 18 - 12M DSPBREMP - Series 18 - 12M DSPBREMP - Series 18 - 12M DSPBREMP - Series 18 - 12M DSPBREMP - Series 18 - 12M | DCDDDDDD | |
| DSPBRFMP - 13M - Series 4 DSP BlackRock FMP - 13M - Series 4 DSPBRFMP - 12M - Series 18 DSP BlackRock FMP - 12M - Series 18 DSPBRFMP - 12M - Series 19 DSP BlackRock FMP - 12M - Series 19 DSPBRFMP - 12M - Series 20 DSP BlackRock FMP - 12M - Series 20 DSPBRFMP - 12M - Series 21 DSP BlackRock FMP - 12M - Series 21 DSPBRFMP - 12M - Series 22 DSP BlackRock FMP - 12M - Series 22 DSPBRFMP - 12M - Series 23 DSP BlackRock FMP - 12M - Series 23 DSPBRFMP - 12M - Series 24 DSP BlackRock FMP - 12M - Series 24 DSPBRFMP - 12M - Series 25 DSP BlackRock FMP - 12M - Series 24 DSPBRFMP - 12M - Series 26 DSP BlackRock FMP - 12M - Series 25 DSPBRFMP - Series 6 - 12M DSP BlackRock FMP - Series 6 - 12M DSPBRFMP - Series 7 - 12M DSP BlackRock FMP - Series 6 - 12M DSPBRFMP - Series 10 - 12M DSP BlackRock FMP - Series 10 - 12M DSPBRFMP - Series 11 - 12M DSP BlackRock FMP - Series 12 - 12M DSPBRFMP - Series 12 - 12M DSP BlackRock FMP - Series 10 - 12M DSPBRFMP - Series 12 - 12M DSP BlackRock FMP - Series 10 - 12M DSPBRFMP - Series 14 - 12M DSP BlackRock FMP - Series 16 - 12M DSPBRFMP - Series 16 - 12M DSP BlackRock | | |
| DSPBRFMP - 12M - Series 18 DSP BlackRock FMP - 12M - Series 18 DSPBRFMP - 12M - Series 19 DSP BlackRock FMP - 12M - Series 19 DSPBRFMP - 12M - Series 20 DSP BlackRock FMP - 12M - Series 20 DSPBRFMP - 12M - Series 21 DSP BlackRock FMP - 12M - Series 21 DSPBRFMP - 12M - Series 22 DSP BlackRock FMP - 12M - Series 22 DSPBRFMP - 12M - Series 23 DSP BlackRock FMP - 12M - Series 23 DSPBRFMP - 12M - Series 24 DSP BlackRock FMP - 12M - Series 24 DSPBRFMP - 12M - Series 25 DSP BlackRock FMP - 12M - Series 25 DSPBRFMP - 12M - Series 26 DSP BlackRock FMP - 12M - Series 26 DSPBRFMP - Series 6 - 12M DSP BlackRock FMP - Series 6 - 12M DSPBRFMP - Series 7 - 12M DSP BlackRock FMP - Series 7 - 12M DSPBRFMP - Series 10 - 12M DSP BlackRock FMP - Series 10 - 12M DSPBRFMP - Series 12 - 12M DSP BlackRock FMP - Series 10 - 12M DSPBRFMP - Series 14 - 12M DSP BlackRock FMP - Series 16 - 12M DSPBRFMP - Series 15 - 12M DSP BlackRock FMP - Series 16 - 12M DSPBRFMP - Series 16 - 12M DSP BlackRock FMP - Series 16 - 12M DSPBRFMP - Series 16 - 12M DSP BlackRock FMP - Series 16 - 12M DSPBRFMP - Series 18 - 12M DSP BlackRo | | |
| DSPBRFMP - 12M - Series 19 DSP BlackRock FMP - 12M - Series 19 DSPBRFMP - 12M - Series 20 DSPBRFMP - 12M - Series 21 DSP BlackRock FMP - 12M - Series 21 DSPBRFMP - 12M - Series 22 DSPBRFMP - 12M - Series 22 DSPBRFMP - 12M - Series 22 DSPBRFMP - 12M - Series 22 DSPBRFMP - 12M - Series 24 DSPBRFMP - 12M - Series 24 DSPBRFMP - 12M - Series 25 DSPBRFMP - 12M - Series 26 DSPBRFMP - 12M - Series 26 DSPBRFMP - Series 6 - 12M DSPBRFMP - Series 7 - 12M DSPBRFMP - Series 10 - 12M DSPBRFMP - Series 10 - 12M DSPBRFMP - Series 12 - 12M DSPBRFMP - Series 12 - 12M DSPBRFMP - Series 14 - 12M DSPBRFMP - Series 15 - 12M DSPBRFMP - Series 16 - 12M DSPBRFMP - Series 16 - 12M DSPBRFMP - Series 17 - 12M DSPBRFMP - Series 18 - 12M DSPBRFMP - Series 18 - 12M DSPBRFMP - Series 16 - 12M DSPBRFMP - Series 16 - 12M DSPBRFMP - Series 18 - 12M DSPBRFMP - Series 18 - 12M DSPBRFMP - Series 18 - 12M DSPBRFMP - Series 18 - 12M DSPBRFMP - Series 18 - 12M DSPBRFMP - Series 18 - 12M DSPBRFMP - Series 18 - 12M DSPBRFMP - Series 18 - 12M DSPBRFMP - Series 18 - 12M DSPBRFMP - Series 18 - 12M DSPBRFMP - Series 18 - 12M DSPBRFMP - Series 18 - 12M | DSPBRFMP - 13M - Series 4 | DSP BlackRock FMP - 13M - Series 4 |
| DSPBRFMP - 12M - Series 20 DSP BlackRock FMP - 12M - Series 20 DSPBRFMP - 12M - Series 21 DSP BlackRock FMP - 12M - Series 21 DSPBRFMP - 12M - Series 22 DSP BlackRock FMP - 12M - Series 22 DSPBRFMP - 12M - Series 22 DSP BlackRock FMP - 12M - Series 23 DSP BlackRock FMP - 12M - Series 23 DSP BlackRock FMP - 12M - Series 24 DSPBRFMP - 12M - Series 25 DSP BlackRock FMP - 12M - Series 24 DSPBRFMP - 12M - Series 25 DSP BlackRock FMP - 12M - Series 25 DSPBRFMP - Series 6 - 12M DSPBRFMP - Series 6 - 12M DSP BlackRock FMP - Series 6 - 12M DSPBRFMP - Series 7 - 12M DSP BlackRock FMP - Series 7 - 12M DSPBRFMP - Series 10 - 12M DSPBRFMP - Series 12 - 12M DSPBRFMP - Series 12 - 12M DSPBRFMP - Series 14 - 12M DSPBRFMP - Series 14 - 12M DSPBRFMP - Series 15 - 12M DSPBRFMP - Series 16 - 12M DSPBRFMP - Series 16 - 12M DSPBRFMP - Series 16 - 12M DSPBRFMP - Series 16 - 12M DSPBRFMP - Series 16 - 12M DSPBRFMP - Series 16 - 12M DSPBRFMP - Series 18 - 12M DSPBRFMP - Series 18 - 12M DSPBRFMP - Series 18 - 12M DSPBRFMP - Series 18 - 12M DSPBRFMP - Series 18 - 12M | | DSP BlackRock FMP - 12M - Series 18 |
| DSPBRFMP - 12M - Series 21 DSP BlackRock FMP - 12M - Series 21 DSPBRFMP - 12M - Series 22 DSP BlackRock FMP - 12M - Series 22 DSPBRFMP - 12M - Series 23 DSP BlackRock FMP - 12M - Series 23 DSPBRFMP - 12M - Series 24 DSP BlackRock FMP - 12M - Series 24 DSPBRFMP - 12M - Series 25 DSP BlackRock FMP - 12M - Series 25 DSPBRFMP - 12M - Series 6 - 12M DSP BlackRock FMP - 12M - Series 26 DSPBRFMP - Series 6 - 12M DSP BlackRock FMP - Series 6 - 12M DSPBRFMP - Series 7 - 12M DSP BlackRock FMP - Series 7 - 12M DSPBRFMP - Series 10 - 12M DSP BlackRock FMP - Series 7 - 12M DSPBRFMP - Series 12 - 12M DSP BlackRock FMP - Series 10 - 12M DSPBRFMP - Series 14 - 12M DSP BlackRock FMP - Series 12 - 12M DSPBRFMP - Series 14 - 12M DSP BlackRock FMP - Series 14 - 12M DSPBRFMP - Series 16 - 12M DSP BlackRock FMP - Series 16 - 12M DSPBRFMP - Series 16 - 12M DSP BlackRock FMP - Series 16 - 12M DSPBRFMP - Series 18 - 12M DSP BlackRock FMP - Series 18 - 12M DSP BlackRock FMP - Series 18 - 12M DSP BlackRock FMP - Series 18 - 12M | | IDSP BlackRock FMP - 12M - Series 19 |
| DSPBRFMP - 12M - Series 23 DSP BlackRock FMP - 12M - Series 23 DSPBRFMP - 12M - Series 24 DSPBRFMP - 12M - Series 25 DSP BlackRock FMP - 12M - Series 24 DSPBRFMP - 12M - Series 26 DSP BlackRock FMP - 12M - Series 25 DSPBRFMP - 12M - Series 26 DSP BlackRock FMP - 12M - Series 26 DSPBRFMP - Series 6 - 12M DSP BlackRock FMP - Series 6 - 12M DSPBRFMP - Series 7 - 12M DSP BlackRock FMP - Series 7 - 12M DSPBRFMP - Series 10 - 12M DSP BlackRock FMP - Series 10 - 12M DSPBRFMP - Series 12 - 12M DSPBRFMP - Series 12 - 12M DSPBRFMP - Series 14 - 12M DSPBRFMP - Series 16 - 12M DSPBRFMP - Series 16 - 12M DSPBRFMP - Series 16 - 12M DSPBRFMP - Series 16 - 12M DSPBRFMP - Series 16 - 12M DSPBRFMP - Series 18 - 12M DSPBRFMP - Series 18 - 12M DSPBRFMP - Series 18 - 12M DSPBRFMP - Series 18 - 12M | | DSP BlackRock FMP - 12M - Series 20 |
| DSPBRFMP - 12M - Series 23 DSP BlackRock FMP - 12M - Series 23 DSPBRFMP - 12M - Series 24 DSPBRFMP - 12M - Series 25 DSP BlackRock FMP - 12M - Series 24 DSPBRFMP - 12M - Series 26 DSP BlackRock FMP - 12M - Series 25 DSPBRFMP - 12M - Series 26 DSP BlackRock FMP - 12M - Series 26 DSPBRFMP - Series 6 - 12M DSP BlackRock FMP - Series 6 - 12M DSPBRFMP - Series 7 - 12M DSP BlackRock FMP - Series 7 - 12M DSPBRFMP - Series 10 - 12M DSP BlackRock FMP - Series 10 - 12M DSPBRFMP - Series 12 - 12M DSPBRFMP - Series 12 - 12M DSPBRFMP - Series 14 - 12M DSPBRFMP - Series 16 - 12M DSPBRFMP - Series 16 - 12M DSPBRFMP - Series 16 - 12M DSPBRFMP - Series 16 - 12M DSPBRFMP - Series 16 - 12M DSPBRFMP - Series 18 - 12M DSPBRFMP - Series 18 - 12M DSPBRFMP - Series 18 - 12M DSPBRFMP - Series 18 - 12M | DSPBREMP - 12M - Series 21 | IDSP BlackRock FMP - 12M - Series 21 |
| DSPBRFMP - 12M - Series 24 DSPBRFMP - 12M - Series 25 DSPBRFMP - 12M - Series 25 DSPBRFMP - 12M - Series 26 DSPBRFMP - 12M - Series 26 DSPBRFMP - Series 6 - 12M DSPBRFMP - Series 6 - 12M DSPBRFMP - Series 7 - 12M DSPBRFMP - Series 10 - 12M DSPBRFMP - Series 10 - 12M DSPBRFMP - Series 12 - 12M DSPBRFMP - Series 12 - 12M DSPBRFMP - Series 14 - 12M DSPBRFMP - Series 14 - 12M DSPBRFMP - Series 16 - 12M DSPBRFMP - Series 16 - 12M DSPBRFMP - Series 16 - 12M DSPBRFMP - Series 16 - 12M DSPBRFMP - Series 16 - 12M DSPBRFMP - Series 16 - 12M DSPBRFMP - Series 16 - 12M DSPBRFMP - Series 16 - 12M DSPBRFMP - Series 18 - 12M DSPBRFMP - Series 18 - 12M DSPBRFMP - Series 18 - 12M DSPBRFMP - Series 18 - 12M | DSPBRFMP - 12M - Series 22 | DSP BlackRock FMP - 12M - Series 22 |
| DSPBRFMP - 12M - Series 25 DSP BlackRock FMP - 12M - Series 25 DSPBRFMP - 12M - Series 26 DSP BlackRock FMP - 12M - Series 26 DSPBRFMP - Series 6 - 12M DSP BlackRock FMP - Series 6 - 12M DSPBRFMP - Series 7 - 12M DSP BlackRock FMP - Series 7 - 12M DSPBRFMP - Series 10 - 12M DSPBRFMP - Series 10 - 12M DSPBRFMP - Series 12 - 12M DSP BlackRock FMP - Series 10 - 12M DSPBRFMP - Series 14 - 12M DSPBRFMP - Series 14 - 12M DSPBRFMP - Series 16 - 12M DSPBRFMP - Series 16 - 12M DSPBRFMP - Series 16 - 12M DSPBRFMP - Series 16 - 12M DSPBRFMP - Series 18 - 12M DSPBRFMP - Series 18 - 12M DSPBRFMP - Series 18 - 12M | DSPBREMP - 12M - Series 23 | DSP BlackRock FMP - 12M - Series 23 |
| DSPBRFMP - 12M - Series 26 DSP BlackRock FMP - 12M - Series 26 DSPBRFMP - Series 6 - 12M DSP BlackRock FMP - Series 6 - 12M DSPBRFMP - Series 7 - 12M DSP BlackRock FMP - Series 7 - 12M DSPBRFMP - Series 10 - 12M DSP BlackRock FMP - Series 10 - 12M DSPBRFMP - Series 12 - 12M DSP BlackRock FMP - Series 12 - 12M DSPBRFMP - Series 14 - 12M DSP BlackRock FMP - Series 14 - 12M DSPBRFMP - Series 16 - 12M DSP BlackRock FMP - Series 16 - 12M DSPBRFTP - S1 - 24M DSP BlackRock FMP - Series 1 - 24M DSP BlackRock FMP - Series 18 - 12M DSP BlackRock FMP - Series 18 - 12M | DSPBRFMP - 12M - Series 24 | |
| DSPBRFMP - Series 6 - 12M DSPBRFMP - Series 7 - 12M DSP BlackRock FMP - Series 6 - 12M DSPBRFMP - Series 7 - 12M DSP BlackRock FMP - Series 7 - 12M DSPBRFMP - Series 10 - 12M DSP BlackRock FMP - Series 10 - 12M DSPBRFMP - Series 12 - 12M DSP BlackRock FMP - Series 12 - 12M DSPBRFMP - Series 14 - 12M DSP BlackRock FMP - Series 14 - 12M DSPBRFMP - Series 16 - 12M DSP BlackRock FMP - Series 16 - 12M DSPBRFTP - S1 - 24M DSP BlackRock FMP - Series 18 - 12M DSP BlackRock FMP - Series 18 - 12M DSP BlackRock FMP - Series 18 - 12M | DSPBRFMP - 12M - Series 25 | |
| DSPBRFMP - Series 7 - 12M DSPBRFMP - Series 10 - 12M DSP BlackRock FMP - Series 10 - 12M DSPBRFMP - Series 12 - 12M DSP BlackRock FMP - Series 12 - 12M DSPBRFMP - Series 14 - 12M DSP BlackRock FMP - Series 14 - 12M DSPBRFMP - Series 16 - 12M DSP BlackRock FMP - Series 16 - 12M DSPBRFTP - S1 - 24M DSP BlackRock FMP - Series 1 - 24M DSPBRFMP - Series 18 - 12M DSP BlackRock FMP - Series 18 - 12M | | |
| DSPBRFMP - Series 10 - 12M DSP BlackRock FMP - Series 10 - 12M DSPBRFMP - Series 12 - 12M DSP BlackRock FMP - Series 12 - 12M DSPBRFMP - Series 14 - 12M DSP BlackRock FMP - Series 14 - 12M DSPBRFMP - Series 16 - 12M DSP BlackRock FMP - Series 16 - 12M DSPBRFTP - S1 - 24M DSP BlackRock FMP - Series 1- 24M DSPBRFMP - Series 18 - 12M DSP BlackRock FMP - Series 18 - 12M | | |
| DSPBRFMP - Series 12 - 12M DSP BlackRock FMP - Series 12 - 12M DSPBRFMP - Series 14 - 12M DSP BlackRock FMP - Series 14 - 12M DSPBRFMP - Series 16 - 12M DSP BlackRock FMP - Series 16 - 12M DSPBRFTP - S1 - 24M DSP BlackRock FTP - Series 1 - 24M DSPBRFMP - Series 18 - 12M DSP BlackRock FMP - Series 18 - 12M | | |
| DSPBRFMP - Series 14 - 12M DSP BlackRock FMP - Series 14 - 12M DSPBRFMP - Series 16 - 12M DSP BlackRock FMP - Series 16 - 12M DSPBRFTP - S1 - 24M DSP BlackRock FTP - Series 1-24M DSPBRFMP - Series 18 - 12M DSP BlackRock FMP - Series 18 - 12M | DSPBRFMP - Series 10 - 12M | |
| DSPBRFMP - Series 16 - 12M DSP BlackRock FMP - Series 16 - 12M DSPBRFTP - S1 - 24M DSP BlackRock FTP - Series 1- 24M DSPBRFMP - Series 18 - 12M DSP BlackRock FMP - Series 18 - 12M | DSPBRFMP - Series 12 - 12M | DSP BlackRock FMP - Series 12 - 12M |
| DSPBRFMP - Series 18 - 12M DSP BlackRock FMP - Series 18 - 12M | | DSP BlackRock FMP - Series 14 - 12M |
| DSPBRFMP - Series 18 - 12M DSP BlackRock FMP - Series 18 - 12M | DSPBRFMP - Series 16 - 12M | DSP BlackRock FMP - Series 16 - 12M |
| DSPBRFMP - Series 18 - 12M DSP BlackRock FMP - Series 18 - 12M DSPBRFMP - Series 20 - 12M DSP BlackRock FMP - Series 20 - 12M | | DSP BlackRock FTP - Series 1- 24M |
| DSPBRFMP - Series 20 - 12M DSP BlackRock FMP - Series 20 - 12M | DSPBRFMP - Series 18 - 12M | DSP BlackRock FMP - Series 18 - 12M |
| | DSPBRFMP - Series 20 - 12M | DSP BlackRock FMP - Series 20 - 12M |

| Short Name | Full Name |
|---------------------------------------------------|---------------------------------------------------------------------------|
| DSPBRFTP - S2 - 24M | DSP BlackRock FTP - Series 2 - 24M |
| | |
| DSPBRFTP - S3 - 24M DSPBRFMP - Series 23 - 12M | DSP BlackRock FTP - Series 3 - 24M DSP BlackRock FMP - Series 23 - 12M |
| DSPBRFTP - S4 - 36M | DSP BlackRock FTP - Series 4 - 36M |
| DSPBRFMP - Series 24 - 12M | DSP BlackRock FMP - Series 24 - 12M |
| DSPBRFMP - Series 27 - 12M | DSP BlackRock FMP - Series 27 - 12M |
| DSPBRFMP - Series 29 - 3M | DSP BlackRock FMP - Series 29 - 3M |
| DSPBRFTP - S5 - 18M | DSP BlackRock FTP - Series 5 - 18M |
| DSPBRFMP - Series 30 - 3M | DSP BlackRock FMP - Series 30 - 3M |
| DSPBRFTP - S6 - 24M | DSP BlackRock FTP - Series 6 - 24M |
| DSPBRFMP - Series 31 - 12M | DSP BlackRock FMP - Series 31 - 12M |
| DSPBRFMP - Series 32 - 12M | DSP BlackRock FMP - Series 32 - 12M |
| DSPBRFMP - Series 33 - 3M | DSP BlackRock FMP - Series 33 - 3M |
| | DSP BlackRock Dual Advantage Fund - Series |
| DSPBRDAF - S1 - 36M | 1 - 36M |
| DSPBRFMP - Series 34 - 12M | DSP BlackRock FMP - Series 34 - 12M |
| DSPBRFMP - Series 35 - 3M | DSP BlackRock FMP - Series 35 - 3M |
| DSPBRFMP - Series 36 - 12M | DSP BlackRock FMP - Series 36 - 12M |
| DSPBRFMP - Series 37 - 13M | DSP BlackRock FMP - Series 37 - 13M |
| DSPBRFTP - S7 - 24M | DSP BlackRock FTP - Series 7- 24M |
| DSPBRFMP - Series 38 - 12.5M | |
| | DSP BlackRock Dual Advantage Fund - Series |
| DSPBRDAF - S2 - 36M | 2 - 36M |
| DSPBRFMP - Series 39 - 12M | DSP BlackRock FMP - Series 39 - 12M |
| DSPBRFMP - Series 40 - 3M | DSP BlackRock FMP - Series 40 - 3M |
| DSPBRFMP - Series 41 - 12.5M | |
| DSPBRFMP - Series 42 - 3M | DSP BlackRock FMP - Series 42 - 3M |
| DSPBRFMP - Series 43 - 12M | DSP BlackRock FMP - Series 43 - 12M |
| DSPBRFMP - Series 44 - 12M | DSP BlackRock FMP - Series 44 - 12M |
| DSPBRFMP - Series 45 - 3M | DSP BlackRock FMP - Series 45 - 3M |
| DSPBRFMP - Series 47 - 12M | DSP BlackRock FMP - Series 47 - 12M |
| | DSP BlackRock Dual Advantage Fund - Series |
| DSPBRDAF - S3 - 36M | 3 - 36M |
| DSPBRFMP - Series 48 - 12M | DSP BlackRock FMP - Series 48 - 12M |
| DSPBRFMP - Series 49 - 3M | DSP BlackRock FMP - Series 49 - 3M |
| DSPBRFMP - Series 50 - 3M | DSP BlackRock FMP - Series 50 - 3M |
| DSPBRFMP - Series 51 - 12M | DSP BlackRock FMP - Series 51 - 12M |
| DSPBRFMP - Series 52 - 9M | DSP BlackRock FMP - Series 52 - 9M |
| DSPBRFMP - Series 53 - 9M | DSP BlackRock FMP - Series 53 - 9M |
| | DSP BlackRock Dual Advantage Fund - Series |
| DSPBRDAF - S4 - 36M | 4 - 36M |
| DSPBRFMP - Series 54 - 12M | DSP BlackRock FMP - Series 54 - 12M |
| DSPBRFMP - Series 55 - 12M | DSP BlackRock FMP - Series 55 - 12M |
| DSPBRFMP - Series 56 - 3M | DSP BlackRock FMP - Series 56 - 3M |
| DSPBRFMP - Series 57 - 12M | DSP BlackRock FMP - Series 57 - 12M |
| DSPBRFMP - Series 58 - 3M | DSP BlackRock FMP - Series 58 - 3M |
| DSPBRFMP - Series 59 - 12M | DSP BlackRock FMP - Series 59 - 12M |
| | DSP BlackRock Dual Advantage Fund - Series |
| DSPBRDAF - S5 - 36M | 5 - 36M |
| DSPBRFMP - Series 61 - 12M | DSP BlackRock FMP - Series 61 - 12M |
| DSPBRFMP - Series 62 - 12M | DSP BlackRock FMP - Series 62 - 12M |
| DSPBRFMP - Series 63 - 12M | DSP BlackRock FMP - Series 63 - 12M |
| DSPBRFMP - Series 64 - 12M | DSP BlackRock FMP - Series 64 - 12M |
| DSPBRFTP - S11 - 36M | DSP BlackRock FTP - Series 11 - 36M |
| DSPBRFMP - Series 66 - 12M | DSP BlackRock FMP - Series 66 - 12M |
| DSPBRFMP - Series 68 - 12M | DSP BlackRock FMP - Series 68 - 12M |
| DSPBRFMP - Series 81 - 12M | DSP BlackRock FMP - Series 81 - 12M |
| 23. 311 1411 3CHC3 01 121VI | DOI DIGERROCK FIVE DEFICE OF TENT |



| Short Name | Full Name | |
|-----------------------------|----------------------------------------------|--|
| DSPBRFMP - Series 82 - 12M | DSP BlackRock FMP - Series 82 - 12M | |
| DSPBRFTP - S13 - 15M | DSP BlackRock FTP - Series 13 - 15M | |
| DSPBRDAF - S11 - 36M | DSP BlackRock Dual Advantage Fund - Series | |
| D3FBRDAI - 311 - 3000 | 11 - 36M | |
| DSPBRFMP - Series 84 - 12M | DSP BlackRock FMP - Series 84 - 12M | |
| | DSP BlackRock RGESS* Fund - Series 1 | |
| DSPBRRGESS - Series 1 | (A closed ended equity scheme which shall | |
| D3FBKKGE33 - 3elles 1 | invest in eligible securities as per * Rajiv | |
| | Gandhi Equity Savings Scheme, 2012) | |
| DSPBRDAF - S13 - 35M | DSP BlackRock Dual Advantage Fund - Series | |
| D3FBRDAF - 313 - 33IVI | 13 - 35M | |
| DSPBRFMP - Series 85 - 3M | DSP BlackRock FMP - Series 85 - 3M | |
| DSPBRFTP - S21 - 18M | DSP BlackRock FTP - Series 21 - 18M | |
| DSPBRFMP - Series 86 - 12M | DSP BlackRock FMP - Series 86 - 12M | |
| DSPBRFTP - S22 - 14M | DSP BlackRock FTP - Series 22 - 14M | |
| DSPBRFMP - Series 87 - 12M | DSP BlackRock FMP - Series 87 - 12M | |
| | DSP BlackRock FMP - Series 88 - 12.5M | |
| DSPBRFMP - Series 89 - 12M | DSP BlackRock FMP - Series 89 - 12M | |
| DSPBRFMP - Series 90 - 12M | DSP BlackRock FMP - Series 90 - 12M | |
| DSPBRFMP - Series 91 - 12M | DSP BlackRock FMP - Series 91 - 12M | |
| DSPBRFMP - Series 94 - 12M | DSP BlackRock FMP - Series 94 - 12M | |
| DSPBRFMP - Series 93 - 12M | DSP BlackRock FMP - Series 93 - 12M | |
| DSPBRFMP - Series 95 - 12M | DSP BlackRock FMP - Series 95 - 12M | |
| DSPBRDAF - S14 - 33M | DSP BlackRock Dual Advantage Fund - Series | |
| D3FBRDAF - 314 - 33IVI | 14 - 33M | |
| DSPBRDAF - S15 - 36M | DSP BlackRock Dual Advantage Fund - Series | |
| D3FBRDAF - 313 - 30101 | 15 - 36M | |
| DSPBRDAF - S16 - 36M | DSP BlackRock Dual Advantage Fund - Series | |
| D3FBRDAI - 310 - 3001 | 16 - 36M | |
| DSPBRFMP - Series 103 - 12M | DSP BlackRock FMP - Series 103 - 12M | |
| DSPBRFMP - Series 104 - 12M | DSP BlackRock FMP - Series 104 - 12M | |
| DSPBRFMP - Series 105 - 12M | DSP BlackRock FMP - Series 105 - 12M | |
| DSPBRFMP - Series 106 - 3M | DSP BlackRock FMP - Series 106 - 3M | |
| DSPBRFMP - Series 107 - 12M | DSP BlackRock FMP - Series 107 - 12M | |
| DSPBRFMP - Series 108 - 12M | DSP BlackRock FMP - Series 108 - 12M | |
| DSPBRFMP - Series 109 - 12M | DSP BlackRock FMP - Series 109 - 12M | |
| DSPBRFTP - S31 - 36M | DSP BlackRock FTP - Series 31 - 36M | |
| | | |

| Short Name | Full Name |
|-----------------------------|--------------------------------------------|
| DSPBRDAF - S17 - 35M | DSP BlackRock Dual Advantage Fund - Series |
| DSPBRDAF - 317 - 35IVI | 17 - 35M |
| DSPBRFMP - Series 110 - 12M | DSP BlackRock FMP - Series 110 - 12M |
| DSPBRFMP - Series 111 - 12M | DSP BlackRock FMP - Series 111 - 12M |
| DSPBRFMP - Series 112 - 3M | DSP BlackRock FMP - Series 112 - 3M |
| DSPBRFMP - Series 113 - 12M | DSP BlackRock FMP - Series 113 - 12M |
| DSPBRFMP - Series 114 - 3M | DSP BlackRock FMP - Series 114- 3M |
| DSPBRFMP - Series 115 - 12M | DSP BlackRock FMP - Series 115 - 12M |
| DSPBRFMP - Series 116 - 3M | DSP BlackRock FMP - Series 116 - 3M |
| DSPBRFTP - S32 - 24M | DSP BlackRock FTP - Series 32 - 24M |
| DSPBRFMP - Series 117 - 12M | DSP BlackRock FMP - Series 117 - 12M |
| DSPBRFMP - Series 118 - 12M | DSP BlackRock FMP - Series 118 - 12M |
| DSPBRFMP - Series 119 - 12M | DSP BlackRock FMP - Series 119 - 12M |
| DSPBRDAF - S18 - 34M | DSP BlackRock Dual Advantage Fund - Series |
| D3FBNDAF - 316 - 34W | 18 - 34M |
| DSPBRDAF - S19 - 36M | DSP BlackRock Dual Advantage Fund - Series |
| DSPBRDAF - 319 - 36W | 19 - 36M |
| DSPBRFMP - Series 126 - 12M | DSP BlackRock FMP - Series 126 - 12M |
| DSPBRFTP - S33 - 24M | DSP BlackRock FTP - Series 33 - 24M |
| | DSP BlackRock FMP - Series 129 - 12M |
| DSPBRFMP - Series 130 - 12M | DSP BlackRock FMP - Series 130 - 12M |
| DSPBRFTP - S36 - 15M | DSP BlackRock FTP - Series 36 - 15M |
| DSPBRFMP - Series 144 - 12M | DSP BlackRock FMP - Series 144 - 12M |
| DSPBRFMP - Series 145 - 12M | DSP BlackRock FMP - Series 145 - 12M |
| DSPBRFTP - S37 - 14M | DSP BlackRock FTP - Series 37 - 14M |
| | DSP BlackRock FMP - Series 146 - 12M |
| DSPBRFMP - Series 147 - 3M | DSP BlackRock FMP - Series 147 - 3M |
| DSPBRFMP - Series 148 - 12M | DSP BlackRock FMP - Series 148 - 12M |
| DSPBRFTP - S38 - 25M | DSP BlackRock FTP - Series 38 - 25M |
| DSPBRFMP - Series 149 - 12M | DSP BlackRock FMP - Series 149 - 12M |
| | DSP BlackRock FMP - Series 150 - 13M |
| DSPBRFMP - Series 151 - 12M | DSP BlackRock FMP - Series 151 - 12M |
| DSPBRFMP - Series 152 - | DSP BlackRock FMP - Series 152 - 12.5M |
| 12.5M | |
| | DSP BlackRock FMP - Series 153 - 12M |
| DSPBRFMP - Series 154 - | DSP BlackRock FMP - Series 154 - 12.5M |
| 12.5M | |
| DSPBRFMP - Series 155 - 12M | DSP BlackRock FMP - Series 155 - 12M |

2. Significant Accounting Policies:

2.1 Basis of Accounting

The financial statements are prepared on the accrual basis of accounting, under the historical cost convention, as modified for investments, which are 'marked to market'. The financial statements have been prepared in accordance with the Regulations as amended from time to time. The accounting policies have been consistently applied by the fund.

2.2 As per the Securities & Exchange Board of India (SEBI) (Mutual Funds) (Amendment) Regulations, 2012, issued on 21 February, 2012, the Eighth schedule to the regulations was amended to include "Principles of Fair Valuation" which required the mutual funds to value their investments in accordance with the specified overarching principles so as to ensure fair treatment to all investors including existing investors as well as investors seeking to purchase or redeem units of mutual funds in all schemes at all points of time.

In compliance with the said amendments and based upon the valuation methodology suggested by AMFI Committee on Valuation (as a guiding principle) for valuing Debt and Money Market instruments, the Fund has changed the basis of determination of market price for valuation of debt and money market securities, effective April 26, 2012. (refer Note 2.5 Valuation of Investments)

2.3 Determination of net asset value ('NAV')

- a) The net asset value of the units of the scheme is determined separately for the units issued under the Plans.
- b) For reporting multiple net asset values within the portfolio, the scheme's daily income earned, including realised profit or loss and unrealised gain or loss in the value of investments, and expenses incurred, are allocated to the related plans in proportion to their respective net assets (net assets of previous day plus subscription less redemption for the day) of the plan.

2.4 Unit Capital

Unit Capital represents the net outstanding units as at the Balance Sheet date.


2.5 Investments

a) Accounting for investment transactions

Purchase and sale of Investments are accounted on the date of the transaction at cost and sale price respectively after including all transaction costs as applicable like brokerage, commission, charges paid to Clearing Corporation of India Limited and fees payable or receivable, if any but excluding custodian transaction charges. The front end fee receivable, if any, is reduced from the cost of such investment w.e.f. October 01, 2012 capitalisation of such brokerage and transaction costs incurred for the purpose of execution of trades is restricted to 12 bps in case of cash market transactions and 5 bps in case of derivative transactions. Any cost in excess of the specified limits is charged to the revenue account of the scheme as part of the total expense ratio.

Bonus entitlements are recognised as investments on the 'ex-bonus date'.

Rights entitlements are recognised as investments on the 'ex-rights date'.



b) Valuation of investments

During the period, the fund has fairly valued its investments in accordance with the Regulations, as amended from time to time, by using the below mentioned methodology / principles. All investments are marked to market and are stated in the Balance Sheet at their fair value. In valuing the scheme's investments:

Valuation of Debt Securities

| | Category | Policy | |
|-------------------------------------------------------------|-------------------------------------------------------------------------------------------------------------------------------------------------------------------------------------------------------------------------------------------------------------|---------------------------------------------------------------------------------------------------------------------------------------------------------------------------------------------------------------------------------------------------------------------------------------------|--|
| For securities with residual | | At weighted average YTM | |
| maturity <= 60 days: | | A security will qualify as traded security if: | |
| (including | | • For securities with residual maturity <= 60 days : At least five trades and aggregate volume of | |
| Government | Traded | INR 250 crore face value or more on a public platform | |
| Securities, Treasury Bills, Cash | | Note: | |
| Management Bills, | | | |
| State Development Loans, etc) | | Outlier trades, if any, will be ignored after suitable justification by Valuation Committee. Assets to be amortised on straight line amortisation as long as their valuation remains within | |
| | | ±0.10% band of the price derived from the reference rate for each bucket (reference rate for every 15-day bucket will be provided by AMFI appointed agencies (currently CRISIL and ICRA)) | |
| | Non-traded Assets | Category Policy | |
| | | In case of amortised value falling outside the above band, the YTM of the asset will have to be adjusted in order to bring the price within the ±0.10% band with suitable justification | |
| For securities with residual | | At valuation prices provided by AMFI appointed agencies (currently CRISIL and ICRA) [refer note 2(c) and 4] | |
| maturity > 60 days: | | | |
| (including Government | | | |
| Securities, Treasury Bills, Cash Management Bills, State | | | |
| Development Loans, etc) | | | |
| Inter-scheme Transfers | For Fixed Income Se | curities (excluding Government Securities, Treasury Bills, Cash Management Bills, State Development | |
| | Loans, etc) | | |
| | | done at the weighted average YTM of all trades for same or similar security on a public platformed lot of INR 25 crore of face value at the time of inter-scheme. | |
| | Criteria for identif | ying the similar securities: | |
| | Similar security shou | ıld be identified by the following waterfall logic: | |
| | Same issuer with maturity date within ± 5 days of maturity date of security for inter- scheme transfer shall be considered first. If no such instance is available, then Step 2 to be followed: | | |
| | • Eg: For inter-scheme transfer of Canara Bank CD maturing on 15-Jun-2014, all secondary market trades of Canara Bank CD maturing within 10-Jun-2014 to 20-Jun-2014 will be considered first. | | |
| | 2. Similar security from a different issuer within the same category (PSU Bank, Private Bank or Financial Institution etc) and similar credit rating, with maturity date within ± 5 days of maturity date of security considered for inter-scheme transfer. | | |
| | | ter-scheme transfer of Canara Bank CD maturing on 15-Jun-2014, all secondary market trades of plic sector bank CDs maturing within 10-Jun-2014 to 20-Jun-2014 will be considered. | |
| | 3. Provided the maturity dates are within the same calendar quarter. | | |
| | Note: | | |
| | Outlier trades, if any, should be ignored after suitable justification by Valuation Committee. | | |
| | In case no data point available for a security, in accordance with above principles: Inter-Scheme valuation will be at previously valued YTM. For Government Securities, Treasury Bills, Cash Management Bills, State Development Loans, etc. | | |
| | | | |
| | Inter-scheme done would be at the last traded YTM on NDS-OM at the time of inter-scheme. In case of no trade on NDS- | | |
| | | nter-scheme, previous day's YTM will be considered. | |
| Self Trades | recognised at weigh | self traded security (including inter-scheme) having a single trade with face value of at least INR 5 crore, will be cognised at weighted average YTM for valuation across all schemes for securities with residual maturity <= 60 days in ase the same is not traded on a Public Platform. | |

Notes:

- - a) F-Trac (FIMMDA), NSE WDM & BSE WDM: For corporate bonds / debentures, Commercial Papers, Certificate of Deposits and securitised debts Order of preference for the Public Platforms for consideration would be as follow:

F-Trac (FIMMDA)

- **BSE WDM**
- b) NDS-OM: For Government Securities, Treasury Bills, Cash Management Bills, State Development Loans, etc.
- 2. Following assets will be valued at cost plus accruals / amortisation:
 - a) Bank Fixed Deposits
 - b) CBLO / Reverse Repo
 - c) New Security (security not forming part of the universe covered by AMFI appointed agencies (currently CRISIL and ICRA)) on the day of purchase) - on the day of purchase, in case the same is not traded on a Public Platform (refer note below) and the following non-business days.



A security will qualify as traded security if:

- For securities with residual maturity >1 Year: At least two trades and aggregate volume of INR 25 crores face value or more on a public
- For securities with residual maturity <= 1 Year: At least five trades and aggregate volume of INR 250 crores face value or more on a public platform.
- 3. Weighted average YTM shall be rounded up to two digits after decimal point.
- 4. Securities with Put/Call Options
 - a) Securities with Put option/(s): Once the option is exercised the security would be valued to Put date (being the deemed maturity date) and would follow the valuation principles as applicable for securities with residual maturity <= 60 days (in case the residual maturity is <= 60 days) ignoring the prices provided by AMFI appointed agencies (currently CRISIL and ICRA). In case of securities with residual maturity > 60 days, the securities shall be valued on the basis of guidelines provided by the Valuation Committee.
 - b) Securities with Call option/(s): Once the option is exercised the security would be valued to Call date (being the deemed maturity date) and would follow the valuation principles as applicable for securities with residual maturity <= 60 days (in case the residual maturity is <= 60 days) ignoring the prices provided by AMFI appointed agencies (currently CRISIL and ICRA). In case of securities with residual maturity > 60 days, the securities shall be valued on the basis of guidelines provided by the Valuation Committee.

II. Valuation of Mutual Fund Units

Investment in units / shares of mutual funds (including overseas Mutual Fund) will be valued at the last published NAV.

The net unrealised appreciation / depreciation in the value of investments is determined separately for each category of investments. The change in net unrealised gain/loss, if any, between two balance sheet dates is recognized in the revenue account and thereafter the net unrealised gain, if any, is transferred to the unrealised appreciation reserve.

Changes in determination of fair valuation:

During the period ended on Maturity date the fund has changed its basis for determination of fair value for the security categories as mentioned below:

a) Changes effective from April 01, 2013:

| | Old methodology (Before April 01, 2013) | New methodology (Effective April 01, 2013) |
|--------------------|------------------------------------------------------------------------------------------------------|----------------------------------------------------------------------------------------------------------------------------------------------------------------------------------------------------------------------------------------------------------------------------------------------------------------------------------------------------------------------------------------------------------------------------------------------------------------------------------------------------------------------------------------------------------------------------------------------------------------------------------------|
| | | |
| | ney Market Securities other than Government Securities and Trea | |
| Traded Assets | At weighted average Yield To Maturity (YTM). | At weighted average Yield To Maturity (YTM). |
| | A security qualifies as traded security if: | A security qualifies as traded security if: |
| | For securities with residual maturity > 1 year: | For securities with residual maturity > 1 year: |
| | At least two trades and aggregate volume of INR 25 crores face | At least two trades and aggregate volume of INR 25 crores face |
| | value or more on a public platform. | value or more on a public platform. |
| | For securities with residual maturity <=1year: | For securities with residual maturity <= 1 year: At least five trades and aggregate volume of INR 250 crores face |
| | At least 3 trades and aggregate volume of INR 100 crores face value or more on a public platform. | value or more on a public platform. |
| For Treasury Bills | | value of more on a pablic platform. |
| Traded | Treasury bills with residual maturity < = 60 days : At weighted average YTM. | All Treasury bills will be valued at prices provided by CRISIL or ICRA. |
| | Treasury bills (> 60 days of residual maturity) will be valued at prices provided by CRISIL or ICRA. | |
| Non-Traded | Treasury bills with residual maturity < = 60 days were amortised on straight line amortisation. | All Treasury bills will be valued at prices provided by CRISIL or ICRA. |
| | Treasury bills (> 60 days of residual maturity) will be valued at prices provided by CRISIL or ICRA. | |
| | nting scheme (BRDS) | Technology of the same |
| Traded | BRDS were valued at cost plus amortisation | At weighted average YTM |
| Non-Traded | BRDS were valued at cost plus amortisation | For securities with residual maturity <= 60 days: Assets to be amortised on straight line amortisation as long as their valuation remains within ±0.10% band of the price derived from the reference rate for each bucket (reference rate for every 15-day bucket will be provided by CRISIL or ICRA) In case of amortised value falling outside the above band, the YTM of the asset will have to be adjusted in order to bring the price within the ±0.10% band with suitable justification |
| | | For securities with residual maturity > 60 days: CRISIL Bond Valuer. No cap on illiquidity premium /discounts. Illiquidity changes: Fund Manager will freeze the credit spread of each security at the time of purchase. This credit spread can be changed based on primary market supply, significant trading activity in the secondary market in same or similar assets, prospects of a credit event, etc. Any security specific change in credit spread (>20 bps) will be documented with suitable justification. Any portfolio wide change to credit spreads having regard to prevalent matrix yields will also be documented. |



| | Old methodology (Before April 01, 2013) | New methodology (Effective April 01, 2013) | |
|--------------------|-------------------------------------------|---------------------------------------------------------|--|
| For Cash Managemen | For Cash Management Bills (CMB) | | |
| Traded/Non-Traded | CMB were valued at cost plus amortisation | CMB will be valued at prices provided by CRISIL or ICRA | |

Had the fund followed the same basis for fair value methodology, the impact on Net Asset Value of the schemes as on date of change (April 02, 2013 being first business day after change) would have been:

| Scheme Name | Impact on Net assets value (₹ In Crores) |
|----------------------------|------------------------------------------|
| DSPBREMP - Series 94 - 12M | 0.07 |

b) Changes effective from April 30, 2013 for inter-scheme transfers:

| | Old methodology (Before April 30, 2013) | New methodology (Effective April 30,2013) |
|---------------------------|---------------------------------------------------------------------------------------------------------------------------------------------------------------------------------------------------------|-----------------------------------------------------------------------------------------------------------------------------------------------|
| Inter-Scheme Transfers | For securities with residual maturity >60 days: All trades with minimum traded lot of INR 25 crores of face value or more will be aggregated for same or similar security on a public platform | In case no data point available for a security, in accordance with above principles: Inter-Scheme valuation will be at previously valued YTM. |

Had the fund followed the same basis for inter-scheme transfers, the impact on transaction value of the schemes as on date of change would have been: Nil

c) Changes effective from September 25, 2013:

As per the AMFI Best Practice Guidelines Circular No. 41/2013-14 – Valuation of Securities with residual maturity up to 60 days, the fund has changed valuation methodology for sovereign securities (including T-Bills) which is detailed below:

| | Old methodology (Before September 25,2013) | New methodology (Effective September 25,2013) |
|----------------------|------------------------------------------------------------------------------------------------|-----------------------------------------------------------------------------------------------------------------------------------------------------------------------------------------------------------------------------------------------------|
| Government | Securities, Treasury Bills and Cash management Bills with resid | ual maturity <= 60 days |
| Traded Assets | Governments Securities and Treasury bills will be valued at prices provided by CRISIL or ICRA. | At weighted average YTM |
| Non traded Assets | Governments Securities and Treasury bills will be valued at prices provided by CRISIL or ICRA. | Assets to be amortised on straight line amortisation as long as their valuation remains within ±0.10% band of the price derived from the reference rate for each bucket (reference rate for every 15-day bucket will be provided by CRISIL or ICRA) |
| | | In case of amortised value falling outside the above band, the YTM of the asset will have to be adjusted in order to bring the price within the ±0.10% band with suitable justification |

d) Changes effective from November 06, 2013:

| | Old methodology (Before November 06, 2013) | New methodology (Effective November 06, 2013) |
|----------------------------------------------------------------------------------------------------|---------------------------------------------------------------------------------------------------------------------|--------------------------------------------------------------------------------------------------------------------------------------------------------------------------------------------|
| Inter-scheme Transfers | | |
| Government Securities, Treasury Bills, Cash Management Bills, State Development Loans, etc. | trades for same or similar securities on a public platform with minimum traded lot of INR 25 crore of face value at | Inter-scheme done would be at the last traded YTM on NDS-OM at the time of inter-scheme. In case of no trade on NDS-OM at the time of inter-scheme, previous day's YTM will be considered. |
| Public Platform | · | |
| Corporate bonds/debentures, Commercial Papers, Certificate of Deposits and Securitised Debts | F-Trac (FIMMDA) | F-Trac(FIMMDA),NSE-WDM & BSE WDM: For Corporate bonds/debentures, Commercial Papers, Certificate of Deposits and Securitised debts. |
| | | Order of preference for the Public Platforms for consideration would be as follow: F-Trac (FIMMDA) NSE WDM BSE WDM |



e) Changes effective from November 25, 2013:

| November 25, 2013) | New methodology (Effective November 25, 2013) | | | |
|------------------------------------------------------------------------------------------------------------------------------------------------------------------------------------------------------------------------------------------------------------------------------------------------------------------------------------------------------------------------------------------------------------------|---------------------------------------------------------------------------------------------------------------------------------------------------------------------------------------------------------------------------------------------------------------------------------------------------------------------------------------------------------------------------------------------------------------------------------------------------------------------------------------------------------------------------------------------------------------------------------------------------------------------------------------------------------------------------------------------------------------------------------------------------------------|--|--|--|
| For Debt and Money Market Securities other than Government Securities and Treasury Bills | | | | |
| <u>aded:</u> t weighted average YTM | At valuation price by AMFI appointed agencies (currently CRISIL and ICRA) | | | |
| security will qualify as traded security or security with residual maturity > 1 sear : At least two trades and aggregate olume of INR 25 crores face value or nore on a public platform or security with residual maturity <= 1 sear: At least five trades and aggregate olume of INR 250 crores face value or nore on a public platform. | At cost plus accruals/amortisation in case prices are not provided by AMFI appointed agencies (currently CRISIL and ICRA) on the day of purchase, and the following non-business days. | | | |
| <u>on-Traded:</u> RISIL Bond Valuer. No cap on illiquidity remium / discounts. | | | | |
| credit spread of each security at the time of purchase. This credit spread can be changed based on primary market supply, significant trading activity in the secondary market in same or similar assets, prospects of a credit event, etc. Any security specific change in credit spread (>20 bp) will be documented with suitable justification Any portfolio wide change to credit spreads having regard to | | | | |
| | or security with residual maturity > 1 ar: At least two trades and aggregate slume of INR 25 crores face value or ore on a public platform or security with residual maturity <= 1 ar: At least five trades and aggregate slume of INR 250 crores face value or ore on a public platform. on-Traded: RISIL Bond Valuer. No cap on illiquidity emium / discounts. Illiquidity changes: • Fund Manager will freeze the credit spread of each security at the time of purchase. This credit spread can be changed based on primary market supply, significant trading activity in the secondary market in same or similar assets, prospects of a credit event, etc. • Any security specific change in credit spread (>20 bp) will be documented with suitable | | | |

Changes effective from December18, 2013:

| | Old methodology (Before December 18, 2013) | New methodology (Effective December 18, 2013) |
|-----------------------------------------------------------------------|-------------------------------------------------------------------------------------------------|------------------------------------------------------------------------------------------------------------------------------------------------------------------------------------------------------------------------------------------------------------------------------------------------------------------------------------------------------|
| Prices which are not provided by AMI | l appointed agencies (currently CRISIL and ICRA) | , |
| For Debt and Money Market Securities with residual maturity > 60 days | At cost plus accruals/amortisation on the day of purchase, and the following non-business days. | <u>Traded:</u> At weighted average YTM. |
| | | Non-Traded: At cost plus accruals/amortisation in case prices are not provided by AMFI appointed agencies (currently CRISIL and ICRA) on the day of purchase, and the following non-business days. |
| | | A security will qualify as traded security if: For security with residual maturity > 1 year: At least two trades and aggregate volume of INR 25 crores face value or more on a public platform For security with residual maturity <= 1 year: At least five trades and aggregate volume of INR 250 crores face value or more on a public platform. |
| | | Order of preference for the Public Platforms for consideration would be as follow: F-Trac (FIMMDA) NSE WDM BSE WDM |

2.6 Revenue Recognition

- a. Income on investments is recognised on accrual basis except where there is uncertainty about ultimate recovery/realisation. Such income is recognised when
- b. Interest income is recognised on an accrual basis (interest paid for the period from the last interest due date up to the date of purchase, is not treated as a cost of purchase, but debited to interest accrued but not due account. Similarly, interest received at the time of sale for the period from the last interest due date up to the date of sale is not treated as an addition to sale value but credited to interest accrued but not due account). In respect of discounted securities, the



discount to redemption value is amortised and recognised as interest income equally over the period to redemption.

c. Profit or loss on sale of investments is recognised on the trade date and is determined on the basis of the weighted average cost method.

2.7 Expenses

- a. All expenses are accounted for on accrual basis.
- b. New Fund offer expenses: New Fund offer expenses for the schemes were borne by the AMC.

Income distribution during the financial year was made from the distributable surplus of year's / period's earnings and accumulated reserves of earlier years.

4. INVESTMENTS:

1. Investments of the schemes, except for Government Securities, are registered in the name of the schemes/Trustees for the benefits of the schemes' unit holders. Investments in Government Securities are held in the name of the fund.

Investments made in companies which have invested more than five percent of the net asset value of the schemes of DSP BlackRock Mutual Fund in terms of Regulation 25 (11):

- Investment in Companies includes investment in immediate subsidiaries.
- Purchases represents purchases (including inter scheme transactions) made during the period prescribed under regulation 25(11).
- Value represents closing market value of investments as on Maturity Date of the respective schemes.

Investments made in companies which have invested more than five percent of the net asset value of the Schemes of DSP BlackRock Mutual Fund in terms of Regulation 25 (11)

| 2013-2014 | | | Investing Schemes (₹ in Crores) | | | | | | |
|--------------------------|-----------------------------------|-----------------|---------------------------------|----------------------------|---------------------|--|--|--|--|
| Compay Name | Schemes Invested in by Company | Data | DSPBRFMP - Series 116 - 3M | DSPBRFMP - Series 94 - 12M | DSPBRFTP - S7 - 24M | | | | |
| Axis Bank Limited DSPBRL | DCDDDLE | Sum of Purchase | 12.68 | | | | | | |
| | DSPBKLF | Sum of Value | - | | | | | | |
| State Bank of India | DSPBRLE | Sum of Purchase | | 1.85 | 2.93 | | | | |
| | DSPBRLF | Sum of Value | | - | - | | | | |

| 2012-2013 | | | | Investing Schemes (₹ in Crores) | | | | | | | | |
|----------------------------|-----------------------------------|---------------------------------|-------------------------------|---------------------------------|-------------------------------|-------------------------------|-------------------------------|-------------------------------|-------------------------------|-------------------------------|-------------------------------|--|
| Compay Name | Schemes Invested in by Company | Data | DSPBRFMP - Series 37 - 13M | DSPBRFMP - Series 41 - 12.5M | DSPBRFMP - Series 43 - 12M | DSPBRFMP - Series 44 - 12M | DSPBRFMP - Series 47 - 12M | DSPBRFMP - Series 48 - 12M | DSPBRFMP - Series 51 - 12M | DSPBRFMP - Series 54 - 12M | DSPBRFMP - Series 55 - 12M | |
| Axis Bank | DSPBRLF | Sum of Purchase | - | 27.13 | 45.29 | 27.27 | 22.84 | 18.19 | 18.20 | - | - | |
| | | Sum of Value | - | - | - | 29.93 | 24.93 | 19.76 | 19.69 | - | DSPBRFIV - Series 55 - | |
| Bank of Baroda | DSPBRLF | Sum of Purchase Sum of Value | - | - | - | - | - | - | - | - | - | |
| Carana Danis | DCDDDIE | Sum of Purchase | - | - | - | - | - | - | - | - | - | |
| Canara Bank | DSPBRLF | Sum of Value | - | - | - | - | - | - | - | - | - | |
| Central Bank of India | DSPBRLF | Sum of Purchase | - | - | - | - | - | - | - | - | - | |
| Certifal Barik Of Iridia | DOPENLE | Sum of Value | - | - | - | - | - | - | - | - | - | |
| IDBI Bank | DSPBRLF | Sum of Purchase | - | - | - | - | - | 36.38 | 18.21 | 4.58 | | |
| IDDI Balik | DOFUNLI | Sum of Value | - | - | - | - | - | 39.52 | 19.69 | 4.92 | 9.80 | |
| IndusInd Bank | DSPBRLF | Sum of Purchase | - | - | - | 45.42 | | - | - | | | |
| | D3i Bitti | Sum of Value | - | - | - | 49.88 | 24.85 | - | - | - | - | |
| Infrastructure Development | DSPBRLF | Sum of Purchase | - | - | - | - | - | - | - | - | - | |
| Finance Company | | Sum of Value | - | - | - | - | - | - | - | - | - | |
| Larsen & Toubro | DSPBRITF, DSPBRLF, | Sum of Purchase | - | - | - | - | - | - | - | - | - | |
| | DSPBRMMF, DSPBRSBF | Sum of Value | - | - | - | - | - | - | - | - | - | |
| NABARD | DSPBRLF | Sum of Purchase | - | - | - | - | - | - | - | - | - | |
| | | Sum of Value | - | - | 45.27 | | - | - | - | - | DSPBRFN | |
| Oriental Bank of Commerce | DSPBRLF, DSPBRMMF | Sum of Purchase | - | - | 45.27 | 90.92 49.88 | - | - | - | - | - | |
| | | Sum of Value | - | - | | 49.88 | - | - | - | - | - | |
| Punjab National Bank | DSPBRMMF | Sum of Purchase Sum of Value | - | - | 68.01 | - | - | - | - | - | - | |
| | | Sum of Purchase | 97.48 | - | | - | 8.26 | 36.40 | 13.66 | 9.13 | - | |
| State Bank of India | DSPBRLF | Sum of Value | 37.40 | | | | 3.20 | 39.52 | 14.75 | 9.82 | | |
| | | Sum of Purchase | - | _ | - | - | - | - 35.32 | 17.75 | - 5.02 | - | |
| Tata Steel | DSPBRLF | Sum of Value | - | - | - | - | - | - | - | - | - | |

| 2012-2013 | | | Investing Schemes (₹ in Crores) | | | | | | | | | |
|------------------------------------------------------------------------------------------------------------------------------------------------------------------------------------------------------------------------------------|-------------------------------------------------------------------------------------------------------------------------------------------------------------|----------------------------------------------------------------------------------------------------------------------------------------------------------------------------------------------------------------------------------------------------------------------------------------------------------------------------------------------------------------------------------------------------------------------------------------------------------------------------------------------------|---------------------------------------------------------------------------------------------|-------------------------------|-------------------------------------------------|------------------------------------------|-------------------------------|------------------------------------------------------|------------------------------------------------------------------------------------------------------|---------------------------------------------------------------------------------------------|--------------------------------------------------------------------------------------------------------------------------------------------------------------------------------------------------------------------------------------------------------------------------------------------------------------------------------------------------------------------------------------------------------------------------------------------------------------------------------------------------------------------------------------------------------------------------------------------------------------------------------------------------------------------------------------------------------------------------------------------------------------------------------------------------------------------------------------------------------------------------------------------------------------------------------------------------------------------------------------------------------------------------------------------------------------------------------------------------------------------------------------------------------------------------------------------------------------------------------------------------------------------------------------------------------------------------------------------------------------------------------------------------------------------------------------------------------------------------------------------------------------------------------------------------------------------------------------------------------------------------------------------------------------------------------------------------------------------------------------------------------------------------------------------------------------------------------------------------------------------------------------------------------------------------------------------------------------------------------------------------------------------------------------------------------------------------------------------------------------------------------|--|
| Compay Name | Schemes Invested in by Company | Data | DSPBRFMP - Series 57 - 12M | DSPBRFMP - Series 59 - 12M | DSPBRFMP - Series 61 - 12M | DSPBRFMP - Series 62 - 12M | DSPBRFMP - Series 63 - 12M | DSPBRFMP - Series 64 - 12M | DSPBRFMP - Series 66 - 12M | DSPBRFMP - Series 68 - 12M | DSPBRFMP - Series 81 - 12M | |
| Axis Bank | DSPBRLF | Sum of Purchase Sum of Value | 7.30 7.83 | 6.41 6.85 | 18.30 19.45 | 9.15 9.70 | 9.20 9.70 | 8.74 9.21 | - | 12.86 13.42 | | |
| Bank of Baroda | DSPBRLF | Sum of Purchase Sum of Value | - | - | - | - | - | - | - | - | 3.3 | |
| Canara Bank | DSPBRLF | Sum of Purchase Sum of Value | - | - | - | - | - | - | - | - | | |
| Central Bank of India | DSPBRLF | Sum of Purchase Sum of Value | - | - | - | - | - | - | - | - | | |
| IDBI Bank | DSPBRLF | Sum of Purchase Sum of Value | - | - | - | - | - | - | - | - | | |
| IndusInd Bank | DSPBRLF | Sum of Purchase Sum of Value | - | - | - | - | - | - | - | - | | |
| Infrastructure Development Finance Company | DSPBRLF | Sum of Purchase Sum of Value | - | - | - | - | - | - | - | - | | |
| Larsen & Toubro | DSPBRITF, DSPBRLF, DSPBRMMF, DSPBRSBF | Sum of Purchase | - | - | - | - | - | - | - | - | | |
| NABARD | DSPBRLF | Sum of Purchase Sum of Value | - | - | - | - | - | - | - | - | | |
| Oriental Bank of Commerce | DSPBRLF, DSPBRMMF | Sum of Purchase Sum of Value | - | 13.74 14.68 | - | 9.16 9.70 | 9.20 9.70 | 4.60 4.85 | - | - | 45.9 47.0 | |
| Punjab National Bank | DSPBRMMF | Sum of Purchase Sum of Value | - | - | - | 9.70 | 9.70 | - | 26.62 27.94 | - | 47.0 | |
| State Bank of India | DSPBRLF | Sum of Purchase Sum of Value | 27.38 29.36 | 13.75 14.68 | 14.21 15.08 | - | - | - | 15.61 16.38 | 19.33 | 45.9 47.1 | |
| Tata Steel | DSPBRLF | Sum of Purchase Sum of Value | 29.30 | 14.08 | 15.08 | - | - | - | - | 20.14 | 47.1 | |
| 2012-2013 | 1 | Sum or value | Investing Schemes (₹ in Crores) | | | | | | | | | |
| Compay Name | Schemes Invested in by Company | Data | DSPBRFMP - Series 82 - 12M | DSPBRFMP - Series 84 - 12M | | | | | | - 12M | FMP - 1 - 12M | |
| | Scher in b | | DSP | DSPB Series | DSPBRFMP - Series 85 - 3M | DSPBRFMP - Series 86 - 12M | DSPBRFMP - Series 87 - 12M | DSPBRFMP - Series 88 - 12.5M | DSPBRFMP - Series 89 - 12M | DSPBRFMP - Series 90 - 12M | DSPBRFMP - Series 91 - 12N | |
| Axis Bank | DSPBRLF | Sum of Purchase | DSP | DSPB | 5.87 | 127.94 | 137.21 | DSPBRI Series 88 | DSPBRF Series 89 | DSPBRF Series 90 | DSPBR Series 9 | |
| Axis Bank Bank of Baroda | DSPBRLF | Sum of Value Sum of Purchase | DSP | DSPB | | | | DSPBRI Series 88 | DSPBRF Series 89 | DSPBRF Series 90 | DSPBR Series 9 | |
| Bank of Baroda | DSPBRLF DSPBRLF | Sum of Value Sum of Purchase Sum of Value Sum of Purchase | DSP Series | DSPB | 5.87 | 127.94 129.35 - - | 137.21 | DSPBRI Series 88 | DSPBRE Series 89 | DSPBRF | DSPBR Series 9 | |
| Bank of Baroda Canara Bank | DSPBRLF | Sum of Value Sum of Purchase Sum of Value Sum of Purchase Sum of Value Sum of Purchase | DSP | DSPB | 5.87 | 127.94 | 137.21 | DSPBRI Series 88 | - | DSPBRF Series 90 | | |
| Bank of Baroda Canara Bank Central Bank of India | DSPBRLF DSPBRLF DSPBRLF | Sum of Value Sum of Purchase Sum of Value Sum of Purchase Sum of Purchase Sum of Purchase Sum of Purchase Sum of Purchase | DSP | - | 5.87 | 127.94 129.35 - - - 46.13 | 137.21 | DSPBRI Series 88 | DSPBRF | DSPBRF | | |
| Bank of Baroda Canara Bank Central Bank of India IDBI Bank | DSPBRLF DSPBRLF DSPBRLF DSPBRLF DSPBRLF | Sum of Value Sum of Purchase Sum of Value Sum of Purchase Sum of Purchase Sum of Value Sum of Purchase Sum of Value Sum of Value Sum of Value Sum of Purchase | DSP | | 5.87 5.94 - - - - - - - | 127.94 129.35 - - | 137.21 138.33 | - - - - - - - | - - - - - 21.16 | DSPBRF Series 90 | 45.9 | |
| Bank of Baroda Canara Bank Central Bank of India IDBI Bank IndusInd Bank Infrastructure Development | DSPBRLF DSPBRLF DSPBRLF DSPBRLF | Sum of Value Sum of Purchase Sum of Purchase Sum of Purchase Sum of Value Sum of Purchase Sum of Value Sum of Purchase Sum of Purchase Sum of Value Sum of Purchase | DSP | - | 5.87 | 127.94 129.35 - - - 46.13 | 137.21 | - Copper Series 88 8 8 8 8 8 8 8 8 8 8 8 8 8 8 8 8 8 | - | DSPBRF Series 90 | 45.9 | |
| Bank of Baroda Canara Bank Central Bank of India IDBI Bank IndusInd Bank Infrastructure Development Finance Company | DSPBRLF DSPBRLF DSPBRLF DSPBRLF DSPBRLF DSPBRLF DSPBRLF DSPBRLF DSPBRLF | Sum of Value Sum of Purchase Sum of Value Sum of Purchase Sum of Value Sum of Purchase Sum of Value Sum of Purchase Sum of Value Sum of Purchase Sum of Value Sum of Purchase Sum of Value Sum of Purchase Sum of Value Sum of Purchase Sum of Value Sum of Purchase | DSP | - | 5.87 5.94 - - - - - - - | 127.94 129.35 - - - 46.13 | 137.21 138.33 | - - - - - - - | - - - - - 21.16 | DSPBRF Series 90 | 45.9 | |
| Bank of Baroda Canara Bank Central Bank of India IDBI Bank IndusInd Bank Infrastructure Development Finance Company Larsen & Toubro | DSPBRLF DSPBRLF DSPBRLF DSPBRLF DSPBRLF DSPBRLF DSPBRLF | Sum of Value Sum of Purchase Sum of Value Sum of Purchase Sum of Purchase Sum of Value Sum of Purchase Sum of Purchase Sum of Value Sum of Purchase | DSP | - | 5.87 5.94 - - - - - - - | 127.94 129.35 - - - 46.13 | 137.21 138.33 | - - - - - - - | - - - - - 21.16 | DSPBRF Series 90 | 45.9 | |
| Bank of Baroda Canara Bank Central Bank of India IDBI Bank IndusInd Bank Infrastructure Development Finance Company Larsen & Toubro NABARD | DSPBRLF DSPBRLF DSPBRLF DSPBRLF DSPBRLF DSPBRLF DSPBRLF DSPBRLF DSPBRLF DSPBRLF DSPBRIF, DSPBRLF, DSPBRMMF, DSPBRSBF | Sum of Value Sum of Purchase Sum of Value Sum of Purchase Sum of Value Sum of Purchase Sum of Value Sum of Purchase Sum of Value Sum of Purchase Sum of Value Sum of Purchase Sum of Value Sum of Purchase Sum of Value Sum of Purchase Sum of Value Sum of Purchase Sum of Value Sum of Value Sum of Purchase Sum of Value Sum of Purchase Sum of Value Sum of Purchase Sum of Value Sum of Value Sum of Value | - - - - - - - - - - - - - - - - - - - | - | 5.87 5.94 - - - - - - - | 127.94 129.35 - - - 46.13 | 137.21 138.33 | - - - - - - - | - - - - - 21.16 | DSPBRF Series 90 | 45.9 | |
| Bank of Baroda Canara Bank Central Bank of India IDBI Bank IndusInd Bank Infrastructure Development Finance Company Larsen & Toubro NABARD Oriental Bank of Commerce | DSPBRLF DSPBRLF DSPBRLF DSPBRLF DSPBRLF DSPBRLF DSPBRLF DSPBRLF DSPBRLF DSPBRLF DSPBRIF, DSPBRLF, DSPBRMMF, DSPBRSBF | Sum of Value Sum of Purchase Sum of Value Sum of Purchase Sum of Value Sum of Purchase Sum of Value Sum of Purchase Sum of Value Sum of Purchase Sum of Value Sum of Purchase Sum of Value Sum of Purchase Sum of Value Sum of Purchase Sum of Value Sum of Purchase Sum of Value Sum of Purchase Sum of Value Sum of Purchase Sum of Value Sum of Purchase Sum of Value Sum of Purchase Sum of Value Sum of Purchase Sum of Value | - | - | 5.87 5.94 - - - - - - - | 127.94 129.35 - - - 46.13 | 137.21 138.33 | - - - - - - - | - - - - - 21.16 | | 45.9 45.9 | |
| Bank of Baroda Canara Bank Central Bank of India IDBI Bank IndusInd Bank Infrastructure Development Finance Company Larsen & Toubro NABARD Oriental Bank of Commerce Punjab National Bank | DSPBRLF DSPBRLF DSPBRLF DSPBRLF DSPBRLF DSPBRLF DSPBRLF DSPBRLF DSPBRIF, DSPBRLF, DSPBRSBF DSPBRLF DSPBRLF, DSPBRMMF, DSPBRMMF DSPBRLF, DSPBRMMF | Sum of Value Sum of Purchase Sum of Purchase Sum of Purchase Sum of Purchase Sum of Value Sum of Purchase | - - - - - - - - - - - - - - - - - - - | - | 5.87 5.94 - - - - - - - | 127.94 129.35 - - - 46.13 | 137.21 138.33 | - - - - - - - | 92.06 - - - - - - - - - - - - - - - - - - - | - - - - - - - - - - - - - - - - - - - | 45. <u>9</u> | |
| Axis Bank Bank of Baroda Canara Bank Central Bank of India IDBI Bank IndusInd Bank Infrastructure Development Finance Company Larsen & Toubro NABARD Oriental Bank of Commerce Punjab National Bank State Bank of India Tata Steel | DSPBRLF DSPBRLF DSPBRLF DSPBRLF DSPBRLF DSPBRLF DSPBRLF DSPBRLF DSPBRIF, DSPBRSBF DSPBRMMF, DSPBRSBF DSPBRLF DSPBRLF | Sum of Value Sum of Purchase Sum of Purchase Sum of Purchase Sum of Purchase Sum of Value | | - | 5.87 5.94 - - - - - - - | 127.94 129.35 - - - 46.13 | 137.21 138.33 | - - - - - - - | 21.16 21.16 - 20.06 - - - - | | DSPBRFMP - 8-12M - 8-12M - 8-12M - 8-12M - 8-12M - 8-12M - 8-12M - 8-12M - 8-12M - 8-12M - 8-12M - 8-12M - 8-12M - 8-12M - 8-12M - 8-12M - 8-12M - 8-12M - 8-12M - 8-12M - 8-12M - 8-12M - 8-12M - 8-12M - 8-12M - 8-12M - 8-12M - 8-12M - 8-12M - 8-12M - 8-12M - 8-12M - 8-12M - 8-12M - 8-12M - 8-12M - 8-12M - 8-12M - 8-12M - 8-12M - 8-12M - 8-12M - 8-12M - 8-12M - 8-12M - 8-12M - 8-12M - 8-12M - 8-12M - 8-12M - 8-12M - 8-12M - 8-12M - 8-12M - 8-12M - 8-12M - 8-12M - 8-12M - 8-12M - 8-12M - 8-12M - 8-12M - 8-12M - 8-12M - 8-12M - 8-12M - 8-12M - 8-12M - 8-12M - 8-12M - 8-12M - 8-12M - 8-12M - 8-12M - 8-12M - 8-12M - 8-12M - 8-12M - 8-12M - 8-12M - 8-12M - 8-12M - 8-12M - 8-12M - 8-12M - 8-12M - 8-12M - 8-12M - 8-12M - 8-12M - 8-12M - 8-12M - 8-12M - 8-12M - 8-12M - 8-12M - 8-12M - 8-12M - 8-12M - 8-12M - 8-12M - 8-12M - 8-12M - 8-12M - 8-12M - 8-12M - 8-12M - 8-12M - 8-12M - 8-12M - 8-12M - 8-12M - 8-12M - 8-12M - 8-12M - 8-12M - 8-12M - 8-12M - 8-12M - 8-12M - 8-12M - 8-12M - 8-12M - 8-12M - 8-12M - 8-12M - 8-12M - 8-12M - 8-12M - 8-12M - 8-12M - 8-12M - 8-12M - 8-12M - 8-12M - 8-12M - 8-12M - 8-12M - 8-12M - 8-12M - 8-12M - 8-12M - 8-12M - 8-12M - 8-12M - 8-12M - 8-12M - 8-12M - 8-12M - 8-12M - 8-12M - 8-12M - 8-12M - 8-12M - 8-12M - 8-12M - 8-12M - 8-12M - 8-12M - 8-12M - 8-12M - 8-12M - 8-12M - 8-12M - 8-12M - 8-12M - 8-12M - 8-12M - 8-12M - 8-12M - 8-12M - 8-12M - 8-12M - 8-12M - 8-12M - 8-12M - 8-12M - 8-12M - 8-12M - 8-12M - 8-12M - 8-12M - 8-12M - 8-12M - 8-12M - 8-12M - 8-12M - 8-12M - 8-12M - 8-12M - 8-12M - 8-12M - 8-12M - 8-12M - 8-12M - 8-12M - 8-12M - 8-12M - 8-12M - 8-12M - 8-12M - 8-12M - 8-12M - 8-12M - 8-12M - 8-12M - 8-12M - 8-12M - 8-12M - 8-12M - 8-12M - 8-12M - 8-12M - 8-12M - 8-12M - 8-12M - 8-12M - 8-12M - 8-12M - 8-12M - 8-12M - 8-12M - 8-12M - 8-12M - 8-12M - 8-12M - 8-12M - 8-12M - 8-12M - 8-12M - 8-12M - 8-12M - 8-12M - 8-12M - 8-12M - 8-12M - 8-12M - 8-12M - 8-12M - 8-12M - 8-12M - 8-12M - 8-12M - 8-12M - 8-12M - 8-12M - 8-12M - 8-12M - 8-12M - 8-12M - 8-12M - 8-12M - 8-12M - 8-12M - 8-1 | |



| 2012-2013 | | | | | Investing | Schemes (₹ | in Crores) | | |
|--------------------------------------------|------------------------------------------|---------------------------------|-------------------------------|-------------------------------|-------------------------|-------------------------|-------------------------|-------------------------|------------------------|
| Compay Name | Schemes Invested in by Company | Data | DSPBRFMP - Series 93 - 12M | DSPBRFMP - Series 94 - 12M | DSPBRFTP - S11 - 36M | DSPBRFTP - S13 - 15M | DSPBRFTP - S21 - 18M | DSPBRFTP - 522 - 14M | DSPBRFTP - S7 - 24M |
| Axis Bank | DSPBRLF | Sum of Purchase Sum of Value | - | - | - | - | - | - | - |
| Bank of Baroda | DSPBRLF | Sum of Purchase Sum of Value | - | - | - | - | - | - | - |
| Canara Bank | DSPBRLF | Sum of Purchase Sum of Value | - | - | - | - | - | - | - |
| Central Bank of India | DSPBRLF | Sum of Purchase Sum of Value | - | - 24.84 | - | - | - | - | - |
| IDBI Bank | DSPBRLF | Sum of Purchase Sum of Value | 23.04 | - | - | - | - | - | - |
| IndusInd Bank | DSPBRLF | Sum of Purchase Sum of Value | - | - 22.99 | - | - | - | - | - |
| Infrastructure Development Finance Company | DSPBRLF | Sum of Purchase Sum of Value | - | - | - 18.82 | 6.05 | 5.02 | 7.69 | - |
| Larsen & Toubro | DSPBRITF, DSPBRLF, DSPBRMMF, DSPBRSBF | Sum of Purchase Sum of Value | - | - | - | - | - | - | - 4.42 |
| NABARD | DSPBRLF | Sum of Purchase Sum of Value | - | - | - | 4.02 | 5.03 | 1.01 | - |
| Oriental Bank of Commerce | DSPBRLF, DSPBRMMF | Sum of Purchase Sum of Value | - | - | - | - | - | - | - |
| Punjab National Bank | DSPBRMMF | Sum of Purchase Sum of Value | 22.90 23.00 | - | - | | - | | - |
| State Bank of India | DSPBRLF | Sum of Purchase Sum of Value | - | - | - | - | - | - | - |
| Tata Steel | DSPBRLF | Sum of Purchase Sum of Value | - | - | 25.19 25.46 | - | - | - | - |

Note: The Investment Manager is of the opinion that the investments are made by the schemes in such companies since they are perceived as fundamentally strong and posses a high potential for growth. Further, investments in fixed income instruments issued by the aforesaid companies would yield attractive returns commensurate with the risks associated with the issuer.

Unrealised gain/Loss:

2013-2014

Nil

2012-2013 ₹ in Lacs

| | Bonds & Do | ebentures | | | | | |
|------------------------------|----------------------------|------------------------------------|---------------------------|------------------------------|--------------------------|----------------------|-------------------------|
| Scheme Name | Listed or awaiting listing | Private placement / unlisted | Commercial Papers (CP) | Certificate of Deposits (CD) | Government Securities | Securitized debts | Units of Mutual Fund |
| DSPBRFTP - S1 - 24M | (193,615) | - | - | - | - | | |
| DSPBRFTP - S2 - 24M | (555,576) | - | - | - | - | | - |
| DSPBRFTP - S3 - 24M | (682,530) | - | - | - | - | | |
| DSPBRFTP - S5 - 18M | (686,621) | - | - | - | - | | |
| DSPBRFTP - S6 - 24M | (842,327) | - | - | - | - | | |
| DSPBRFMP - Series 37 - 13M | - | - | - | (179,456) | - | | 1,277,684 |
| DSPBRFTP - S7 - 24M | (240,635) | - | - | - | - | | - |
| DSPBRFMP - Series 38 - 12.5M | - | - | - | (2,361,855) | - | | 1,049,992 |
| DSPBRFMP - Series 41 - 12.5M | - | - | - | (443,139) | - | | 177,662 |
| DSPBRFMP - Series 43 - 12M | - | - | - | (1,000,208) | - | | 304,809 |
| DSPBRFMP - Series 44 - 12M | - | - | - | 82,304 | - | | - 1,098 |
| DSPBRFMP - Series 47 - 12M | - | - | - | (347,928) | - | | - 23,183 |
| DSPBRFMP - Series 48 - 12M | - | - | - | 138,442 | - | | 192,793 |
| DSPBRFMP - Series 51 - 12M | - | - | - | (85,054) | - | | - 1,465 |
| DSPBRFMP - Series 54 - 12M | - | - | - | 12,088 | - | | - 732 |
| DSPBRFMP - Series 55 - 12M | - | - | - | (9,037) | - | | 975 |
| DSPBRFMP - Series 57 - 12M | - | - | - | (143,113) | - | | - |
| DSPBRFMP - Series 59 - 12M | - | - | - | (379,598) | - | | 363,664 |
| DSPBRFMP - Series 61 - 12M | - | - | - | (770,174) | - | | - |
| DSPBRFMP - Series 62 - 12M | - | - | - | (452,469) | - | | - |
| DSPBRFMP - Series 63 - 12M | - | - | - | (515,773) | - | | |
| DSPBRFMP - Series 64 - 12M | - | - | - | (411,371) | - | | - 732 |
| DSPBRFMP - Series 66 - 12M | - | - | - | (1,477,048) | - | | 154,720 |
| DSPBRFMP - Series 68 - 12M | - | - | - | (1,018,955) | - | | |



| | Bonds & Debentures | | | | | | |
|----------------------------|----------------------------|------------------------------------|---------------------------|---------------------------------|--------------------------|----------------------|-------------------------|
| Scheme Name | Listed or awaiting listing | Private placement / unlisted | Commercial Papers (CP) | Certificate of Deposits (CD) | Government Securities | Securitized debts | Units of Mutual Fund |
| DSPBRFMP - Series 81 - 12M | - | - | - | (3,848,108) | - | - | 854 |
| DSPBRFMP - Series 82 - 12M | - | - | - | (2,976,124) | - | - | 100,023 |
| DSPBRFMP - Series 84 - 12M | - | - | - | 20,748,181 | - | - | 854 |
| DSPBRFMP - Series 85 - 3M | - | - | - | 95,580 | - | - | 732 |
| DSPBRFMP - Series 86 - 12M | - | - | - | 13,618,794 | - | - | - |
| DSPBRFMP - Series 87 - 12M | - | - | - | 16,785,796 | - | - | - |
| DSPBRFMP - Series 90 - 12M | - | - | - | (741,637) | - | - | 1,221 |
| DSPBRFMP - Series 94 - 12M | - | - | - | (322,281) | - | - | - |

5. Investment Management and Trusteeship fees:

Investment management fees (excluding service tax and education cess) have been charged by the schemes pursuant to an agreement with AMC, as under: 2013-2014

| Scheme | Rate | Scheme | Rate | Scheme | Rate |
|------------------------------|-------|----------------------------|-------|----------------------------|--------|
| DSPBRFTP - S1 - 24M | 0.73% | DSPBRFMP - Series 48 - 12M | 0.66% | DSPBRFMP - Series 81 - 12M | 0.08% |
| DSPBRFTP - S2 - 24M | 0.61% | DSPBRFMP - Series 51 - 12M | 0.35% | DSPBRFMP - Series 82 - 12M | 0.10% |
| DSPBRFTP - S3 - 24M | 0.61% | DSPBRFMP - Series 54 - 12M | 0.60% | DSPBRFMP - Series 84 - 12M | 0.15% |
| DSPBRFTP - S5 - 18M | 1.19% | DSPBRFMP - Series 55 - 12M | 0.37% | DSPBRFMP - Series 85 - 3M | 0.37% |
| DSPBRFTP - S6 - 24M | 1.19% | DSPBRFMP - Series 57 - 12M | 0.18% | DSPBRFMP - Series 86 - 12M | 0.04% |
| DSPBRFMP - Series 37 - 13M | 1.02% | DSPBRFMP - Series 59 - 12M | 0.13% | DSPBRFMP - Series 87 - 12M | 0.01% |
| DSPBRFTP - S7 - 24M | 0.29% | DSPBRFMP - Series 61 - 12M | 0.17% | DSPBRFMP - Series 90 - 12M | 0.01% |
| DSPBRFMP - Series 38 - 12.5M | 1.14% | DSPBRFMP - Series 62 - 12M | 0.25% | DSPBRFMP - Series 94 - 12M | 0.04% |
| DSPBRFMP - Series 41 - 12.5M | 0.53% | DSPBRFMP - Series 63 - 12M | 0.28% | DSPBRFMP - Series 106 - 3M | 0.21% |
| DSPBRFMP - Series 43 - 12M | 1.26% | DSPBRFMP - Series 64 - 12M | 0.28% | DSPBRFMP - Series 112 - 3M | 0.25% |
| DSPBRFMP - Series 44 - 12M | 1.99% | DSPBRFMP - Series 66 - 12M | 0.19% | DSPBRFMP - Series 114 - 3M | 0.00%* |
| DSPBRFMP - Series 47 - 12M | 0.83% | DSPBRFMP - Series 68 - 12M | 0.15% | DSPBRFMP - Series 116 - 3M | 0.13% |

^{*}Amount less than ₹ 50,000

2012-2013

| Scheme | Rate | Scheme | Rate |
|------------------------------|--------|----------------------------|--------|
| DSPBRFTP - S1 - 24M | 0.67% | DSPBRFMP - Series 55 - 12M | 0.15% |
| DSPBRFTP - S2 - 24M | 0.71% | DSPBRFMP - Series 57 - 12M | 0.11% |
| DSPBRFTP - S3 - 24M | 0.67% | DSPBRFMP - Series 59 - 12M | 0.00%* |
| DSPBRFTP - S5 - 18M | 0.33% | DSPBRFMP - Series 61 - 12M | 0.13% |
| DSPBRFTP - S6 - 24M | 0.18% | DSPBRFMP - Series 62 - 12M | 0.00%* |
| DSPBRFMP – Series 37 - 13M | 0.30% | DSPBRFMP - Series 63 - 12M | 0.12% |
| DSPBRFTP - S7 - 24M | 0.45% | DSPBRFMP - Series 64 - 12M | 0.13% |
| DSPBRFMP – Series 38 - 12.5M | 0.30% | DSPBRFMP - Series 66 - 12M | 0.00%* |
| DSPBRFMP - Series 41 - 12.5M | 0.25% | DSPBRFMP - Series 84 - 12M | 0.18% |
| DSPBRFMP - Series 43 - 12M | 0.03% | DSPBRFMP - Series 85 - 3M | 0.01% |
| DSPBRFMP - Series 44 - 12M | 0.17% | DSPBRFMP - Series 86 - 12M | 0.09% |
| DSPBRFMP - Series 47 - 12M | 0.06% | DSPBRFMP - Series 87 - 12M | 0.04% |
| DSPBRFMP - Series 48 - 12M | 0.16% | DSPBRFMP - Series 90 - 12M | 0.04% |
| DSPBRFMP - Series 51 - 12M | 0.00%* | DSPBRFMP - Series 94 - 12M | - |
| DSPBRFMP – Series 54 - 12M | 0.11% | | |

^{*}Amount less than ₹ 50,000

Note:

- 1. Rate represents average rate in percentage per annum on daily average net assets from April 01, 2013 /Launch Date of the scheme to Maturity Date.
- Clause 52 of the SEBI Mutual Funds Regulations 1996, which prescribed ceiling on management fee, is amended and accordingly w.e.f. October 01, 2012 management fee charged to schemes is subject to a limit of total expense ratio (TER), i.e. no separate limit for management fee.

The Fund has accrued trusteeship fees aggregating ₹80,89,920 (previous year ₹80,89,920) for the year ended March 31, 2014 in accordance with the original Trust Deed dated December 16, 1996 as amended by Supplementary Trust Deeds dated December 23, 1999, March 27, 2000, September 20, 2005 and November 03, 2008. The trusteeship fees have been allocated between the schemes in proportion to the net assets of the schemes. The Trusteeship fees are subject to a maximum of 0.02% of the average net assets per annum.

6. Details of Transactions with Associates in Terms of Regulation 25(8):

- a) Disclosure regarding payment of commission for distribution of units and payment of brokerage for securities transactions pursuant to SEBI Circular No. SEBI/IMD/ CIR No. 18/198647/2010 dated March 15, 2010 :
 - Brokerage paid to associates/related parties/group companies of Sponsor/Asset Management Company (AMC)

| Name of associate/related parties/ group companies of Sponsor/AMC | Nature of | April 01, 2013/Launch | Date to March 31, 2014 | April 01, 2012/Launch Date to March 31, 2013 | | | |
|----------------------------------------------------------------------|-----------|--------------------------|-------------------------|--------------------------------------------------|-----------------------|--|--|
| | | Value of transaction | Brokerage (₹ Crore & % | Value of transaction | Brokerage | | |
| | | (in ₹ Crore & % of total | of total brokerage paid | (in < Crore & % of total (< Crore & % of total | | | |
| group companies of Sponsor/Aivic | | value of transaction of | by the fund) | value of transaction of | brokerage paid by the | | |
| | Relation | the fund) | by the fund) | the fund) | fund) | | |
| Nil | | | | | | | |



ii) Commission paid to associates/related parties/group companies of Sponsor/ Asset Management Company (AMC)

| Name of associate/related | Nature of April 01, 2013/Launch Date to March 31, 2014 | | April 01, 2012/Launch Date to March 31, 2013 | | |
|---------------------------------------------------|--------------------------------------------------------|---------------------------------------|----------------------------------------------|---------------------------------------------------------------------|-----------------------------------------------------------------------------|
| parties/ group companies of Sponsor/ AMC | Association / Nature of Relation | • • • • • • • • • • • • • • • • • • • | | Business given (₹ Crore & % of total business received by the fund) | Commission paid (₹ Crore & % of total commission paid by the fund) |
| Mahindra & Mahindra Financial Services Limited | Associate | 452.61(0.18%) | 0.05(0.04%) | 775.54(0.4%) | 0.07(0.05%) |
| Bajaj Finance Limited | Associate | 0.00*(0.00%) | 0.00(0.00%) | - | - |

^{*}Amount is less than ₹ 50,000

Commission on distribution and sale of units paid / payable represents the amount paid / payable for the year / period and does not necessarily reflect the amount charged to the scheme's revenue account.

- b) Underwriting obligations undertaken by the Schemes with respect to issue of securities by associate companies during the year / period: Nil
- c) Devolvement during the year / period: Nil
- d) Subscription by the Schemes in the issues lead managed by associate companies during the year / period: Nil
- e) Subscription to any issue of equity or debt on private placement basis where the sponsor or its associate companies have acted as arranger or manager during the

7. The aggregate value of investments purchased and sold (including redeemed) during period and these amounts as a percentage of average daily net assets are as follows:

| Scheme Name | Purcha | ase (₹) | Sale | · (₹) | Purchase as % to average daily net assets | | Sale as % to average daily net assets | |
|------------------------------|----------------|----------------|----------------|----------------|----------------------------------------------|-----------|---------------------------------------|-----------|
| | 2013-2014 | 2012-2013 | 2013-2014 | 2012-2013 | 2013-2014 | 2012-2013 | 2013-2014 | 2012-2013 |
| DSPBRFTP - S1 - 24M | 19,838,950 | - | 2,082,167,000 | 6,993,844 | 0.97% | - | 102.16% | 0.37% |
| DSPBRFTP - S2 - 24M | - | - | 990,000,000 | 11,793,928 | - | - | 103.09% | 1.32% |
| DSPBRFTP - S3 - 24M | 581,000,000 | - | 1,153,532,825 | - | 103.12% | - | 204.75% | - |
| DSPBRFTP - S5 - 18M | 53,626,910 | - | 366,000,000 | 893,092 | 15.69% | - | 107.08% | 0.28% |
| DSPBRFTP - S6 - 24M | 893,510,270 | - | 1,765,256,095 | 2,010,639 | 104.51% | - | 206.48% | 0.26% |
| DSPBRFMP - Series 37 - 13M | 5,242,000,000 | 15,098,531,620 | 13,442,981,731 | 15,117,493,164 | 63.97% | 192.43% | 164.05% | 192.67% |
| DSPBRFTP - S7 - 24M | 569,349,150 | - | 882,639,097 | 1,775,018 | 185.57% | - | 287.69% | 0.63% |
| DSPBRFMP - Series 38 - 12.5M | 4,313,000,000 | 13,249,700,430 | 12,528,231,442 | 13,281,840,452 | 52.50% | 168.73% | 152.50% | 169.14% |
| DSPBRFMP - Series 41 - 12.5M | 4,384,000,000 | 5,223,852,950 | 6,840,667,706 | 5,224,485,130 | 178.61% | 222.58% | 278.69% | 222.61% |
| DSPBRFMP - Series 43 - 12M | 6,325,000,000 | 8,196,670,390 | 10,944,247,309 | 8,178,179,219 | 136.88% | 185.77% | 236.85% | 185.35% |
| DSPBRFMP - Series 44 - 12M | 1,003,500,000 | 2,319,874,800 | 2,808,271,508 | 680,760,087 | 55.66% | 134.49% | 155.77% | 39.46% |
| DSPBRFMP - Series 47 - 12M | 2,580,000,000 | 5,905,722,200 | 3,977,357,275 | 4,635,010,400 | 185.07% | 443.06% | 285.30% | 347.73% |
| DSPBRFMP - Series 48 - 12M | 1,400,000,000 | 2,242,408,612 | 2,810,699,790 | 960,731,609 | 99.71% | 166.86% | 200.19% | 71.49% |
| DSPBRFMP - Series 51 - 12M | 2,070,000,000 | 2,045,578,900 | 2,776,476,498 | 1,402,891,657 | 294.88% | 304.70% | 395.53% | 208.97% |
| DSPBRFMP - Series 54 - 12M | 667,500,000 | 886,708,650 | 1,021,107,762 | 564,254,104 | 190.30% | 263.86% | 291.11% | 167.91% |
| DSPBRFMP - Series 55 - 12M | 374,000,000 | 1,300,062,420 | 748,212,526 | 958,819,381 | 100.81% | 365.80% | 201.68% | 269.78% |
| DSPBRFMP - Series 57 - 12M | 530,000,000 | 1,362,637,370 | 1,060,585,036 | 879,281,988 | 100.55% | 269.87% | 201.21% | 174.14% |
| DSPBRFMP - Series 59 - 12M | 520,000,000 | 1,277,808,318 | 1,060,325,845 | 784,276,890 | 97.17% | 249.46% | 198.14% | 153.11% |
| DSPBRFMP - Series 61 - 12M | - | 2,781,306,585 | 755,000,000 | 2,090,810,630 | 0.00% | 388.14% | 100.98% | 291.78% |
| DSPBRFMP - Series 62 - 12M | 300,000,000 | 824,388,050 | 665,163,198 | 490,327,801 | 82.96% | 238.02% | 183.93% | 141.57% |
| DSPBRFMP - Series 63 - 12M | 300,000,000 | 2,315,477,340 | 710,671,319 | 1,939,276,451 | 73.94% | 594.99% | 175.16% | 498.32% |
| DSPBRFMP - Series 64 - 12M | 195,000,000 | 955,192,420 | 518,440,187 | 658,174,435 | 61.10% | 312.07% | 162.44% | 215.03% |
| DSPBRFMP - Series 66 - 12M | - | 2,479,453,139 | 978,170,564 | 1,581,856,907 | 0.00% | 268.20% | 101.38% | 171.11% |
| DSPBRFMP - Series 68 - 12M | - | 862,083,400 | 490,000,000 | 411,841,285 | 0.00% | 186.19% | 101.50% | 88.95% |
| DSPBRFMP - Series 81 - 12M | 4,041,000,000 | 2,644,581,837 | 5,830,620,117 | 1,000,000,016 | 233.09% | 158.89% | 336.32% | 60.08% |
| DSPBRFMP - Series 82 - 12M | 2,370,000,000 | 7,396,484,191 | 4,235,859,763 | 5,682,927,866 | 131.14% | 426.23% | 234.39% | 327.48% |
| DSPBRFMP - Series 84 - 12M | 10,660,000,000 | 22,494,561,268 | 17,349,536,747 | 16,390,253,986 | 166.16% | 365.62% | 270.43% | 266.40% |
| DSPBRFMP - Series 85 - 3M | 230,000,000 | 786,164,060 | 463,061,015 | 558,270,030 | 99.01% | 341.86% | 199.34% | 242.76% |
| DSPBRFMP - Series 86 - 12M | 244,500,000 | 17,555,147,650 | 5,304,681,570 | 12,934,623,587 | 5.04% | 377.20% | 109.30% | 277.92% |
| DSPBRFMP - Series 87 - 12M | 5,995,000,000 | 22,534,349,283 | 12,005,335,182 | 17,046,048,712 | 104.10% | 407.80% | 208.47% | 308.48% |
| DSPBRFMP - Series 90 - 12M | 3,390,000,000 | 5,343,257,610 | 6,788,202,376 | 2,225,929,919 | 104.25% | 171.04% | 208.76% | 71.25% |
| DSPBRFMP - Series 94 - 12M | 1,858,454,220 | 2,558,994,700 | 3,681,130,628 | 886,451,478 | 105.41% | 150.99% | 208.80% | 52.30% |
| DSPBRFMP - Series 106 - 3M | 6,883,365,695 | 6,970,895,698 | 6,970,895,698 | - | 200.11% | - | 202.66% | - |
| DSPBRFMP - Series 112 - 3M | 6,073,144,710 | 6,160,740,055 | 6,160,740,055 | - | 199.13% | - | 202.00% | - |
| DSPBRFMP - Series 114 - 3M | 9,611,311,060 | 9,667,740,529 | 9,667,740,529 | - | 454.96% | - | 457.63% | - |
| DSPBRFMP - Series 116 - 3M | 879,069,485 | 890,103,467 | 890,103,467 | - | 198.14% | - | 200.62% | - |

Note: Purchase/Sale does not include term deposits and derivative transactions.



8. Distributable Surplus: ₹ in Lacs

| | | 2013- | -2014 | | 2012-2013 | | | |
|------------------------------|---------------------------------------------------------------------------------------------------------|----------------------------------------------------------------------|-----------------------------------------------------------------|------------------------------------|-----------------------------------------|----------------------------------------------------------------------|-----------------------------------------------------------------|------------------------------------|
| Scheme Name | Net income as per Revenue Account (after transfer to unrealised appreciation reserve) | Add: Balance of undistributed income as at the beginning of the year | Less: Distributed to unitholders & distribution Tax | Balance distributable income | Net income as per Revenue Account | Add: Balance of undistributed income as at the beginning of the year | Less: Distributed to unitholders & distribution Tax | Balance distributable income |
| DSPBRFTP - S1 - 24M | 111,765,837 | 238,551,160 | 34,537,500 | 315,779,497 | 172,325,024 | 66,226,136 | - | 238,551,160 |
| DSPBRFTP - S2 - 24M | 55,647,392 | 108,511,775 | 11,941,114 | 152,218,053 | 80,967,229 | 27,544,546 | - | 108,511,775 |
| DSPBRFTP - S3 - 24M | 34,375,994 | 61,139,409 | 6,398,057 | 89,117,346 | | 13,548,726 | | 61,139,409 |
| DSPBRFTP - S5 - 18M | 7,844,593 | 34,808,840 | 59,769 | 42,593,664 | | 5,463,325 | - | 34,808,840 |
| DSPBRFTP - S6 - 24M | 55,282,817 | 86,253,351 | 13,636,149 | 127,900,019 | | 10,520,119 | - | 86,253,351 |
| DSPBRFMP - Series 37 - 13M | 20,099,479 | 800,285,705 | 2,286,582 | 818,098,602 | 750,458,208 | 49,827,497 | - | 800,285,705 |
| DSPBRFTP - S7 - 24M | 25,927,219 | 27,674,969 | 1,433,285 | 52,168,903 | 26,231,456 | 1,443,513 | - | 27,674,969 |
| DSPBRFMP - Series 38 - 12.5M | 21,025,115 | 804,392,639 | 105,387 | 825,312,367 | 767,055,427 | 37,337,212 | - | 804,392,639 |
| DSPBRFMP - Series 41 - 12.5M | 6,141,317 | 229,786,685 | 92,995 | 235,835,007 | 224,810,057 | 4,976,628 | - | 229,786,685 |
| DSPBRFMP - Series 43 - 12M | 10,008,567 | 430,735,357 | 109,769 | 440,634,155 | 428,564,509 | 2,170,848 | - | 430,735,357 |
| DSPBRFMP - Series 44 - 12M | 3,909,762 | 159,612,617 | 96,120 | 163,426,259 | | - | - | 159,612,617 |
| DSPBRFMP - Series 47 - 12M | 9,383,460 | 115,186,848 | 572,952 | 123,997,356 | | - | - | 115,186,848 |
| DSPBRFMP - Series 48 - 12M | 16,164,624 | 110,210,870 | 1,100,704 | 125,274,790 | 110,210,870 | - | - | 110,210,870 |
| DSPBRFMP - Series 51 - 12M | 11,122,361 | 52,335,216 | 370,993 | 63,086,584 | 52,335,216 | - | - | 52,335,216 |
| DSPBRFMP - Series 54 - 12M | 6,256,069 | 24,124,375 | 102,523 | 30,277,921 | 24,124,375 | - | - | 24,124,375 |
| DSPBRFMP - Series 55 - 12M | 7,228,106 | 25,021,618 | 162,234 | 32,087,490 | 25,021,618 | - | - | 25,021,618 |
| DSPBRFMP - Series 57 - 12M | 11,533,947 | 34,919,213 | 120,235 | 46,332,925 | 34,919,213 | - | - | 34,919,213 |
| DSPBRFMP - Series 59 - 12M | 13,009,647 | 33,382,488 | 236,604 | 46,155,531 | 33,382,488 | - | - | 33,382,488 |
| DSPBRFMP - Series 61 - 12M | 20,540,875 | 42,951,206 | 166,118 | 63,325,963 | 42,951,206 | - | - | 42,951,206 |
| DSPBRFMP - Series 62 - 12M | 11,298,143 | 19,809,760 | 489,802 | 30,618,101 | 19,809,760 | - | - | 19,809,760 |
| DSPBRFMP - Series 63 - 12M | 13,486,285 | 20,714,887 | 901,508 | 33,299,664 | 20,714,887 | - | - | 20,714,887 |
| DSPBRFMP - Series 64 - 12M | 11,254,659 | 15,677,754 | 119,587 | 26,812,826 | 15,677,754 | - | - | 15,677,754 |
| DSPBRFMP - Series 66 - 12M | 37,305,669 | 45,325,036 | 224,768 | 82,405,937 | 45,325,036 | - | - | 45,325,036 |
| DSPBRFMP - Series 68 - 12M | 21,128,931 | 19,258,294 | 322,749 | 40,064,476 | 19,258,294 | - | - | 19,258,294 |
| DSPBRFMP - Series 81 - 12M | 103,351,973 | 40,408,660 | 1,638,057 | 142,122,576 | 40,408,660 | - | - | 40,408,660 |
| DSPBRFMP - Series 82 - 12M | 109,871,749 | 40,938,677 | 2,541,277 | 148,269,149 | 40,938,677 | - | - | 40,938,677 |
| DSPBRFMP - Series 84 - 12M | 504,044,077 | 67,205,047 | 71,376 | 571,177,748 | 67,205,047 | - | - | 67,205,047 |
| DSPBRFMP - Series 85 - 3M | 2,502,338 | 2,547,504 | 4,769,596 | 280,246 | 2,547,504 | - | - | 2,547,504 |
| DSPBRFMP - Series 86 - 12M | 397,218,020 | 38,988,940 | 39,057 | 436,167,903 | 38,988,940 | - | - | 38,988,940 |
| DSPBRFMP - Series 87 - 12M | 480,493,739 | 36,482,514 | 727,860 | 516,248,393 | 36,482,514 | - | - | 36,482,514 |
| DSPBRFMP - Series 90 - 12M | 271,360,218 | 7,876,411 | 22,498,387 | 256,738,242 | 7,876,411 | - | - | 7,876,411 |
| DSPBRFMP - Series 94 - 12M | 146,604,626 | 2,012,795 | 24,646,267 | 123,971,154 | 2,012,795 | - | - | 2,012,795 |
| DSPBRFMP - Series 106 - 3M | 87,485,555 | - | 59,728,064 | 27,757,491 | - | - | - | - |
| DSPBRFMP - Series 112 - 3M | 86,127,518 | - | 47,987,935 | 38,139,583 | - | - | - | - |
| DSPBRFMP - Series 114 - 3M | 57,030,940 | - | 23,263,835 | 33,767,105 | - | - | - | - |
| DSPBRFMP - Series 116 - 3M | 11,297,294 | | 6,826,860 | 4,470,434 | - | - | - | |

Segment Information:

The schemes operate only in one segment viz. to primarily generate returns, based on scheme's investment objective.

10. Related party disclosure pursuant to Accounting Standard 18 issued by The Institute of Chartered Accountants of India is applicable for the following schemes and disclosures are made as under:

- DSP BlackRock FTP Series 1 24M
- DSP BlackRock FTP Series 2 24M
- DSP BlackRock FTP Series 3 24M DSP BlackRock FTP - Series 5 - 18M
- DSP BlackRock FTP Series 6 24M
- DSP BlackRock FMP Series 37 13M
- DSP BlackRock FTP Series 7- 24M
- DSP BlackRock FMP Series 38 12.5M
- DSP BlackRock FMP Series 41 12M

 SP BlackRock FMP Series 43 12M

 ST LPack FMP Series 44 12M

- DSP BlackRock FMP Series 47 12M
- DSP BlackRock FMP Series 48 12M

- DSP BlackRock FMP Series 51 12M
- DSP BlackRock FMP Series 54 12M
- DSP BlackRock FMP Series 55 12M
- DSP BlackRock FMP Series 57 12M
- DSP BlackRock FMP Series 59 12M
- DSP BlackRock FMP Series 61 12M DSP BlackRock FMP - Series 62 - 12M
- DSP BlackRock FMP Series 63 12M
- DSP BlackRock FMP Series 64 12M
- DSP BlackRock FMP Series 66 12M
 - DSP BlackRock FMP Series 68 12M
- DSP BlackRock FMP Series 81 12M DSP BlackRock FMP - Series 82 - 12M

- DSP BlackRock FMP Series 84 12M
- DSP BlackRock FMP Series 85 3M
- DSP BlackRock FMP Series 86 12M
- DSP BlackRock FMP Series 87 12M
- DSP BlackRock FMP Series 90 12M
- DSP BlackRock FMP Series 94 12M
- DSP BlackRock FMP Series 106 3M
- DSP BlackRock FMP Series 112 3M
- DSP BlackRock FMP Series 114 3M
- DSP BlackRock FMP Series 116 3M

The following are the related parties by control:

- a. DSP BlackRock Investment Managers Private Limited (AMC)
- b. DSP BlackRock Trustee Company Private Limited (Trustee Company)
- BlackRock Advisors Singapore Pte Ltd.
- Associates
 - DSP HMK Holdings Private Limited
 - DSP Adiko Holdings Private Limited
 - BlackRock Inc.



e. Schemes of DSP BlackRock Mutual Fund managed by DSP BlackRock Investment Managers Private Limited. (Refer Page No. 98) Nature of transactions: Management fee and Trustee fee:

2013-2014:

| Scheme Name | Management fee | Trustee fee | Year-end payable/(receivable) | | | |
|------------------------------|----------------|-------------|-------------------------------|---------|--|--|
| Scheme Name | Management ree | Trustee fee | AMC | Trustee | | |
| DSPBRFTP - S1 - 24M | 9,805,455 | 33,000 | 1,826,719 | 7,200 | | |
| DSPBRFTP - S2 - 24M | 3,947,574 | 16,000 | (541,263) | 3,600 | | |
| DSPBRFTP - S3 - 24M | 2,446,025 | 9,000 | (70,601) | 2,700 | | |
| DSPBRFTP - S5 - 18M | 1,198,708 | 4,000 | 927,700 | 3,600 | | |
| DSPBRFTP - S6 - 24M | 8,637,072 | 20,000 | 3,125,204 | 1,800 | | |
| DSPBRFMP - Series 37 - 13M | 1,835,974 | - | 1,856,609 | 46,800 | | |
| DSPBRFTP - S7 - 24M | 845,643 | 12,248 | (444,584) | 2,948 | | |
| DSPBRFMP - Series 38 - 12.5M | 2,058,059 | - | 2,212,960 | 46,800 | | |
| DSPBRFMP - Series 41 - 12.5M | 286,589 | - | 289,813 | 13,500 | | |
| DSPBRFMP - Series 43 - 12M | 1,279,181 | - | 1,924,486 | 27,000 | | |
| DSPBRFMP - Series 44 - 12M | 1,082,954 | - | 1,095,122 | 10,800 | | |
| DSPBRFMP - Series 47 - 12M | 919,953 | 3,000 | 930,289 | 10,800 | | |
| DSPBRFMP - Series 48 - 12M | 1,265,476 | 6,000 | 1,090,109 | 13,500 | | |
| DSPBRFMP - Series 51 - 12M | 445,289 | 3,000 | 262,214 | 2,700 | | |
| DSPBRFMP - Series 54 - 12M | 470,157 | 3,000 | 408,695 | 2,700 | | |
| DSPBRFMP - Series 55 - 12M | 319,879 | 3,000 | 228,439 | 2,700 | | |
| DSPBRFMP - Series 57 - 12M | 236,501 | 3,000 | 145,041 | 2,700 | | |
| DSPBRFMP - Series 59 - 12M | 194,683 | 3,000 | 46,924 | 2,700 | | |
| DSPBRFMP - Series 61 - 12M | 394,413 | 8,000 | 147,931 | 1,800 | | |
| DSPBRFMP - Series 62 - 12M | 321,113 | 4,000 | 178,656 | 900 | | |
| DSPBRFMP - Series 63 - 12M | 436,157 | 5,000 | 282,523 | 1,800 | | |
| DSPBRFMP - Series 64 - 12M | 360,856 | 5,000 | 221,353 | 1,800 | | |
| DSPBRFMP - Series 66 - 12M | 834,998 | 10,000 | 503,590 | 3,600 | | |
| DSPBRFMP - Series 68 - 12M | 368,778 | 6,000 | 41,853 | 2,700 | | |
| DSPBRFMP - Series 81 - 12M | 989,865 | 34,000 | 87,143 | 10,800 | | |
| DSPBRFMP - Series 82 - 12M | 1,275,513 | 36,000 | (176,701) | 10,800 | | |
| DSPBRFMP - Series 84 - 12M | 8,422,372 | 150,483 | (1,267,251) | 24,883 | | |
| DSPBRFMP - Series 85 - 3M | 104,838 | 1,000 | 79,202 | 900 | | |
| DSPBRFMP - Series 86 - 12M | 1,735,173 | 113,112 | (2,487,113) | 18,212 | | |
| DSPBRFMP - Series 87 - 12M | 808,157 | 129,360 | (1,699,583) | 22,060 | | |
| DSPBRFMP - Series 90 - 12M | 288,256 | 77,607 | (1,126,240) | 19,607 | | |
| DSPBRFMP - Series 94 - 12M | 738,397 | 41,865 | 23,415 | 10,765 | | |
| DSPBRFMP - Series 106 - 3M | 1,802,086 | 13,000 | 444,857 | 6,300 | | |
| DSPBRFMP - Series 112 - 3M | 1,877,361 | 13,000 | 389,767 | 11,700 | | |
| DSPBRFMP - Series 114 - 3M | 5,019 | 8,000 | 5,079 | 7,200 | | |
| DSPBRFMP - Series 116 - 3M | 140,251 | 2,000 | (51,844) | 1,800 | | |

2012-2013:

| Cahama Nama | Management for | Turesta a face | Year-end payable/(receivable) | | | |
|------------------------------|----------------|----------------|-------------------------------|---------|--|--|
| Scheme Name | Management fee | Trustee fee | AMC | Trustee | | |
| DSPBRFTP - S1 - 24M | 12,764,389 | 49,000 | 1,140,547 | 10,800 | | |
| DSPBRFTP - S2 - 24M | 6,369,084 | 24,000 | 569,294 | 5,400 | | |
| DSPBRFTP - S3 - 24M | 3,494,602 | 12,000 | 312,469 | 2,700 | | |
| DSPBRFTP - S5 - 18M | 1,067,368 | 12,000 | 95,386 | 2,700 | | |
| DSPBRFTP - S6 - 24M | 1,402,691 | 24,000 | 125,759 | 5,400 | | |
| DSPBRFMP - Series 37 - 13M | 23,589,067 | 205,000 | 7,769,421 | 46,800 | | |
| DSPBRFTP - S7 - 24M | 1,252,254 | 11,000 | 112,262 | 2,700 | | |
| DSPBRFMP - Series 38 - 12.5M | 23,783,931 | 201,000 | (1,317,691) | 46,800 | | |
| DSPBRFMP - Series 41 - 12.5M | 5,860,219 | 56,000 | 149,845 | 13,500 | | |
| DSPBRFMP - Series 43 - 12M | 1,502,814 | 111,000 | (6,309,347) | 27,000 | | |
| DSPBRFMP - Series 44 - 12M | 2,795,900 | 43,000 | 257,239 | 10,800 | | |
| DSPBRFMP - Series 47 - 12M | 773,367 | 30,000 | (1,269,349) | 8,100 | | |
| DSPBRFMP - Series 48 - 12M | 1,905,812 | 29,000 | 194,513 | 8,100 | | |
| DSPBRFMP - Series 51 - 12M | 9,421 | 11,000 | (863,647) | 2,700 | | |
| DSPBRFMP - Series 54 - 12M | 296,095 | 8,000 | 33,448 | 2,700 | | |
| DSPBRFMP - Series 55 - 12M | 413,388 | 8,000 | 47,435 | 2,700 | | |
| DSPBRFMP - Series 57 - 12M | 404,413 | 8,000 | 47,286 | 2,700 | | |
| DSPBRFMP - Series 59 - 12M | 5,073 | 8,000 | (420,122) | 2,700 | | |
| DSPBRFMP - Series 61 - 12M | 655,312 | 14,000 | 84,168 | 5,400 | | |
| DSPBRFMP - Series 62 - 12M | 3,793 | 7,000 | (257,577) | 2,700 | | |
| DSPBRFMP - Series 63 - 12M | 275,458 | 6,000 | 39,522 | 2,700 | | |



| Calana Nama | | T | Year-end payable/(receivable) | | | |
|----------------------------|----------------|-------------|-------------------------------|---------|--|--|
| Scheme Name | Management fee | Trustee fee | AMC | Trustee | | |
| DSPBRFMP - Series 64 - 12M | 242,756 | 6,000 | 35,714 | 2,700 | | |
| DSPBRFMP - Series 66 - 12M | 6,692 | 12,000 | (410,126) | 5,400 | | |
| DSPBRFMP - Series 68 - 12M | 243,750 | 5,000 | 42,032 | 2,700 | | |
| DSPBRFMP - Series 81 - 12M | 391,342 | 9,000 | 112,524 | 8,100 | | |
| DSPBRFMP - Series 82 - 12M | 17,855 | 10,000 | (434,987) | 9,000 | | |
| DSPBRFMP - Series 84 - 12M | 1,225,486 | 4,000 | 942,065 | 3,600 | | |
| DSPBRFMP - Series 85 - 3M | 2,689 | - | (4,548) | - | | |
| DSPBRFMP - Series 86 - 12M | 344,060 | - | 347,926 | - | | |
| DSPBRFMP - Series 87 - 12M | 153,577 | - | 155,299 | - | | |
| DSPBRFMP - Series 90 - 12M | 33,469 | - | 33,846 | - | | |
| DSPBRFMP - Series 94 - 12M | - | - | - | - | | |

Note:

Management fee is paid to DSP BlackRock Investment Managers Private Limited (AMC) Trustee fee is paid to DSP BlackRock Trustee Company Private Limited (Trustee Company)

Nature of transactions: subscription / redemption of units:

| 2013-2014 | | Schemes (Amount in ₹) | | | | | | | | | |
|------------------------------------------------------|----------------------|------------------------|------------------------|----------------------------------|------------------------------------|------------------------------------|----------------------------------|----------------------------------|--|--|--|
| Related party | Transaction | DSPBRFTP - S1 - 24M | DSPBRFTP - S5 - 18M | DSPBRFMP - Series 37 - 13M | DSPBRFMP - Series 38 - 12.5M | DSPBRFMP - Series 41 - 12.5M | DSPBRFMP - Series 43 - 12M | DSPBRFMP - Series 48 - 12M | | | |
| | Dividend Paid | - | - | - | - | - | - | - | | | |
| DSP Adiko Holdings Private Limited | Dividend Reinvest | - | - | - | - | - | - | - | | | |
| | Purchase | - | - | - | - | - | - | - | | | |
| | Redemption | - | - | 555,575,000 | 856,072,062 | 121,417,592 | 276,337,500 | - | | | |
| | Year End Outstanding | - | - | - | - | - | - | - | | | |
| | Dividend Paid | - | - | - | - | - | - | - | | | |
| DCD DL LD LL | Dividend Reinvest | - | - | - | - | - | - | - | | | |
| DSP BlackRock Investment Managers Private Limited | Purchase | - | - | - | - | - | - | - | | | |
| riivate Liiiited | Redemption | 120,038,000 | 79,874,200 | - | 166,740,000 | - | - | 109,837,000 | | | |
| | Year End Outstanding | - | - | - | - | - | - | - | | | |
| | Dividend Paid | - | - | - | - | - | - | - | | | |
| | Dividend Reinvest | - | - | - | - | - | - | - | | | |
| DSP HMK Holdings Private Limited | Purchase | - | - | - | - | - | - | - | | | |
| | Redemption | - | - | 619,026,806 | 856,072,062 | 121,417,592 | 276,337,500 | - | | | |
| | Year End Outstanding | - | - | - | - | - | - | - | | | |

| 2013-2014 | | Schemes (Amount in ₹) | | | | | | | | | | |
|---------------------------------------------------|----------------------|----------------------------------|----------------------------------|----------------------------------|----------------------------------|----------------------------------|----------------------------------|--|--|--|--|--|
| Related party | Transaction | DSPBRFMP - Series 44 - 12M | DSPBRFMP - Series 51 - 12M | DSPBRFMP - Series 54 - 12M | DSPBRFMP - Series 55 - 12M | DSPBRFMP - Series 57 - 12M | DSPBRFMP - Series 59 - 12M | | | | | |
| | Dividend Paid | - | - | - | - | - | - | | | | | |
| | Dividend Reinvest | - | - | - | - | - | | | | | | |
| DSP Adiko Holdings Private Limited | Purchase | - | - | - | - | - | - | | | | | |
| _ | Redemption | - | - | - | - | - | - | | | | | |
| | Year End Outstanding | - | - | - | - | - | - | | | | | |
| | Dividend Paid | - | - | - | - | - | - | | | | | |
| DCD Black Back Investment Managers | Dividend Reinvest | - | - | - | - | - | - | | | | | |
| DSP BlackRock Investment Managers Private Limited | Purchase | - | - | - | - | - | - | | | | | |
| Private Limited | Redemption | 109,967,000 | 76,901,300 | 54,701,000 | 54,713,500 | 109,555,000 | 54,688,500 | | | | | |
| | Year End Outstanding | - | - | - | - | - | - | | | | | |
| | Dividend Paid | - | - | - | - | - | - | | | | | |
| | Dividend Reinvest | - | - | - | - | - | - | | | | | |
| DSP HMK Holdings Private Limited | Purchase | - | - | - | - | - | - | | | | | |
| | Redemption | - | - | - | - | - | - | | | | | |
| | Year End Outstanding | - | - | - | - | - | - | | | | | |



| 2013-2014 | | | | | | Schei | nes (A | mount | in ₹) | | | |
|------------------------------------------------------|------------------------------------|--------------------------------------------------|------------------------------|----------------|----------|----------------------------|------------------------|--------------|---------------------------|--------------|-------------------------------|----------------------------------|
| Related party | Transaction | DSPBRFMP - Series 62 12M | - Seri | | - 1 | DSPBR - Series | FMP 66 - | DSP - Ser | BRFMP ies 68 - 2M | - Seri | BRFMP es 81 - 2M | DSPBRFMP - Series 82 - 12M |
| | Dividend Paid | | - | | - | | - | | - | | - | |
| | Dividend Reinvest | | - | | - | | - | | - | | - | |
| DSP Adiko Holdings Private Limited | Purchase | | - | | - | | - | | - | | - | |
| | Redemption | | - | | - | | - | | - | | - | |
| | Year End Outstanding | | - | | - | | - | | - | | - | |
| | Dividend Paid | | - | | - | | - | | - | | - | |
| DSP BlackRock Investment Managers | Dividend Reinvest | | - | | - | | - | | - | | - | |
| Private Limited | Purchase | 20 220 6 | - 54 | | - | F 4 F 6 | - | 100 | - | 247 | - 402.000 | 204 520 02 |
| | Redemption Year End Outstanding | 38,239,60 | JO 54 <u>,</u> | 523,0 | 000 | 54,58 | 37,500 | 108 | <u>,915,000</u> | 217, | 482,000 | 201,539,83 |
| | Dividend Paid | | - | | - | | - | | | | - | |
| | Dividend Reinvest | | - | | - | | | | | | - | |
| DSP HMK Holdings Private Limited | Purchase | | - | | - | | _ | | | | - | |
| 23F TIIVIK Holdings Frivate Limited | Redemption | | + | | -1 | | | | | | | |
| | Year End Outstanding | | + | | \dashv | | | | | | - | |
| | Tear Life Outstanding | L | | | | | | | | | | |
| 2013-2014 | | | | | | | nes (A | | | | | |
| Related party | Transaction | - Series 84 12M | I DSPRI | | | DSPBR - Series 12N | 86 - | - Ser | BRFMP ies 87 - 2M | - Seri | BRFMP es 90 - 2M | DSPBRFMP - Series 94 - 12M |
| | Dividend Paid | 12.01 | _ | | - | 1211 | - | | | - ' | - | 12101 |
| | Dividend Reinvest | 1 | - | | _ | | _ | | _ | | _ | |
| DSP Adiko Holdings Private Limited | Purchase | | - | | - | | - | | | | _ | |
| 231 7 talko Holalilga Filivate Elifitea | Redemption | 120,410,02 | 23 | | - | 218,90 | 06.000 | 437 | ,800,000 | | - | 163,197,00 |
| | Year End Outstanding | 1227 1127 | - | | - | | - | | - | | - | , , , |
| | Dividend Paid | | 828 | ,045. | .00 | | | | | | | |
| DCD DIl-Dl- I | Dividend Reinvest | | - | | - | | - | | - | | - | |
| OSP BlackRock Investment Managers | Purchase | | - | | - | | - | | - | | - | |
| Private Limited | Redemption | | - 50, | 0,000 | 000 | | - | 54 | ,725,000 | 76, | 279,700 | |
| | Year End Outstanding | | - | | - | | - | | - | | - | |
| | Dividend Paid | | - | | - | | - | | - | | - | |
| | Dividend Reinvest | | - | | - | | - | | - | | - | |
| DSP HMK Holdings Private Limited | Purchase | | - | | - | | - | | - | | - | |
| | Redemption | 120,410,02 | 23 | | - | 218,90 | 06,000 | 547 | ,250,000 | | - | 163,197,000 |
| | Year End Outstanding | | - | | - | | - | | - | | - | |
| 2012-2013 | | | | | Sch | emes (A | mount | in ₹) | | | | |
| | | DCDDDEED | DCDDDET | DCDRREMD DCDRI | | | DSPBRF | MP D | SPBRFMP | DSPBRFMP | | |
| Related party | Transaction | DSPBRFTP - S1 - 24M | DSPBRFT S5 - 18I | | | ries 38 - 2.5M | - Serie | | - Series 12M | | Series 51 - 12M | - Series 54 12M |
| | Dividend Paid | - | | - | | - | | - | | - | | - |
| DSP BlackRock Investment Managers | Dividend Reinvest | - | | - | | - | | - | | - | | - |
| Private Limited | Purchase | - | | - | | - | 100,00 | 00,000 | 100,000 | ,000 7 | 70,000,000 | 50,000,000 |
| | Redemption | 113,569,000 | 70.000 | - 1 | 1.00 | | 100.00 | | 100 536 | | 75 533 100 | |
| | Year End Outstanding | 1113,569,000 | /8,000, | 300 | 166, | 225,500 | 109,63 | 55,000 | 108,526 | ,000] / | 75,532,100 | 53,697,000 |
| 2012-2013 | | | | | Sch | emes (A | | | | | | |
| Related party | Transaction | DSPBRFMP - Series 55 - 12M | DSPBRFN - Series 5 12M | | - Sei | PBRFMP ries 59 - 12M | DSPBI - Serie 12 | s 62 - | DSPBRF - Series 12M | 63 - - 9 | SPBRFMP Series 66 - 12M | DSPBRFMP - Series 68 - 12M |
| | Dividend Paid | - | 1= | - | | - | | - | | - | | |
| | Dividend Reinvest | - | | | | - | | - | | | | - |
| DSP BlackRock Investment Managers Private Limited | Purchase | 50,000,000 | 100,000,0 | 000 | 50, | 000,000 | 35,00 | 00,000 | 50,000 | ,000 5 | 50,000,000 | 100,000,000 |
| | Redemption Year End Outstanding | 53,619,500 | 107,105,0 | - 000 | 53, | - 325,000 | 37,00 | -)5,850 | 52,702 | 000 5 | 2,461,500 | - 0 104,186,000 |
| 2012-2013 | | | | | | Schei | nes (A | mount | in ₹) | | | |
| Related party | Transaction | DSPBRFMP 81 - 1 | | DS | | RFMP - Se 32 - 12M | eries | DSPI | 3RFMP - 1 84 - 12N | | 1 | FMP - Series 5 - 3M |
| | Dividend Paid | | - | | | | - | | | | - | |
| | Dividend Reinvest | | - | _ | | | - | | | - | | |
| | Purchase | | - | | | | - | | 110,0 | 063,000 | 1 | |
| | Redemption | - | | <u> </u> | | | - | | | - 579,668 | 1 | |
| I I | Year End Outstanding | | | | | | | | 1111 | | | |


| 2012-2013 | | Schemes (Amount in ₹) | | | | | | | |
|----------------------------------|----------------------|-----------------------|-------------------|-------------------|-------------------|--|--|--|--|
| Dalata da aranta | Transaction | DSPBRFMP - Series | DSPBRFMP - Series | DSPBRFMP - Series | DSPBRFMP - Series | | | | |
| Related party | | 81 - 12M | 82 - 12M | 84 - 12M | 85 - 3M | | | | |
| DSP BlackRock Investment | Dividend Paid | - | - | - | - | | | | |
| | Dividend Reinvest | - | - | - | - | | | | |
| | Purchase | 200,000,000 | 185,252,442 | - | 50,000,000 | | | | |
| Managers Private Limited | Redemption | - | - | - | - | | | | |
| | Year End Outstanding | 204,776,000 | 189,489,165 | - | 50,538,500 | | | | |
| | Dividend Paid | - | - | - | - | | | | |
| | Dividend Reinvest | - | - | - | - | | | | |
| DSP HMK Holdings Private Limited | Purchase | - | - | 110,063,000 | - | | | | |
| Ş | Redemption | - | - | - | - | | | | |
| | Year End Outstanding | - | - | 111,579,668 | - | | | | |

| 2012-2013 | | Schemes (Amount in ₹) | | | | | | | |
|------------------------------------|----------------------|-----------------------|-------------------|-------------------|-------------------|--|--|--|--|
| Balatad martir | Transaction | DSPBRFMP - Series | DSPBRFMP - Series | DSPBRFMP - Series | DSPBRFMP - Series | | | | |
| Related party | iransaction | 86 - 12M | 87 - 12M | 90 - 12M | 94 - 12M | | | | |
| | Dividend Paid | - | - | - | - | | | | |
| | Dividend Reinvest | - | - | - | - | | | | |
| DSP Adiko Holdings Private Limited | Purchase | 200,000,000 | 400,000,000 | - | 150,000,000 | | | | |
| | Redemption | - | - | - | - | | | | |
| | Year End Outstanding | 202,142,000 | 403,616,000 | - | 150,078,000 | | | | |
| | Dividend Paid | - | - | - | | | | | |
| DSP BlackRock Investment | Dividend Reinvest | - | - | - | | | | | |
| Managers Private Limited | Purchase | - | 50,000,000 | 70,000,000 | | | | | |
| Ivianagers Private Limited | Redemption | - | - | - | - | | | | |
| | Year End Outstanding | - | 50,452,000 | 70,130,200 | - | | | | |
| | Dividend Paid | - | - | - | - | | | | |
| | Dividend Reinvest | - | - | - | - | | | | |
| DSP HMK Holdings Private Limited | Purchase | 200,000,000 | 500,000,000 | - | 150,000,000 | | | | |
| | Redemption | - | - | - | | | | | |
| | Year End Outstanding | 202,142,000 | 504,520,000 | - | 150,078,000 | | | | |

Inter-scheme trades: (In case of Coupon bearing securities, including Interest)

| 2013-2014 | | | Amount in ₹ |
|--------------------------------|---------------------|------------|-------------|
| Scheme Name | Counter party | Purchase | Sale |
| DSPBRFMP - Series 84 - 12M | DSPBRBF | - | 9,574,455 |
| DSPBRFIVIP - Series 84 - 121VI | DSPBRSBF | - | 7,424,835 |
| DSPBREMP - Series 86 - 12M | DSPBRBF | - | 2,360,213 |
| DSPBRFIVIP - Series 80 - 12IVI | DSPBRMMF | - | 4,914,070 |
| DSPBRFMP - Series 87 - 12M | DSPBRMMF | - | 2,409,610 |
| D3FBKFIVIF - 3elles 67 - 12IVI | DSPBRSBF | - | 4,932,565 |
| DSPBRFTP - S1 - 24M | DSPBRMMF | 9,885,340 | - |
| DSPBRFTP - S5 - 18M | DSPBRDAF - S4 - 36M | 13,812,470 | - |
| DSPBRFTP - S6 - 24M | DSPBRMMF | 9,510,270 | - |
| DSPBRFTP - S7 - 24M | DSPBRMMF | - | 2,939,310 |
| DSFBRFIF - 37 - 24IVI | DSPBRSBF | 29,349,150 | - |

| 2012-2013 | | | Amount in ₹ |
|----------------------------------|----------------------------|---------------|---------------|
| Scheme Name | Counter party | Purchase | Sale |
| DSPBRFTP - S1 - 24M | DSPBRMMF | - | 7,393,202 |
| DSPBRFTP - S2 - 24M | DSPBRMMF | - | 11,793,928 |
| DSPBRFTP - S5 - 18M | DSPBRMMF | - | 893,092 |
| DSPBRFTP - S6 - 24M | DSPBRMMF | - | 2,164,348 |
| | DSPBRLF | - | 5,846,984,875 |
| DSPBRFMP - Series 37 - 13M | DSPBRMMF | - | 1,969,453,410 |
| | DSPBRFMP - Series 82 - 12M | 487,377,500 | - |
| DSPBRFTP - S7 - 24M | DSPBRMMF | - | 1,775,018 |
| DSPBRFMP - Series 38 - 12.5M | DSPBRLF | 995,139,000 | 6,759,923,350 |
| DSFBRFIVIF - Selles 36 - 12.5IVI | DSPBRMMF | - | 63,308,815 |
| DSPBRFMP - Series 41 - 12.5M | DSPBRLF | 1,692,559,100 | 2,434,763,053 |
| | DSPBRMMF | - | 2,452,818 |
| DSPBRFMP - Series 43 - 12M | DSPBRLF | 1,741,869,450 | 3,079,559,201 |
| D3FBNFIVIF - 3eries 43 - 12ivi | DSPBRMMF | 27,189,360 | 497,544,672 |
| DSPBRFMP - Series 47 - 12M | DSPBRLF | 248,099,500 | - |
| DSPBRFMP - Series 54 - 12M | DSPBRSTF | 91,432,900 | - |
| DSFBNFIVIF - Series 54 - 12IVI | DSPBRDAF - S3 - 36M | 45,765,150 | - |
| DSPBRFMP - Series 59 - 12M | DSPBRIOF | 64,076,810 | - |
| DSPBRFMP - Series 64 - 12M | DSPBRIOF | 87,432,870 | - |
| D3FBKHWF - 3eHes 04 - 12IVI | DSPBRSBF | 92,024,050 | - |
| DSPBRFMP - Series 68 - 12M | DSPBRSBF | 64,655,430 | 9,210,760 |
| DSPBRFMP - Series 82 - 12M | DSPBRFMP - Series 37 - 13M | - | 487,377,500 |
| DSPBRFMP - Series 86 - 12M | DSPBRMMF | - | 1,223,490,000 |
| DSPBRFMP - Series 94 - 12M | DSPBRBalF | 229,785,500 | - |
| DSF DIN IVIF - Series 94 - TZIVI | DSPBRSBF | 477,820,500 | - |



Investments made by one scheme in another scheme of DSP BlackRock Mutual Fund (Inter-scheme Investments):

| 2013-2014 | | | | Amount in ₹ |
|------------------------------|--------------------------|----------------|----------------|-------------------------------------|
| Scheme (Investor) | Scheme in which Invested | Subscription | Redemption | Market Value as on Maturity Date |
| DSPBRFMP - Series 44 - 12M | DSPBRLF | 1,003,500,000 | 1,008,271,508 | - |
| DSPBRFMP - Series 47 - 12M | DSPBRLF | 2,580,000,000 | 2,677,357,275 | - |
| DSPBRFMP - Series 48 - 12M | DSPBRLF | 1,400,000,000 | 1,410,699,790 | - |
| DSPBRFMP - Series 51 - 12M | DSPBRLF | 2,070,000,000 | 2,076,476,498 | - |
| DSPBRFMP - Series 54 - 12M | DSPBRLF | 667,500,000 | 671,107,762 | - |
| DSPBRFMP - Series 55 - 12M | DSPBRLF | 374,000,000 | 378,212,526 | - |
| DSPBRFMP - Series 57 - 12M | DSPBRLF | 530,000,000 | 530,585,036 | - |
| DSPBRFMP - Series 59 - 12M | DSPBRLF | 520,000,000 | 540,325,845 | - |
| DSPBRFMP - Series 62 - 12M | DSPBRLF | 300,000,000 | 300,163,198 | - |
| DSPBRFMP - Series 63 - 12M | DSPBRLF | 300,000,000 | 300,671,319 | - |
| DSPBRFMP - Series 64 - 12M | DSPBRLF | 195,000,000 | 198,440,187 | - |
| DSPBRFMP - Series 66 - 12M | DSPBRLF | - | 8,170,564 | - |
| DSPBRFMP - Series 81 - 12M | DSPBRLF | 4,041,000,000 | 4,045,620,117 | - |
| DSPBRFMP - Series 82 - 12M | DSPBRLF | 2,370,000,000 | 2,375,859,763 | - |
| DSPBRFMP - Series 37 - 13M | DSPBRLF | 5,242,000,000 | 10,492,981,731 | - |
| DSPBRFMP - Series 38 - 12.5M | DSPBRLF | 4,313,000,000 | 8,628,231,442 | - |
| DSPBRFMP - Series 41 - 12.5M | DSPBRLF | 4,384,000,000 | 5,115,667,706 | - |
| DSPBRFMP - Series 43 - 12M | DSPBRLF | 6,325,000,000 | 7,579,247,309 | - |
| DSPBRFMP - Series 84 - 12M | DSPBRLF | 10,660,000,000 | 10,667,537,457 | - |
| DSPBRFMP - Series 85 - 3M | DSPBRLF | 230,000,000 | 233,061,015 | - |
| DSPBRFMP - Series 86 - 12M | DSPBRLF | 244,500,000 | 244,907,287 | - |
| DSPBRFMP - Series 87 - 12M | DSPBRLF | 5,995,000,000 | 5,997,993,007 | - |
| DSPBRFMP - Series 90 - 12M | DSPBRLF | 3,390,000,000 | 3,398,202,376 | - |
| DSPBRFMP - Series 94 - 12M | DSPBRLF | 1,840,000,000 | 1,841,130,628 | - |
| DSPBRFTP - S6 - 24M | DSPBRLF | 884,000,000 | 884,332,085 | - |
| DSPBRFTP - S7 - 24M | DSPBRLF | 540,000,000 | 540,296,547 | - |
| DSPBRFMP - Series 106 - 3M | DSPBRLF | 3,485,000,000 | 3,485,895,698 | - |
| DSPBRFMP - Series 112 - 3M | DSPBRLF | 3,080,000,000 | 3,080,740,055 | - |
| DSPBRFMP - Series 114 - 3M | DSPBRLF | 7,535,000,000 | 7,537,740,529 | - |
| DSPBRFTP - S3 - 24M | DSPBRLF | 581,000,000 | 581,532,825 | - |
| DSPBRFMP - Series 116 - 3M | DSPBRLF | 445,000,000 | 445,103,467 | - |

| 2012-2013 | | | | Amount in ₹ |
|------------------------------|--------------------------|----------------|----------------|------------------------------|
| Scheme (Investor) | Scheme in which Invested | Subscription | Redemption | Market Value as on 31-Mar-13 |
| DSPBRFMP - Series 37 - 13M | DSPBRLF | 6,547,000,000 | 1,312,748,769 | 5,236,777,684 |
| DSPBRFMP - Series 38 - 12.5M | DSPBRLF | 4,726,500,000 | 424,612,547 | 4,303,549,992 |
| DSPBRFMP - Series 41 - 12.5M | DSPBRLF | 2,294,500,000 | 1,566,868,860 | 728,177,662 |
| DSPBRFMP - Series 43 - 12M | DSPBRLF | 3,617,500,000 | 2,369,058,097 | 1,249,304,809 |
| DSPBRFMP - Series 44 - 12M | DSPBRLF | 684,200,000 | 680,760,087 | 4,501,098 |
| DSPBRFMP - Series 47 - 12M | DSPBRLF | 4,020,100,000 | 3,926,795,600 | 95,023,183 |
| DSPBRFMP - Series 48 - 12M | DSPBRLF | 968,979,812 | 960,731,609 | 9,872,606 |
| DSPBRFMP - Series 51 - 12M | DSPBRLF | 1,408,200,000 | 1,402,891,657 | 6,001,465 |
| DSPBRFMP - Series 54 - 12M | DSPBRLF | 567,000,000 | 564,254,104 | 3,000,732 |
| DSPBRFMP - Series 55 - 12M | DSPBRLF | 962,400,000 | 958,819,381 | 4,000,975 |
| DSPBRFMP - Series 57 - 12M | DSPBRLF | 879,000,000 | 879,281,988 | - |
| DSPBRFMP - Series 59 - 12M | DSPBRLF | 801,559,008 | 784,276,890 | 18,622,672 |
| DSPBRFMP - Series 61 - 12M | DSPBRLF | 2,090,000,000 | 2,090,810,630 | - |
| DSPBRFMP - Series 62 - 12M | DSPBRLF | 490,000,000 | 490,327,801 | - |
| DSPBRFMP - Series 63 - 12M | DSPBRLF | 1,938,500,000 | 1,939,276,451 | - |
| DSPBRFMP - Series 64 - 12M | DSPBRLF | 661,000,000 | 658,174,435 | 3,000,732 |
| DSPBRFMP - Series 66 - 12M | DSPBRLF | 1,588,768,309 | 1,581,856,907 | 7,923,029 |
| DSPBRFMP - Series 68 - 12M | DSPBRLF | 402,500,000 | 402,630,525 | - |
| DSPBRFMP - Series 81 - 12M | DSPBRLF | 1,003,013,112 | 1,000,000,016 | 3,500,854 |
| DSPBRFMP - Series 82 - 12M | DSPBRLF | 4,964,522,011 | 4,960,984,366 | 5,122,033 |
| DSPBRFMP - Series 84 - 12M | DSPBRLF | 16,387,000,000 | 16,390,253,986 | 3,500,854 |
| DSPBRFMP - Series 85 - 3M | DSPBRLF | 561,000,000 | 558,270,030 | 3,000,732 |
| DSPBRFMP - Series 86 - 12M | DSPBRLF | 11,707,000,000 | 11,711,133,587 | - |
| DSPBRFMP - Series 87 - 12M | DSPBRLF | 17,040,000,000 | 17,046,048,712 | - |
| DSPBRFMP - Series 90 - 12M | DSPBRLF | 2,230,000,000 | 2,225,929,919 | 5,001,221 |
| DSPBRFMP - Series 94 - 12M | DSPBRLF | 886,000,000 | 886,451,478 | - |



11. Summary of NAV per unit, Income and Expense ratio:

| | Plan / | | Net A | sset Value | (NAV) per i | unit | | Expense | e Ratio# | Income | Ratio## |
|----------------------------------|-------------------|-----------------------------|--------------------|--------------------|--------------------|--------------------|--------------------|----------------|----------------|-----------|-----------|
| Calcana Nama | / [| On Maturity Date 31-Mar-13* | | | | | | | | | |
| Scheme Name | Option | G | D | QD | G | D | QD | 2013-2014 | 2012-2013 | 2013-2014 | 2012-2013 |
| DSPBRFTP - S1 - 24M | Regular | 12.0038 | 10.0000 | NA | 11.3645 | 11.3645 | NA | 0.87% | 0.79% | 6.04% | 9.85% |
| DSPBRFTP - S2 - 24M | Regular | 11.9861 | 10.0000 | NA | 11.3128 | 11.3128 | NA | 0.73% | 0.84% | 6.23% | 9.86% |
| DSPBRFTP - S3 - 24M | Regular | 11.9640 | 10.0000 | NA | 11.2572 | 11.2572 | NA | 0.73% | 0.79% | 6.50% | 9.74% |
| DSPBRFTP - S5 - 18M | Regular | 11.4106 | 11.3106 | NA | 11.1512 | 11.1512 | NA | 1.39% | 0.42% | 2.51% | 9.29% |
| DSPBRFTP - S6 - 24M | Regular | 11.9119 | 10.0000 | NA | 11.1651 | 11.1651 | NA | 1.39% | 0.24% | 7.54% | 9.50% |
| DSPBRFMP - Series 37 - 13M | Regular | 11.1115 | 11.0115 | NA | 11.0860 | 11.0860 | NA | 1.20% | 0.37% | 0.27% | 9.95% |
| DSPBRFTP - S7 - 24M | Regular | 12.0041 | 10.0000 | NA | 11.0347 | 11.0347 | NA | 0.38% | 0.55% | 8.74% | 9.80% |
| DSPBRFMP - Series 38 - 12.5M | Regular | 11.1160 | 11.0160 | NA | 11.0347 | 11.0347 | NA | 1.33% | 0.37% | 0.26% | 10.15% |
| DSPBRFMP - Series 41 - 12.5M | Regular | 11.0623 | 10.9623 | NA NA | 11.0354 | 11.0354 | | 0.64% | 0.31% | 0.25% | 9.90% |
| DSPBRFMP - Series 43 - 12M | Regular | | | | | | NA NA | † | | 0.23% | 9.74% |
| | Regular | 11.0535 | 10.9535 | NA | 11.0303 | 11.0303 | NA NA | 1.46% | 0.07% | | |
| DSPBRFMP - Series 44 - 12M | | 10.9967 | 10.8967 | NA | 10.9734 | 10.9734 | NA | 2.28% | 0.22% | 0.29% | 9.47% |
| DSPBRFMP - Series 47 - 12M | Regular | 10.9782 | 10.8782 | NA | 10.9047 | 10.9047 | NA | 0.98% | 0.11% | 0.73% | 8.74% |
| DSPBRFMP - Series 48 - 12M | Regular | 10.9837 | 10.8837 | NA | 10.8605 | 10.8605 | NA | 0.79% | 0.22% | 1.26% | |
| DSPBRFMP - Series 51 - 12M | Regular | 10.9859 | 10.8859 | NA | 10.8131 | 10.8131 | NA | 0.44% | 0.04% | 1.65% | 7.83% |
| DSPBRFMP - Series 54 - 12M | Regular | 10.9402 | 10.8402 | NA | 10.7470 | 10.7470 | NA | 0.74% | 0.18% | 1.95% | 7.32% |
| DSPBRFMP - Series 55 - 12M | Regular | 10.9427 | 10.8427 | NA | 10.7314 | 10.7314 | NA | 0.48% | 0.22% | 2.06% | 7.21% |
| DSPBRFMP - Series 57 - 12M | Regular | 10.9555 | 10.8555 | NA | 10.7183 | 10.7183 | NA | 0.25% | 0.16% | 2.22% | 7.04% |
| DSPBRFMP - Series 59 - 12M | Regular | 10.9377 | 10.8377 | NA | 10.6821 | 10.6821 | NA | 0.20% | 0.05% | 2.41% | 6.62% |
| DSPBRFMP - Series 61 - 12M | Regular | 10.9148 | 10.8148 | NA | 10.6188 | 10.6188 | NA | 0.24% | 0.19% | 2.72% | 6.13% |
| DSPBRFMP - Series 62 - 12M | Regular | 10.9256 | 10.8256 | NA | 10.5894 | 10.5894 | NA | 0.34% | 0.06% | 3.12% | 5.76% |
| DSPBRFMP - Series 63 - 12M | Regular | 10.9046 | 10.8046 | NA | 10.5479 | 10.5479 | NA | 0.37% | 0.18% | 3.34% | 5.43% |
| DSPBRFMP - Series 64 - 12M | Regular | 10.9046 | 10.8046 | NA | 10.5266 | 10.5266 | NA | 0.37% | | 3.55% | 5.25% |
| DSPBRFMP - Series 66 - 12M | Regular | 10.9175 | 10.8175 | NA | 10.5050 | 10.5050 | NA | 0.26% | 0.05% | 3.83% | 4.95% |
| DSPBRFMP - Series 68 - 12M | Regular | 10.8915 | 10.7915 | NA | 10.4251 | 10.4251 | NA | 0.22% | | 4.28% | |
| DSPBRFMP - Series 81 - 12M | Regular | 10.8741 | 10.7741 | 10.7741 | 10.2457 | 10.2457 | 10.2457 | 0.14% | 0.13% | 5.83% | |
| DSPBRFMP - Series 82 - 12M | Regular | 10.8792 | 10.7792 | 10.7792 | 10.2392 | 10.2392 | 10.2392 | † | | 6.03% | 2.38% |
| | Regular | 10.9299 | 10.8299 | 10.8299 | 10.1434 | 10.1434 | 10.1434 | | | | |
| DSPBRFMP - Series 84 - 12M | Direct | 10.9401 | 10.8401 | 10.8401 | 10.1446 | 10.1446 | 10.1446 | | | 0.07 70 | |
| DCDDDEMD Covins OF 2M | Regular | 10.2207 | 10.0000 | 10.0000 | 10.1154 | 10.1154 | 10.1154 | 0.53% | 0.19% | 1.14% | 1.17% |
| DSPBRFMP - Series 85 - 3M | Direct | 10.2219 | 10.0000 | 10.0000 | 10.1165 | 10.1165 | 10.1165 | | | | |
| DSPBRFMP - Series 86 - 12M | Regular | 10.9402 | 10.8402 | 10.8402 | 10.1135 | 10.1135 | 10.1135 | | | 8.28% | 1.14% |
| Don Drill vill Delited Ge 12111 | Direct | 10.9453 | 10.8453 | 10.8453 | 10.1139 | 10.1139 | 10.1139 | | | 0.420/ | 0.070/ |
| DSPBRFMP - Series 87 - 12M | Regular | 10.9351 | 10.8351 | 10.8351 | 10.0966 | 10.0966 | 10.0966 | | 0.18% | 8.43% | 0.97% |
| | Direct Regular | 10.9450 10.8870 | 10.8450 10.0000 | 10.8450 10.0000 | 10.0972 10.0251 | 10.0972 10.0251 | 10.0972 10.0251 | 0.06% 0.14% | 0.09% 0.19% | 8.39% | 0.26% |
| DSPBRFMP - Series 90 - 12M | Direct | 10.8971 | 10.0000 | - | 10.0251 | 10.0251 | - | 0.14 % | 0.19% | 0.39/0 | 0.20 /6 |
| | Regular | 10.8697 | 10.0000 | - | 10.0233 | 10.0233 | | 0.03% | 0.14% | 8.41% | 0.12% |
| DSPBRFMP - Series 94 - 12M | Direct | 10.8798 | 10.0000 | 10.0000 | 10.0119 | 10.0119 | 10.0119 | | | 1 0, | 0270 |
| DSPBR FMP - Series 106 - 3M | Regular | 10.2571 | 10.0000 | 10.0000 | - | - | - | 0.34% | | 2.62% | |
| DOLDIVILIALE - Selles 100 - 2101 | Direct | 10.2584 | 10.0000 | 10.0000 | - | - | - | 0.28% | | 2.02% | |
| DSPBR FMP - Series 112 - 3M | Regular | 10.2866 | 10.0000 | 10.0000 | - | - | - | 0.37% | | 2.91% | |
| DSI DICTIVIT SCHOOL 112 - SIVI | Direct | 10.2879 | 10.0000 | 10.0000 | - | - | - | 0.32% | | 2.51/0 | |
| DSPBR FMP - Series 114 - 3M | Regular | 10.2737 | 10.0000 | 10.0000 | - | - | - | 0.09% | | 2.72% | |
| | Direct | 10.2749 | 10.0000 | 10.0000 | - | - | - | 0.04% | | | |
| DSPBR FMP - Series 116 - 3M | Regular Direct | 10.2581 10.2593 | 10.0000 | 10.0000 | - | - | | 0.27% 0.22% | | 2.61% | <u> </u> |

^{*} refers to Computed NAV NA: Not Applicable

G-Growth, D-Dividend, QD-Quarterly Dividend

This is on annualised basis, ## This is on actual basis.

12. Industry-wise classification of investments:

Total value of investments falling under each major industry group and within each major classification, the percentage thereof in relation to the total investment within the classification as on Maturity Date: NIL

13. Details of large holdings in the schemes (i.e., over 25% of the net assets of the schemes):


As on Maturity Date of respective schemes: NIL

As on March 31, 2013: NIL

14. Prior Period Comparatives:

Prior period figures have been reclassified wherever necessary to conform to current year's presentation. For DSPBRFMP – Series 106 – 3M, DSPBRFMP – Series 112 – 3M, DSPBRFMP – Series 114 – 3M and DSPBRFMP – Series 116 – 3M, as these are the first Financial Statements since the date of launch, there are no comparatives for the

During the period, the Schemes have changed the treatment and presentation of "change in unrealised appreciation". In the current period, the net change in market value of investments has been recorded in the revenue account and the unrealised appreciation is subsequently appropriated to the unrealised appreciation reserve. In



the previous years, the change in the unrealised appreciation on investments (category-wise) was transferred directly to the unrealised appreciation reserve. This change has no impact on the distributable surplus or net asset value of the respective plans of the schemes.

The change in surplus / (deficit) as per Revenue Account for the previous year/period has been given below:

| Scheme Name | DSPBRFTP - S1 - 24M | DSPBRFTP - S2 - 24M | DSPBRFTP - S3 - 24M | DSPBRFTP - S5 - 18M | DSPBRFTP - S6 - 24M | DSPBRFMP - Series 37 - 13M |
|--------------------------------------------------------------------------|------------------------|------------------------|------------------------|------------------------|------------------------|----------------------------------|
| | 31-Mar-13 | 31-Mar-13 | 31-Mar-13 | 31-Mar-13 | 31-Mar-13 | 31-Mar-13 |
| Surplus / (Deficit) as per revenue account for the previous year | 172,325,024 | 80,967,230 | 47,590,683 | 29,345,515 | 75,733,232 | 750,458,208 |
| Impact on change in unrealised appreciation recorded in revenue account | (1,347,130) | - | - | - | - | (9,888,935) |
| Revised Surplus / (Deficit) as per revenue account for the previous year | 170,977,894 | 80,967,230 | 47,590,683 | 29,345,515 | 75,733,232 | 740,569,273 |

| Scheme Name | DSPBRFTP - S7 - 24M | DSPBRFMP - Series 38 - 12.5M | DSPBRFMP - Series 41 - 12.5M | DSPBRFMP - Series 43 - 12M | DSPBRFMP - Series 44 - 12M |
|--------------------------------------------------------------------------|------------------------|------------------------------------|------------------------------------|-------------------------------|-------------------------------|
| | 31-Mar-13 | 31-Mar-13 | 31-Mar-13 | 31-Mar-13 | 31-Mar-13 |
| Surplus / (Deficit) as per revenue account for the previous year | 26,231,456 | 767,055,427 | 224,810,057 | 428,564,509 | 159,612,617 |
| Impact on change in unrealised appreciation recorded in revenue account | - | (1,295,334) | 177,662 | 304,809 | 83,402 |
| Revised Surplus / (Deficit) as per revenue account for the previous year | 26,231,456 | 765,760,093 | 224,987,719 | 428,869,318 | 159,696,019 |

| Scheme Name | DSPBRFMP - Series 47 - 12M | DSPBRFMP - Series 48 - 12M | DSPBRFMP - Series 51 - 12M | DSPBRFMP - Series 54 - 12M | DSPBRFMP - Series 55 - 12M | DSPBRFMP - Series 57 - 12M |
|--------------------------------------------------------------------------|----------------------------------|----------------------------------|----------------------------------|----------------------------------|----------------------------------|----------------------------------|
| | 31-Mar-13 | 31-Mar-13 | 31-Mar-13 | 31-Mar-13 | 31-Mar-13 | 31-Mar-13 |
| Surplus / (Deficit) as per revenue account for the previous year | 115,186,848 | 110,210,870 | 52,335,216 | 24,124,375 | 25,021,618 | 34,919,213 |
| Impact on change in unrealised appreciation recorded in revenue account | 23,183 | 331,235 | 1,465 | 12,820 | 975 | - |
| Revised Surplus / (Deficit) as per revenue account for the previous year | 115,210,031 | 110,542,105 | 52,336,681 | 24,137,195 | 25,022,593 | 34,919,213 |

| | DSPBRFMP - |
|--------------------------------------------------------------------------|-----------------|-----------------|-----------------|-----------------|-----------------|
| Scheme Name | Series 59 - 12M | Series 61 - 12M | Series 62 - 12M | Series 63 - 12M | Series 64 - 12M |
| | 31-Mar-13 | 31-Mar-13 | 31-Mar-13 | 31-Mar-13 | 31-Mar-13 |
| Surplus / (Deficit) as per revenue account for the previous year | 33,382,488 | 42,951,206 | 19,809,760 | 20,714,887 | 15,677,754 |
| Impact on change in unrealised appreciation recorded in revenue account | 363,664 | - | - | - | 732 |
| Revised Surplus / (Deficit) as per revenue account for the previous year | 33,746,152 | 42,951,206 | 19,809,760 | 20,714,887 | 15,678,486 |

| Scheme Name | DSPBRFMP - Series 66 - 12M | DSPBRFMP - Series 68 - 12M | DSPBRFMP - Series 81 - 12M | DSPBRFMP - Series 82 - 12M | DSPBRFMP - Series 84 - 12M |
|--------------------------------------------------------------------------|-------------------------------|-------------------------------|-------------------------------|-------------------------------|-------------------------------|
| | 31-Mar-13 | 31-Mar-13 | 31-Mar-13 | 31-Mar-13 | 31-Mar-13 |
| Surplus / (Deficit) as per revenue account for the previous year | 45,325,036 | 19,258,294 | 40,408,660 | 40,938,677 | 67,205,047 |
| Impact on change in unrealised appreciation recorded in revenue account | 154,720 | - | 854 | 100,023 | 20,749,035 |
| Revised Surplus / (Deficit) as per revenue account for the previous year | 45,479,756 | 19,258,294 | 40,409,514 | 41,038,700 | 87,954,082 |

| Scheme Name | DSPBRFMP - Series 85 - 3M | DSPBRFMP - Series 86 - 12M | DSPBRFMP - Series 87 - 12M | DSPBRFMP - Series 90 - 12M | DSPBRFMP - Series 94 - 12M |
|--------------------------------------------------------------------------|------------------------------|-------------------------------|-------------------------------|-------------------------------|-------------------------------|
| | 31-Mar-13 | 31-Mar-13 | 31-Mar-13 | 31-Mar-13 | 31-Mar-13 |
| Surplus / (Deficit) as per revenue account for the previous year | 2,547,504 | 38,988,940 | 36,482,514 | 7,876,411 | 2,012,795 |
| Impact on change in unrealised appreciation recorded in revenue account | 96,311 | 13,618,794 | 16,785,796 | 1,221 | - |
| Revised Surplus / (Deficit) as per revenue account for the previous year | 2,643,815 | 52,607,734 | 53,268,310 | 7,877,632 | 2,012,795 |

For S.R. BATLIBOI & CO. LLP

For and on behalf of Board of Chartered Accountants **DSP BlackRock Trustee Company Private Limited**

For and on behalf of Board of **DSP BlackRock Investment Managers Private Limited**

ICAI Firm Registration No.: 301003E

Sd/-

Sd/-

per Shrawan Jalan

S. S. Thakur Shitin D. Desai Chairman

Mumbai, 19 June 2014

K. R. V. Subrahmanian

Partner

Mumbai, 19 June 2014

Hemendra Kothari Director Chairman

Director

Membership No.: 102102

Sd/-

Sd/-

Naganath Sundaresan* President & Chief Investment Officer

Dhawal Dalal** Fund Manager

Mumbai, 13 June 2014

* Signed on June 11, 2014

** Signed on June 05, 2014



| | | | DSP BlackRock 24M (DSPBRF | | DSP BlackRock 24M (DSPBRF | | DSP BlackRock 24M (DSPBRF) | |
|---|-----------------------------------------------------------------------------------------------------------------------------------------|-------|------------------------------|------------------------|------------------------------|------------------------|-------------------------------|------------------------|
| | | | Period ended 25.11.13 | Year ended 31.03.13 | Period ended 04.12.13 | Year ended 31.03.13 | Period ended 17.12.13 | Year ended 31.03.13 |
| | | | ₹ | ₹ | ₹ | ₹ | ₹ | ₹ |
| Α | Cashflow from Operating Activity | | | | | | | |
| | Net income as per Revenue Account | | 111,765,837 | 170,977,894 | 55,647,392 | 80,967,230 | 34,375,994 | 47,590,683 |
| | Add / (Less): Unrealised Appreciation reversed / (provided) | | - | 1,347,130 | - | - | - | - |
| | Add / (Less): Unrealised loss provided / (written back) | | (193,615) | 193,615 | (555,576) | 332,727 | (682,530) | (83,348) |
| | Operating Profit Before Working Capital Changes | | 111,572,222 | 172,518,639 | 55,091,816 | 81,299,957 | 33,693,464 | 47,507,335 |
| | Adjustments for:- | | | | | | | |
| | (Increase)/Decrease in Other Current Assets | | 9,663,228 | 259,670 | (716,766) | (8,099) | 1,780,097 | 2,066 |
| | (Increase)/Decrease in Investments | | 1,957,086,956 | (153,801,428) | 930,497,606 | (76,852,928) | (41,845,929) | (46,107,593) |
| | Increase/(Decrease) in Current Liabilities & Provisions | | 913,398 | 306,260 | (554,811) | 165,724 | (415,661) | 112,761 |
| | Net Cash Generated From / (used in) Operating Activities | (A) | 2,079,235,804 | 19,283,141 | 984,317,845 | 4,604,654 | (6,788,029) | 1,514,569 |
| В | . Cashflow from Financing Activities | | | | | | | |
| | Increase/(Decrease) in Unit Corpus | | - | - | - | - | - | - |
| | Dividend Paid during the year/period (including dividend tax paid) | | - | - | - | - | - | - |
| | Net Cash Used in Financing Activities | (B) | - | - | - | - | - | - |
| | Net Increase/(Decrease) in Cash & Cash Equivalents | (A+B) | 2,079,235,804 | 19,283,141 | 984,317,845 | 4,604,654 | (6,788,029) | 1,514,569 |
| | Cash and Cash Equivalents as at the beginning of the year / period | | 21,322,525 | 2,039,384 | 5,903,427 | 1,298,773 | 7,154,843 | 5,640,274 |
| | Cash and Cash Equivalents as at the close of the year/ period | | 2,100,558,329 | 21,322,525 | 990,221,272 | 5,903,427 | 366,814 | 7,154,843 |
| | Net Increase/(Decrease) in Cash & Cash Equivalents | | 2,079,235,804 | 19,283,141 | 984,317,845 | 4,604,654 | (6,788,029) | 1,514,569 |
| | Components of cash and cash equivalents | | | | | | | |
| | With Banks - in current account | | 758,829 | 364,155 | 505,657 | 314,528 | 266,838 | 268,521 |
| | Collateralised lending (reverse repurchase transactions) (Reverse Repo) / Collateralised Borrowing and Lending Obligations (CBLO) | | 2,099,799,500 | 20,958,370 | 989,715,615 | 5,588,899 | 99,976 | 6,886,322 |
| | | | 2,100,558,329 | 21,322,525 | 990,221,272 | 5,903,427 | 366,814 | 7,154,843 |

Note: The above cashflow statement has been prepared under the indirect method set out in Accounting Standard 3 - Cash Flow Statement, issued by the Institute of Chartered Accountants of India.

As per our attached report of even date

For S. R. BATLIBOI & CO. LLP Chartered Accountants ICAI Firm Registration No: 301003E

per Shrawan Jalan

Membership No.: 102102

Mumbai, 19 June 2014

For and on behalf of Board of **DSP BlackRock Trustee Company Private Limited**

Shitin D. Desai Chairman

S. S. Thakur Director

For and on behalf of **Board of DSP BlackRock Investment Managers Private Limited**

Hemendra Kothari K.R.V. Subrahmanian Chairman Director

Sd/-Sd/-

Naganath Sundaresan* Dhawal Dalal** President & Chief Investment Officer Fund Manager

Mumbai, 13 June 2014 * Signed on June 11, 2014

** Signed on June 05, 2014

Mumbai, 19 June 2014



| | | | DSP BlackRock 18M (DSPBRFT | | DSP BlackRock 24M (DSPBRF | | DSP BlackR Series 3 (DSPBRFMP - Se | 7 - 13M |
|----|-----------------------------------------------------------------------------------------------------------------------------------------|-------|-------------------------------|------------------------|------------------------------|------------------------|------------------------------------------|------------------------|
| | | | Period ended 17.07.13 | Year ended 31.03.13 | Period ended 03.02.14 | Year ended 31.03.13 | Period ended 08.04.13 | Year ended 31.03.13 |
| | | | ₹ | ₹ | ₹ | ₹ | ₹ | ₹ |
| A. | Cashflow from Operating Activity | | | | | | | |
| | Net income as per Revenue Account | | 7,844,593 | 29,345,515 | 55,282,817 | 75,733,232 | 18,821,795 | 740,569,273 |
| | Add / (Less): Unrealised Appreciation reversed / (provided) | | - | - | - | - | 1,277,684 | 9,888,935 |
| | Add / (Less): Unrealised loss provided / (written back) | | (686,621) | (24,296) | (842,327) | (1,932,227) | (179,456) | 179,456 |
| | Operating Profit Before Working Capital Changes | | 7,157,972 | 29,321,219 | 54,440,490 | 73,801,005 | 19,920,023 | 750,637,664 |
| | Adjustments for:- | | | | | | | |
| | (Increase)/Decrease in Other Current Assets | | 12,288,003 | (15,854) | 1,467,606 | 35,932 | (1,673,072) | (7,073) |
| | (Increase)/Decrease in Investments | | 308,486,817 | (12,469,981) | (69,058,589) | (63,944,277) | 8,181,693,406 | (760,253,374) |
| | Increase/(Decrease) in Current Liabilities & Provisions | | 899,352 | 87,009 | 3,552,483 | 133,321 | (6,578,920) | 8,833,415 |
| | Net Cash Generated From / (used in) Operating Activities | (A) | 328,832,144 | 16,922,393 | (9,598,010) | 10,025,981 | 8,193,361,437 | (789,368) |
| B. | Cashflow from Financing Activities | | | | | | | |
| | Increase/(Decrease) in Unit Corpus | | - | - | - | - | - | - |
| | Dividend Paid during the year/period (including dividend tax paid) | | - | - | - | - | - | - |
| | Net Cash Used in Financing Activities | (B) | - | - | - | _ | - | |
| | Net Increase/(Decrease) in Cash & Cash Equivalents | (A+B) | 328,832,144 | 16,922,393 | (9,598,010) | 10,025,981 | 8,193,361,437 | (789,368) |
| | Cash and Cash Equivalents as at the beginning of the year / period | | 17,235,518 | 313,125 | 10,941,631 | 915,650 | 9,368,582 | 10,157,950 |
| | Cash and Cash Equivalents as at the close of the year/ period | | 346,067,662 | 17,235,518 | 1,343,621 | 10,941,631 | 8,202,730,019 | 9,368,582 |
| | Net Increase/(Decrease) in Cash & Cash Equivalents | | 328,832,144 | 16,922,393 | (9,598,010) | 10,025,981 | 8,193,361,437 | (789,368) |
| | Components of cash and cash equivalents | | | | | | | |
| | With Banks - in current account | | 333,967 | 369,020 | 343,839 | 362,644 | 1,665,416 | 486,225 |
| | Collateralised lending (reverse repurchase transactions) (Reverse Repo) / Collateralised Borrowing and Lending Obligations (CBLO) | | 345,733,695 | 16,866,498 | 999,782 | 10,578,987 | 8,201,064,603 | 8,882,357 |
| L | | | 346,067,662 | 17,235,518 | 1,343,621 | 10,941,631 | 8,202,730,019 | 9,368,582 |

Note: The above cashflow statement has been prepared under the indirect method set out in Accounting Standard 3 - Cash Flow Statement, issued by the Institute of Chartered Accountants of India.

As per our attached report of even date

For S. R. BATLIBOI & CO. LLP For and on behalf of Board of For and on behalf of **DSP BlackRock Trustee Company Private Limited Board of DSP BlackRock Investment Managers Private Limited** Chartered Accountants ICAI Firm Registration No: 301003E Sd/-Sd/-Sd/-Shitin D. Desai S. S. Thakur Hemendra Kothari K.R.V. Subrahmanian per Shrawan Jalan Chairman Director Chairman Director Membership No.: 102102 Dhawal Dalal** Naganath Sundaresan* President & Chief Investment Officer Fund Manager Mumbai, 19 June 2014 Mumbai, 19 June 2014

* Signed on June 11, 2014 Mumbai, 13 June 2014

^{**} Signed on June 05, 2014



| | | | DSP BlackRoci 7- 2- (DSPBRFTP | 4M | DSP BlackRock 38 - 1 (DSPBRFMP - Se | 2.5M | DSP BlackRock 41 - 1 (DSPBRFMP - Se | 2.5M |
|----|-----------------------------------------------------------------------------------------------------------------------------------------|-------|-------------------------------------|------------------------|-------------------------------------------|------------------------|-------------------------------------------|------------------------|
| | | | Period ended 18.03.14 | Year ended 31.03.13 | Period ended 08.04.13 | Year ended 31.03.13 | Period ended 08.04.13 | Year ended 31.03.13 |
| | | | ₹ | ₹ | ₹ | ₹ | ₹ | ₹ |
| A. | Cashflow from Operating Activity | | | | | | | |
| | Net income as per Revenue Account | | 25,927,219 | 26,231,456 | 19,975,123 | 765,760,093 | 5,963,655 | 224,987,719 |
| | Add / (Less): Unrealised Appreciation reversed / (provided) | | - | - | 1,049,992 | 1,295,334 | 177,662 | (177,662) |
| | Add / (Less): Unrealised loss provided / (written back) | | (240,635) | 30,583 | (2,361,855) | 2,361,855 | (443,139) | 340,141 |
| | Operating Profit Before Working Capital Changes | | 25,686,584 | 26,262,039 | 18,663,260 | 769,417,282 | 5,698,178 | 225,150,198 |
| | Adjustments for:- | | | | | | | |
| | (Increase)/Decrease in Other Current Assets | | (443,889) | (580) | (348,210) | (1,324,661) | 945 | 3,497 |
| | (Increase)/Decrease in Investments | | (25,235,783) | (26,008,876) | 8,196,194,656 | (765,840,552) | (5,029,221) | (231,389,666) |
| | Increase/(Decrease) in Current Liabilities & Provisions | | (115,456) | 138,553 | 2,431,206 | 388,337 | 149,403 | 263,317 |
| | Net Cash Generated From / (used in) Operating Activities | (A) | (108,544) | 391,136 | 8,216,940,912 | 2,640,406 | 819,305 | (5,972,654) |
| В. | Cashflow from Financing Activities | | | | | | | |
| | Increase/(Decrease) in Unit Corpus | | - | - | - | - | - | (195,000) |
| | Dividend Paid during the year/period (including dividend tax paid) | | - | - | - | - | - | - |
| | Net Cash Used in Financing Activities | (B) | - | - | - | - | - | (195,000) |
| | Net Increase/(Decrease) in Cash & Cash Equivalents | (A+B) | (108,544) | 391,136 | 8,216,940,912 | 2,640,406 | 819,305 | (6,167,654) |
| | Cash and Cash Equivalents as at the beginning of the year / period | | 751,690 | 360,554 | 6,517,789 | 3,877,383 | 1,049,034 | 7,216,688 |
| | Cash and Cash Equivalents as at the close of the year/period | | 643,146 | 751,690 | 8,223,458,701 | 6,517,789 | 1,868,339 | 1,049,034 |
| | Net Increase/(Decrease) in Cash & Cash Equivalents | | (108,544) | 391,136 | 8,216,940,912 | 2,640,406 | 819,305 | (6,167,654) |
| | Components of cash and cash equivalents | | | | | | | |
| | With Banks - in current account | | 243,244 | 252,681 | 2,034,276 | 429,881 | 268,663 | 250,620 |
| | Collateralised lending (reverse repurchase transactions) (Reverse Repo) / Collateralised Borrowing and Lending Obligations (CBLO) | | 399,902 | 499,009 | 8,221,424,425 | 6,087,908 | 1,599,676 | 798,414 |
| | | | 643,146 | 751,690 | 8,223,458,701 | 6,517,789 | 1,868,339 | 1,049,034 |

Note: The above cashflow statement has been prepared under the indirect method set out in Accounting Standard 3 - Cash Flow Statement, issued by the Institute of Chartered Accountants of India.

As per our attached report of even date

Chartered Accountants ICAI Firm Registration No: 301003E per Shrawan Jalan

For S. R. BATLIBOI & CO. LLP

Membership No.: 102102

For and on behalf of Board of **DSP BlackRock Trustee Company Private Limited**

Sd/-S. S. Thakur Shitin D. Desai Chairman

For and on behalf of **Board of DSP BlackRock Investment Managers Private Limited**

Sd/-Hemendra Kothari


K.R.V. Subrahmanian Chairman Director

Naganath Sundaresan*

President & Chief Investment Officer Fund Manager

* Signed on June 11, 2014 Mumbai, 19 June 2014 Mumbai, 19 June 2014 Mumbai, 13 June 2014 ** Signed on June 05, 2014

Dhawal Dalal**



| | | | DSP BlackRock 43 - 1 (DSPBRFMP - Se | 12M | 44 - | k FMP - Series 12M eries 44 - 12M) | 47 - | k FMP - Series 12M eries 47 - 12M) |
|----|-----------------------------------------------------------------------------------------------------------------------------------------|-------|-------------------------------------------|------------------------|--------------------------|------------------------------------------|--------------------------|------------------------------------------|
| | | | Period ended 08.04.13 | Year ended 31.03.13 | Period ended 11.04.13 | Period ended 31.03.13 | Period ended 29.04.13 | Period ended 31.03.13 |
| | | | ₹ | ₹ | ₹ | ₹ | ₹ | ₹ |
| A. | Cashflow from Operating Activity | | | | | | | |
| | Net income as per Revenue Account | | 9,703,758 | 428,869,318 | 3,826,360 | 159,696,019 | 9,360,277 | 115,210,031 |
| | Add / (Less): Unrealised Appreciation reversed / (provided) | | 304,809 | (304,809) | 83,402 | (83,402) | 23,183 | (23,183) |
| | Add / (Less): Unrealised loss provided / (written back) | | (1,000,208) | (1,160,563) | - | - | (347,928) | 347,928 |
| | Operating Profit Before Working Capital Changes | | 9,008,359 | 427,403,946 | 3,909,762 | 159,612,617 | 9,035,532 | 115,534,776 |
| | Adjustments for:- | | | | | | | |
| | (Increase)/Decrease in Other Current Assets | | 6,310,039 | (6,300,343) | (733,091) | (317) | 1,269,247 | (1,269,983) |
| | (Increase)/Decrease in Investments | | (17,469,216) | (448,622,612) | 1,800,356,496 | (1,800,356,496) | (8,112,604) | (1,387,250,878) |
| | Increase/(Decrease) in Current Liabilities & Provisions | | 2,058,021 | 446,111 | 882,788 | 561,882 | 1,023,580 | 220,332 |
| | Net Cash Generated From / (used in) Operating Activities | (A) | (92,797) | (27,072,898) | 1,804,415,955 | (1,640,182,314) | 3,215,755 | (1,272,765,753) |
| B. | Cashflow from Financing Activities | | | | | | | |
| | Increase/(Decrease) in Unit Corpus | | - | - | - | 1,640,637,903 | - | 1,273,464,616 |
| | Dividend Paid during the year/period (including dividend tax paid) | | - | - | - | - | - | - |
| | Net Cash Used in Financing Activities | (B) | - | - | ı | 1,640,637,903 | ı | 1,273,464,616 |
| | Net Increase/(Decrease) in Cash & Cash Equivalents | (A+B) | (92,797) | (27,072,898) | 1,804,415,955 | 455,589 | 3,215,755 | 698,863 |
| | Cash and Cash Equivalents as at the beginning of the year / period | | 897,677 | 27,970,575 | 455,589 | - | 698,863 | - |
| | Cash and Cash Equivalents as at the close of the year/period | | 804,880 | 897,677 | 1,804,871,544 | 455,589 | 3,914,618 | 698,863 |
| | Net Increase/(Decrease) in Cash & Cash Equivalents | | (92,797) | (27,072,898) | 1,804,415,955 | 455,589 | 3,215,755 | 698,863 |
| | Components of cash and cash equivalents | | | | | | | |
| | With Banks - in current account | | 304,981 | 398,668 | 1,004,952 | 255,985 | 315,354 | 299,656 |
| | Collateralised lending (reverse repurchase transactions) (Reverse Repo) / Collateralised Borrowing and Lending Obligations (CBLO) | | 499,899 | 499,009 | 1,803,866,592 | 199,604 | 3,599,264 | 399,207 |
| | | | 804,880 | 897,677 | 1,804,871,544 | 455,589 | 3,914,618 | 698,863 |

Note: The above cashflow statement has been prepared under the indirect method set out in Accounting Standard 3 - Cash Flow Statement, issued by the Institute of Chartered Accountants of India.

As per our attached report of even date

For S. R. BATLIBOI & CO. LLP **Chartered Accountants** ICAI Firm Registration No: 301003E

per Shrawan Jalan

Membership No.: 102102

For and on behalf of Board of **DSP BlackRock Trustee Company Private Limited**

Shitin D. Desai Chairman

Sd/-

S. S. Thakur Director

For and on behalf of **Board of DSP BlackRock Investment Managers Private Limited**

Sd/-

Hemendra Kothari K.R.V. Subrahmanian Chairman Director

Naganath Sundaresan*

Dhawal Dalal** President & Chief Investment Officer Fund Manager

Mumbai, 13 June 2014

Sd/-

* Signed on June 11, 2014

Mumbai, 19 June 2014 Mumbai, 19 June 2014

^{**} Signed on June 05, 2014



| | | | DSP BlackRock 48 - (DSPBRFMP - S | 12M | 51 - | k FMP - Series 12M eries 51 - 12M) | DSP BlackRock 54 - (DSPBRFMP - S | 12M |
|----|-----------------------------------------------------------------------------------------------------------------------------------------|-------|----------------------------------------|--------------------------|--------------------------|------------------------------------------|----------------------------------------|--------------------------|
| | | | Period ended 20.05.13 | Period ended 31.03.13 | Period ended 06.06.13 | Period ended 31.03.13 | Period ended 20.06.13 | Period ended 31.03.13 |
| L | | | ₹ | ₹ | ₹ | ₹ | ₹ | ₹ |
| A. | Cashflow from Operating Activity | | | | | | | |
| | Net income as per Revenue Account | | 15,833,389 | 110,542,105 | 11,120,896 | 52,336,681 | 6,243,249 | 24,137,195 |
| | Add / (Less): Unrealised Appreciation reversed / (provided) | | 331,235 | (331,235) | 1,465 | (1,465) | 12,820 | (12,820) |
| | Add / (Less): Unrealised loss provided / (written back) | | - | - | (85,054) | 85,054 | - | - |
| | Operating Profit Before Working Capital Changes | | 16,164,624 | 110,210,870 | 11,037,307 | 52,420,270 | 6,256,069 | 24,124,375 |
| | Adjustments for:- | | | | | | | |
| | (Increase)/Decrease in Other Current Assets | | 2,878 | (3,173) | 863,409 | (863,806) | 338 | (476) |
| | (Increase)/Decrease in Investments | | (17,660,220) | (1,393,039,570) | (10,197,813) | (694,961,054) | (6,193,086) | (346,816,962) |
| | Increase/(Decrease) in Current Liabilities & Provisions | | 956,973 | 433,059 | 274,171 | 129,853 | 391,154 | 121,991 |
| | Net Cash Generated From / (used in) Operating Activities | (A) | (535,745) | (1,282,398,814) | 1,977,074 | (643,274,737) | 454,475 | (322,571,072) |
| В. | Cashflow from Financing Activities | | | | | | | |
| | Increase/(Decrease) in Unit Corpus | | - | 1,284,695,477 | - | 643,651,240 | - | 323,127,462 |
| | Dividend Paid during the year/period (including dividend tax paid) | | - | - | - | - | - | - |
| | Net Cash Used in Financing Activities | (B) | - | 1,284,695,477 | - | 643,651,240 | - | 323,127,462 |
| | Net Increase/(Decrease) in Cash & Cash Equivalents | (A+B) | (535,745) | 2,296,663 | 1,977,074 | 376,503 | 454,475 | 556,390 |
| | Cash and Cash Equivalents as at the beginning of the year / period | | 2,296,663 | - | 376,503 | - | 556,390 | - |
| | Cash and Cash Equivalents as at the close of the year/period | | 1,760,918 | 2,296,663 | 2,353,577 | 376,503 | 1,010,865 | 556,390 |
| | Net Increase/(Decrease) in Cash & Cash Equivalents | | (535,745) | 2,296,663 | 1,977,074 | 376,503 | 454,475 | 556,390 |
| | Components of cash and cash equivalents | | | | | | | |
| | With Banks - in current account | | 261,212 | 300,628 | 353,974 | 276,701 | 311,003 | 256,985 |
| | Collateralised lending (reverse repurchase transactions) (Reverse Repo) / Collateralised Borrowing and Lending Obligations (CBLO) | | 1,499,706 | 1,996,035 | 1,999,603 | 99,802 | 699,862 | 299,405 |
| | | | 1,760,918 | 2,296,663 | 2,353,577 | 376,503 | 1,010,865 | 556,390 |

Note: The above cashflow statement has been prepared under the indirect method set out in Accounting Standard 3 - Cash Flow Statement, issued by the Institute of Chartered Accountants of India.

As per our attached report of even date

For S. R. BATLIBOI & CO. LLP **Chartered Accountants** ICAI Firm Registration No: 301003E

Partner Membership No.: 102102

per Shrawan Jalan

For and on behalf of Board of **DSP BlackRock Trustee Company Private Limited**

Shitin D. Desai Chairman

S. S. Thakur Director

For and on behalf of Board of DSP BlackRock Investment Managers Private Limited

Sd/-Hemendra Kothari

K.R.V. Subrahmanian Chairman Director

Sd/-Naganath Sundaresan*

President & Chief Investment Officer

Mumbai, 13 June 2014

* Signed on June 11, 2014

Dhawal Dalal**

Fund Manager

Sd/-

** Signed on June 05, 2014

Mumbai, 19 June 2014 Mumbai, 19 June 2014



| | | | DSP BlackRock 55 - 1 (DSPBRFMP - Se | 12M | 57 - | k FMP - Series 12M eries 57 - 12M) | DSP BlackRock 59 - (DSPBRFMP - S | 12M |
|----|-----------------------------------------------------------------------------------------------------------------------------------------|-------|-------------------------------------------|--------------------------|--------------------------|------------------------------------------|----------------------------------------|--------------------------|
| | | | Period ended 24.06.13 | Period ended 31.03.13 | Period ended 01.07.13 | Period ended 31.03.13 | Period ended 08.07.13 | Period ended 31.03.13 |
| | | | ₹ | ₹ | ₹ | ₹ | ₹ | ₹ |
| A. | Cashflow from Operating Activity | | | | | | | |
| | Net income as per Revenue Account | | 7,227,131 | 25,022,593 | 11,533,947 | 34,919,213 | 12,645,983 | 33,746,152 |
| | Add / (Less): Unrealised Appreciation reversed / (provided) | | 975 | (975) | - | - | 363,664 | (363,664) |
| | Add / (Less): Unrealised loss provided / (written back) | | (9,037) | 9,037 | (143,113) | 143,113 | (379,598) | 379,598 |
| | Operating Profit Before Working Capital Changes | | 7,219,069 | 25,030,655 | 11,390,834 | 35,062,326 | 12,630,049 | 33,762,086 |
| | Adjustments for:- | | | | | | | |
| | (Increase)/Decrease in Other Current Assets | | 439 | (476) | 1,981 | (3,489) | 420,809 | (420,915) |
| | (Increase)/Decrease in Investments | | (7,555,853) | (366,651,567) | (11,687,983) | (518,897,053) | (12,905,929) | (527,419,916) |
| | Increase/(Decrease) in Current Liabilities & Provisions | | 177,260 | 139,796 | 89,851 | 157,607 | 31,190 | 105,697 |
| | Net Cash Generated From / (used in) Operating Activities | (A) | (159,085) | (341,481,592) | (205,317) | (483,680,609) | 176,119 | (493,973,048) |
| B. | Cashflow from Financing Activities | | | | | | | |
| | Increase/(Decrease) in Unit Corpus | | - | 342,099,535 | - | 486,165,996 | - | 494,743,892 |
| | Dividend Paid during the year/period (including dividend tax paid) | | - | - | - | - | - | - |
| | Net Cash Used in Financing Activities | (B) | - | 342,099,535 | - | 486,165,996 | - | 494,743,892 |
| | Net Increase/(Decrease) in Cash & Cash Equivalents | (A+B) | (159,085) | 617,943 | (205,317) | 2,485,387 | 176,119 | 770,844 |
| | Cash and Cash Equivalents as at the beginning of the year / period | | 617,943 | - | 2,485,387 | - | 770,844 | - |
| | Cash and Cash Equivalents as at the close of the year/ period | | 458,858 | 617,943 | 2,280,070 | 2,485,387 | 946,963 | 770,844 |
| | Net Increase/(Decrease) in Cash & Cash Equivalents | | (159,085) | 617,943 | (205,317) | 2,485,387 | 176,119 | 770,844 |
| | Components of cash and cash equivalents | | | | | | | |
| | With Banks - in current account | | 258,895 | 318,538 | 313,710 | 289,748 | 347,069 | 271,835 |
| | Collateralised lending (reverse repurchase transactions) (Reverse Repo) / Collateralised Borrowing and Lending Obligations (CBLO) | | 199,963 | 299,405 | 1,966,360 | 2,195,639 | 599,894 | 499,009 |
| L | | | 458,858 | 617,943 | 2,280,070 | 2,485,387 | 946,963 | 770,844 |

Note: The above cashflow statement has been prepared under the indirect method set out in Accounting Standard 3 - Cash Flow Statement, issued by the Institute of Chartered Accountants of India.

| For S. R. BATLIBOI & CO. LLP Chartered Accountants ICAI Firm Registration No: 301003E | For and on behalf of Board of DSP BlackRock Trustee Company Pri | vate Limited | For and on behalf of Board of DSP BlackRock Investment Mar | nagers Private Limited |
|---------------------------------------------------------------------------------------------|--------------------------------------------------------------------|-----------------------------------------|----------------------------------------------------------------------|---------------------------------------------------------|
| Sd/- per Shrawan Jalan Partner Membership No.: 102102 | Sd/- Shitin D. Desai Chairman | Sd/- S. S. Thakur Director | Sd/- Hemendra Kothari Chairman | Sd/- K.R.V. Subrahmanian Director |
| Weinberstip No.: 102102 | | | Sd/- Naganath Sundaresan* President & Chief Investment Officer | Sd/- Dhawal Dalal** Fund Manager |
| Mumbai, 19 June 2014 | Mumbai, 19 June 2014 | | Mumbai, 13 June 2014 | * Signed on June 11, 2014 ** Signed on June 05, 2014 |



| | | | DSP BlackRock 61 - 1 (DSPBRFMP - Se | 12M | 62 - | k FMP - Series 12M eries 62 - 12M) | DSP BlackRoc 63 - (DSPBRFMP - S | |
|----|-----------------------------------------------------------------------------------------------------------------------------------------|-------|-------------------------------------------|--------------------------|--------------------------|------------------------------------------|---------------------------------------|--------------------------|
| | | | Period ended 25.07.13 | Period ended 31.03.13 | Period ended 08.08.13 | Period ended 31.03.13 | Period ended 19.08.13 | Period ended 31.03.13 |
| | | | ₹ | ₹ | ₹ | ₹ | ₹ | ₹ |
| A. | Cashflow from Operating Activity | | | | | | | |
| | Net income as per Revenue Account | | 20,540,875 | 42,951,206 | 11,298,143 | 19,809,760 | 13,486,285 | 20,714,887 |
| | Add / (Less): Unrealised Appreciation reversed / (provided) | | - | - | - | - | - | - |
| | Add / (Less): Unrealised loss provided / (written back) | | (770,174) | 770,174 | (452,469) | 452,469 | (515,773) | 515,773 |
| | Operating Profit Before Working Capital Changes | | 19,770,701 | 43,721,380 | 10,845,674 | 20,262,229 | 12,970,512 | 21,230,660 |
| | Adjustments for:- | | | | | | | |
| | (Increase)/Decrease in Other Current Assets | | (146,131) | (4,282) | (113,498) | (259,956) | (113,192) | (2,220) |
| | (Increase)/Decrease in Investments | | 734,973,709 | (734,973,709) | 354,341,164 | (354,341,164) | 397,734,623 | (397,734,623) |
| | Increase/(Decrease) in Current Liabilities & Provisions | | 73,369 | 222,007 | 189,901 | 85,243 | 277,497 | 127,346 |
| | Net Cash Generated From / (used in) Operating Activities | (A) | 754,671,648 | (691,034,604) | 365,263,241 | (334,253,648) | 410,869,440 | (376,378,837) |
| В. | Cashflow from Financing Activities | | | | | | | |
| | Increase/(Decrease) in Unit Corpus | | - | 694,054,246 | - | 336,083,641 | - | 378,080,618 |
| | Dividend Paid during the year/period (including dividend tax paid) | | - | - | - | - | - | - |
| | Net Cash Used in Financing Activities | (B) | - | 694,054,246 | - | 336,083,641 | - | 378,080,618 |
| | Net Increase/(Decrease) in Cash & Cash Equivalents | (A+B) | 754,671,648 | 3,019,642 | 365,263,241 | 1,829,993 | 410,869,440 | 1,701,781 |
| | Cash and Cash Equivalents as at the beginning of the year / period | | 3,019,642 | - | 1,829,993 | - | 1,701,781 | - |
| | Cash and Cash Equivalents as at the close of the year/period | | 757,691,290 | 3,019,642 | 367,093,234 | 1,829,993 | 412,571,221 | 1,701,781 |
| | Net Increase/(Decrease) in Cash & Cash Equivalents | | 754,671,648 | 3,019,642 | 365,263,241 | 1,829,993 | 410,869,440 | 1,701,781 |
| | Components of cash and cash equivalents | | | | | | | |
| | With Banks - in current account | | 441,703 | 324,994 | 666,688 | 332,967 | 386,633 | 304,556 |
| | Collateralised lending (reverse repurchase transactions) (Reverse Repo) / Collateralised Borrowing and Lending Obligations (CBLO) | | 757,249,587 | 2,694,648 | 366,426,546 | 1,497,026 | 412,184,588 | 1,397,225 |
| | | | 757,691,290 | 3,019,642 | 367,093,234 | 1,829,993 | 412,571,221 | 1,701,781 |

Note: The above cashflow statement has been prepared under the indirect method set out in Accounting Standard 3 - Cash Flow Statement, issued by the Institute of Chartered Accountants of India.

| For S. R. BATLIBOI & CO. LLP Chartered Accountants ICAI Firm Registration No: 301003E | For and on behalf of Board of DSP BlackRock Trustee Company P | rivate Limited | For and on behalf of Board of DSP BlackRock Investment Managers Private Limit | | | |
|---------------------------------------------------------------------------------------------|------------------------------------------------------------------|-----------------------------------------|----------------------------------------------------------------------------------|---------------------------------------------------------|--|--|
| Sd/- per Shrawan Jalan Partner Membership No.: 102102 | Sd/- Shitin D. Desai Chairman | Sd/- S. S. Thakur Director | Sd/- Hemendra Kothari Chairman | Sd/- K.R.V. Subrahmanian Director | | |
| | | | Sd/- Naganath Sundaresan* President & Chief Investment Officer | Sd/- Dhawal Dalal** Fund Manager | | |
| Mumbai, 19 June 2014 | Mumbai, 19 June 2014 | | Mumbai, 13 June 2014 | * Signed on June 11, 2014 ** Signed on June 05, 2014 | | |



| | | | DSP BlackRock 64 - 1 (DSPBRFMP - Se | 12M | DSP BlackRock 66 - (DSPBRFMP - S | 12M | DSP BlackRoc 68 - (DSPBRFMP - S | |
|----|-----------------------------------------------------------------------------------------------------------------------------------------|-------|-------------------------------------------|--------------------------|----------------------------------------|--------------------------|---------------------------------------|--------------------------|
| | | | Period ended 27.08.13 | Period ended 31.03.13 | Period ended 10.09.13 | Period ended 31.03.13 | Period ended 03.10.13 | Period ended 31.03.13 |
| | | | ₹ | ₹ | ₹ | ₹ | ₹ | ₹ |
| A. | Cashflow from Operating Activity | | | | | | | |
| | Net income as per Revenue Account | | 11,253,927 | 15,678,486 | 37,150,949 | 45,479,756 | 21,128,931 | 19,258,294 |
| | Add / (Less): Unrealised Appreciation reversed / (provided) | | 732 | (732) | 154,720 | (154,720) | - | - |
| | Add / (Less): Unrealised loss provided / (written back) | | (411,371) | 411,371 | (1,477,048) | 1,477,048 | (1,018,955) | 1,018,955 |
| | Operating Profit Before Working Capital Changes | | 10,843,288 | 16,089,125 | 35,828,621 | 46,802,084 | 20,109,976 | 20,277,249 |
| | Adjustments for:- | | | | | | | |
| | (Increase)/Decrease in Other Current Assets | | (90,209) | (476) | 138,334 | (414,091) | (124,010) | (3,648) |
| | (Increase)/Decrease in Investments | | 313,305,876 | (313,305,876) | 944,327,317 | (944,327,317) | 470,791,545 | (470,791,545) |
| | Increase/(Decrease) in Current Liabilities & Provisions | | 211,128 | 116,412 | 598,027 | 147,968 | 47,186 | 132,565 |
| | Net Cash Generated From / (used in) Operating Activities | (A) | 324,270,083 | (297,100,815) | 980,892,299 | (897,791,356) | 490,824,697 | (450,385,379) |
| B. | Cashflow from Financing Activities | | | | | | | |
| | Increase/(Decrease) in Unit Corpus | | - | 297,727,312 | - | 900,607,119 | - | 453,025,527 |
| | Dividend Paid during the year/period (including dividend tax paid) | | - | - | - | - | - | - |
| | Net Cash Used in Financing Activities | (B) | - | 297,727,312 | I | 900,607,119 | - | 453,025,527 |
| | Net Increase/(Decrease) in Cash & Cash Equivalents | (A+B) | 324,270,083 | 626,497 | 980,892,299 | 2,815,763 | 490,824,697 | 2,640,148 |
| | Cash and Cash Equivalents as at the beginning of the year / period | | 626,497 | - | 2,815,763 | - | 2,640,148 | - |
| | Cash and Cash Equivalents as at the close of the year/ period | | 324,896,580 | 626,497 | 983,708,062 | 2,815,763 | 493,464,845 | 2,640,148 |
| | Net Increase/(Decrease) in Cash & Cash Equivalents | | 324,270,083 | 626,497 | 980,892,299 | 2,815,763 | 490,824,697 | 2,640,148 |
| | Components of cash and cash equivalents | | | | | | | |
| | With Banks - in current account | | 387,265 | 327,092 | 783,819 | 320,719 | 392,503 | 344,707 |
| | Collateralised lending (reverse repurchase transactions) (Reverse Repo) / Collateralised Borrowing and Lending Obligations (CBLO) | | 324,509,315 | 299,405 | 982,924,243 | 2,495,044 | 493,072,342 | 2,295,441 |
| | | | 324,896,580 | 626,497 | 983,708,062 | 2,815,763 | 493,464,845 | 2,640,148 |

Note: The above cashflow statement has been prepared under the indirect method set out in Accounting Standard 3 - Cash Flow Statement, issued by the Institute of Chartered Accountants of India.

| For S. R. BATLIBOI & CO. LLP Chartered Accountants ICAI Firm Registration No: 301003E | For and on behalf of Board of DSP BlackRock Trustee Company Pri | vate Limited | For and on behalf of Board of DSP BlackRock Investment Managers Private Limite | | | | |
|---------------------------------------------------------------------------------------------|--------------------------------------------------------------------|------------------------------------------------|-----------------------------------------------------------------------------------|---------------------------------------------------------|--|--|--|
| Sd/- per Shrawan Jalan Partner Membership No.: 102102 | Sd/- Shitin D. Desai Chairman | Sd/- S. S. Thakur <i>Director</i> | Sd/- Hemendra Kothari Chairman | Sd/- K.R.V. Subrahmanian Director | | | |
| Wellibership No.: 102102 | | | Sd/- Naganath Sundaresan* President & Chief Investment Officer | Sd/- Dhawal Dalal** Fund Manager | | | |
| Mumbai, 19 June 2014 | Mumbai, 19 June 2014 | | Mumbai, 13 June 2014 | * Signed on June 11, 2014 ** Signed on June 05, 2014 | | | |



| | | 81 - | k FMP - Series 12M eries 81 - 12M) | DSP BlackRock 82 - (DSPBRFMP - S | | 84 - | k FMP - Series 12M eries 84 - 12M) |
|-----------------------------------------------------------------------------------------------------------------------------------------|-------|--------------------------|------------------------------------------|----------------------------------------|--------------------------|--------------------------|------------------------------------------|
| | | Period ended 12.12.13 | Period ended 31.03.13 | Period ended 19.12.13 | Period ended 31.03.13 | Period ended 20.02.14 | Period ended 31.03.13 |
| | | ₹ | ₹ | ₹ | ₹ | ₹ | ₹ |
| A. Cashflow from Operating Activity | | | | | | | |
| Net income as per Revenue Account | | 103,351,119 | 40,409,514 | 109,771,726 | 41,038,700 | 483,295,042 | 87,954,082 |
| Add / (Less): Unrealised Appreciation reversed / (provided) | | 854 | (854) | 100,023 | (100,023) | 20,749,035 | (20,749,035) |
| Add / (Less): Unrealised loss provided / (written back) | | (3,848,108) | 3,848,108 | (2,976,124) | 2,976,124 | - | - |
| Operating Profit Before Working Capital Changes | | 99,503,865 | 44,256,768 | 106,895,625 | 43,914,801 | 504,044,077 | 67,205,047 |
| Adjustments for:- | | | | | | | |
| (Increase)/Decrease in Other Current Assets | | 371 | (476) | 437,087 | (437,206) | (588,273) | (159) |
| (Increase)/Decrease in Investments | | (99,408,285) | (1,688,568,933) | (108,268,411) | (1,757,184,375) | 2,171,302,896 | (6,172,240,147) |
| Increase/(Decrease) in Current Liabilities & Provisions | | 134,330 | 279,702 | 8,068 | 154,493 | (991,327) | 1,577,384 |
| Net Cash Generated From / (used in) Operating Activities | (A) | 230,281 | (1,644,032,939) | (927,631) | (1,713,552,287) | 2,673,767,373 | (6,103,457,875) |
| B. Cashflow from Financing Activities | | | | | | | |
| Increase/(Decrease) in Unit Corpus | | - | 1,644,670,330 | - | 1,715,314,208 | - | 6,103,838,095 |
| Dividend Paid during the year/period (including dividend tax paid) | | - | - | - | - | - | - |
| Net Cash Used in Financing Activities | (B) | - | 1,644,670,330 | - | 1,715,314,208 | | 6,103,838,095 |
| Net Increase/(Decrease) in Cash & Cash Equivalents | (A+B) | 230,281 | 637,391 | (927,631) | 1,761,921 | 2,673,767,373 | 380,220 |
| Cash and Cash Equivalents as at the beginning of the year / period | | 637,391 | - | 1,761,921 | - | 380,220 | - |
| Cash and Cash Equivalents as at the close of the year/ period | | 867,672 | 637,391 | 834,290 | 1,761,921 | 2,674,147,593 | 380,220 |
| Net Increase/(Decrease) in Cash & Cash Equivalents | | 230,281 | 637,391 | (927,631) | 1,761,921 | 2,673,767,373 | 380,220 |
| Components of cash and cash equivalents | | | | | | | |
| With Banks - in current account | | 367,777 | 337,986 | 334,410 | 364,696 | 836,025 | 280,418 |
| Collateralised lending (reverse repurchase transactions) (Reverse Repo) / Collateralised Borrowing and Lending Obligations (CBLO) | | 499,895 | 299,405 | 499,880 | 1,397,225 | 2,673,311,568 | 99,802 |
| | | 867,672 | 637,391 | 834,290 | 1,761,921 | 2,674,147,593 | 380,220 |

Note: The above cashflow statement has been prepared under the indirect method set out in Accounting Standard 3 - Cash Flow Statement, issued by the Institute of Chartered Accountants of India.

As per our attached report of even date

Mumbai, 19 June 2014

| For S. R. BATLIBOI & CO. LLP Chartered Accountants ICAI Firm Registration No: 301003E | ts DSP BlackRock Trustee Company Private Limited Board of DSP BlackRock | | | ck Investment Managers Private Limited | | |
|---------------------------------------------------------------------------------------------|-------------------------------------------------------------------------|-----------------------------------------|----------------------------------------------------------------------|-------------------------------------------------------|--|--|
| SdI- per Shrawan Jalan Partner Membership No.: 102102 | Sd/- Shitin D. Desai Chairman | Sd/- S. S. Thakur Director | Sd/- Hemendra Kothari Chairman | Sd/- K.R.V. Subrahmanian <i>Director</i> | | |
| Wellioeiship No.: 102102 | | | Sd/- Naganath Sundaresan* President & Chief Investment Officer | Sd/- Dhawal Dalal** Fund Manager | | |

Mumbai, 19 June 2014

^{*} Signed on June 11, 2014 Mumbai, 13 June 2014

^{**} Signed on June 05, 2014



| | | | DSP BlackRoci 85 - (DSPBRFMP - S | 3M | 86 - | k FMP - Series 12M eries 86 - 12M) | 87 - | k FMP - Series 12M eries 87 - 12M) |
|----|-----------------------------------------------------------------------------------------------------------------------------------------|-------|----------------------------------------|--------------------------|--------------------------|------------------------------------------|--------------------------|------------------------------------------|
| | | | Period ended 15.05.13 | Period ended 31.03.13 | Period ended 03.03.14 | Period ended 31.03.13 | Period ended 10.03.14 | Period ended 31.03.13 |
| | | | ₹ | ₹ | ₹ | ₹ | ₹ | ₹ |
| A. | Cashflow from Operating Activity | | | | | | | |
| | Net income as per Revenue Account | | 2,406,027 | 2,643,815 | 383,599,226 | 52,607,734 | 463,707,943 | 53,268,310 |
| | Add / (Less): Unrealised Appreciation reversed / (provided) | | 96,311 | (96,311) | 13,618,794 | (13,618,794) | 16,785,796 | (16,785,796) |
| | Add / (Less): Unrealised loss provided / (written back) | | - | - | - | - | - | - |
| | Operating Profit Before Working Capital Changes | | 2,502,338 | 2,547,504 | 397,218,020 | 38,988,940 | 480,493,739 | 36,482,514 |
| | Adjustments for:- | | | | | | | |
| | (Increase)/Decrease in Other Current Assets | | (169) | (477) | (3,481,708) | (3,330) | (1,697,739) | (3,966) |
| | (Increase)/Decrease in Investments | | 390,854 | (230,448,040) | 4,414,730,859 | (4,659,638,146) | (472,834,061) | (5,525,158,946) |
| | Increase/(Decrease) in Current Liabilities & Provisions | | 90,136 | 31,250 | 631,622 | 683,168 | 976,550 | 640,880 |
| | Net Cash Generated From / (used in) Operating Activities | (A) | 2,983,159 | (227,869,763) | 4,809,098,793 | (4,619,969,368) | 6,938,489 | (5,488,039,518) |
| В. | Cashflow from Financing Activities | | | | | | | |
| | Increase/(Decrease) in Unit Corpus | | - | 228,458,771 | - | 4,622,369,985 | - | 5,490,915,686 |
| | Dividend Paid during the year/period (including dividend tax paid) | | - | - | - | - | - | - |
| | Net Cash Used in Financing Activities | (B) | - | 228,458,771 | - | 4,622,369,985 | - | 5,490,915,686 |
| | Net Increase/(Decrease) in Cash & Cash Equivalents | (A+B) | 2,983,159 | 589,008 | 4,809,098,793 | 2,400,617 | 6,938,489 | 2,876,168 |
| | Cash and Cash Equivalents as at the beginning of the year / period | | 589,008 | - | 2,400,617 | - | 2,876,168 | - |
| | Cash and Cash Equivalents as at the close of the year/period | | 3,572,167 | 589,008 | 4,811,499,410 | 2,400,617 | 9,814,657 | 2,876,168 |
| | Net Increase/(Decrease) in Cash & Cash Equivalents | | 2,983,159 | 589,008 | 4,809,098,793 | 2,400,617 | 6,938,489 | 2,876,168 |
| | Components of cash and cash equivalents | | | | | | | |
| | With Banks - in current account | | 272,812 | 289,603 | 1,297,335 | 304,780 | 316,778 | 381,124 |
| | Collateralised lending (reverse repurchase transactions) (Reverse Repo) / Collateralised Borrowing and Lending Obligations (CBLO) | | 3,299,355 | 299,405 | 4,810,202,075 | 2,095,837 | 9,497,879 | 2,495,044 |
| | | | 3,572,167 | 589,008 | 4,811,499,410 | 2,400,617 | 9,814,657 | 2,876,168 |

Note: The above cashflow statement has been prepared under the indirect method set out in Accounting Standard 3 - Cash Flow Statement, issued by the Institute of Chartered Accountants of India.

As per our attached report of even date

For S. R. BATLIBOI & CO. LLP For and on behalf of Board of For and on behalf of Chartered Accountants **DSP BlackRock Trustee Company Private Limited Board of DSP BlackRock Investment Managers Private Limited** ICAI Firm Registration No: 301003E Sd/-Sd/-Sd/-Sd/-S. S. Thakur per Shrawan Jalan Shitin D. Desai Hemendra Kothari K.R.V. Subrahmanian Chairman Director Chairman Director Partner Membership No.: 102102 Sd/-Sd/-Dhawal Dalal** Naganath Sundaresan* President & Chief Investment Officer Fund Manager

> * Signed on June 11, 2014 Mumbai, 13 June 2014

Mumbai, 19 June 2014

Mumbai, 19 June 2014

^{**} Signed on June 05, 2014



| | | | DSP BlackRock FMF (DSPBRFMP - Se | | DSP BlackRock FMI (DSPBRFMP - Sc | | DSP BlackRock FMP - Series 106 - 3M (DSPBRFMP - Series 106 - 3M) |
|----|-----------------------------------------------------------------------------------------------------------------------------------------|-------|-------------------------------------|--------------------------|-------------------------------------|--------------------------|------------------------------------------------------------------------------|
| | | | Period ended 24.03.14 | Period ended 31.03.13 | Period ended 27.03.14 | Period ended 31.03.13 | Period ended 05.11.13 |
| | | | ₹ | ₹ | ₹ | ₹ | ₹ |
| A. | Cashflow from Operating Activity | | | | | | |
| | Net income as per Revenue Account | | 271,358,997 | 7,877,632 | 146,604,626 | 2,012,795 | 87,485,555 |
| | Add / (Less): Unrealised Appreciation reversed / (provided) | | 1,221 | (1,221) | - | - | - |
| | Add / (Less): Unrealised loss provided / (written back) | | (741,637) | 741,637 | (322,281) | 322,281 | - |
| | Operating Profit Before Working Capital Changes | | 270,618,581 | 8,618,048 | 146,282,345 | 2,335,076 | 87,485,555 |
| | Adjustments for:- | | | | | | |
| | (Increase)/Decrease in Other Current Assets | | (3,394,322,621) | (317) | (1,841,100,919) | (29,892) | (134) |
| | (Increase)/Decrease in Investments | | 3,125,849,407 | (3,125,849,407) | 1,674,615,751 | (1,674,615,751) | (3,485,895,698) |
| | Increase/(Decrease) in Current Liabilities & Provisions | | 391,425 | 411,149 | 506,190 | 13,905 | 1,114,539 |
| | Net Cash Generated From / (used in) Operating Activities | (A) | 2,536,792 | (3,116,820,527) | (19,696,633) | (1,672,296,662) | (3,397,295,738) |
| B. | Cashflow from Financing Activities | | | | | | |
| | Increase/(Decrease) in Unit Corpus | | - | 3,117,497,154 | - | 1,693,116,827 | 3,398,309,231 |
| | Dividend Paid during the year/period (including dividend tax paid) | | - | - | - | - | - |
| | Net Cash Used in Financing Activities | (B) | - | 3,117,497,154 | - | 1,693,116,827 | 3,398,309,231 |
| | Net Increase/(Decrease) in Cash & Cash Equivalents | (A+B) | 2,536,792 | 676,627 | (19,696,633) | 20,820,165 | 1,013,493 |
| | Cash and Cash Equivalents as at the beginning of the year / period | | 676,627 | - | 20,820,165 | - | - |
| | Cash and Cash Equivalents as at the close of the year/ period | | 3,213,419 | 676,627 | 1,123,532 | 20,820,165 | 1,013,493 |
| | Net Increase/(Decrease) in Cash & Cash Equivalents | | 2,536,792 | 676,627 | (19,696,633) | 20,820,165 | 1,013,493 |
| | Components of cash and cash equivalents | | | | | | |
| | With Banks - in current account | | 314,126 | 477,023 | 323,715 | 1,357,628 | 313,627 |
| | Collateralised lending (reverse repurchase transactions) (Reverse Repo) / Collateralised Borrowing and Lending Obligations (CBLO) | | 2,899,293 | 199,604 | 799,817 | 19,462,537 | 699,866 |
| | | | 3,213,419 | 676,627 | 1,123,532 | 20,820,165 | 1,013,493 |

Note: The above cashflow statement has been prepared under the indirect method set out in Accounting Standard 3 - Cash Flow Statement, issued by the Institute of Chartered Accountants of India.

As per our attached report of even date

For S. R. BATLIBOI & CO. LLP Chartered Accountants ICAI Firm Registration No: 301003E

per Shrawan Jalan

Sd/-

Partner Membership No.: 102102 For and on behalf of Board of **DSP BlackRock Trustee Company Private Limited**

Chairman

Shitin D. Desai

S. S. Thakur Director


For and on behalf of **Board of DSP BlackRock Investment Managers Private Limited**

Sd/-

Hemendra Kothari K.R.V. Subrahmanian Chairman Director

Dhawal Dalal** Naganath Sundaresan* President & Chief Investment Officer Fund Manager

* Signed on June 11, 2014 Mumbai, 19 June 2014 Mumbai, 19 June 2014 Mumbai, 13 June 2014 ** Signed on June 05, 2014



| | | DSP BlackRock FMP - Series 112 - 3M (DSPBRFMP - Series 112 - 3M) | DSP BlackRock FMP - Series 114 - 3M (DSPBRFMP - Series 114 - 3M) | DSP BlackRock FMP - Series 116 - 3M (DSPBRFMP - Series 116 - 3M) |
|-----------------------------------------------------------------------------------------------------------------------------------------|-------|------------------------------------------------------------------------|------------------------------------------------------------------------|------------------------------------------------------------------------|
| | | Period ended 28.11.13 | Period ended 03.12.13 | Period ended 11.12.13 |
| | | ₹ | ₹ | ₹ |
| A. Cashflow from Operating Activity | | | | |
| Net income as per Revenue Account | | 86,127,518 | 57,030,940 | 11,297,294 |
| Add / (Less): Unrealised Appreciation reversed / (provided) | | - | - | - |
| Add / (Less): Unrealised loss provided / (written back) | | - | - | - |
| Operating Profit Before Working Capital Changes | | 86,127,518 | 57,030,940 | 11,297,294 |
| Adjustments for:- | | | | |
| (Increase)/Decrease in Other Current Assets | | (913) | (77) | (600) |
| (Increase)/Decrease in Investments | | (3,080,740,055) | (2,135,544,929) | (445,103,467) |
| Increase/(Decrease) in Current Liabilities & Provisions | | 695,990 | 192,047 | 20,834 |
| Net Cash Generated From / (used in) Operating Activities | (A) | (2,993,917,460) | (2,078,322,019) | (433,785,939) |
| B. Cashflow from Financing Activities | | | | |
| Increase/(Decrease) in Unit Corpus | | 2,998,500,793 | 2,079,073,548 | 437,195,607 |
| Dividend Paid during the year/period (including dividend tax paid) | | - | - | - |
| Net Cash Used in Financing Activities | (B) | 2,998,500,793 | 2,079,073,548 | 437,195,607 |
| Net Increase/(Decrease) in Cash & Cash Equivalents | (A+B) | 4,583,333 | 751,529 | 3,409,668 |
| Cash and Cash Equivalents as at the beginning of the year / period | | - | - | - |
| Cash and Cash Equivalents as at the close of the year/period | | 4,583,333 | 751,529 | 3,409,668 |
| Net Increase/(Decrease) in Cash & Cash Equivalents | | 4,583,333 | 751,529 | 3,409,668 |
| Components of cash and cash equivalents | | | | |
| With Banks - in current account | | 284,246 | 351,606 | 410,268 |
| Collateralised lending (reverse repurchase transactions) (Reverse Repo) / Collateralised Borrowing and Lending Obligations (CBLO) | | 4,299,087 | 399,923 | 2,999,400 |
| | | 4,583,333 | 751,529 | 3,409,668 |

Note: The above cashflow statement has been prepared under the indirect method set out in Accounting Standard 3 - Cash Flow Statement, issued by the Institute of Chartered Accountants of India.

| For S. R. BATLIBOI & CO. LLP Chartered Accountants ICAI Firm Registration No: 301003E | For and on behalf of Board of DSP BlackRock Trustee Company Pri | vate Limited | For and on behalf of Board of DSP BlackRock Investment Mai | nagers Private Limited |
|---------------------------------------------------------------------------------------------|--------------------------------------------------------------------|------------------------------------------------|----------------------------------------------------------------------|---------------------------------------------------------|
| Sd/- per Shrawan Jalan Partner Membership No.: 102102 | Sd/- Shitin D. Desai Chairman | Sd/- S. S. Thakur <i>Director</i> | Sd/- Hemendra Kothari Chairman | Sd/- K.R.V. Subrahmanian Director |
| | | | Sd/- Naganath Sundaresan* President & Chief Investment Officer | Sd/- Dhawal Dalal** Fund Manager |
| Mumbai, 19 June 2014 | Mumbai, 19 June 2014 | | Mumbai, 13 June 2014 | * Signed on June 11, 2014 ** Signed on June 05, 2014 |



| | | DSP | BRFTP - S1 - 3 | 24M | DSP | BRFTP - S2 - | 24M | DSP | BRFTP - S3 - | 24M |
|------------------|------------------------------------------------------------------------------------------------------------------------|----------------|-----------------|-----------------|-------------------|-----------------|-----------------|-------------------|----------------|----------------|
| | | As at 25.11.13 | As at 31.03.13 | As at 31.03.12 | As at 04.12.13 | As at 31.03.13 | As at 31.03.12 | As at 17.12.13 | As at 31.03.13 | As at 31.03.12 |
| | | Regular | Regular | Regular | Regular | Regular | Regular | Regular | Regular | Regular |
| a. | Net assets value, at the end of the | | | | | | | | | |
| | period | 40.0000 | | | 44.0054 | | . 40 2222 | | | |
| | G | 12.0038 | * 11.3645 | * 10.3865 | 11.9861 | * 11.3128 | * 10.3333 | 11.9640 | * 11.2572 | * 10.2786 |
| | QD | NA 10.0000 | NA + 44 2645 | NA + 40 2005 | NA 10.0000 | NA + 44 2420 | NA * 40.2222 | NA 40.0000 | NA + 11 2572 | NA |
| * D | D Perfect to computed NAV | 10.0000 | * 11.3645 | * 10.3865 | 10.0000 | * 11.3128 | * 10.3333 | 10.0000 | * 11.2572 | * 10.2786 |
| ^ К b. | Refers to computed NAV Gross Income | | | | | | | | | |
| D. | (i) Income other than profit on sale of investments | 0.7033 | 1.0727 | 0.4006 | 0.7238 | 1.0743 | 0.3581 | 0.7477 | 1.0621 | 0.3094 |
| | (ii) Income from profit / (loss) on inter scheme sales/transfer of investment | - | (0.0002) | (0.0001) | - | (0.0001) | 0.0002 | - | 0.0000 | 0.0019 |
| | (iii) Income from profit / (loss) on sale of investment to third party | 0.0012 | 0.0000 | 0.0000 | - | 0.0000 | 0.0000 | 0.0057 | 0.0000 | 0.0022 |
| | (iv) Transfer to revenue account from past years' reserve | 0.0011 | 0.0000 | 0.0000 | 0.0067 | 0.0000 | 0.0000 | 0.0140 | 0.0017 | 0.0000 |
| c. | Aggregate of expenses, writeoff, amortisation and charges (excluding change in unrealised depreciation in investments) | 0.0663 | 0.0857 | 0.0217 | 0.0573 | 0.0906 | 0.0223 | 0.0606 | 0.0852 | 0.0191 |
| d. | Net Income (excluding change in unrealised depreciation in investments) | 0.6393 | 0.9868 | 0.3788 | 0.6732 | 0.9836 | 0.3360 | 0.7068 | 0.9786 | 0.2944 |
| e. | Unrealised appreciation / (depreciation) in value of investments | - | (0.0011) | 0.0077 | - | (0.0067) | (0.0027) | - | (0.0140) | (0.0157) |
| f. | Redemption Price: | | | | | | | | | |
| | Highest Price | | | | | | | | | |
| | G | 12.0038 | 11.3569 | 10.3840 | 11.9861 | 11.3053 | 10.3307 | 11.9640 | 11.2495 | 10.2761 |
| | QD | NA | NA | NA | NA | NA | NA | NA | NA | NA |
| | D | 11.9954 | 11.3569 | 10.3840 | 11.9773 | 11.3053 | 10.3307 | 11.9562 | 11.2495 | 10.2761 |
| | Lowest Price | | | | | | | | | |
| | G | 11.3696 | 10.3940 | 10.0095 | 11.3179 | 10.3407 | 10.0172 | 11.2622 | 10.2861 | 10.0127 |
| | QD | NA | NA | NA | NA | NA | NA | NA | NA | NA |
| | D | 10.0000 | 10.3940 | 10.0095 | 10.0000 | 10.3407 | 10.0172 | 10.0000 | 10.2861 | 10.0127 |
| | Purchase Price: Highest Price | | | | | | | | | |
| | G G | 12.0038 | 11.3569 | 10.3840 | 11.9861 | 11.3053 | 10.3307 | 11.9640 | 11.2495 | 10.2761 |
| | QD | 12.0036 NA | NA | NA | NA | NA | 10.3307 NA | NA | NA | NA |
| | D | 11.9954 | 11.3569 | 10.3840 | 11.9773 | 11.3053 | 10.3307 | 11.9562 | 11.2495 | 10.2761 |
| | Lowest Price | 11.5551 | 11.5505 | 10.5010 | 11.5775 | 11.5055 | 10.5507 | 11.5502 | 11.2155 | 10.2701 |
| | G | 11.3696 | 10.3940 | 10.0095 | 11.3179 | 10.3407 | 10.0172 | 11.2622 | 10.2861 | 10.0127 |
| | QD | NA | NA | NA | NA | NA | NA | NA | NA | NA |
| | D | 10.0000 | 10.3940 | 10.0095 | 10.0000 | 10.3407 | 10.0172 | 10.0000 | 10.2861 | 10.0127 |
| | Price Earning Ratio | | | | | | | | | |
| | Non-annualised | 18.78 | 11.53 | 27.42 | 17.80 | 11.55 | 31.00 | 16.93 | 11.50 | 36.89 |
| | Annualised | 12.29 | 23.09 | 10.22 | 12.10 | 23.13 | 10.11 | 12.10 | 14.91 | 10.92 |
| g. | Ratio of expenses to average daily net assets by percentage * | 0.87% | 0.79% | 0.57% | 0.73% | 0.84% | 0.66% | 0.73% | 0.79% | 0.64% |
| h. | · · · · | 6.04% | 9.85% | 3.97% | 6.23% | 9.86% | 3.27% | 6.50% | 9.74% | 2.93% |

⁽¹⁾ G- Growth, QD- Quarterly Dividend, D- Dividend

⁽²⁾ The per unit calculations are based on the number of units outstanding at the end of the financial year/period.

⁽³⁾ Since Schemes are listed but not traded on Stock Exchange as on Maturity date, P/E ratio has been computed considering the NAV of Maturity date.

Income ratio are absolute numbers and expense ratios are annualised.



| | | nsp | BRFTP - S5 - | 191/1 | DSE | BRFTP - S6 - | 2414 | DCDRDE | DSPBRFMP - Series 37 | | | |
|-----|-------------------------------------------------------------------------------------------|----------|--------------|-----------|----------|--------------|-----------|----------------------|----------------------|-----------|--|--|
| | | As at | As at | As at | As at | As at | As at | As at | As at | As at | | |
| | | 17.07.13 | 31.03.13 | 31.03.12 | 03.02.14 | 31.03.13 | 31.03.12 | 08.04.13 | 31.03.13 | 31.03.12 | | |
| | | Regular | Regular | Regular | Regular | Regular | Regular | Regular | Regular | Regular | | |
| a. | Net assets value, at the end of the period | | | | | | | | | | | |
| | G | 11.4106 | * 11.1512 | * 10.1807 | 11.9119 | * 11.1651 | * 10.1421 | 11.1115 | * 11.0860 | * 10.0826 | | |
| | QD | NA | NA | NA | NA | NA | NA | NA | NA | NA | | |
| | D | 11.3106 | * 11.1512 | * 10.1807 | 10.0000 | * 11.1651 | * 10.1421 | 11.0115 | * 11.0860 | * 10.0826 | | |
| * R | efers to computed NAV | | | | | | | | | | | |
| b. | Gross Income | | | | | | | | | | | |
| | (i) Income other than profit on sale of investments | 0.2967 | 1.0148 | 0.1896 | 0.8665 | 1.0222 | 0.1606 | 0.0089 | 1.0359 | 0.0534 | | |
| | (ii) Income from profit / (loss) on inter scheme sales/transfer of investment | - | (0.0001) | 0.0000 | - | 0.0001 | 0.0000 | - | 0.0302 | (0.0003) | | |
| | (iii) Income from profit / (loss) on sale of investment to third party | (0.0133) | 0.0000 | 0.0226 | 0.0045 | 0.0000 | 0.0227 | 0.0210 | (0.0098) | 0.0152 | | |
| | (iv) Transfer to revenue account from past years' reserve | 0.0227 | 0.0008 | 0.0000 | 0.0114 | 0.0261 | 0.0000 | 0.0002 | 0.0000 | 0.0000 | | |
| c. | Aggregate of expenses, writeoff, amortisation and charges (excluding change in unrealised | 0.0466 | 0.0451 | 0.0081 | 0.1357 | 0.0254 | 0.0037 | 0.0029 | 0.0392 | 0.0009 | | |
| | depreciation in investments) | | | | | | | | | | | |
| d. | unrealised depreciation in investments) | 0.2595 | 0.9704 | 0.2041 | 0.7467 | 1.0230 | 0.1796 | 0.0272 | 1.0171 | 0.0674 | | |
| e. | Unrealised appreciation / (depreciation) in value of investments | - | (0.0227) | (0.0235) | - | (0.0114) | (0.0375) | - | 0.0015 | 0.0151 | | |
| f. | Redemption Price: | | | | | | | | | | | |
| | Highest Price | | | | | | | | | | | |
| | G | 11.4290 | 11.1429 | 10.1786 | 11.9490 | 11.1573 | 10.1395 | 11.1115 | 11.0904 | 10.0801 | | |
| | QD | NA | NA | NA | NA | NA | NA | NA | NA | NA | | |
| | D | 11.4290 | 11.1429 | 10.1786 | 11.9490 | 11.1573 | 10.1395 | 11.1035 | 11.0904 | 10.0801 | | |
| | Lowest Price | | | | | | | | | | | |
| | G | 11.1567 | 10.1879 | 10.0136 | 11.1703 | 10.1498 | 10.0159 | 11.0971 | 10.0959 | 10.0173 | | |
| | QD | NA | NA | NA | NA | NA | NA | NA | NA | NA | | |
| | D | 11.1567 | 10.1879 | 10.0136 | 10.0000 | 10.1498 | 10.0159 | 11.0115 | 10.0959 | 10.0173 | | |
| | Purchase Price: | | | | | | | | | | | |
| | Highest Price | | | | | | | | | | | |
| | G | 11.4290 | 11.1429 | 10.1786 | 11.9490 | 11.1573 | 10.1395 | 11.1115 | 11.0904 | 10.0801 | | |
| | QD | NA | NA | NA | NA | NA | NA | NA | NA | NA | | |
| | D | 11.4290 | 11.1429 | 10.1786 | 11.9490 | 11.1573 | 10.1395 | 11.1035 | 11.0904 | 10.0801 | | |
| | Lowest Price | | | | | | | | | | | |
| | G | 11.1567 | 10.1879 | 10.0136 | 11.1703 | 10.1498 | 10.0159 | 11.0971 | 10.0959 | 10.0173 | | |
| | QD | NA | NA | NA | NA | NA | NA | NA | NA | NA | | |
| | D | 11.1567 | 10.1879 | 10.0136 | 10.0000 | 10.1498 | 10.0159 | 11.0115 | 10.0959 | 10.0173 | | |
| | Price Earning Ratio | ==: | | | | | | · · · · - | | | | |
| | Non-annualised | 43.99 | 11.49 | 56.34 | 15.95 | 10.91 | 71.37 | 408.51 | 10.90 | 149.37 | | |
| | Annualised | 13.02 | 13.88 | 11.73 | 13.50 | 12.77 | 12.12 | 8.95 | 11.59 | 9.41 | | |
| g. | Ratio of expenses to average daily net assets by percentage * | 1.39% | 0.42% | 0.38% | 1.39% | 0.24% | 0.21% | 1.20% | 0.37% | 0.14% | | |
| h. | • • • • • • • • • • • • • • • • • • • • | 2.51% | 9.29% | 1.87% | 7.54% | 9.50% | 1.45% | 0.27% | 9.95% | 0.83% | | |

⁽¹⁾ G- Growth, QD- Quarterly Dividend, D- Dividend

 ⁽²⁾ The per unit calculations are based on the number of units outstanding at the end of the financial year/period.
 (3) Since Schemes are listed but not traded on Stock Exchange as on Maturity date, P/E ratio has been computed considering the NAV of Maturity date.

Income ratio are absolute numbers and expense ratios are annualised.



| | | DSP | BRFTP - S7 - | 24M | DSPBRF | MP - Series 38 | 3 - 12.5M | DSPBRF | DSPBRFMP - Series 41 | |
|-----|-----------------------------------------------------------------------------------------------------------------------------------------------------------------------------------------------------------------------|---------------|---------------|---------------|----------|----------------|---------------|----------|----------------------|-----------|
| | | As at | As at | As at | As at | As at | As at | As at | As at | As at |
| | | 18.03.14 | 31.03.13 | 31.03.12 | 08.04.13 | 31.03.13 | 31.03.12 | 08.04.13 | 31.03.13 | 31.03.12 |
| a. | Net assets value, at the end of the | Regular | Regular | Regular | Regular | Regular | Regular | Regular | Regular | Regular |
| a. | period | | | | | | | | | |
| | G | 12.0041 | * 11.0347 | * 10.0540 | 11.1160 | * 11.0890 | * 10.0537 | 11.0623 | * 11.0354 | * 10.0224 |
| | QD | NA | NA | NA | NA | NA | NA | NA | NA | NA |
| | D | 10.0000 | * 11.0347 | * 10.0540 | 11.0160 | * 11.0890 | * 10.0537 | 10.9623 | * 11.0354 | * 10.0224 |
| * R | Refers to computed NAV | | | | | | | | | |
| b. | Gross Income | | | | | | | | | |
| | (i) Income other than profit on sale of investments | 0.9895 | 1.0403 | 0.0574 | 0.0113 | 1.0600 | 0.0148 | 0.0107 | 1.0428 | 0.0195 |
| | (ii) Income from profit / (loss) on inter scheme sales/transfer of investment | (0.0004) | (0.0002) | 0.0000 | - | 0.0242 | 0.0000 | - | 0.0105 | 0.0000 |
| | (iii) Income from profit / (loss) on sale of investment to third party | 0.0135 | 0.0000 | 0.0072 | 0.0172 | (0.0045) | 0.0361 | 0.0165 | (0.0063) | 0.0038 |
| | (iv) Transfer to revenue account from past years' reserve | 0.0090 | 0.0000 | 0.0000 | 0.0032 | 0.0000 | 0.0000 | 0.0020 | 0.0000 | 0.0000 |
| c. | Aggregate of expenses, writeoff, amortisation and charges (excluding change in unrealised depreciation in investments) | 0.0422 | 0.0582 | 0.0028 | 0.0032 | 0.0394 | 0.0005 | 0.0016 | 0.0331 | 0.0004 |
| d. | Net Income (excluding change in unrealised depreciation in investments) | 0.9694 | 0.9819 | 0.0618 | 0.0285 | 1.0403 | 0.0504 | 0.0276 | 1.0139 | 0.0229 |
| e. | Unrealised appreciation / (depreciation) in value of investments | - | (0.0090) | (0.0079) | - | (0.0018) | 0.0032 | - | (0.0012) | (0.0005) |
| f. | Redemption Price: | | | | | | | | | |
| | Highest Price | | | | | | | | | |
| | G | 12.0041 | 11.0273 | 10.0515 | 11.1160 | 11.0819 | 10.0511 | 11.0623 | 11.0313 | 10.0199 |
| | QD | NA | NA | NA | NA | NA | NA | NA | NA | NA |
| | D | 11.9726 | 11.0273 | 10.0515 | 11.1086 | 11.0819 | 10.0511 | 11.0538 | 11.0313 | 10.0199 |
| | Lowest Price | 44.0007 | | 400454 | 44 4006 | 40.0570 | 40.000 | 440455 | 40.0055 | 400470 |
| | G | 11.0397 | 10.0614 | 10.0154 | 11.1006 | 10.0670 | 10.0098 | 11.0455 | 10.0355 | 10.0173 |
| | QD D | NA 10.0000 | NA 10.0614 | NA 10.0154 | NA | NA 10.0670 | NA 10.0000 | NA | NA 10.03FF | NA |
| | Purchase Price: | 10.0000 | 10.0614 | 10.0154 | 11.0160 | 10.0670 | 10.0098 | 10.9623 | 10.0355 | 10.0173 |
| | Highest Price | | | | | | | | | |
| | G | 12.0041 | 11.0273 | 10.0515 | 11.1160 | 11.0819 | 10.0511 | 11.0623 | 11.0313 | 10.0199 |
| | QD | NA | NA NA | NA NA | NA | NA NA | NA | NA | NA NA | NA |
| | D | 11.9726 | 11.0273 | 10.0515 | 11.1086 | 11.0819 | 10.0511 | 11.0538 | 11.0313 | 10.0199 |
| | Lowest Price | | | | | | | | | |
| | G | 11.0397 | 10.0614 | 10.0154 | 11.1006 | 10.0670 | 10.0098 | 11.0455 | 10.0355 | 10.0173 |
| | QD | NA | NA | NA | NA | NA | NA | NA | NA | NA |
| | D | 10.0000 | 10.0614 | 10.0154 | 11.0160 | 10.0670 | 10.0098 | 10.9623 | 10.0355 | 10.0173 |
| | Price Earning Ratio | | | | | | | | | |
| | Non-annualised | 12.38 | 11.25 | 186.18 | 391.41 | 10.69 | 199.08 | 399.36 | 10.90 | 447.43 |
| | Annualised | 11.94 | 11.87 | 10.20 | 8.58 | 11.19 | 9.27 | 8.75 | 11.05 | 6.13 |
| g. | Ratio of expenses to average daily net assets by percentage * | 0.38% | 0.55% | 0.51% | 1.33% | 0.37% | 0.11% | 0.64% | 0.31% | 0.27% |
| h. | Ratio of gross income to average daily net assets by percentage (excluding transfer to revenue account from past years' reserve but including unrealised appreciation / depreciation on investments).* | 8.74% | 9.80% | 0.55% | 0.26% | 10.15% | 0.54% | 0.25% | 9.90% | 0.23% |

⁽¹⁾ G- Growth, QD- Quarterly Dividend, D- Dividend

⁽²⁾ The per unit calculations are based on the number of units outstanding at the end of the financial year/period.

⁽³⁾ Since Schemes are listed but not traded on Stock Exchange as on Maturity date, P/E ratio has been computed considering the NAV of Maturity date.

Income ratio are absolute numbers and expense ratios are annualised.



| | | DSPBRI | MP - Series 4 | 13 - 12M | | P - Series 44 2M | | - Series 47 2M | | ' - Series 48 2M |
|-----|-----------------------------------------------------------------------------------------------------------------------------------------------------------------------------------------------------------------------|----------------|----------------|----------------|----------------|---------------------|----------------|-------------------|----------------|---------------------|
| | | As at 08.04.13 | As at 31.03.13 | As at 31.03.12 | As at 11.04.13 | As at 31.03.13 | As at 29.04.13 | As at 31.03.13 | As at 20.05.13 | As at 31.03.13 |
| | | Regular | Regular | Regular | Regular | Regular | Regular | Regular | Regular | Regular |
| a. | Net assets value, at the end of the | | | | | | | | | |
| | period | | | | | | | | | |
| | G | 11.0535 | * 11.0303 | * 10.0052 | 10.9967 | * 10.9734 | 10.9782 | * 10.9047 | 10.9837 | * 10.8605 |
| | QD | NA | NA | NA | NA | NA | NA | NA | NA | NA |
| | D | 10.9535 | * 11.0303 | * 10.0052 | 10.8967 | * 10.9734 | 10.8782 | * 10.9047 | 10.8837 | * 10.8605 |
| * F | lefers to computed NAV | | | | | | | | | |
| b. | Gross Income | | | | | | | | | |
| | (i) Income other than profit on sale of investments | 0.0125 | 1.0174 | 0.0104 | 0.0278 | 0.9890 | 0.0610 | 0.9095 | 0.1297 | 0.8667 |
| | (ii) Income from profit / (loss) on inter scheme sales/transfer of investment | - | 0.0100 | 0.0000 | - | 0.0000 | - | 0.0000 | - | 0.0000 |
| | (iii) Income from profit / (loss) on sale of investment to third party | 0.0125 | 0.0015 | 0.0000 | 0.0036 | 0.0065 | 0.0185 | 0.0079 | 0.0079 | 0.0111 |
| | (iv) Transfer to revenue account from past years' reserve | 0.0024 | 0.0028 | 0.0000 | - | 0.0000 | 0.0027 | 0.0000 | - | 0.0000 |
| c. | Aggregate of expenses, writeoff, amortisation and charges (excluding change in unrealised depreciation in investments) | 0.0035 | 0.0074 | 0.0000 | 0.0076 | 0.0226 | 0.0085 | 0.0102 | 0.0118 | 0.0200 |
| d. | Net Income (excluding change in unrealised depreciation in investments) | 0.0239 | 1.0243 | 0.0104 | 0.0238 | 0.9729 | 0.0737 | 0.9072 | 0.1258 | 0.8578 |
| e. | Unrealised appreciation / (depreciation) in value of investments | - | (0.0017) | (0.0052) | - | 0.0005 | - | (0.0026) | - | 0.0026 |
| f. | Redemption Price: | | | | | | | | | |
| | Highest Price | | | | | | | | | |
| | G | 11.0535 | 11.0116 | 0.0000 | 10.9977 | 10.9655 | 10.9782 | 10.8852 | 10.9844 | 10.8526 |
| İ | QD | NA | NA | NA | NA | NA | NA | NA | NA | NA |
| | D | 11.0467 | 11.0116 | 0.0000 | 10.9977 | 10.9655 | 10.9768 | 10.8852 | 10.9844 | 10.8526 |
| | Lowest Price | | | | | | | | | |
| | G | 11.0392 | 10.0184 | 0.0000 | 10.9787 | 10.0174 | 10.9111 | 10.0140 | 10.8675 | 10.0115 |
| | QD | NA | NA | NA | NA | NA | NA | NA | NA | NA |
| | D | 10.9535 | 10.0184 | 0.0000 | 10.8967 | 10.0174 | 10.8782 | 10.0140 | 10.8675 | 10.0115 |
| | Purchase Price: | 10.3333 | 10.0.0. | 0.000 | 10.0507 | 10.0171 | 10.0702 | 10.01.10 | | 10.01.15 |
| | Highest Price | | | | | | | | | |
| | G | 11.0535 | 11.0116 | 0.0000 | 10.9977 | 10.9655 | 10.9782 | 10.8852 | 10.9844 | 10.8526 |
| | QD | NA | NA | NA | NA | NA | NA | NA | NA | NA |
| | D D | | | | | | | | | |
| | = | 11.0467 | 11.0116 | 0.0000 | 10.9977 | 10.9655 | 10.9768 | 10.8852 | 10.9844 | 10.8526 |
| | Lowest Price | 44.0202 | 40.0404 | 0.0000 | 40.0707 | 40.0474 | 10.0111 | 40.0440 | 40.0675 | 40.0445 |
| | G | 11.0392 | 10.0184 | 0.0000 | 10.9787 | 10.0174 | 10.9111 | 10.0140 | 10.8675 | 10.0115 |
| | QD | NA | NA | NA | NA | NA | NA | NA | NA | NA |
| | D | 10.9535 | 10.0184 | 0.0000 | 10.8967 | 10.0174 | 10.8782 | 10.0140 | 10.8675 | 10.0115 |
| | Price Earning Ratio | | | | | | | | | |
| | Non-annualised | 462.49 | 10.77 | 1,924.07 | 462.05 | 11.28 | 148.96 | 12.06 | 87.31 | 12.66 |
| | Annualised | 10.14 | 10.83 | 10.54 | 13.92 | 11.00 | 11.84 | 11.20 | 11.96 | 11.10 |
| g. | Ratio of expenses to average daily net assets by percentage * | 1.46% | 0.07% | 0.02% | 2.28% | 0.22% | 0.98% | 0.11% | 0.79% | 0.22% |
| h. | Ratio of gross income to average daily net assets by percentage (excluding transfer to revenue account from past years' reserve but including unrealised appreciation / depreciation on investments).* | 0.23% | 9.74% | 0.05% | 0.29% | 9.47% | 0.73% | 8.74% | 1.26% | 8.42% |

⁽¹⁾ G- Growth, QD- Quarterly Dividend, D- Dividend

 ⁽²⁾ The per unit calculations are based on the number of units outstanding at the end of the financial year/period.
 (3) Since Schemes are listed but not traded on Stock Exchange as on Maturity date, P/E ratio has been computed considering the NAV of Maturity date.

Income ratio are absolute numbers and expense ratios are annualised.



| | | | IP - Series 12M | - | IP - Series 12M | | IP - Series 12M | | IP - Series 12M | | IP - Series 12M |
|---------|--------------------------------------------------------------------------------------------------------------------------------------------------------------------------------------------------------|----------------|--------------------|----------------|--------------------|----------------|--------------------|----------------|--------------------|----------------|--------------------|
| | | As at 06.06.13 | As at 31.03.13 | As at 20.06.13 | As at 31.03.13 | As at 24.06.13 | As at 31.03.13 | As at 01.07.13 | As at 31.03.13 | As at 08.07.13 | As at 31.03.13 |
| <u></u> | | Regular | Regular |
| a. | Net assets value, at the end of the period | | | | | | | | | | |
| | G | 10.9859 | * 10.8131 | 10.9402 | * 10.7470 | 10.9427 | * 10.7314 | 10.9555 | * 10.7183 | 10.9377 | * 10.6821 |
| | QD | NA | NA NA | NA | NA | NA | NA NA | NA | NA | NA | NA |
| | D | 10.8859 | * 10.8131 | 10.8402 | * 10.7470 | 10.8427 | * 10.7314 | 10.8555 | * 10.7183 | 10.8377 | * 10.6821 |
| * R | Refers to computed NAV | | | | | | | | | | |
| b. | Gross Income | | | | | | | | | | |
| | (i) Income other than profit on sale of investments | 0.1728 | 0.8073 | 0.1926 | 0.7531 | 0.2168 | 0.7370 | 0.2291 | 0.7283 | 0.2194 | 0.6662 |
| | (ii) Income from profit / (loss) on inter scheme sales/transfer of investment | - | 0.0000 | - | 0.0000 | - | 0.0000 | - | 0.0000 | - | 0.0000 |
| | (iii) Income from profit / (loss) on sale of investment to third party | 0.0074 | 0.0107 | 0.0188 | 0.0079 | 0.0062 | 0.0123 | 0.0120 | 0.0058 | 0.0418 | 0.0197 |
| | (iv) Transfer to revenue account from past years' reserve | 0.0013 | 0.0000 | - | 0.0000 | 0.0003 | 0.0000 | 0.0029 | 0.0000 | 0.0077 | 0.0000 |
| c. | Aggregate of expenses, writeoff, amortisation and charges (excluding change in unrealised depreciation in investments) | 0.0087 | 0.0037 | 0.0178 | 0.0144 | 0.0120 | 0.0176 | 0.0069 | 0.0129 | 0.0059 | 0.0035 |
| d. | Net Income (excluding change in unrealised depreciation in investments) | 0.1728 | 0.8143 | 0.1936 | 0.7466 | 0.2113 | 0.7317 | 0.2371 | 0.7212 | 0.2630 | 0.6824 |
| e. | Unrealised appreciation / (depreciation) in value of investments | - | (0.0013) | - | 0.0004 | - | (0.0002) | - | (0.0029) | - | (0.0003) |
| f. | Redemption Price: | | | | | | | | | | |
| | Highest Price | | | | | | | | | | |
| | G | 10.9877 | 10.7903 | 10.9514 | 10.7394 | 10.9427 | 10.7239 | 10.9555 | 10.7105 | 10.9377 | 10.6650 |
| | QD | NA | NA 40.7000 | NA 10.0514 | NA 10.7304 | NA 10.0110 | NA 40.7220 | NA 10.0500 | NA 10.7105 | NA 10.0316 | NA 10.6650 |
| | D Lowest Price | 10.9877 | 10.7903 | 10.9514 | 10.7394 | 10.9418 | 10.7239 | 10.9508 | 10.7105 | 10.9316 | 10.6650 |
| | G G | 10.8184 | 10.0144 | 10.7521 | 10.0140 | 10.7366 | 10.0137 | 10.7234 | 10.0156 | 10.6876 | 10.0073 |
| | QD | NA | NA |
| | D | 10.8184 | 10.0144 | 10.7521 | 10.0140 | 10.7366 | 10.0137 | 10.7234 | 10.0156 | 10.6876 | 10.0073 |
| | Purchase Price: | 10.0101 | 10.0111 | 10.7321 | 10.0110 | 10.7500 | 10.0137 | 10.7251 | 10.0150 | 10.0070 | 10.0075 |
| | Highest Price | | | | | | | | | | |
| | G | 10.9877 | 10.7903 | 10.9514 | 10.7394 | 10.9427 | 10.7239 | 10.9555 | 10.7105 | 10.9377 | 10.6650 |
| | QD | NA | NA |
| | D | 10.9877 | 10.7903 | 10.9514 | 10.7394 | 10.9418 | 10.7239 | 10.9508 | 10.7105 | 10.9316 | 10.6650 |
| | Lowest Price | | | | | | | | | | |
| | G | 10.8184 | 10.0144 | 10.7521 | 10.0140 | 10.7366 | 10.0137 | 10.7234 | 10.0156 | 10.6876 | 10.0073 |
| | QD | NA | NA |
| | D | 10.8184 | 10.0144 | 10.7521 | 10.0140 | 10.7366 | 10.0137 | 10.7234 | 10.0156 | 10.6876 | 10.0073 |
| | Price Earning Ratio | | | | | | | | | | |
| | Non-annualised | 63.58 | 13.30 | 56.51 | 14.39 | 51.79 | 14.67 | 46.19 | 14.92 | 41.59 | 15.83 |
| | Annualised | 11.67 | 10.93 | 12.54 | 11.28 | 12.06 | 11.38 | 11.64 | 11.32 | 11.28 | 11.67 |
| g. | Ratio of expenses to average daily net assets by percentage * | 0.44% | 0.04% | 0.74% | 0.18% | 0.48% | 0.22% | 0.25% | 0.16% | 0.20% | 0.05% |
| h. | Ratio of gross income to average daily net assets by percentage (excluding transfer to revenue account from past years' reserve but including unrealised appreciation / depreciation on investments).* | 1.65% | 7.83% | 1.95% | 7.32% | 2.06% | 7.21% | 2.22% | 7.04% | 2.41% | 6.62% |

⁽¹⁾ G- Growth, QD- Quarterly Dividend, D- Dividend

⁽²⁾ The per unit calculations are based on the number of units outstanding at the end of the financial year/period.

⁽³⁾ Since Schemes are listed but not traded on Stock Exchange as on Maturity date, P/E ratio has been computed considering the NAV of Maturity date.

Income ratio are absolute numbers and expense ratios are annualised.



| | | DSPBRFMP - Series DSPBRFMP - Series DSPBRFMP - Series DSPBRFMP - Series DSPBRFMP - Series DSPBRFMP - Series DSPBRFMP - Series DSPBRFMP - Series DSPBRFMP - Series DSPBRFMP - Series DSPBRFMP - Series DSPBRFMP - Series DSPBRFMP - Series DSPBRFMP - Series DSPBRFMP - Series DSPBRFMP - Series DSPBRFMP - Series DSPBRFMP - Series DSPBRFMP - Series DSPBRFMP - Series DSPBRFMP - Series DSPBRFMP - Series DSPBRFMP - Series DSPBRFMP - Series DSPBRFMP - Series DSPBRFMP - Series DSPBRFMP - Series DSPBRFMP - Series DSPBRFMP - Series DSPBRFMP - Series DSPBRFMP - Series DSPBRFMP - Series DSPBRFMP - Series DSPBRFMP - Series DSPBRFMP - Series DSPBRFMP - Series DSPBRFMP - Series DSPBRFMP - Series DSPBRFMP - Series DSPBRFMP - Series DSPBRFMP - Series DSPBRFMP - Series DSPBRFMP - Series DSPBRFMP - Series DSPBRFMP - Series DSPBRFMP - Series DSPBRFMP - Series DSPBRFMP - Series DSPBRFMP - Series DSPBRFMP - Series DSPBRFMP - Series DSPBRFMP - Series DSPBRFMP - Series DSPBRFMP - Series DSPBRFMP - Series DSPBRFMP - Series DSPBRFMP - Series DSPBRFMP - Series DSPBRFMP - Series DSPBRFMP - Series DSPBRFMP - Series DSPBRFMP - Series DSPBRFMP - Series DSPBRFMP - Series DSPBRFMP - Series DSPBRFMP - Series DSPBRFMP - Series DSPBRFMP - Series DSPBRFMP - Series DSPBRFMP - Series DSPBRFMP - Series DSPBRFMP - Series DSPBRFMP - Series DSPBRFMP - Series DSPBRFMP - Series DSPBRFMP - Series DSPBRFMP - Series DSPBRFMP - Series DSPBRFMP - Series DSPBRFMP - Series DSPBRFMP - Series DSPBRFMP - Series DSPBRFMP - Series DSPBRFMP - Series DSPBRFMP - Series DSPBRFMP - Series DSPBRFMP - Series DSPBRFMP - Series DSPBRFMP - Series DSPBRFMP - Series DSPBRFMP - Series DSPBRFMP - Series DSPBRFMP - Series DSPBRFMP - Series DSPBRFMP - Series DSPBRFMP - Series DSPBRFMP - Series DSPBRFMP - Series DSPBRFMP - Series DSPBRFMP - Series DSPBRFMP - Series DSPBRFMP - Series DSPBRFMP - Series DSPBRFMP - Series DSPBRFMP - Series DSPBRFMP - Series DSPBRFMP - Series DSPBRFMP - Series DSPBRFMP - Series DSPBRFMP - Series DSPBRFMP - Series DSPBRFMP - Series DSPBRFMP - Series DSPBRFMP - S | | | | | | | | | | | | |
|---------------|------------------------------------------------------------------------------------------------------------------------------------------------------------------------------------------------------|--------------------------------------------------------------------------------------------------------------------------------------------------------------------------------------------------------------------------------------------------------------------------------------------------------------------------------------------------------------------------------------------------------------------------------------------------------------------------------------------------------------------------------------------------------------------------------------------------------------------------------------------------------------------------------------------------------------------------------------------------------------------------------------------------------------------------------------------------------------------------------------------------------------------------------------------------------------------------------------------------------------------------------------------------------------------------------------------------------------------------------------------------------------------------------------------------------------------------------------------------------------------------------------------------------------------------------------------------------------------------------------------------------------------------------------------------------------------------------------------------------------------------------------------------------------------------------------------------------------------------------------------------------------------------------------------------------------------------------------------------------------------------------------------------------------------------------------------------------------------------------------------------------------------------------------------------------------------------------------------------------------------------------------------------------------------------------------------------------------------------------|--------------------|-------------------|--------------------|---------|--------------------|----------------|--------------------|-------------------|--------------------|-------------------|--------------------|--|
| | | | IP - Series 12M | | IP - Series 12M | | IP - Series 12M | 1 | IP - Series 12M | 1 | IP - Series 12M | | IP - Series 12M | |
| | | As at 25.07.13 | | As at 08.08.13 | As at 31.03.13 | | As at 31.03.13 | As at 27.08.13 | As at 31.03.13 | As at 10.09.13 | As at 31.03.13 | As at 03.10.13 | As at 31.03.13 | |
| \sqsubseteq | | Regular | Regular | Regular | Regular | Regular | Regular | Regular | Regular | Regular | Regular | Regular | Regular | |
| a. | Net assets value, at the end of the period | | | | | | | | | | | | | |
| | G | 10.9148 | *10.6188 | 10.9256 | *10.5894 | 10.9046 | *10.5479 | 10.9046 | *10.5266 | 10.9175 | *10.5050 | 10.8915 | *10.4251 | |
| | QD | NA | NA | NA | NA | NA | NA | NA | NA | NA | NA | NA | NA | |
| | D | 10.8148 | *10.6188 | 10.8256 | *10.5894 | 10.8046 | *10.5479 | 10.8046 | *10.5266 | 10.8175 | *10.5050 | 10.7915 | *10.4251 | |
| * R | efers to computed NAV | | | | | | | | | | | | | |
| b. | Gross Income | | | | | | | | | | | | | |
| | (i) Income other than profit on sale of investments | 0.2930 | 0.6319 | 0.3308 | 0.5969 | 0.3406 | 0.5524 | 0.3657 | 0.5472 | 0.4060 | 0.5128 | 0.4559 | 0.4532 | |
| | (ii) Income from profit / (loss) on inter scheme sales/transfer of investment | - | 0.0000 | - | 0.0000 | - | 0.0000 | - | 0.0000 | - | 0.0000 | - | 0.0002 | |
| | (iii) Income from profit / (loss) on sale of investment to third party | - | 0.0117 | 0.0049 | 0.0098 | 0.0178 | 0.0205 | 0.0148 | 0.0059 | 0.0045 | 0.0095 | - | 0.0029 | |
| | (iv) Transfer to revenue account from past years' reserve | 0.0111 | 0.0000 | 0.0135 | 0.0000 | 0.0136 | 0.0000 | 0.0138 | 0.0000 | 0.0164 | 0.0000 | 0.0225 | 0.0000 | |
| c. | Aggregate of expenses, writeoff, amortisation and charges (excluding change in unrealised depreciation in investments) | 0.0081 | 0.0137 | 0.0129 | 0.0037 | 0.0153 | 0.0114 | 0.0163 | 0.0126 | 0.0126 | 0.0026 | 0.0120 | 0.0087 | |
| d. | Net Income (excluding change in unrealised depreciation in investments) | 0.2960 | 0.6299 | 0.3363 | 0.6030 | 0.3567 | 0.5615 | 0.3780 | 0.5405 | 0.4143 | 0.5197 | 0.4664 | 0.4476 | |
| e. | Unrealised appreciation / (depreciation) in value of investments | - | (0.0111) | - | (0.0135) | - | (0.0136) | - | (0.0138) | - | (0.0147) | - | (0.0225) | |
| f. | Redemption Price: | | | | | | | | | | | | | |
| | Highest Price | | | | | | | | | | | | | |
| | G | 10.9148 | 10.6113 | 10.9256 | 10.5731 | 10.9046 | 10.5404 | 10.9046 | 10.5193 | 10.9175 | 10.4923 | 10.8915 | 10.4186 | |
| | QD | NA | NA | NA | NA | NA | NA | NA | NA | NA | NA | NA | NA | |
| | D | 10.9111 | 10.6113 | 10.9120 | 10.5731 | 10.8967 | 10.5404 | 10.9013 | 10.5193 | 10.9102 | 10.4923 | 10.8864 | 10.4186 | |
| | Lowest Price | | | | | | | | | | | | | |
| | G | 10.6239 | 10.0136 | 10.5944 | 10.0100 | 10.5529 | 10.0169 | 10.5316 | 10.0128 | 10.5100 | 10.0142 | 10.4297 | 10.0174 | |
| | QD | NA | NA | NA | NA | NA | NA | NA | NA | NA | NA | NA | NA | |
| | D | 10.6239 | 10.0136 | 10.5944 | 10.0100 | 10.5529 | 10.0169 | 10.5316 | 10.0128 | 10.5100 | 10.0142 | 10.4297 | 10.0174 | |
| | Purchase Price: | | | | | | | | | | | | | |
| | Highest Price | | | | | | | | | | | | | |
| | G | 10.9148 | 10.6113 | 10.9256 | 10.5731 | 10.9046 | 10.5404 | 10.9046 | 10.5193 | 10.9175 | 10.4923 | 10.8915 | 10.4186 | |
| | QD | NA | NA | NA | NA | NA | NA | NA | NA | NA | NA | NA | NA | |
| | D | 10.9111 | 10.6113 | 10.9120 | 10.5731 | 10.8967 | 10.5404 | 10.9013 | 10.5193 | 10.9102 | 10.4923 | 10.8864 | 10.4186 | |
| | Lowest Price | | | | | | | | | | | | | |
| | G | 10.6239 | 10.0136 | 10.5944 | 10.0100 | 10.5529 | 10.0169 | 10.5316 | 10.0128 | 10.5100 | 10.0142 | 10.4297 | 10.0174 | |
| | QD | NA | NA | NA | NA | NA | NA | NA | NA | NA | NA | NA | NA | |
| | D | 10.6239 | 10.0136 | 10.5944 | 10.0100 | 10.5529 | 10.0169 | 10.5316 | 10.0128 | 10.5100 | 10.0142 | 10.4297 | 10.0174 | |
| | Price Earning Ratio | | | | | | | | | | | | | |
| | Non-annualised | 36.87 | 17.16 | 32.50 | 17.97 | 30.57 | 19.25 | 28.85 | 19.99 | 26.36 | 20.87 | 23.35 | 24.52 | |
| | Annualised | 11.72 | 11.80 | 11.57 | 11.72 | 11.81 | 11.97 | 11.78 | 12.05 | 11.77 | 11.95 | 11.90 | 12.50 | |
| g. | Ratio of expenses to average daily net assets by percentage * | 0.24% | 0.19% | 0.34% | 0.06% | 0.37% | 0.18% | 0.37% | 0.21% | 0.26% | 0.05% | 0.22% | 0.17% | |
| h. | tatio of gross income to average daily let assets by percentage (excluding ransfer to revenue account from past years' reserve but including unrealised appreciation / depreciation on nvestments).* | | 6.13% | 3.12% | 5.76% | 3.34% | 5.43% | 3.55% | 5.25% | 3.83% | 4.95% | 4.28% | 4.24% | |

⁽¹⁾ G- Growth, QD- Quarterly Dividend, D- Dividend

 ⁽²⁾ The per unit calculations are based on the number of units outstanding at the end of the financial year/period.
 (3) Since Schemes are listed but not traded on Stock Exchange as on Maturity date, P/E ratio has been computed considering the NAV of Maturity date.

Income ratio are absolute numbers and expense ratios are annualised.



| | | | - Series 81 - | | - Series 82 - 2M | | DSPBRFMP - S | Series 84 - 12M | | | | | | | |
|-----|-----------------------------------------------------------------------------------------------------------------------------------------------------------------------------------------------------------------------|--------------------|--------------------|--------------------|---------------------|--------------------|--------------------|--------------------|--------------------|--------|--|--------|--|-----|-----|
| | | As at 12.12.13 | As at 31.03.13 | As at 19.12.13 | As at 31.03.13 | | at 2.14 | | at 3.13 | | | | | | |
| | | Regular | Regular | Regular | Regular | Regular | Direct | Regular | Direct | | | | | | |
| a. | Net assets value, at the end of the | | | | | | | | | | | | | | |
| | period G | 10.8741 | * 10.2457 | 10.8792 | * 10.2392 | 10.9299 | 10.9401 | * 10.1434 | * 10.1446 | | | | | | |
| | QD | 10.8741 | * 10.2457 | 10.8792 | * 10.2392 | 10.8299 | 10.9401 | * 10.1434 | * 10.1446 | | | | | | |
| | D | 10.7741 | * 10.2457 | 10.7792 | * 10.2392 | 10.8299 | 10.8401 | * 10.1434 | * 10.1446 | | | | | | |
| * R | efers to computed NAV | 10.7741 | 10.2437 | 10.7732 | 10.2332 | 10.0233 | 10.0401 | 10.1434 | 10.1440 | | | | | | |
| b. | Gross Income | | | | | | | | | | | | | | |
| J. | Income other than profit on sale of investments | 0.6082 | 0.2701 | 0.6300 | 0.2486 | 0.8 | 399 | 0.1 | 022 | | | | | | |
| | (ii) Income from profit / (loss) on inter scheme sales/transfer of investment | - | 0.0000 | - | 0.0000 | (0.0 | 001) | 0.0 | 000 | | | | | | |
| | (iii) Income from profit / (loss) on sale of investment to third party | 0.0068 | 0.0030 | 0.0049 | 0.0087 | 0.0 | 088 | 0.0 | 111 | | | | | | |
| | (iv) Transfer to revenue account from past years' reserve | 0.0234 | 0.0000 | 0.0174 | 0.0000 | | - | 0.0 | 000 | | | | | | |
| c. | Aggregate of expenses, writeoff, amortisation and charges (excluding change in unrealised depreciation in investments) | 0.0100 | 0.0040 | 0.0117 | 0.0013 | 0.0229 | | 0.0229 | | 0.0229 | | 0.0229 | | 0.0 | 032 |
| d. | Net Income (excluding change in unrealised depreciation in investments) | 0.6284 | 0.2691 | 0.6406 | 0.2560 | 0.8 | 257 | 0.1 | 101 | | | | | | |
| e. | Unrealised appreciation / (depreciation) in value of investments | - | (0.0234) | - | (0.0168) | | - | 0.0 | 340 | | | | | | |
| f. | Redemption Price: | | | | | | | | | | | | | | |
| | Highest Price | | | | | | | | | | | | | | |
| | G | 10.8741 | 10.2388 | 10.8792 | 10.2287 | 10.9299 | 10.9401 | 10.1368 | 10.1378 | | | | | | |
| | QD | 10.8715 | 10.2388 | 10.8748 | 10.2287 | 10.9209 | 10.9318 | 10.1368 | 10.1378 | | | | | | |
| | D | 10.8715 | 10.2388 | 10.8748 | 10.2287 | 10.9209 | 10.9318 | 10.1368 | 10.1378 | | | | | | |
| | Lowest Price | | | | | | | | | | | | | | |
| | G | 10.2504 | 10.0092 | 10.2438 | 10.0123 | 10.1479 | 10.1491 | 10.0142 | 10.0142 | | | | | | |
| | QD - | 10.2504 | 10.0092 | 10.2438 | 10.0123 | 10.1479 | 10.1491 | 10.0142 | 10.0142 | | | | | | |
| | D | 10.2504 | 10.0092 | 10.2438 | 10.0123 | 10.1479 | 10.1491 | 10.0142 | 10.0142 | | | | | | |
| | Purchase Price: | | | | | | | | | | | | | | |
| | Highest Price | 10.0741 | 10.2200 | 10.0703 | 10 2207 | 10.0200 | 10.0401 | 10.1260 | 10 1270 | | | | | | |
| | G QD | 10.8741 10.8715 | 10.2388 10.2388 | 10.8792 10.8748 | 10.2287 10.2287 | 10.9299 10.9209 | 10.9401 10.9318 | 10.1368 10.1368 | 10.1378 10.1378 | | | | | | |
| | QD D | 10.8715 | 10.2388 | 10.8748 | 10.2287 | 10.9209 | 10.9318 | 10.1368 | 10.1378 | | | | | | |
| | Lowest Price | 10.0/13 | 10.2366 | 10.0740 | 10.2207 | 10.3203 | 010.5010 | 10.1300 | 10.13/0 | | | | | | |
| | G | 10.2504 | 10.0092 | 10.2438 | 10.0123 | 10.1479 | 10.1491 | 10.0142 | 10.0142 | | | | | | |
| | QD | 10.2504 | 10.0092 | 10.2438 | 10.0123 | 10.1479 | 10.1491 | 10.0142 | 10.0142 | | | | | | |
| | D | 10.2504 | 10.0092 | 10.2438 | 10.0123 | 10.1479 | 10.1491 | 10.0142 | 10.0142 | | | | | | |
| | Price Earning Ratio | | | | | | | | | | | | | | |
| | Non-annualised | 17.30 | 41.70 | 16.99 | 42.90 | 13.24 | 13.25 | 92.13 | 92.14 | | | | | | |
| | Annualised | 12.14 | 12.68 | 12.24 | 12.22 | 11.82 | 11.83 | 10.60 | 10.60 | | | | | | |
| g. | Ratio of expenses to average daily net assets by percentage * | 0.14% | 0.13% | 0.15% | 0.05% | 0.30% | 0.21% | 0.35% | 0.24% | | | | | | |
| h. | Ratio of gross income to average daily net assets by percentage (excluding transfer to revenue account from past years' reserve but including unrealised appreciation / depreciation on investments).* | 5.83% | 2.47% | 6.03% | 2.38% | 8.0 | 7% | 1.4 | 6% | | | | | | |

⁽¹⁾ G- Growth, QD- Quarterly Dividend, D- Dividend

⁽²⁾ The per unit calculations are based on the number of units outstanding at the end of the financial year/period.

⁽³⁾ Since Schemes are listed but not traded on Stock Exchange as on Maturity date, P/E ratio has been computed considering the NAV of Maturity date.

Income ratio are absolute numbers and expense ratios are annualised.



| | | | DSPBRFMP - S | Series 85 - 3M | | | DSPBRFMP - S | - Series 86 - 12M | | | | |
|-----|--------------------------------------------------------------------------------------------------------------------------------------------------------------------------------------------------------|---------|--------------|----------------|-----------|-----------------|--------------|-------------------|-----------|--|--|--|
| | | As | at | 1 | at | | at | 1 | at | | | |
| | | 15.0 | | 31.0 | | 03.0 | | | 3.13 | | | |
| a. | Net assets value, at the end of the | Regular | Direct | Regular | Direct | Regular | Direct | Regular | Direct | | | |
| ļ | period | | | | | | | | | | | |
| | G | 10.2207 | 10.2219 | * 10.1154 | * 10.1165 | 10.9402 | 10.9453 | * 10.1135 | * 10.1139 | | | |
| | QD | 10.0000 | 10.0000 | * 10.1154 | * 10.1165 | 10.8402 | 10.8453 | * 10.1135 | * 10.1139 | | | |
| | D | 10.0000 | 10.0000 | * 10.1154 | * 10.1165 | 10.8402 | 10.8453 | * 10.1135 | * 10.1139 | | | |
| * R | efers to computed NAV | | | | | | | | | | | |
| b. | Gross Income | | | | | | | | | | | |
| | (i) Income other than profit on sale of investments | 0.1 | 135 | 0.10 | 014 | 0.8 | 681 | 0.0 | 770 | | | |
| | (ii) Income from profit / (loss) on inter scheme sales/transfer of investment | - | - | 0.00 | 000 | | - | (0.0 | 003) | | | |
| | (iii) Income from profit / (loss) on sale of investment to third party | 0.00 | 027 | 0.0 | 118 | 0.0 | 009 | 0.0 | 089 | | | |
| | (iv) Transfer to revenue account from past years' reserve | - | - | 0.00 | 000 | | - | 0.0 | 000 | | | |
| c. | Aggregate of expenses, writeoff, amortisation and charges (excluding change in unrealised depreciation in investments) | 0.00 | 066 | 0.00 | 017 | 0.0 | 096 | 0.0 | 013 | | | |
| d. | Net Income (excluding change in unrealised depreciation in investments) | 0.10 | 096 | 0.1 | 115 | 0.8 | 594 | 0.0 | 843 | | | |
| e. | Unrealised appreciation / (depreciation) in value of investments | - | - | 0.00 | 042 | | - | 0.0 | 295 | | | |
| f. | Redemption Price: | | | | | | | | | | | |
| | Highest Price | | | | | | | | | | | |
| | G | 10.2207 | 10.2226 | 10.1067 | 10.1077 | 10.9402 | 10.9453 | 10.1068 | 10.1071 | | | |
| | QD | 10.2203 | 10.2226 | 10.1067 | 10.1077 | 10.9270 | 10.9325 | 10.1068 | 10.1071 | | | |
| | D | 10.2203 | 10.2226 | 10.1067 | 10.1077 | 10.9270 | 10.9325 | 10.1068 | 10.1071 | | | |
| | Lowest Price | | | | | | | | | | | |
| | G | 10.1215 | 10.1227 | 10.0150 | 10.0150 | 10.1180 10.1185 | | 10.0087 | 10.0087 | | | |
| | QD | 10.0000 | 10.0000 | 10.0150 | 10.0150 | 10.1180 | 10.1185 | 10.0087 | 10.0087 | | | |
| | D | 10.0000 | 10.0000 | 10.0150 | 10.0150 | 10.1180 10.1185 | | 10.0087 | 10.0087 | | | |
| | Purchase Price: | | | | | | | | | | | |
| | Highest Price | | | | | | | | | | | |
| | G | 10.2207 | 10.2226 | 10.1067 | 10.1077 | 10.9402 | 10.9453 | 10.1068 | 10.1071 | | | |
| | QD | 10.2203 | 10.2226 | 10.1067 | 10.1077 | 10.9270 | 10.9325 | 10.1068 | 10.1071 | | | |
| | D | 10.2203 | 10.2226 | 10.1067 | 10.1077 | 10.9270 | 10.9325 | 10.1068 | 10.1071 | | | |
| | Lowest Price | 40.4045 | 40 4007 | 40.0450 | 40.0450 | | | 40.0007 | 40.000 | | | |
| | G | 10.1215 | 10.1227 | 10.0150 | 10.0150 | 10.1180 | 10.1185 | 10.0087 | 10.0087 | | | |
| | QD | 10.0000 | 10.0000 | 10.0150 | 10.0150 | 10.1180 | 10.1185 | 10.0087 | 10.0087 | | | |
| | D Duine Forming Botio | 10.0000 | 10.0000 | 10.0150 | 10.0150 | 10.1180 | 10.1185 | 10.0087 | 10.0087 | | | |
| | Price Earning Ratio Non-annualised | 02.24 | 02.25 | 00.73 | 00.72 | 12 72 | 1274 | 110.07 | 110.00 | | | |
| | | 93.34 | 93.35 | 90.72 9.94 | 90.73 | 12.73 | 12.74 | 119.97 | 119.98 | | | |
| g. | Annualised 11.51 11.51 Ratio of expenses to average daily net 0.5307 | | | 9.94 | 9.94 | 11.75 | 11.76 | 10.52 | 10.52 | | | |
| Ĺ | assets by percentage * | 0.53% | 0.52% | 0.19% | 0.09% | 0.13% | 0.08% | 0.19% | 0.14% | | | |
| h. | Ratio of gross income to average daily net assets by percentage (excluding transfer to revenue account from past years' reserve but including unrealised appreciation / depreciation on investments).* | 1.1 | 4% | 1.1 | 7% | 8.2 | 8% | 1.1 | 4% | | | |

⁽¹⁾ G- Growth, QD- Quarterly Dividend, D- Dividend

⁽²⁾ The per unit calculations are based on the number of units outstanding at the end of the financial year/period.

⁽³⁾ Since Schemes are listed but not traded on Stock Exchange as on Maturity date, P/E ratio has been computed considering the NAV of Maturity date.

^{*} Income ratio are absolute numbers and expense ratios are annualised.



| | | | DSPBRFMP - S | eries 87 - 12M | | | DSPBRFMP - S | eries 90 - 12M | | |
|-----------------------------------------------------------------------------------------------------------------------------------------------------------------------------------------------------------|---------------------------------------------------------------------------------------------------------------------------------|--------------------|--------------------|--------------------|--------------------|--------------------|--------------|--------------------|--------------|--|
| | | | at | | at | | at | | at | |
| | | | 3.14 | | 3.13 | | 3.14 | | 3.13 | |
| a. | Net assets value, at the end of the | Regular | Direct | Regular | Direct | Regular | Direct | Regular | Direct | |
| a. | period | | | | | | | | | |
| | G | 10.9351 | 10.9450 | * 10.0966 | * 10.0972 | 10.8870 | 10.8971 | * 10.0251 | * 10.0253 | |
| | QD | 10.8351 | 10.8450 | * 10.0966 | * 10.0972 | 10.0000 | - | * 10.0251 | - | |
| | D | 10.8351 | 10.8450 | * 10.0966 | * 10.0972 | 10.0000 | 10.0000 | * 10.0251 | * 10.0253 | |
| * R | efers to computed NAV | | | | | | | | | |
| b. | Gross Income | | | | | | | | | |
| | (i) Income other than profit on sale of investments | 0.8 | 784 | 0.0 | 562 | 0.8 | 644 | 0.0 | 249 | |
| | (ii) Income from profit / (loss) on inter scheme sales/transfer of investment | 0.0 | 000 | 0.0 | 000 | | - | 0.0 | 000 | |
| | (iii) Income from profit / (loss) on sale of investment to third party | 0.0 | 055 | 0.0 | 110 | 0.0 | 103 | 0.0 | 030 | |
| | (iv) Transfer to revenue account from past years' reserve | | - | 0.0 | 000 | 0.0 | 024 | 0.0 | 000 | |
| c. | Aggregate of expenses, writeoff, amortisation and charges (excluding change in unrealised depreciation in investments) | 0.0 | 088 | 0.0 | 008 | 0.0 | 066 | 0.0003 | | |
| d. | Net Income (excluding change in unrealised depreciation in investments) | 0.8751 | | 0.0 | 664 | 0.8 | 705 | 0.0 | 276 | |
| e. | Unrealised appreciation / (depreciation) in value of investments | | - | 0.0306 | | | - | (0.0) | 024) | |
| f. | Redemption Price: | | | | | | | | | |
| | Highest Price | | | | | | | | | |
| | G | 10.9351 | 10.9450 | 10.0899 | 10.0904 | 10.8870 | 10.8971 | 10.0185 | 10.0186 | |
| | QD | 10.9229 | 10.9338 | 10.0899 | 10.0904 | 10.8739 | - | 10.0185 | - | |
| | D | 10.9229 | 10.9338 | 10.0899 10.0904 | | 10.8739 10.8847 | | 10.0185 | 10.0186 | |
| | Lowest Price | | | | | 40,000 | | | | |
| | G | 10.1011 | 10.1018 | 10.0092 | 10.0092 | 10.0295 10.0298 | | 10.0145 | 10.0146 | |
| | QD | 10.1011 | 10.1018 | 10.0092 | 10.0092 | 10.0000 - | | 10.0145 | - | |
| | D | 10.1011 | 10.1018 | 10.0092 | 10.0092 | 10.0000 10.0000 | | 10.0145 | 10.0146 | |
| | Purchase Price: | | | | | | | | | |
| | Highest Price | 10.0251 | 10.0450 | 10.0000 | 10.0004 | 10.0070 | 10.0071 | 10.0105 | 10.0106 | |
| | G | 10.9351 | 10.9450 | 10.0899 | 10.0904 | 10.8870 | 10.8971 | 10.0185 | 10.0186 | |
| | QD D | 10.9229 10.9229 | 10.9338 10.9338 | 10.0899 10.0899 | 10.0904 10.0904 | 10.8739 10.8739 | - 10.8847 | 10.0185 10.0185 | - 10.0186 | |
| | Lowest Price | 10.9229 | 10.9556 | 10.0699 | 10.0904 | 10.6739 | 10.0047 | 10.0165 | 10.0166 | |
| | G | 10.1011 | 10.1018 | 10.0092 | 10.0092 | 10.0295 | 10.0298 | 10.0145 | 10.0146 | |
| | QD | 10.1011 | 10.1018 | 10.0092 | 10.0092 | 10.0295 | 10.0230 | 10.0145 | 10.0140 | |
| | D | 10.1011 | 10.1018 | 10.0092 | 10.0092 | 10.0000 | 10.0000 | 10.0145 | - 10.0146 | |
| | Price Earning Ratio | 10.1011 | 10.7010 | 10.5052 | 10.0052 | 10.0000 | 10.0000 | 10.0175 | 10.0170 | |
| | Non-annualised | 12.50 | 12.51 | 152.06 | 152.07 | 12.51 | 12.52 | 396.25 | 396.26 | |
| | Annualised | 11.78 | 11.79 | 10.41 | 10.42 | 12.27 | 12.28 | 10.86 | 10.86 | |
| g. | Ratio of expenses to average daily net assets by percentage * | 0.15% | 0.06% | 0.18% | 0.09% | 0.14% | 0.05% | 0.19% | 0.09% | |
| h. Ratio of gross income to average daily net assets by percentage (excluding transfer to revenue account from past years' reserve but including unrealised appreciation / depreciation on investments).* | | 0.9 | 7% | 8.3 | 9% | 0.26% | | | | |

⁽¹⁾ G- Growth, QD- Quarterly Dividend, D- Dividend

⁽²⁾ The per unit calculations are based on the number of units outstanding at the end of the financial year/period.

⁽³⁾ Since Schemes are listed but not traded on Stock Exchange as on Maturity date, P/E ratio has been computed considering the NAV of Maturity date.

Income ratio are absolute numbers and expense ratios are annualised.



| | | | DSPBRFMP - S | eries 94 - 12M | | | - Series 106 BM | DSPBRFMP - Series 112 - 3M | | | |
|-----|-----------------------------------------------------------------------------------------------------------------------------------------------------------------------------------------------------------------------|----------------------|--------------|----------------|------------------------|----------|--------------------|-------------------------------|------------|---------|--|
| | | | at 3.14 | | at 3.13 | | at 1.13 | As 28.1 | at 1.13 | | |
| | | Regular | Direct | Regular | Direct | Regular | Direct | Regular | Direct | | |
| a. | Net assets value, at the end of the | | | | | | | | | | |
| | period | 10.9607 | 10.0700 | * 10.0110 | * 10 0110 | 10.2571 | 10 2504 | 10 2066 | 10 2070 | | |
| | G | 10.8697 | 10.8798 | * 10.0118 | * 10.0119 | 10.2571 | 10.2584 | 10.2866 | 10.2879 | | |
| | QD D | 10 0000 | 10.0000 | * 10.0110 | * 10.0119 * 10.0119 | 10.0000 | 10.0000 | 10.0000 | 10.0000 | | |
| , , | = | 10.0000 | 10.0000 | * 10.0118 | ^ 10.0119 | 10.0000 | 10.0000 | 10.0000 | 10.0000 | 10.0000 | |
| * K | efers to computed NAV | | | | | | | | | | |
| b. | Gross Income | | | | | | | | | | |
| | (i) Income other than profit on sale of investments | 0.8 | 686 | 0.0 | 112 | 0.2 | 628 | 0.29 | 934 | | |
| | (ii) Income from profit / (loss) on inter scheme sales/transfer of investment | | - | 0.0 | 000 | | - | | - | | |
| | (iii) Income from profit / (loss) on sale of investment to third party | 0.0 | 067 | 0.0 | 027 | 0.0 | 026 | 0.0 | 025 | | |
| | (iv) Transfer to revenue account from past years' reserve | 0.0 | 019 | 0.0 | 000 | | - | | - | | |
| c. | Aggregate of expenses, writeoff, amortisation and charges (excluding change in unrealised depreciation in investments) | 0.0 | 113 | 0.0 | 001 | 0.0 | 080 | 0.0086 | | | |
| d. | Net Income (excluding change in unrealised depreciation in investments) | 0.8659 | | 0.0 | 138 | 0.2 | 574 | 0.2 | 873 | | |
| e. | Unrealised appreciation / (depreciation) in value of investments | - | | (0.0) | 019) | | - | | - | | |
| f. | Redemption Price: | | | | | | | | | | |
| | Highest Price | | | | | | | | | | |
| | G | 10.8697 | 10.8798 | 10.0051 | 10.0052 | 10.2571 | 10.2584 | 10.2866 | 10.2879 | | |
| | QD | - | 10.8765 | - | 10.0052 | 10.2449 | 10.2461 | 10.2835 | 10.2848 | | |
| | D | 10.8656 | 10.8765 | 10.0051 | 10.0052 | 10.2449 | 10.2461 | 10.2835 | 10.2848 | | |
| | Lowest Price | | | | | 10.21.13 | | 10.2000 | | | |
| | G | 10.0148 | 10.0150 | 10.0051 | 10.0052 | 10.0088 | 10.0089 | 10.0264 | 10.0264 | | |
| | QD | - | 10.0000 | - | 10.0052 | 10.0000 | 10.0000 | 10.0000 | 10.0000 | | |
| | D | 10.0000 | 10.0000 | 10.0051 | 10.0052 | 10.0000 | 10.0000 | 10.0000 | 10.0000 | | |
| | Purchase Price: | | | 10.0051 | | | | | | | |
| | Highest Price | | | | | | | | | | |
| | G | 10.8697 | 10.8798 | 10.0051 | 10.0052 | 10.2571 | 10.2584 | 10.2866 | 10.2879 | | |
| | QD | - | 10.8765 | - | 10.0052 | 10.2449 | 10.2461 | 10.2835 | 10.2848 | | |
| | D | 10.8656 | 10.8765 | 10.0051 | 10.0052 | 10.2449 | 10.2461 | 10.2835 | 10.2848 | | |
| | Lowest Price | | | | | | | | | | |
| | G | 10.0148 | 10.0150 | 10.0051 | 10.0052 | 10.0088 | 10.0089 | 10.0264 | 10.0264 | | |
| | QD | - | 10.0000 | - | 10.0052 | 10.0000 | 10.0000 | 10.0000 | 10.0000 | | |
| | D | 10.0000 | 10.0000 | 10.0051 | 10.0052 | 10.0000 | 10.0000 | 10.0000 | 10.0000 | | |
| | Price Earning Ratio | | | | | | | | | | |
| | Non-annualised | 12.55 | 12.56 | 841.33 | 841.34 | 39.85 | 39.85 | 35.82 | 35.82 | | |
| | Annualised | nualised 12.42 12.43 | | 13.83 | | 9.83 | 9.83 | 8.93 | 8.93 | | |
| g. | Ratio of expenses to average daily net assets by percentage * | 0.18% | 0.09% | 0.14% | 0.04% | 0.34% | 0.29% | 0.37% | 0.32% | | |
| h. | Ratio of gross income to average daily net assets by percentage (excluding transfer to revenue account from past years' reserve but including unrealised appreciation / depreciation on investments).* | 8.41% | | 0.1 | 2% | 2.6 | 2% | 2.91% | | | |

⁽¹⁾ G- Growth, QD- Quarterly Dividend, D- Dividend

 ⁽²⁾ The per unit calculations are based on the number of units outstanding at the end of the financial year/period.
 (3) Since Schemes are listed but not traded on Stock Exchange as on Maturity date, P/E ratio has been computed considering the NAV of Maturity date.

Income ratio are absolute numbers and expense ratios are annualised.



| | DSPBRFMP - S | eries 114 - 3M | DSPBRFMP - Seri | es 116 - 3M | | | | |
|----------------------------------------------------------------------------------------------------------------------------------------------------------------------------------------------------------|--------------|----------------|------------------|-------------|--|--|--|--|
| | As 03.1 | | As at 11.12.1 | | | | | |
| | Regular | Direct | Regular | Direct | | | | |
| . Net assets value, at the end of the | | | 3.7 | | | | | |
| period | | | | | | | | |
| G | 10.2737 | 10.2749 | 10.2581 | 10.2593 | | | | |
| QD | 10.0000 | 10.0000 | 10.0000 | 10.0000 | | | | |
| D | 10.0000 | 10.0000 | 10.0000 | 10.0000 | | | | |
| Refers to computed NAV | | | | | | | | |
| Gross Income | | | | | | | | |
| (i) Income other than profit on sale of investments | 0.26 | 528 | 0.262 | I | | | | |
| (ii) Income from profit / (loss) on inter scheme sales/transfer of investment | - | | - | | | | | |
| (iii) Income from profit / (loss) on sale of investment to third party | 0.0 | 132 | 0.0024 | 1 | | | | |
| (iv) Transfer to revenue account from past years' reserve | - | | - | | | | | |
| Aggregate of expenses, writeoff, amortisation and charges (excluding change in unrealised depreciation in investments) | 0.00 | 016 | 0.0061 | | | | | |
| Net Income (excluding change in unrealised depreciation in investments) | 0.27 | 744 | 0.2584 | | | | | |
| . Unrealised appreciation / (depreciation) in value of investments | - | | - | | | | | |
| Redemption Price: | | | | | | | | |
| Highest Price | | | | | | | | |
| G | 10.2737 | 10.2749 | 10.2581 | 10.2593 | | | | |
| QD | 10.2711 | 10.2723 | 10.2541 | 10.2553 | | | | |
| D | 10.2711 | 10.2723 | 10.2541 | 10.2553 | | | | |
| Lowest Price | | | | | | | | |
| G | 10.0307 | 10.0307 | 10.0154 | 10.0154 | | | | |
| QD | 10.0000 | 10.0000 | 10.0000 | 10.0000 | | | | |
| D | 10.0000 | 10.0000 | 10.0000 | 10.0000 | | | | |
| Purchase Price: | | | | | | | | |
| Highest Price | | | | | | | | |
| G | 10.2737 | 10.2749 | 10.2581 | 10.2593 | | | | |
| QD | 10.2711 | 10.2723 | 10.2541 | 10.2553 | | | | |
| D | 10.2711 | 10.2723 | 10.2541 | 10.2553 | | | | |
| Lowest Price | | | | | | | | |
| G | 10.0307 | 10.0307 | 10.0154 | 10.0154 | | | | |
| OD | 10.0000 | 10.0000 | 10.0000 | 10.0000 | | | | |
| D | 10.0000 | 10.0000 | 10.0000 | 10.0000 | | | | |
| Price Earning Ratio | 15.5000 | 10.5000 | 10.0000 | 10.0000 | | | | |
| Non-annualised | 37.45 | 37.46 | 39.70 | 39.70 | | | | |
| Annualised | 9.13 | 9.13 | 9.46 | 9.46 | | | | |
| Ratio of expenses to average daily net assets by percentage * | | 0.04% | 0.27% | 0.22% | | | | |
| . Ratio of gross income to average daily net assets by percentage (excluding transfer to revenue account from past years' reserve but including unrealised appreciation / depreciation on investments).* | 2.77 | 2% | 2.61% | | | | | |

⁽¹⁾ G- Growth, QD- Quarterly Dividend, D- Dividend

 ⁽²⁾ The per unit calculations are based on the number of units outstanding at the end of the financial year/period.
 (3) Since Schemes are listed but not traded on Stock Exchange as on Maturity date, P/E ratio has been computed considering the NAV of Maturity date.

Income ratio are absolute numbers and expense ratios are annualised.

This Page is left Blank



Fill in this form to update your details CUSTOMER DETAILS UPDATION FORM

| 1. APPLICANT'S DETAILS | | | | | | | | | | | | | | | | | |
|--------------------------------------------------------------------------------------------|---------------------------------------------------------------------------------|------------------------------------------------------|---------------------------------|-----------------------------------|----------------------|-------------------------|-----------|----------------------|----------------|------------------------|---------|----------------------|--------------------|---------|-------------------------|---------|----------|
| Folio No | / / / N | lame of Sole/First | Applican | t (First / M | iddle | / Surna | me) | | | | | Titl | e 🗌 | Mr. | ☐ Ms | i. [|]M/s |
| 2. CONTACT DETAILS | | | | | | | | | | | | | | | | | |
| Email ID (in capital) | | | | | | | | | | | | | | | | | |
| Mobile No. + 9 | 1 | | | Tel.: | : | | | | | | | | | | | | |
| 3. DECLARATION & SIGNA | | · · · | | | | | | | | | | | | | | | |
| I/we hereby request DSP Blac | kRock Mutual Fund and Reg | gistrar to update t | he details | s in the foli | io/s a | s menti | oned a | above. | | | | | | | | | |
| | | | | | | | | | | | | | | | | | |
| | | | | | | | | | | | | | | | | | |
| Sole/First H | Holder | | Secon | nd Holder | | | | | | | | Third | d Hole | der | | | |
| Please f | ill the below form to re | egister for the | OTM fac | ility. Mer | ntion | your k | ank | accou | ınt d | etails | , foli | o nu | mbe | er, | | | |
| | your daily limit for in | • | | _ | | _ | | | | | | | | , | | | |
| Broker ARN Code | Sub Broker ARN Code | Branch/RM/Interna | I Code | EUIN | | | | | F | or Offi | ice use | only | | | | | |
| | | | | | | | | | | | | | | | | | |
| The following Mandate needs to be sul start new SIP registrations, using Physi | bmitted only once for registratio ical Forms, Call, SMS or Online. | n with or without SIP | form. Once | e the mandate | e is reg | jistered, | investo | r need n | ot sub | mit mar | ndate a | gain a | nd can | ı do lu | ımp sum | invest | tments |
| DSP BLACKROCK | Debit | Mandate F | orm N | IACH/E | CS/I | DIRE(| CT D | EBIT | - | | | Date | D E |) M | MY | Y | Y |
| MUTUAL FUND | | ible for Lumpsum A | dditional I | Purchases a | s well | as SIP R | egistra | ations | | | | | | | | | |
| Tick(✓) Sponsor Bank Code | UMRN | ice use only | 0 | Trice use only | 11+:11:+: | y Code | | | | | 01 | fice use | only | | | | |
| CREATE MODIFY | OII | ice use offly | | | Othit | y code | | | | | 01 | Tice use | Office | | | | |
| CANCEL I/We hereby authorize | ze: DSP BLAC | KROCK MUTU | JAL FU | ND Sche | mes | 5 | to | debit (t | ick√) | SB / | CA / | CC / | SB-N | RE / | SB-NF | RO / 0 | Other |
| Bank A/c No.: | | | | | | | | | | | | | | | | | |
| With Bank: | ink Name & Branch | | IF | -SC | | | | | | OR | MICR | | | | | | |
| an amount of Rupees | | | | | | | | | | | ₹ | F | | | | | |
| FREQUENCY | ☐ H. Yrly ☐ Yrly ☑ As & | when presented | | | | | | D | EBIT | ГҮРЕ | □ Fix | ed An | iount | | Maximu | ım Am | nount |
| Reference 1 Folio No: | | | | | | | | Mobi | le | | | | | | | | |
| Reference 2 Appln No: | | | | Email id | | | | _ | | | | | | | | | |
| PERIOD | | | | | | | | | | | | | | | | | |
| From D D M M Y Y | YY | | | | | | | | | | | | | | | | |
| to 3 1 1 2 2 0 | 9 9 1. Sign | | | 2. Sign | | | | | | 3. Sig | nn | | | | | | |
| Or Until Cancelled Declaration: I/We hereby declare that the | Name (mandator) | | and ownrose m | Name (mar | | | aka nau | monte ro | Forrad r | Nam | ie (mai | | | NACH | /ECC/Dir/ | et Dobi | it/Stone |
| ing Instructions. I/We hereby confirm adhe Authorisation to Bank: This is to inform the | erence to the terms of OTM Facility on that I/We have registered for ECS / N | offered by DSP BlackRock ACH (Debit Clearing) / E | k Mutual Fun Direct Debit 7 | d and as amen / Standing instr | ded fror ructions | m time to facility a | time and | d of NAC my/our p | H/ECS aymen | (Debits)/ t towards | /Direct | Debits , ir inves | /Standi tment i | ing Ins | tructions. BlackRo | ck Muti | ual Fun |
| shall be made from my/our above mentior debit my account for any charges towards | ned bank account with your Bank. I/ mandate verification, registration, t | we authorize the repres ransactions, returns, et | sentatives of c, as applical | טאר BlackRock ble. | Mutual | i Fund car | rying thi | is manda | te form | to get i | | | | | Ve author elled ched | | |
| Acknowledgement | | Den | Rlack! | Rock Mu | tual | Fund | I | | | | | | IS | C Sta | mp | | |
| Investor Name: | | | No/Applic | | tual | i uiit | • | | | | | | .5 | | ·r | | |
| | □SIP FORM | 10110 | MOV APPIIC | | | | | | | - | | | | | | | |

OTM ONE TIME MANDATE

Now, you can invest by just using a simple tick mark (\checkmark).

Register for the **One Time Mandate (OTM)** facility by filling the above form and invest with us without the need to sign a cheque! Visit **dspblackrock.com/otm** to know more.